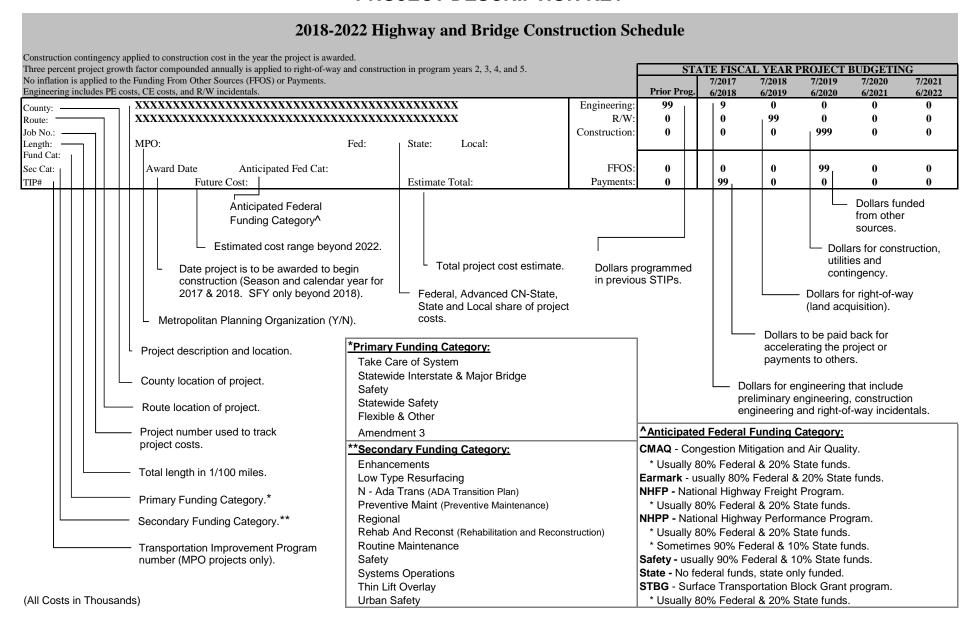


# **MoDOT's Kansas City District**

(Note: The following MoDOT projects are located outside the Mid-America Regional Council planning area boundary.)

#### PROJECT DESCRIPTION KEY





P.O. Box 270 Jefferson City, MO 65102

Construction contingency applied to construction cost in the year the project is awarded. Three percent project growth factor compounded annually is applied to right-of-way and construction costs in program years 2, 3, 4, and 5. STATE FISCAL YEAR PROJECT BUDGETING No inflation is applied to the Funding From Other Sources (FFOS) or Payments. 7/2017- 7/2018- 7/2019- 7/2020- 7/2021-Engineering includes PE costs, CE costs and R/W incidentals. 6/2018 6/2020 6/2021 Prior Prog. 6/2019 6/2022 County: Johnson Pavement improvements from Rte. DD to Rte. 2. Project involves bridge X0370. 2 95 Engineering: MO 23 Route: Job No.: 383087 R/W: Length: 14.95 MPO: N Construction: 1.397 0 Fund Cat: Taking Care Of System 298 AC-State: 1.196 State: Local: FFOS: 0 0 0 Sec Cat: Thin Lift Overlay Awd Date: 2019 Anticipated Fed Cat: NHPP Payments: 0 TIP#: Future Cost: Estimate Total 1,496 Johnson Pavement improvements from County Road 1501 to east of Pride Avenue in County: 2 270 2 2 538 Engineering: Warrensburg. Route: **US 50** 3P3064 R/W: 0 Job No.: 20.94 MPO: N Length: 8,786 Construction: 0 Fund Cat: Flexible & Other Fed: **7,682** State: 1,918 Local: FFOS: 0 NHPP Sec Cat: Preventive Maint Awd Date: 2022 Anticipated Fed Cat: Payments: 0 TIP #: Future Cost: Estimate Total: 9,602 County: Johnson Bridge replacement over Bear Creek, 0.2 mile east of the city of Warrensburg and 0.3 mile 210 0 0 257 0 Engineering: RT DD west of Rte. 13. Project involves bridge A0748. Route: Job No.: 3S3084 R/W: 10 0.20 MPO: N Length: 1,002 0 0 Construction: Fund Cat: Taking Care Of System Fed: 1.016 253 State: Local: 0 0 0 FFOS: NHPP Sec Cat: Rehab And Reconst Awd Date: Fall 17 Anticipated Fed Cat: Payments: 0 TIP#: Future Cost: Estimate Total 1,479 County: Johnson Bridge improvements at Black Jack Creek, 0.1 mile west of Rte. 541 and 0.2 mile east of 0 Engineering: 95 167 0 RT E Rte. CC. Project involves bridge T0819. Route: 3S3082 R/W· Job No.: 0 Length: 0.02 MPO: N Construction: 627 Fund Cat: Taking Care Of System 177 Fed: 712 State: Local: FFOS: 0 0 0 Sec Cat: Rehab And Reconst Awd Date: 2019 Anticipated Fed Cat: NHPP Payments: 0 TIP#: Future Cost: Estimate Total: Johnson Pavement improvements from Rte. M to Rte. 13 and on Rte. M to Rte. 50. County: 20 15 291 0 0 Engineering: Route: RT OO 3S3071 R/W: 10 0 Job No.: 19.52 MPO: N Length: Construction: 1.976 Fund Cat: Taking Care Of System AC-State: **1.833** State: 459 Local: FFOS: 0 0 0 Anticipated Fed Cat: Sec Cat: Low Type Resurfacing Awd Date: 2019 STBG 0 Payments: TIP#: Future Cost: Estimate Total 2.312

Jun-8-2017 Section 4 - 1 District Kansas City Dollars in Thousands

<sup>\*</sup> Subject to the approval of the Transportation Improvement Program by the governing Metropolitan Planning Organization.



P.O. Box 270 Jefferson City, MO 65102

Construction contingency applied to construction cost in the year the project is awarded. Three percent project growth factor compounded annually is applied to right-of-way and construction costs in program years 2, 3, 4, and 5. STATE FISCAL YEAR PROJECT BUDGETING No inflation is applied to the Funding From Other Sources (FFOS) or Payments. 7/2017- 7/2018- 7/2019- 7/2020- 7/2021-Engineering includes PE costs, CE costs and R/W incidentals. 6/2018 6/2020 6/2021 Prior Prog. 6/2019 6/2022 County: Johnson Bridge improvements at Blackwater River, 0.3 mile south of County Road 200 and 0.6 100 170 Engineering: RT W mile north of County Road 100. Project involves bridge P0544. Route: Job No.: 3S3094 R/W: 5 Length: 0.15 MPO: N Construction: 681 0 Fund Cat: Taking Care Of System 191 Local: 765 State: FFOS: 0 0 0 Sec Cat: Rehab And Reconst Awd Date: 2019 Anticipated Fed Cat: NHPP Payments: 0 TIP#: Future Cost: Estimate Total 958 Lafavette Job Order Contracting for asphalt pavement repair in Lafavette and Saline Counties. County: 23 0 0 0 Engineering: **IS 70** Route: 0I3004H R/W: Job No.: 57.53 MPO: N Length: 250 Construction: 0 0 28 Fund Cat: Statewide Interstate And Major Bridge AC-State: 245 State: Local: FFOS: **NHPP** Sec Cat: Preventive Maint Awd Date: Spring 18 Anticipated Fed Cat: Payments: 0 TIP #: Future Cost: Estimate Total: 273 County: Lafayette Replace bridges at Rte. E and the Rte. H interchange, 4.4 miles west of Rte. 13 and 2.8 295 0 0 1,916 0 Engineering: IS 70 miles east of Rte. O. Project involves bridges A0077 and A0078. Route: Job No.: 313010 R/W: 0.07 MPO: N Length: 4,326 0 0 Construction: Fund Cat: Taking Care Of System Fed: **4.994** State: 1.248 Local: 0 0 0 FFOS: NHPP Sec Cat: Rehab And Reconst Awd Date: Anticipated Fed Cat: Spring 18 Payments: 0 6.537 TIP#: Future Cost: Estimate Total County: Lafavette Pavement improvements from Johnson Drive in Odessa to Rte. 13 in Higginsville. 10 0 Engineering: 165 561 0 IS 70 Route: 313047 R/W· Job No.: Length: 11.14 MPO: N Construction: 4,392 Fund Cat: Taking Care Of System AC-State: 4,606 State: 512 Local: FFOS: 0 0 0 Sec Cat: Preventive Maint Awd Date: Fall 18 Anticipated Fed Cat: **NHPP** Payments: 0 TIP#: 5,128 Future Cost: Estimate Total: Lafavette Bridge improvements over I-70, 2.3 miles west of Rte. 131 and 3.4 miles east of Rte. D. County: 20 71 0 0 0 Engineering: Route: RT WW Project involves bridge A0075. 0 3S3058 R/W: Job No.: 0.04 MPO: N Length: Construction: 590 Fund Cat: Taking Care Of System Fed: 529 State: 132 Local: FFOS: 0 0 0 0 Anticipated Fed Cat: **STBG** Sec Cat: Rehab And Reconst Awd Date: Winter 18 0 Payments: TIP#: Future Cost: Estimate Total 681

Jun-8-2017 Section 4 - 2 District Kansas City Dollars in Thousands

<sup>\*</sup> Subject to the approval of the Transportation Improvement Program by the governing Metropolitan Planning Organization.



P.O. Box 270 Jefferson City, MO 65102

Construction contingency applied to construction cost in the year the project is awarded. Three percent project growth factor compounded annually is applied to right-of-way and construction costs in program years 2, 3, 4, and 5. STATE FISCAL YEAR PROJECT BUDGETING No inflation is applied to the Funding From Other Sources (FFOS) or Payments. 7/2017- 7/2018-7/2019- 7/2020- 7/2021-Engineering includes PE costs, CE costs and R/W incidentals. 6/2018 6/2021 Prior Prog. 6/2019 6/2020 6/2022 County: Pettis Safety and intersection improvements at Rte. 127. 10 10 10 133 Engineering: US 50 Route: Job No.: 3P3078 R/W: Length: 2.00 MPO: N Construction: 0 1,909 0 Fed: 1.856 **206** Local: Fund Cat: Safety State: FFOS: 0 0 0 Sec Cat: Safety Awd Date: 2020 Anticipated Fed Cat: Safety Payments: 0 TIP#: Future Cost: Estimate Total 2,072 **Pettis** Pavement improvements from Sedalia Sub Railroad line east to Morgan County. County: 2 147 0 0 Engineering: Route: **US 50** 3P3080 R/W: 0 Job No.: 6.37 MPO: N Length: Construction: 2,175 0 Fund Cat: Taking Care Of System Fed: 1,860 464 State: Local: FFOS: 0 Fall 18 NHPP Low Type Resurfacing Awd Date: Anticipated Fed Cat: Payments: 0 TIP #: Future Cost: Estimate Total: 2,326 Pettis County: Pavement improvements from Rte. B to the Benton County line. 371 0 47 0 Engineering: **US 65** Route: Job No.: 3P3062 R/W: 0 10.45 MPO: N Length: 5,271 0 Construction: Fund Cat: Flexible & Other AC-State: 4.552 State: 1.137 Local: 0 0 FFOS: 0 2019 NHPP Sec Cat: Preventive Maint Awd Date: Anticipated Fed Cat: Payments: 0 TIP#: Future Cost: Estimate Total 5,696 County: Pettis Pavement improvements from Saline County line to Route 765. 497 Engineering: 10 10 0 **US 65** Route: 3P3086 R/W· 0 Job No.: 0 Length: 14.13 MPO: N Construction: 7,668 Fed: **6,548** Fund Cat: Taking Care Of System State: 1,637 Local: FFOS: 0 0 Sec Cat: Low Type Resurfacing Awd Date: 2020 Anticipated Fed Cat: **NHPP** Payments: 0 TIP#: Future Cost: Estimate Total: 8.18 Pettis Bridge improvements at Heaths Creek on Rte. D. 0.9 mile west of McCubbin Road and 0.8 County: 5 5 40 0 Engineering: Route: RT D mile east of McAninch Road. Project involves bridge S0828. 3S3115 R/W: 0 0 Job No.: 0.15 MPO: N Length: Construction: 541 Fund Cat: Taking Care Of System Fed: 473 State: 118 Local: FFOS: 0 0 0 Sec Cat: Rehab And Reconst Awd Date: 2020 Anticipated Fed Cat: NHPP 0 Payments: TIP#: Future Cost: Estimate Total 591

Jun-8-2017 Section 4 - 3 District Kansas City Dollars in Thousands

<sup>\*</sup> Subject to the approval of the Transportation Improvement Program by the governing Metropolitan Planning Organization.



P.O. Box 270 Jefferson City, MO 65102

Construction contingency applied to construction cost in the year the project is awarded. Three percent project growth factor compounded annually is applied to right-of-way and construction costs in program years 2, 3, 4, and 5. STATE FISCAL YEAR PROJECT BUDGETING No inflation is applied to the Funding From Other Sources (FFOS) or Payments. 7/2017- 7/2018- 7/2019- 7/2020- 7/2021-Engineering includes PE costs, CE costs and R/W incidentals. 6/2018 6/2021 Prior Prog. 6/2019 6/2020 6/2022 County: Pettis Bridge improvements at South Fork Blackwater River, 0.7 mile east of Rte. 127 and 2.4 Engineering: 5 47 RT D miles west of Gibson Road. Project involves bridge S0827. Route: Job No.: 3S3116 R/W: Length: 0.15 MPO: N Construction: 0 649 0 Fund Cat: Taking Care Of System Fed: 565 State: 141 Local: FFOS: 0 0 0 Sec Cat: Rehab And Reconst Awd Date: 2020 Anticipated Fed Cat: NHPP Payments: 0 TIP#: Future Cost: Estimate Total 706 **Pettis** Bridge improvements over Muddy Creek 0.1 mile south of Pin Hood Road and 3.7 miles County: 20 80 0 0 0 Engineering: Route: RT EE north of Rte. HH. Project involves bridge N0958. 3S3060 R/W: Job No.: 0.07 MPO: N Length: Construction: 767 0 0 Fund Cat: Taking Care Of System 678 State: 169 Fed: Local: FFOS: Rehab And Reconst Awd Date: Winter 18 Anticipated Fed Cat: STBG Payments: TIP #: Future Cost: Estimate Total: County: **Pettis** Bridge improvements over Muddy Creek, 2.7 miles north of Lee Road and 1.8 miles south 30 141 20 0 Engineering: RT O Route: of Lookout Road. Project involves bridge X0861. Job No.: 3S3090 R/W: 0 0 0.11 MPO: N Length: 0 1,018 0 Construction: Fund Cat: Taking Care Of System Fed: 242 Local: State: 0 0 FFOS: 0 2020 Anticipated Fed Cat: NHPP Sec Cat: Rehab And Reconst Awd Date: Payments: TIP#: Future Cost: Estimate Total 1,211 Bridge improvements at Crooked River, 0.9 mile west of 80th Street and 1.1 miles east of County: Ray Engineering: 10 10 55 0 RT J Shotwell Road. Project involves bridge A2688. Route: 3S3089 R/W· 0 Job No.: 0 Length: 0.11 MPO: N Construction: 712 Fund Cat: Taking Care Of System 157 Fed: 630 State: Local: FFOS: 0 0 Sec Cat: Rehab And Reconst Awd Date: 2020 Anticipated Fed Cat: **NHPP** Payments: 0 TIP#: Future Cost: Estimate Total: Rav Bridge improvements over Crooked River, 0.2 mile east of Shelton Road, and .8 mile west County: 30 40 83 0 0 Engineering: Route: RT V of Spry Road. Project involves bridge N0840. 3S3063 R/W: 0 0 Job No.: 0.02 MPO: N Length: Construction: 667 Fund Cat: Taking Care Of System Fed: 632 State: 158 Local: FFOS: 0 0 0 Sec Cat: Rehab And Reconst Awd Date: 2019 Anticipated Fed Cat: STBG 0 Payments: TIP#: Future Cost: Estimate Total

Jun-8-2017 Section 4 - 4 District Kansas City Dollars in Thousands

<sup>\*</sup> Subject to the approval of the Transportation Improvement Program by the governing Metropolitan Planning Organization.



P.O. Box 270 Jefferson City, MO 65102

Construction contingency applied to construction cost in the year the project is awarded. Three percent project growth factor compounded annually is applied to right-of-way and construction costs in program years 2, 3, 4, and 5. STATE FISCAL YEAR PROJECT BUDGETING No inflation is applied to the Funding From Other Sources (FFOS) or Payments. 7/2017- 7/2018-7/2019- 7/2020- 7/2021-Engineering includes PE costs, CE costs and R/W incidentals. 6/2018 6/2020 6/2021 Prior Prog. 6/2019 6/2022 County: Saline Bridge improvements at Muddy Creek, 0.5 mile east of 305th Road and 0.1 mile west of 20 30 106 83 Engineering: MO 122 Harvest Ave. Project involves bridge T0576. Route: Job No.: 3S3091 R/W: Length: 0.17 MPO: N Construction: 0 0 1,297 Fund Cat: Taking Care Of System 306 Local: Fed: 1.230 State: FFOS: 0 A 0 Sec Cat: Rehab And Reconst Awd Date: 2021 Anticipated Fed Cat: NHPP Payments: 0 TIP#: Future Cost: Estimate Total 1,538 Saline Pavement improvements from west of Bus. 65 to Pettis County line. County: 95 555 0 0 0 Engineering: Route: **US 65** 3P3061 R/W: Job No.: 10.50 MPO: N Length: Construction: 5,347 0 Fund Cat: Flexible & Other AC-State: 4,722 State: 1,180 Local: FFOS: NHPP Sec Cat: Preventive Maint Awd Date: Winter 18 Anticipated Fed Cat: Payments: 0 TIP #: Future Cost: Estimate Total: 5,997 County: Saline Replace bridge decks at Rte. 65 interchange, 3.3 miles east of Rte. YY and 6.6 miles east of 108 0 0 301 0 Engineering: IS 70 Route: Rte. J. Project involves twin bridges A0203. Job No.: 313009 R/W: 0.64 MPO: N Length: 2,871 0 0 Construction: Fund Cat: Statewide Interstate And Major Bridge Fed: 2.855 State: 317 Local: 0 0 0 FFOS: 0 NHPP Sec Cat: **Preventive Maint** Awd Date: Winter 18 Anticipated Fed Cat: Payments: 0 0 3,280 TIP#: Future Cost: County: Saline Pavement improvements from Rte. Y to the Blackwater River bridge. 10 5 5 652 Engineering: 0 IS 70 Route: 313046 R/W· 0 Job No.: 0 Length: 14.49 MPO: N Construction: 9,998 Fund Cat: Taking Care Of System Fed: **9,592** State: 1,068 Local: FFOS: 0 0 Sec Cat: Preventive Maint Awd Date: 2020 Anticipated Fed Cat: NHPP Payments: 0 TIP#: Future Cost: Estimate Total: 10,670 Saline Bridge improvements over Salt Fork Creek 0.6 mile north of 260th Rd. and 1.3 miles County: 15 116 0 0 0 Engineering: Route: RT BB south of the city of Grand Pass. Project involves bridge A2466. 3S3068 R/W: 0 Job No.: 0.12 MPO: N Length: Construction: 527 Fund Cat: Taking Care Of System Fed: 515 State: 128 Local: FFOS: 0 0 0 0 Sec Cat: Rehab And Reconst Awd Date: Winter 18 Anticipated Fed Cat: STBG 0 Payments: TIP#: Future Cost: Estimate Total

Jun-8-2017 Section 4 - 5 District Kansas City Dollars in Thousands

<sup>\*</sup> Subject to the approval of the Transportation Improvement Program by the governing Metropolitan Planning Organization.



P.O. Box 270 Jefferson City, MO 65102

Construction contingency applied to construction cost in the year the project is awarded. Three percent project growth factor compounded annually is applied to right-of-way and construction costs in program years 2, 3, 4, and 5.

STATE FISCAL YEAR PROJECT BUDGETING No inflation is applied to the Funding From Other Sources (FFOS) or Payments.

No inflation is applied to the Funding From Other Sources (FFOS) or Payments.							SIAILI	ISCAL Y						
		e Funding From Other Sou sts, CE costs and R/W incid		'ayments.					Prior Prog.	7/2017- 6/2018	7/2018- 6/2019	7/2019- 6/2020	7/2020- 6/2021	
County: Route:	Various Various	Safety projects at Container funds.	various locations	s in the rural Kansas City	District. \$4	58,000 Open		Engineering:	0	0	0	0	0	0
Job No.:	0P3019D							R/W:	0	0	0	0	0	0
Length:	0.00	MPO: N						Construction:	0	0	472	0	0	0
Fund Cat:	Safety			Fed: <b>425</b>	State:	47 Local:	0	FFOS:	0	0	458	0	0	
Sec Cat:	Safety	Awd Date:	2019	Anticipated Fed Cat:		Safety								
TIP #:			Future Cost:	0	Estimate 7		472	Payments:	0	0	0	0	0	
County:	Various		various locations	s in the rural Kansas City	District. \$5	83,000 Open		Engineering:	0	0	0	41	0	0
Route: Job No.:	Various 0P3020D	Container funds.						R/W:	0	0	0	0	0	0
Length:	0.00	MPO: N						Construction:	0	0	0	619	0	0
Fund Cat:	Safety			Fed: <b>594</b>	State:	66 Local:	0							
Sec Cat:	Safety	Awd Date:	2020	Anticipated Fed Cat:	Safety			FFOS:	0	0	0	583	0	0
TIP#:	•		Future Cost:	0	Estimate 7	Γotal:	660	Payments:	0	0	0	0	0	0
County:	Various		various locations	s in the rural Kansas City	District. \$5	09,000 Open		Engineering:	0	0	0	0	36	0
Route: Job No.:	Various 0P3021D	Container funds.						R/W:	0	0	0	0	0	0
Length:	0.00	MPO: N								*	•	0		٦
Fund Cat:	Safety			Fed: <b>532</b>	State:	60 Local:	0	Construction:	0	0	0	0	556	
Sec Cat:	Safety	Awd Date:	2021	Anticipated Fed Cat:		Safety		FFOS:	0	0	0	0	509	0
TIP#:	•		Future Cost:	0	Estimate 7	_	592	Payments:	0	0	0	0	0	0
County:	Various		various locations	s in the rural Kansas City	District. \$5	09,000 Open		Engineering:	0	0	0	0	0	36
Route: Job No.:	Various 0P3022D	Container funds.						R/W:	0	0	0	0	0	0
Length:	0.00	MPO: N									•	0	0	
Fund Cat:				Fed: <b>548</b>	State:	61 Local:	0	Construction:	0	0	0	0	0	
Sec Cat:	Safety	Awd Date:	2022	Anticipated Fed Cat:		Safety		FFOS:	0	0	0	0	0	509
TIP#:	•		Future Cost:	0	Estimate 7	•	609	Payments:	0	0	0	0	0	0
County:	Various			ts at various locations in t	he rural Ka	nsas City Di	strict.	Engineering:	0	0	0	0	0	0
Route:	Various	\$342,000 from Sta	itewide Transpor	tation Alternatives funds.				R/W:		0	0	Δ.	0	0
Job No.: Length:	0S3017D 0.00	MPO: N							Ĭ		•	U	Ů	U
Fund Cat:				Fed: <b>274</b>	State:	68 Local:	Λ	Construction:	0	342	0	0	0	0
Sec Cat:	N- Ada Trans	Awd Date:	2018	Anticipated Fed Cat:	State.	STBG	U	FFOS:	0	342	0	0	0	0
TIP #:	11- Aua 11alis	Awu Date.	Future Cost:	O	Estimate 7		342	Payments:	0	0	0	0	0	0
111 π,			i uture Cost.	<u> </u>	Louinate I	ı outi.	342	,	,					

<sup>\*</sup> Subject to the approval of the Transportation Improvement Program by the governing Metropolitan Planning Organization.

Jun-8-2017 Section 4 - 6 **District Kansas City Dollars in Thousands** 



P.O. Box 270 Jefferson City, MO 65102

STATE FISCAL YEAR PROJECT BUDGETING

Construction contingency applied to construction cost in the year the project is awarded.

Three percent project growth factor compounded annually is applied to right-of-way and construction costs in program years 2, 3, 4, and 5.

No inflation is applied to the Funding From Other Sources (FFOS) or Payments.

No inflation is applied to the Funding From Other Sources (FFOS) or Payments. 7/2017- 7/2018- 7/2019- 7/2020- 7/2021-Engineering includes PE costs, CE costs and R/W incidentals. 6/2018 6/2020 6/2021 Prior Prog. 6/2019 6/2022 County: Various ADA Transition Plan improvements at various locations in the rural Kansas City District. Engineering: 0 Various \$350,000 from Statewide Transportation Alternatives funds. Route: Job No.: 0S3018D R/W: Length: 0.00 MPO: N Construction: 350 0 0 Fund Cat: Taking Care Of System 280 State: 70 Local: FFOS: 350 0 0 0 Sec Cat: N- Ada Trans Awd Date: 2018 Anticipated Fed Cat: STBG Payments: 0 TIP#: Future Cost: Estimate Total Various ADA Transition Plan improvements at various locations in the rural Kansas City District. County: Engineering: 0 0 0 Route: Various \$355,000 from Statewide Transportation Alternatives funds. 0S3019D Job No.: R/W: 0 0.00MPO: N Length: Construction: 0 366 0 Fund Cat: Taking Care Of System 293 State: 73 Local: Fed: FFOS: 355 Sec Cat: N- Ada Trans Awd Date: 2019 Anticipated Fed Cat: STBG Payments: 0 TIP #: Future Cost: Estimate Total: County: Various ADA Transition Plan improvements at various locations in the rural Kansas City District. 0 21 0 Engineering: Route: Various \$307,000 from Statewide Transportation Alternatives funds. Job No.: 0S3020D R/W: 0 0 0.00 MPO: N Length: 326 0 0 Construction: Fund Cat: Taking Care Of System Fed: 278 69 State: Local: 0 307 0 FFOS: 2020 Anticipated Fed Cat: STBG Sec Cat: N- Ada Trans Awd Date: Payments: TIP#: Future Cost: Estimate Total: 347 County: Various ADA Transition Plan improvements at various locations in the rural Kansas City District. 0 0 Engineering: 0 24 Various \$346,000 from Statewide Transportation Alternatives funds. Route: 0S3021D R/W· Job No.: Length: 0.00 MPO: N Construction: 378 Fund Cat: Taking Care Of System 321 81 Fed: State: Local: FFOS: 0 0 346 Sec Cat: N- Ada Trans Awd Date: 2021 Anticipated Fed Cat: STBG Payments: 0 0 TIP#: Future Cost: Estimate Total: Various ADA Transition Plan improvements at various locations in the rural Kansas City District. County: 0 0 0 24 Engineering: Route: Various \$346,000 from Statewide Transportation Alternatives funds. 0S3022D R/W: 0 Job No.: 0.00MPO: N Length: Construction: 0 389 Fund Cat: Taking Care Of System Fed: 330 State: 83 Local: FFOS: 0 0 346 Sec Cat: N- Ada Trans Awd Date: 2022 Anticipated Fed Cat: STBG 0 Payments: TIP#: Future Cost: Estimate Total

Jun-8-2017 Section 4 - 7 District Kansas City Dollars in Thousands

<sup>\*</sup> Subject to the approval of the Transportation Improvement Program by the governing Metropolitan Planning Organization.



P.O. Box 270 Jefferson City, MO 65102

Construction contingency applied to construction cost in the year the project is awarded. Three percent project growth factor compounded annually is applied to right-of-way and construction costs in program years 2, 3, 4, and 5. STATE FISCAL YEAR PROJECT BUDGETING No inflation is applied to the Funding From Other Sources (FFOS) or Payments. 7/2017- 7/2018- 7/2019- 7/2020- 7/2021-Engineering includes PE costs, CE costs and R/W incidentals. 6/2018 6/2020 6/2021 Prior Prog. 6/2019 6/2022 County: Various Job Order Contracting for guard cable and guardrail repair at various locations in the 53 0 Engineering: Various rural Kansas City District. Route: Job No.: 313004 R/W: Length: 0.00 MPO: N Construction: 598 0 0 Fund Cat: Taking Care Of System AC-State: 521 State: 130 Local: FFOS: 0 0 0 0 Sec Cat: **Routine Maintenance** Awd Date: Spring 18 Anticipated Fed Cat: STBG Payments: 0 TIP#: Future Cost: Estimate Total 653 Various Job Order Contracting for guard cable and guardrail repair at various locations in the County: 0 0 1 52 Engineering: Route: Various rural Kansas City District. 3I3021 R/W: Job No.: 0.00MPO: N Length: 826 Construction: 0 Fund Cat: Taking Care Of System AC-State: 703 State: **176** Local: FFOS: **Routine Maintenance** Awd Date: 2022 Anticipated Fed Cat: STBG Payments: 0 TIP #: Future Cost: Estimate Total: 883 County: Various Job Order Contracting for guard cable and guardrail repair at various locations in the 0 52 0 Engineering: Various Route: rural Kansas City District. Job No.: 313065 R/W: 0 0.00 MPO: N Length: 794 0 Construction: Fund Cat: Taking Care Of System AC-State: 682 State: 170 Local: 0 0 FFOS: 0 2019 STBG Sec Cat: **Routine Maintenance** Awd Date: Anticipated Fed Cat: Payments: 0 0 852 TIP#: Future Cost: Estimate Total County: Various Job Order Contracting for guard cable and guardrail repair at various locations in the 0 57 Engineering: 6 0 Various rural Kansas City District. Route: 313066 R/W· 0 Job No.: 0 Length: 0.00 MPO: N Construction: 858 Fund Cat: Taking Care Of System 184 AC-State: 737 State: Local: FFOS: 0 0 Sec Cat: **Routine Maintenance** Awd Date: 2020 Anticipated Fed Cat: STBG Payments: 0 TIP#: Future Cost: Estimate Total: Various Job Order Contracting for guard cable and guardrail repair at various locations in the County: 0 8 58 Engineering: Route: Various rural Kansas City District. 313072 R/W: 0 0 0 Job No.: 0.00MPO: N Length: Construction: 0 929 795 Fund Cat: Taking Care Of System AC-State: State: 200 Local: FFOS: 0 0 0 Sec Cat: **Routine Maintenance** Awd Date: 2021 Anticipated Fed Cat: STBG 0 Payments: TIP#: Future Cost: Estimate Total

<sup>\*</sup> Subject to the approval of the Transportation Improvement Program by the governing Metropolitan Planning Organization.





P.O. Box 270 Jefferson City, MO 65102

Construction contingency applied to construction cost in the year the project is awarded. Three percent project growth factor compounded annually is applied to right-of-way and construction costs in program years 2, 3, 4, and 5. STATE FISCAL YEAR PROJECT BUDGETING No inflation is applied to the Funding From Other Sources (FFOS) or Payments. 7/2017- 7/2018- 7/2019- 7/2020- 7/2021-Engineering includes PE costs, CE costs and R/W incidentals. 6/2018 6/2019 6/2020 6/2021 6/2022 Prior Prog. County: Various Job Order Contracting for guard cable and guardrail repair at various locations in the Engineering: 0 10 Route: Various rural Kansas City District. Job No.: 3I3103 R/W: Length: 0.00MPO: N Construction: 0 0 1,004 Fund Cat: Taking Care Of System AC-State: **217** Local: 869 State: FFOS: 0 0 0 0 Sec Cat: **Routine Maintenance** Awd Date: 2022 Anticipated Fed Cat: STBG Payments: 0 TIP #: Future Cost: Estimate Total 1,086 County: Various Job Order Contracting to grade around new and replacement guardrail installations at Engineering: 44 0 0 0 Various Route: various locations in the rural Kansas City District. 3P3098 R/W: Job No.: Length: 0.00MPO: N Construction: 500 0 0 Fund Cat: Taking Care Of System AC-State: 435 State: 109 Local: FFOS: 0 0 **Routine Maintenance** Awd Date: Summer 17 Anticipated Fed Cat: STBG Payments: 0 0 TIP #: Future Cost: Estimate Total: 545

Jun-8-2017 Section 4 - 9 District Kansas City Dollars in Thousands

<sup>\*</sup> Subject to the approval of the Transportation Improvement Program by the governing Metropolitan Planning Organization.





P.O. Box 270 Jefferson City, MO 65102

Construction contingency applied to construction cost in the year the project is awarded. Three percent project growth factor compounded annually is applied to right-of-way and construction costs in program years 2, 3, 4, and 5.

No inflation is applied to the Funding From Other Sources (FFOS) or Payments.

To milation is applicu to the Fun	ung rrom other sources (rr
Engineering includes PE costs, C	E costs and R/W incidentals.

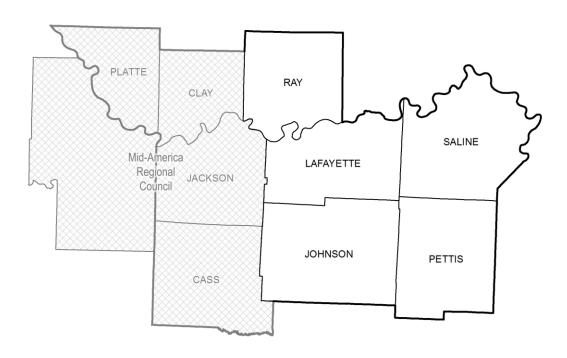
	STA	TE FISCA	L YEAR PE	ROJECT B	UDGETING	G
	Prior	7/2017-	7/2018-	7/2019-	7/2020-	7/2021-
	Prog.	6/2018	6/2019	6/2020	6/2021	6/2022
FFOS:	0	692	813	890	855	855
Total R/W:	0]	25	0	0	0	0
Total Construction:	0	17,470	18,818	24,298	3,160	11,578
Paybacks:	0	0	0	0	0	0
Sub-Total:	0	17,495	18,818	24,298	3,160	11,578
Total Engineering:	875	3,975	2,318	1,800	214	722
Grand Total:	875	21,470	21,136	26,098	3,374	12,300
	_	2018	2019	2020	2021	2022
	State	3,928	3,681	3,884	616	2,399
	AC-State	6,136	12,661	738	798	1,563
	Local	0	0	0	0	0
Su	b-total State	10,064	16,342	4,622	1,414	3,962
Federal						
Sub-t	total Federal	11,406	4,794	21,476	1,960	8,338
	Frand Total	21,470	21,136	26,098	3,374	12,300

Project Count: 42

Section 4 - 1 **District Kansas City Dollars in Thousands** 

<sup>\*</sup> Subject to the approval of the Transportation Improvement Program by the governing Metropolitan Planning Organization. Jun-8-2017





# **MoDOT's Kansas City District**

# PAYMENT PROJECTS

(Note: The following MoDOT projects are located outside the Mid-America Regional Council planning area boundary.)

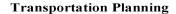


P.O. Box 270 Jefferson City, MO 65102

Construction contingency applied to construction cost in the year the project is awarded. Three percent project growth factor compounded annually is applied to right-of-way and construction costs in program years 2, 3, 4, and 5. STATE FISCAL YEAR PROJECT BUDGETING No inflation is applied to the Funding From Other Sources (FFOS) or Payments. 7/2017- 7/2018- 7/2019- 7/2020- 7/2021-Engineering includes PE costs, CE costs and R/W incidentals. 6/2018 6/2019 6/2020 6/2021 Prior Prog. 6/2022 County: Johnson Payment to Johnson County for construction of a shared use pedestrian facility along Rte. Engineering: 0 RT DD DD from Pembrooke Dr. to SE 591 Road. \$285,563 Cost Share and \$311,121 District Route: Job No.: 4S3102Z Transportation Enhancement funds. To be let by Johnson County as STP-6300 (406). R/W: Length: 3.58 MPO: N Construction: 0 0 Fund Cat: Flexible & Other Fed: 561 State: 140 Local: FFOS: 597 0 0 0 Sec Cat: Enhancements Awd Date: N/A Anticipated Fed Cat: STBG Payments: 694 0 TIP#: Future Cost: Estimate Total 705 Various On-call work zone enforcement at various locations in the rural Kansas City District. County: Engineering: 1 0 0 0 Route: Various 313024 R/W: Job No.: 0.00 MPO: N Length: Construction: 0 0 Fed: 11 State: Fund Cat: Safety 1 Local: FFOS: Awd Date: Sec Cat: Safety N/A Anticipated Fed Cat: Safety Payments: 11 0 TIP #: Future Cost: Estimate Total: County: Various On-call work zone enforcement at various locations in the rural Kansas City District. 0 1 0 Engineering: Route: Various Job No.: 3P3081 R/W: 0.00 MPO: N Length: 0 0 Construction: Fund Cat: Safety Fed: 11 State: 1 Local: 0 0 0 FFOS: Anticipated Fed Cat: Sec Cat: Safety Awd Date: N/A Safety Payments: 11 0 TIP#: Future Cost: Estimate Total County: Various On-Call work zone enforcement at various locations in the rural Kansas City District. 0 0 Engineering: 0 1 Various Route: 3P3100 R/W· Job No.: Length: 0.00 MPO: N Construction: Fed: 11 State: Fund Cat: Safety 1 Local: FFOS: 0 0 0 Sec Cat: Safety Awd Date: N/A Anticipated Fed Cat: Safety Payments: 0 11 TIP#: Future Cost: Estimate Total: Various On-call work zone enforcement at various locations in the rural Kansas City District. County: 0 1 0 Engineering: Route: Various 0 3P3101 R/W: 0 Job No.: 0.00MPO: N Length: Construction: Fund Cat: Safety Fed: 11 State: 1 Local: FFOS: 0 0 0 Sec Cat: Safety Awd Date: N/A Anticipated Fed Cat: Safety 0 11 Payments: TIP#: Future Cost: Estimate Total

Jun-8-2017 Section 4 - 1 District Kansas City Dollars in Thousands

<sup>\*</sup> Subject to the approval of the Transportation Improvement Program by the governing Metropolitan Planning Organization.





P.O. Box 270 Jefferson City, MO 65102

Construction contingency applied to construction cost in the year the project is awarded. Three percent project growth factor compounded annually is applied to right-of-way and construction costs in program years 2, 3, 4, and 5. STATE FISCAL YEAR PROJECT BUDGETING No inflation is applied to the Funding From Other Sources (FFOS) or Payments. 7/2017- 7/2018- 7/2019- 7/2020- 7/2021-Engineering includes PE costs, CE costs and R/W incidentals. 6/2018 6/2019 6/2020 6/2021 6/2022 Prior Prog. County: Various On-call work zone enforcement at various locations in the rural Kansas City District. Engineering: 0 0 Route: Various Job No.: 3P3102 R/W: Length: 0.00MPO: N Construction: 0 0 State: Fund Cat: Safety Fed: 11 1 Local: FFOS: 0 0 0 0 Sec Cat: Safety Awd Date: N/A Anticipated Fed Cat: Safety Payments: 0 TIP #: Future Cost: Estimate Total Various Payback beginning in SFY 2008 for Safe and Sound bridges in rural Kansas City District. County: Engineering: 0 0 0 0 Various Route: Job No.: 5B0800R R/W: 150 0.00 Length: MPO: N Construction: 0 0 Fund Cat: Taking Care Of System Fed: State: 28,020 Local Rehab And Reconst Awd Date: N/A Anticipated Fed Cat: State FFOS: 150 50,001 -TIP #: Future Cost: Estimate Total: 66,048 5,604 Payments: 37,878 5,604 5,604 5,604 5,604 75,000

**Dollars in Thousands** 

<sup>\*</sup> Subject to the approval of the Transportation Improvement Program by the governing Metropolitan Planning Organization. **District Kansas City** 





P.O. Box 270 Jefferson City, MO 65102

Construction contingency applied to construction cost in the year the project is awarded. Three percent project growth factor compounded annually is applied to right-of-way and construction costs in program years 2, 3, 4, and 5.

No inflation is applied to the Funding From Other Sources (FFOS) or Payments. Engineering includes PE costs, CE costs and R/W incidentals.

	STA	TE FISCA	L YEAR PI	ROJECT B	UDGETING	G
	Prior Prog.	7/2017- 6/2018	7/2018- 6/2019	7/2019- 6/2020	7/2020- 6/2021	7/2021- 6/2022
FFOS:	150	597	0	0	0	0
Total R/W:	150	0	0	0	0	0
Total Construction:	0	0	0	0	0	0
Paybacks:	37,878	6,309	5,615	5,615	5,615	5,615
Sub-Total:	38,028	6,309	5,615	5,615	5,615	5,615
Total Engineering:	4	8	1	1	1	1
Grand Total:	38,032	6,317	5,616	5,616	5,616	5,616
	_	2018	2019	2020	2021	2022
	State	5,745	5,605	5,605	5,605	5,605
	AC-State	0	0	0	0	0
	Local	0	0	0	0	0
Su	b-total State	5,745	5,605	5,605	5,605	5,605
Federal						
Sub-t	otal Federal	572	11	11	11	11
G	rand Total	6,317	5,616	5,616	5,616	5,616

Project Count: 7

<sup>\*</sup> Subject to the approval of the Transportation Improvement Program by the governing Metropolitan Planning Organization.

Jun-8-2017 Section 4 - 1 District Kansas City





P.O. Box 270 Jefferson City, MO 65102

Construction contingency applied to construction cost in the year the project is awarded. Three percent project growth factor compounded annually is applied to right-of-way and construction costs in program years 2, 3, 4, and 5.

No inflation is applied to the Funding From Other Sources (FFOS) or Payments.

Engineering includes PE costs, CE costs and R/W incidentals.

**Kansas City** 

NON TMA

Total

	STA	STATE FISCAL YEAR PROJECT BUDGETING								
	Prior Prog.	7/2017- 6/2018	7/2018- 6/2019	7/2019- 6/2020	7/2020- 6/2021	7/2021- 6/2022				
FFOS:	150	1,289	813	890	855	855				
Total R/W:	150	25	0	0	0	0				
Total Construction:	0	17,470	18,818	24,298	3,160	11,578				
Paybacks:	37,878	6,309	5,615	5,615	5,615	5,615				
Sub-Total:	38,028	23,804	24,433	29,913	8,775	17,193				
Total Engineering:	879	3,983	2,319	1,801	215	723				
Grand Total:	38,907	27,787	26,752	31,714	8,990	17,916				
	_	2018	2019	2020	2021	2022				
	State	9,673	9,286	9,489	6,221	8,004				
	AC-State	6,136	12,661	738	798	1,563				
	Local	0	0	0	0	0				
Sui	b-total State	15,809	21,947	10,227	7,019	9,567				
Federal										
Sub-t	otal Federal	11,978	4,805	21,487	1,971	8,349				
G	rand Total	27,787	26,752	31,714	8,990	17,916				
•					•					

Project Count: 49

**Dollars in Thousands** 

<sup>\*</sup> Subject to the approval of the Transportation Improvement Program by the governing Metropolitan Planning Organization.

Jun-8-2017 Section 4 - 1 District Kansas City

#### **District Program Summary** Kansas City (Rural) (Dollars in Millions)

Amounts include construction and right of way, excludes engineering.

State Fiscal Year	2018	2019	2020	2021	2022
Statewide Interstate And Major Bridge - Available					
Statewide Interstate And Major Bridge - FFOS	0.000	0.000	0.000	0.000	0.000
Statewide Interstate And Major Bridge - Fund Transfers	3.121	0.000	0.000	0.000	0.000
Statewide Interstate And Major Bridge - Carryover	-0.800	0.000	0.000	0.000	0.000
Award and Completed Project Adjustments	0.000	0.000	0.000	0.000	0.000
Statewide Interstate And Major Bridge - Total Available	2.321	0.000	0.000	0.000	0.000
Statewide Interstate And Major Bridge - Programmed	3.121	0.000	0.000	0.000	0.000
Safety - Available	0.769	0.799	0.794	0.790	0.784
Safety - FFOS	0.000	0.458	0.583	0.509	0.509
Safety - Fund Transfers	0.000	0.000	0.000	0.000	0.000
Safety - Carryover	5.016	0.000	0.000	0.000	0.000
Award and Completed Project Adjustments	0.101	0.150	0.015	0.090	0.000
Safety - Total Available	5.886	1.407	1.392	1.389	1.293
Safety - Programmed	0.011	0.483	2.538	0.567	0.584
Taking Care Of System - Available	8.994	9.146	9.182	9.136	9.077
Taking Care Of System - FFOS	0.692	0.355	0.307	0.346	0.346
Taking Care Of System - Fund Transfers	9.684	8.352	7.957	0.000	0.000
Taking Care Of System - Carryover	-4.152	0.000	0.000	0.000	0.000
Award and Completed Project Adjustments	0.147	-1.190	-0.311	-0.014	0.000
Taking Care Of System - Total Available	15.365	16.663	17.135	9.468	9.423
Tuning care of System Total / Tuningsie	15.505	10.005	17.133	3.100	3.123
Taking Care Of System - Programmed	14.631	18.679	27.375	8.208	7.824
Flexible & Other - Available					
Flexible & Other - FFOS	0.597	0.000	0.000	0.000	0.000
Flexible & Other - Fund Transfers	5.444	5.117	0.000	0.000	7.806
Flexible & Other - Carryover	-4.235	0.000	0.000	0.000	0.000
Award and Completed Project Adjustments	0.000	-2.660	0.000	0.000	0.000
Flexible & Other - Total Available	1.806	2.457	0.000	0.000	7.806
Flexible & Other - Programmed	6.041	5.271	0.000	0.000	8.786
Statewide Safety - Available		0.0.1			
Statewide Safety - FFOS	0.000	0.000	0.000	0.000	0.000
Statewide Safety - Fund Transfers	0.000	0.000	0.000	0.000	0.000
Statewide Safety - Carryover	0.000	0.000	0.000	0.000	0.000
Award and Completed Project Adjustments	0.000	0.000	0.000	0.000	0.000
Statewide Safety - Total Available	0.000	0.000	0.000	0.000	0.000
Satemac surely Total Manager	0.000	0.000	0.000	0.000	0.000
Statewide Safety - Programmed	0.000	0.000	0.000	0.000	0.000
Statewide Major Projects & Emerging Needs - Available					
Statewide Major Projects & Emerging Needs - FFOS	0.000	0.000	0.000	0.000	0.000
Statewide Major Projects & Emerging Needs - Fund Transfers	0.000	0.000	0.000	0.000	0.000
Statewide Major Projects & Emerging Needs - Carryover	1.230	0.000	0.000	0.000	0.000
Award and Completed Project Adjustments	0.000	0.000	0.000	0.000	0.000
Statewide Major Projects & Emerging Needs - Total Available	1.230	0.000	0.000	0.000	0.000
Statewide Major Projects & Emerging Needs - Programmed	0.000	0.000	0.000	0.000	0.000
Statewide Amendment 3 - Available					
Statewide Amendment 3 - FFOS	0.000	0.000	0.000	0.000	0.000
Statewide Amendment 3 - Fund Transfers	0.000	0.000	0.000	0.000	0.000
Statewide Amendment 3 - Carryover	-3.856	0.000	0.000	0.000	0.000
Award and Completed Project Adjustments	0.000	0.000	0.000	0.000	0.000
Statewide Amendment 3 - Total Available	-3.856	0.000	0.000	0.000	0.000
Statewide Amendment 2 Programmed	0.000	0.000	0.000	0.000	0.000
Statewide Amendment 3 - Programmed	0.000	0.000	0.000	0.000	0.000

#### **District Program Summary** Kansas City (Rural) (Dollars in Millions)

Amounts include construction and right of way, excludes engineering.

Total Categorized Funding Available by SFY	22.752	20.527	18.527	10.857	18.522
Total Flexible Funds Available	2.490	3.897	15.115	14.971	6.691
Adjustments	0.248	-3.700	-0.296	0.076	0.000
Carryovers	-6.797				
Total Available by SFY	25.242	24.424	33.642	25.828	25.213
Total Programmed by SFY	23.804	24.433	29.913	8.775	17.194