MoDOT Operations and Maintenance Plan

As shown in the table below, MoDOT spends approximately \$525 million annually for operations which include Maintenance, Fleet, Facilities and Information Systems. The majority of these expenditures, approximately \$450 million, are in Maintenance. This section will discuss the composition of the maintenance expenditures, their outcomes and what is planned for state calendar years 2021, 2022 and 2023.

Expenditures (Operations)	2016	2017	2018	2019	2020
Maintenance ¹	\$430	\$449	\$463	\$466	\$472
Fleet, Facilities & Info. Systems ¹	\$79	\$75	\$79	\$78	\$76

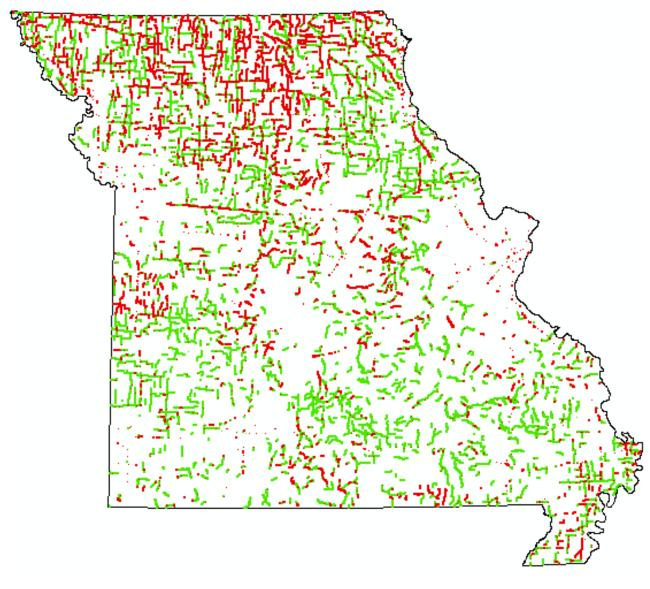
¹ Includes personal services and fringe benefits of MoDOT employees and expense & equipment costs. Costs are in millions.

Maintenance Composition

Some of the major components of maintenance efforts are pavements, bridges, emergency operations such as flooding, roadsides, traffic operations and winter operations. The most erratic of these components is winter operations. Expenditures in winter operations can range from \$18 million to \$75 million in a winter season. In order to assure that Missouri's transportation system is resilient during winter events, MoDOT has more than 3,000 employees who operate over 1,500 heavy-duty trucks from over 170 facilities statewide. When needed, all of those trucks can be operated 24 hours a day for extended periods until operational goals have been met. Many MoDOT employees who are not in Maintenance, as well as seasonal hires, assist in plowing snow. The expectation of a rapid and widespread response to statewide winter events is the driver for the staffing, facilities and equipment levels in MoDOT's Maintenance Division.

Maintenance efforts on MoDOT's more than 77,000 lane miles and almost 34,000 centerline miles of pavements are the single largest component of the maintenance expenditures. Typically, around \$160 million is spent on pavements for various activities such as asphalt pavement repair, chip sealing, pot hole patching, full-depth concrete pavement replacement and striping. Many of these activities are planned and submitted for federal reimbursement such as chip sealing, asphalt pavement repair and full-depth concrete pavement replacements. Planning for these activities can be challenging with up to a \$50 million difference in the winter operations expenditures levels. In 2020, more than \$50 million in federal reimbursement was secured due to properly planned, executed and tracked in-house maintenance efforts. Other pavement maintenance efforts are simply reactive such as pot hole patching, the bulk of which occurs after the winter season in March. The one asset that MoDOT's maintenance forces are solely responsible for managing without any roadway contract assistance is the low volume route pavements which are roads with generally less than 400 vehicle per day.

Low Volume Routes



Good - Not Good - -

Section 10-2



Typical asphalt pavement repair

MoDOT's bridges are a critical component of the transportation system. A failure in a structure can result in a long-term interruption to the travelling public and highway-based commerce. MoDOT's over 10,000 bridges include approximately 3,000 large culvert structures. Bridges are inspected biennially and more frequently for major bridges and as needed if damage occurs or is identified. Bridge conditions are determined from these inspections and preventive and major maintenance efforts are planned. Preventive maintenance efforts include bridge flushing, bridge deck sealing, erosion prevention and channel clearing. Bridge flushing is the application of fresh water to the bridge surface and its supporting structure to ensure the chemicals and other materials applied for winter operations are removed from the bridge structure and will not promote deterioration of the bridge. The more than 7,000 bridges that are not simply larger culverts but typical spanning structures, are all flushed at least annually. Over ten percent of these bridges have their decks sealed annually to help preserve the bridge. MoDOT's 3,000 large culverts do not require flushing or sealing because they are usually buried.

One of the largest impacts MoDOT's maintenance operations have on Missouri's transportation system availability is its emergency operations. MoDOT's emergency operations deal with incidents ranging from a single-vehicle accident response to a major earthquake response and recovery. Other incidents include major flood response and recovery. Incidents like a major flood usually have state and federal disaster declarations which allow the opportunity to recover some costs related to the response and recovery efforts. Maintenance staff members coordinate, track and report the activities that qualify for federal reimbursement during these events and during the recovery efforts following them. The most common role of emergency operations is the response to vehicle incidents that occur every day on Missouri's roads. MoDOT emergency response vehicles in Missouri's urban areas respond to lane-blocking incidents such as debris and crashes to keep traffic moving and reduce secondary crashes. These emergency response vehicles assist stranded or stalled motorists if they are not responding to a lane-blocking incident and they usually set up the initial traffic control for incidents. Maintenance crews establish traffic control after the initial traffic control by the emergency response vehicles for larger impact incidents such as multiple-vehicle crashes or incidents with a high severity of injuries. Many of these events and severe weather events such as tornados that impact Missouri's transportation system require a coordinated effort between MoDOT's emergency operations and the State Emergency Management Agency (SEMA). These coordinated efforts are led from MoDOT's central and regional emergency operations centers and the State Emergency Operations Center.

Roadside maintenance includes vegetation management such as mowing, herbicide applications, plant growth regulator applications and brush clearing. MoDOT mows over 400,000 acres of right of way annually. MoDOT's mowing policy is driven by safety concerns. Every year, a 15-foot pass of mowing outside the shoulder is performed to ensure sight distance requirements are not impeded by vegetation growth. Every other year, a 30-foot wide pass is mowed outside the shoulder to ensure trees do not grow in the recovery zone for run-off vehicles. Generally, from one to three mowing runs occur every year with the 30-foot wide pass only occurring at the last mowing to minimize impacts to species such as pollinators. Trash collection through volunteer efforts from MoDOT's Adopt a Highway program and through maintenance staff, result in the disposal of over a half of a million bags of trash per year. This partnership with over 5,300 adopting groups provides MoDOT a value of \$1 million to \$1.5 million per year in litter collection efforts.



Typical bridge deck seal



MoDOT emergency response vehicle assisting a major vehicular incident

Traffic operations manages over 2,600 traffic signals, over 260 dynamic message signs, over 600 traffic cameras and traffic management centers in Kansas City, Springfield and St. Louis. Over 70,000 miles of striping is performed annually. All of the signs on MoDOT's transportation system are inventoried and inspected biennially. Sign maintenance and replacement costs over \$10 million per year. In addition, signals regularly undergo preventive maintenance checks and over \$10 million in maintenance efforts are performed annually on signals.

Maintenance Outcomes

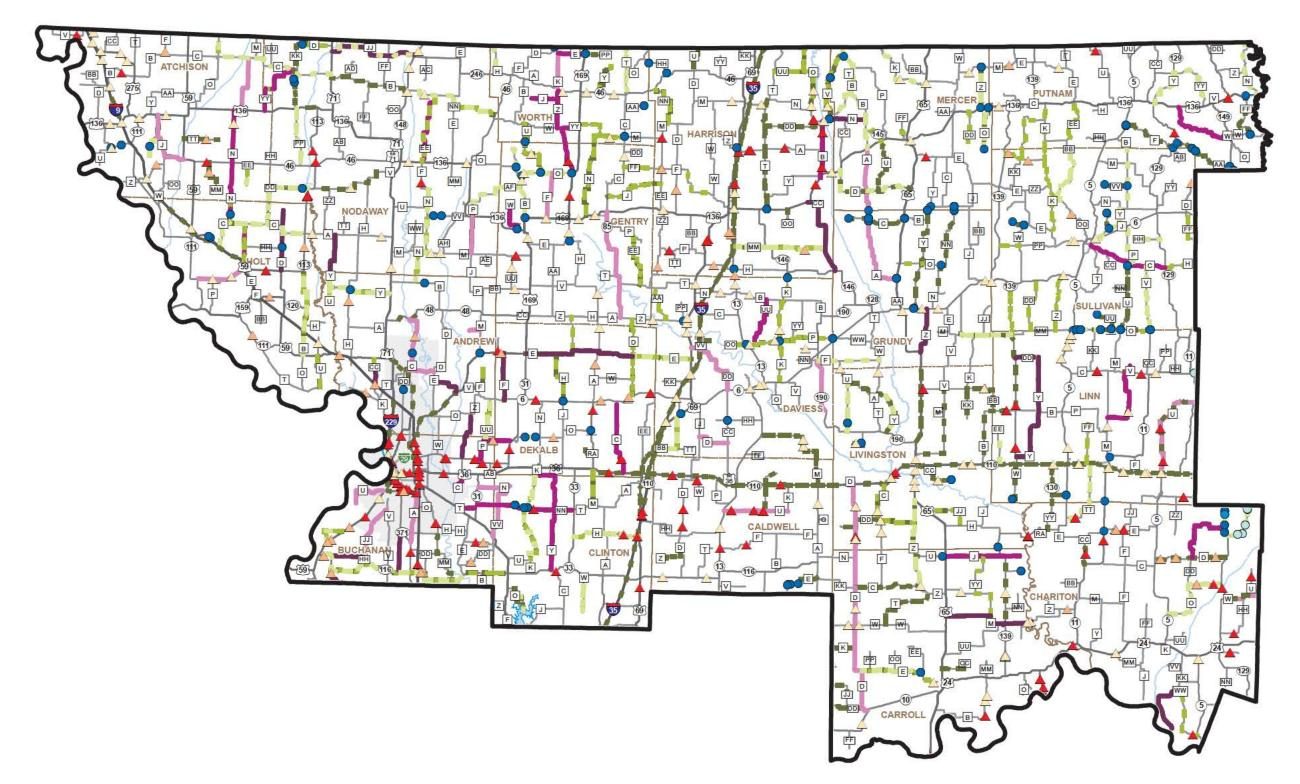
Many of the results from Maintenance efforts can be found in MoDOT's performance measures known as TRACKER. Winter operations try to minimize the time it takes from the completion of precipitation from a winter event to meeting the operational goals of clearing the roads. Pavement maintenance is measured by the percent of good pavements on the minor route system. The goal is to maintain the percent good and it is pursued with mostly preventive maintenance treatments and occasionally heavy maintenance efforts. Similarly, bridge maintenance is also measured by the percent of good bridges. Keeping this percent of good bridges is pursued mostly with preventive maintenance treatments with some heavy maintenance efforts. Emergency and Traffic operations have several measures driving their outcomes such as clearance times for incidents, freeway travel times and costs due to congestion. Roadside maintenance has Maintenance Division measures determining their efficiency and effectiveness. Unit prices of mowing and vegetation control are measured and compared to previous years as are overall roadside costs. The proper use of herbicides to reduce mowing and brush cutting costs are constantly reviewed and measured to ensure the most cost effective total vegetation management practices are implemented at MoDOT.

Maintenance Plans

Some maintenance activities are reactive and unpredictable such as pot hole patching and winter operations, but the majority of maintenance work is planned, executed and tracked. These planned activities include chip seals, crack seals, asphalt pavement repairs, bridge deck seals, bridge flushing, striping, pipe culvert repairs and full-depth concrete pavement replacements. Maps depicting several of these planned activities for the calendar years 2021, 2022 and 2023 seasons for each district are on the following pages. Several of the expenditure categories from state fiscal year 2020 are shown on the maps as well. Due to the high availability of contract resources in the urban areas of Kansas City and St. Louis, and the high traffic volumes, the work plans vary greatly from the rural districts. More maintenance and system operations activities in the urban areas are focused on emergency response, traffic signal operations, sweeping, mowing and incident management rather than the typical roadway work in the rural districts. Traffic management centers are staffed 24 hours a day, seven days a week, to meet the vast system operation needs. A great deal of the urban operations is focused on emergency response compared to roadway work. The urban operations in Kansas City and St. Louis respond to over 50,000 incidents annually. Some urban roadway work is handled with contracted projects.

Maintenance Asset Management Deficit Program

The Maintenance Asset Management Deficit program addresses low volume routes in poor condition maintained by our Department's operating budget. The allocation is \$15 million in FY2022 and FY2023 and \$12.5 million in FY2024 and this allocation is for districts with low volume route conditions less than the statewide average.



NORTHWEST District

- 2021 Bridge Deck Sealing
- 2021 Pipe Replacement
- ■ 2021 Pavement Repair
 - 2021 Pavement Treatments
- 2022 Bridge Deck Sealing
- 2022 Pipe Replacement
- = 2022 Pavement Repair
- 2022 Pavement Treatments
- △ 2023 Bridge Deck Sealing
- 2023 Pipe Replacement
- = = 2023 Pavement Repair
- 2023 Pavement Treatments

SFY 2020 Expenditures on all Transportation System Operations

 Roadway:
 \$26,400,000

 Utilities and Tools:
 \$13,700,000

 Roadside:
 \$2,000,000

 Winter:
 \$7,300,000

 Incident Management:
 \$3,800,000

 Bridge:
 \$2,800,000

 Other 1:
 \$1,400,000

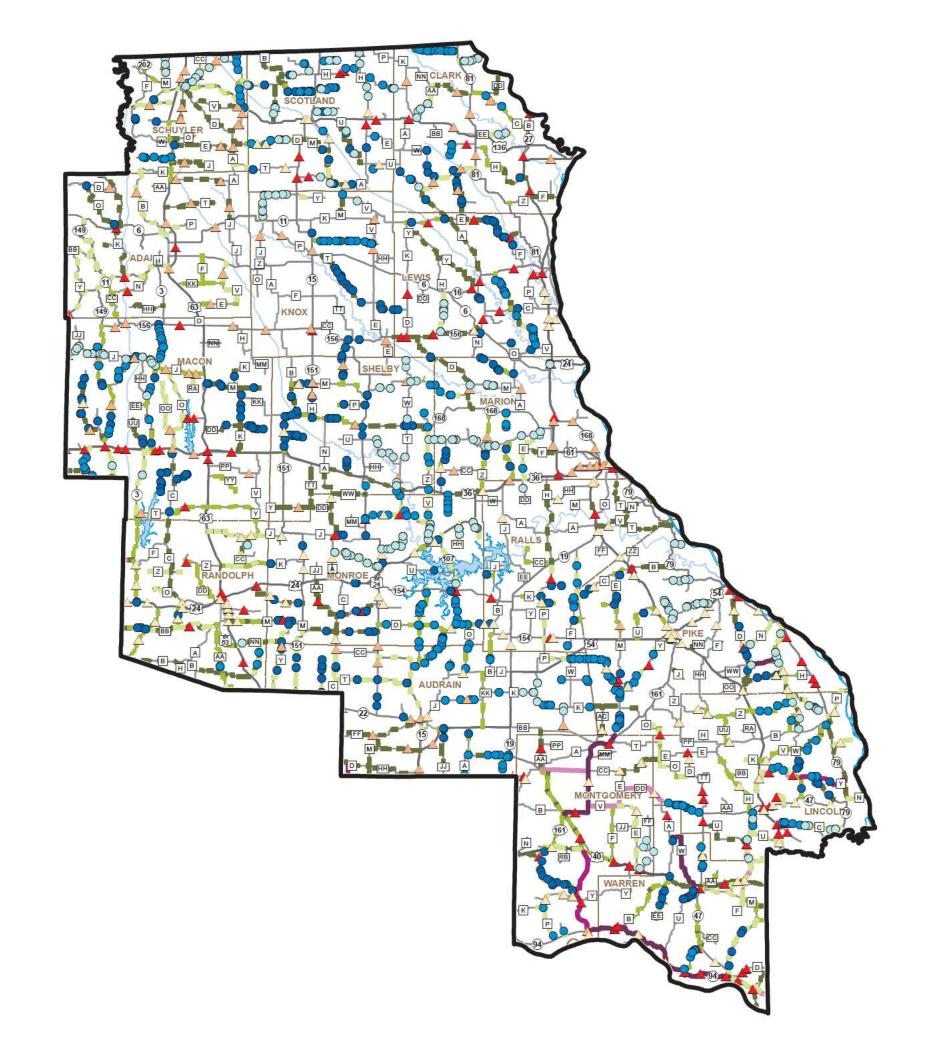
MoDOT Annually (Statewide):

- Mows about 400,000 acres
- Manages over 2,500 traffic signals, 250 dynamic message signs and 600 traffic cameras
- Stripes over 70,000 line miles
- Repairs over 15,000 miles of edge ruts
- Sweeps over 40,000 lane miles
- Replace over 100,000 linear feet of culvert pipes
- Flush over 7,000 bridges at least once

Work depicted on this map may change due to winter weather impacts or various impacts such as flooding, disasters or other immediate priorities that may occur or may be identified prior to the implementation of the various work plans.



¹ Includes insurance for general liability, vehicle liability and workers compensation.



NORTHEAST District

- ▲ 2021 Bridge Deck Sealing
- 2021 Pipe Replacement
- ■ 2021 Pavement Repair
 - 2021 Pavement Treatments
- △ 2022 Bridge Deck Sealing
- 2022 Pipe Replacement
- = 2022 Pavement Repair
- 2022 Pavement Treatments
- △ 2023 Bridge Deck Sealing
- 2023 Pipe Replacement
- = 2023 Pavement Repair
- 2023 Pavement Treatments

SFY 2020 Expenditures on all **Transportation System Operations**

Roadway:	\$20,300,000	
Utilities and Tools:	\$12,300,000	
Roadside:	\$2,300,000	
Winter:	\$6,900,000	
Incident Management:	\$1,600,000	
Bridge:	\$2,500,000	
Other 1:	\$1,400,000	

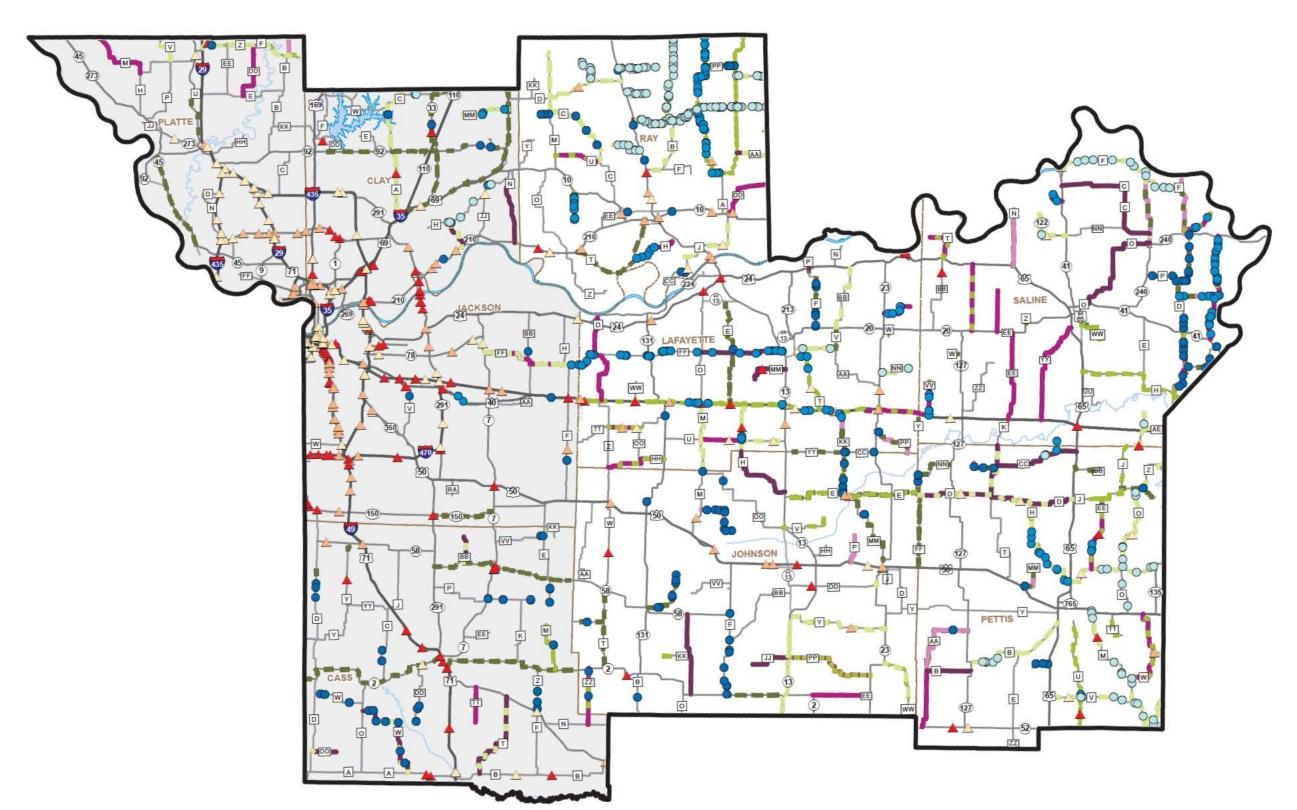
¹ Includes insurance for general liability, vehicle liability and workers compensation.

MoDOT Annually (Statewide):

- Mows about 400,000 acres
- Manages over 2,500 traffic signals, 250 dynamic message signs and 600 traffic cameras
- Stripes over 70,000 line miles
- Repairs over 15,000 miles of edge ruts
- Sweeps over 40,000 lane miles
- Replace over 100,000 linear feet of culvert pipes Flush over 7,000 bridges at least once

Work depicted on this map may change due to winter weather impacts or various impacts such as flooding, disasters or other immediate priorities that may occur or may be identified prior to the implementation of the various work plans.





Maintenance Operations **Pavement and Bridge** Work Plan Calendar Year 2021-2023 KANSAS CITY District

- 2021 Bridge Deck Sealing
- 2021 Pipe Replacement
- = = 2021 Pavement Repair

=2021 Pavement Treatments

- 2022 Bridge Deck Sealing
- 2022 Pipe Replacement
- 2022 Pavement Repair
- 2022 Pavement Treatments
- 2023 Bridge Deck Sealing
- 2023 Pipe Replacement
- 2023 Pavement Repair
- ■2023 Pavement Treatments

SFY 2020 Expenditures on all **Transportation System Operations**

\$26,100,000 Roadway: \$15,000,000 Utilities and Tools: \$3,400,000 Roadside: \$8,800,000 Winter: \$500,000 Incident Management: \$1,600,000 Bridge: \$2,000,000 Other 1:

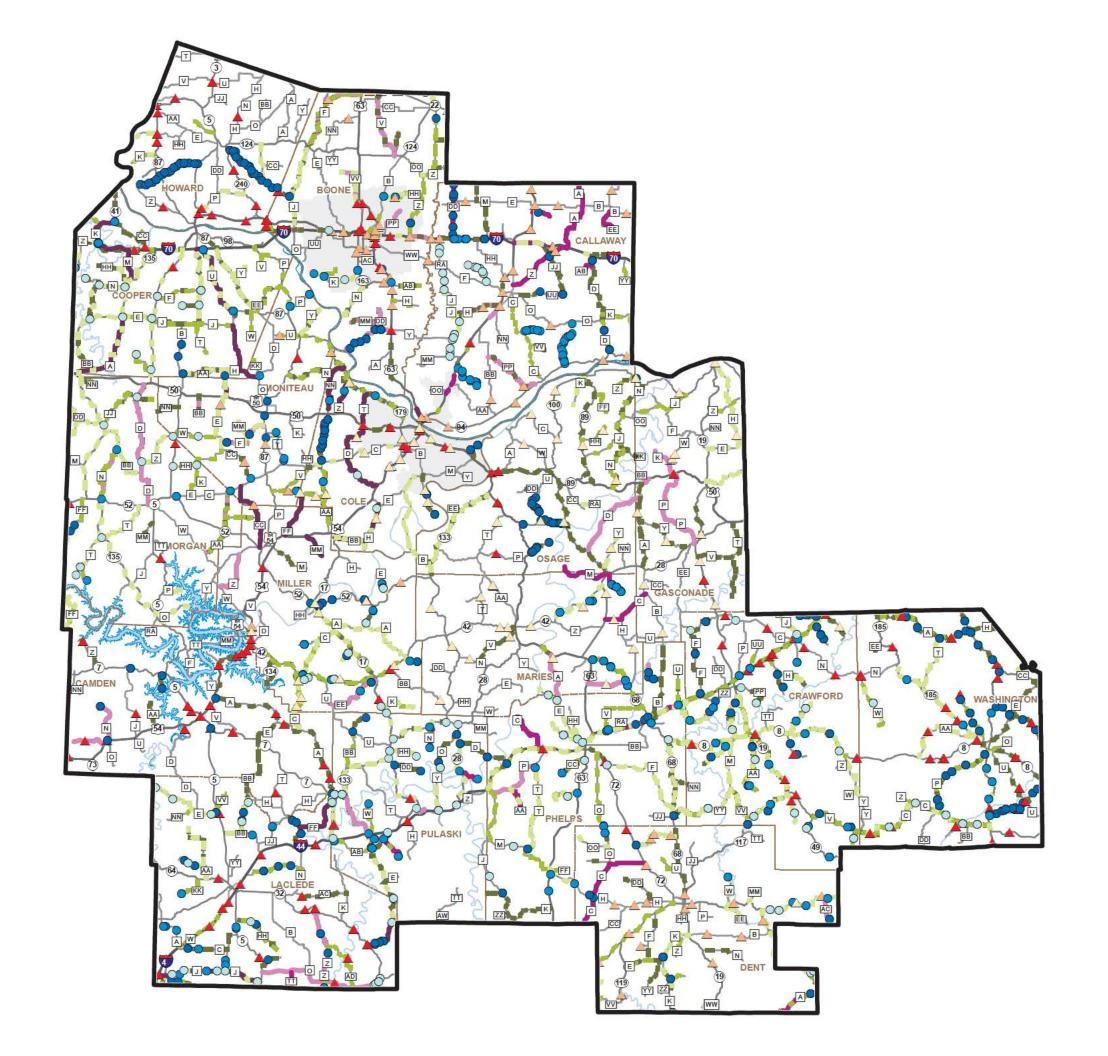
MoDOT Annually (Statewide):
- Mows about 400,000 acres

- Manages over 2,500 traffic signals, 250 dynamic message signs and 600 traffic cameras
- Stripes over 70,000 line miles
- Repairs over 15,000 miles of edge ruts
- Sweeps over 40,000 lane miles Replace over 100,000 linear feet of culvert pipes
- Flush over 7,000 bridges at least once

Work depicted on this map may change due to winter weather impacts or various impacts such as flooding, disasters or other immediate priorities that may occur or may be identified prior to the implementation of the various work plans.



¹ Includes insurance for general liability, vehicle liability and workers compensation.



Maintenance Operations Pavement and Bridge Work Plan Calendar Year 2021-2023 CENTRAL District

- ▲ 2021 Bridge Deck Sealing
- 2021 Pipe Replacement
- ■ 2021 Pavement Repair
- 2021 Pavement Treatments
- 2022 Bridge Deck Sealing
- 2022 Pipe Replacement
- = 2022 Pavement Repair
- 2022 Pavement Treatments
- △ 2023 Bridge Deck Sealing
- 2023 Pipe Replacement
- = = 2023 Pavement Repair
- 2023 Pavement Treatments

SFY 2020 Expenditures on all Transportation System Operations

 Roadway:
 \$32,900,000

 Utilities and Tools:
 \$11,800,000

 Roadside:
 \$4,500,000

 Winter:
 \$9,200,000

 Incident Management:
 \$1,500,000

 Bridge:
 \$2,100,000

 Other 1:
 \$1,800,000

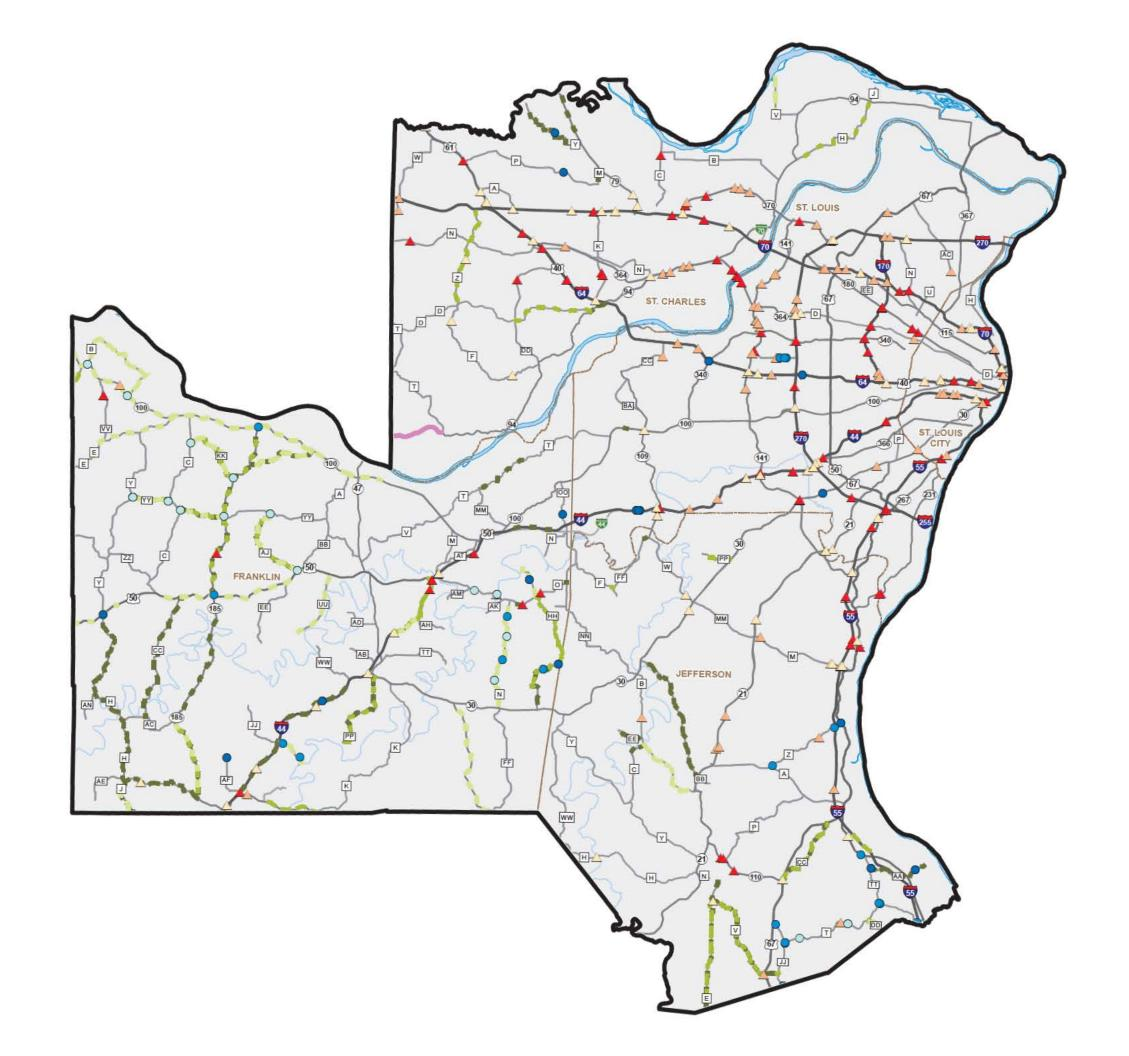
MoDOT Annually (Statewide):

- Mows about 400,000 acres
- Manages over 2,500 traffic signals, 250 dynamic message signs and 600 traffic cameras
- Stripes over 70,000 line miles
- Repairs over 15,000 miles of edge ruts
- Sweeps over 40,000 lane miles
- Replace over 100,000 linear feet of culvert pipes
- Flush over 7,000 bridges at least once

Work depicted on this map may change due to winter weather impacts or various impacts such as flooding, disasters or other immediate priorities that may occur or may be identified prior to the implementation of the various work plans.



¹ Includes insurance for general liability, vehicle liability and workers compensation.



ST. LOUIS District

- 2021 Bridge Deck Sealing
- 2021 Pipe Replacement
- = = 2021 Pavement Repair
 - 2021 Pavement Treatments
 - 2022 Bridge Deck Sealing
 - 2022 Pipe Replacement
- 2022 Pavement Repair
- 2022 Pavement Treatments
- 2023 Bridge Deck Sealing
- 2023 Pipe Replacement
- 2023 Pavement Repair
- 2023 Pavement Treatments

SFY 2020 Expenditures on all **Transportation System Operations**

Roadway: \$31,000,000 Utilities and Tools: \$12,100,000 Roadside: \$5,000,000 Winter: \$8,100,000 Incident Management: \$1,200,000 Bridge: \$2,400,000 Other 1: \$2,300,000

MoDOT Annually (Statewide):

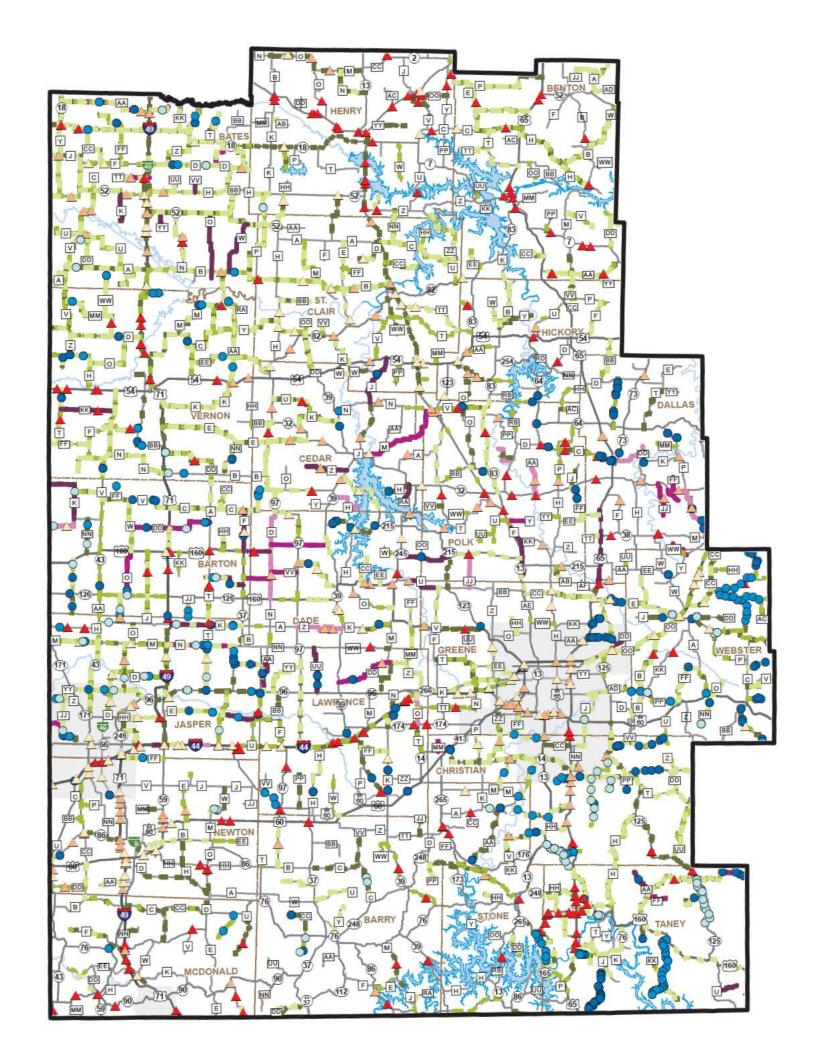
- Mows about 400,000 acres
- Manages over 2,500 traffic signals, 250 dynamic message signs and 600 traffic cameras
- Stripes over 70,000 line miles
- Repairs over 15,000 miles of edge ruts
- Sweeps over 40,000 lane miles
- Replace over 100,000 linear feet of culvert pipes
- Flush over 7,000 bridges at least once

Work depicted on this map may change due to winter weather impacts or various impacts such as flooding, disasters or other immediate priorities that may occur or may be identified prior to the implementation of the various work plans.





¹ Includes insurance for general liability,vehicle liability and workers compensation.



Maintenance Operations Pavement and Bridge Work Plan

Calendar Year 2021-2023 SOUTHWEST

- District

 2021 Bridge Deck Sealing
- 2021 Pipe Replacement
- = = 2021 Pavement Repair
- 2021 Pavement Treatments
 - 2022 Bridge Deck Sealing
 - 2022 Pipe Replacement
- 2022 Pavement Repair
 - 2022 Pavement Treatments
 - 2023 Bridge Deck Sealing
 - 2023 Pipe Replacement
- = 2023 Pavement Repair
- 2023 Pavement Treatments

SFY 2020 Expenditures on all Transportation System Operations

 Roadway:
 \$37,000,000

 Utilities and Tools:
 \$13,300,000

 Roadside:
 \$7,200,000

 Winter:
 \$8,200,000

 Incident Management:
 \$3,500,000

 Bridge:
 \$3,800,000

 Other 1:
 \$2,400,000

MoDOT Annually (Statewide):

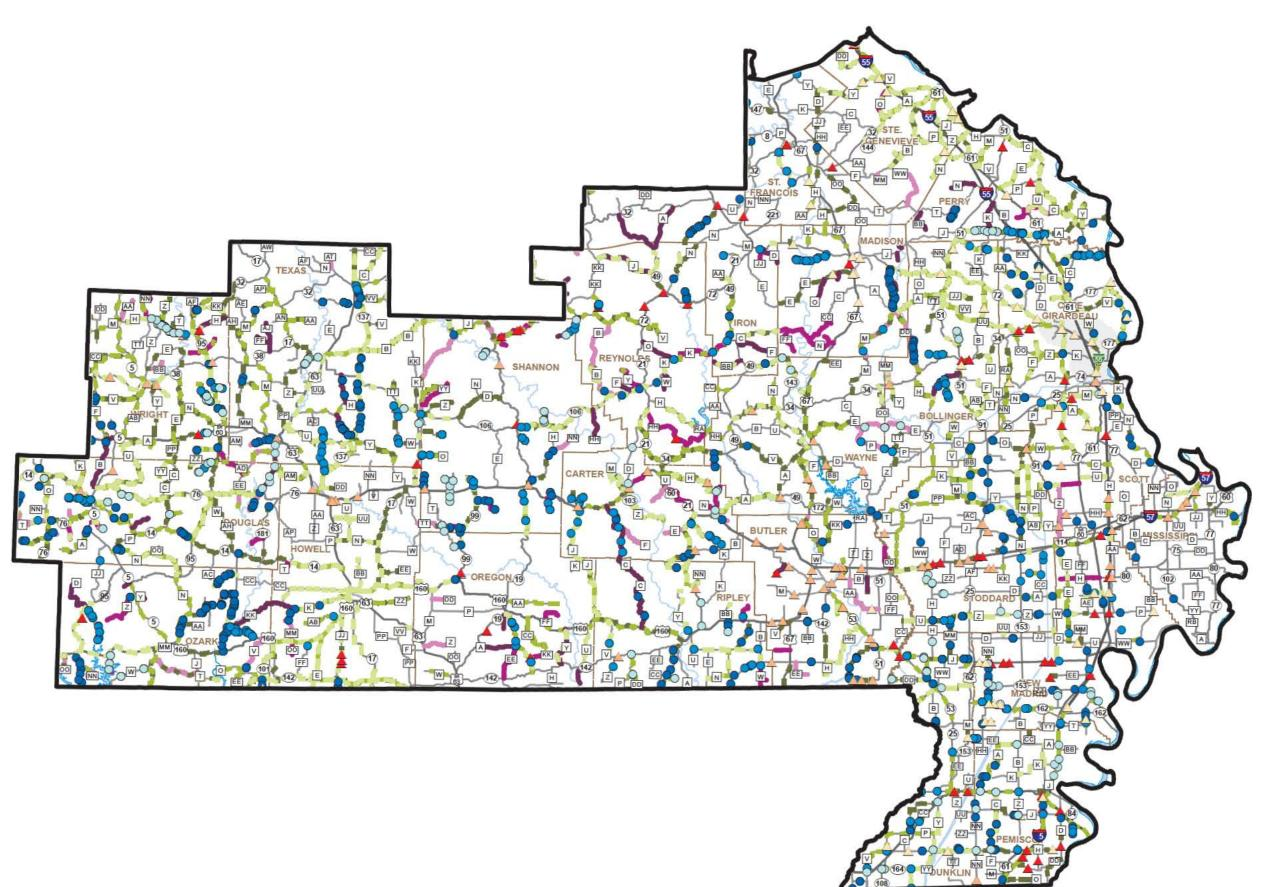
- Mows about 400,000 acres
- Manages over 2,500 traffic signals, 250 dynamic message signs and 600 traffic cameras
- Stripes over 70,000 line miles
- Repairs over 15,000 miles of edge ruts
- Sweeps over 40,000 lane miles
- Replace over 100,000 linear feet of culvert pipes
- Flush over 7,000 bridges at least once

Work depicted on this map may change due to winter weather impacts or various impacts such as flooding, disasters or other immediate priorities that may occur or may be identified prior to the implementation of the various work plans.





¹ Includes insurance for general liability, vehicle liability and workers compensation.



SOUTHEAST District

- 2021 Bridge Deck Sealing
- 2021 Pipe Replacement
- = = 2021 Pavement Repair
 - 2021 Pavement Treatments
 - 2022 Bridge Deck Sealing
 - 2022 Pipe Replacement
- 2022 Pavement Repair
- 2022 Pavement Treatments 2023 Bridge Deck Sealing
- 2023 Pipe Replacement
- 2023 Pavement Repair

=2023 Pavement Treatments

SFY 2020 Expenditures on all **Transportation System Operations**

Roadway: \$38,900,000 Utilities and Tools: \$14,300,000 Roadside: \$5,800,000 Winter: \$5,200,000 Incident Management: \$2,400,000 Bridge: \$4,100,000 Other 1: \$2,300,000

MoDOT Annually (Statewide):

- Mows about 400,000 acres
- Manages over 2,500 traffic signals, 250 dynamic message signs and 600 traffic cameras
- Stripes over 70,000 line miles
- Repairs over 15,000 miles of edge ruts
- Sweeps over 40,000 lane miles Replace over 100,000 linear feet of culvert pipes Flush over 7,000 bridges at least once

Work depicted on this map may change due to winter weather impacts or various impacts such as flooding, disasters or other immediate priorities that may occur or may be identified prior to the implementation of the various work plans.





¹ Includes insurance for general liability,vehicle liability and workers compensation.