

in a an

ST LOUIS REGIONAL FREIGHTWAY

Your Gateway to the World

BACKGROUND

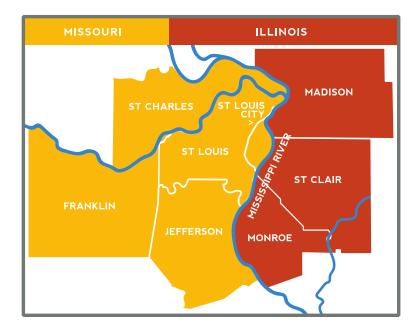
- Business unit of Bi-State Development
- Launched in September 2014
- Executive Director in July 2015
- Support from both sides of the river









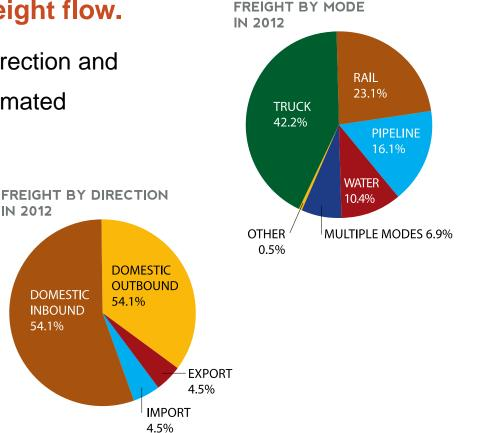


FREIGHT FLOWS

Identify what drives inbound freight flow.

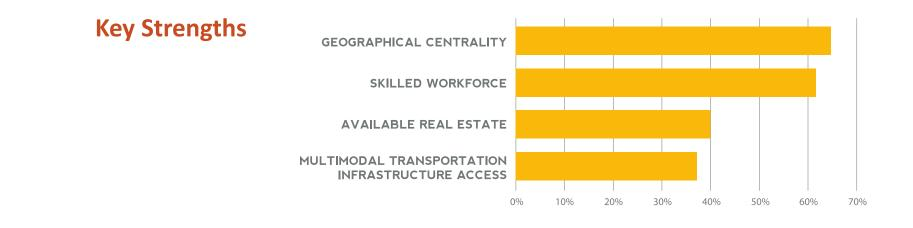
St. Louis regional freight activity by direction and mode in 2012 is displayed for the estimated210 million tons of freight

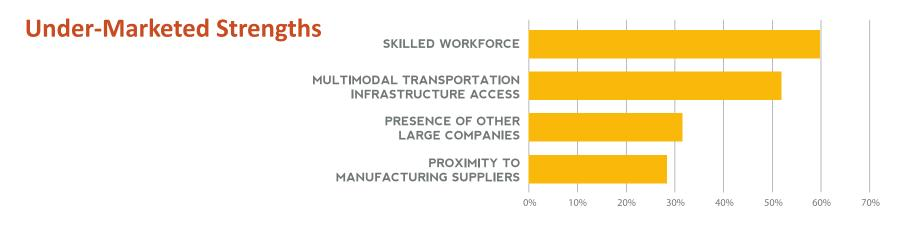
- Domestic inbound is the largest flow of freight volume
- Truck remains the dominant transportation mode





REAL ESTATE INDUSTRY WORKSHOP















Central to US manufacturing

Home to specialized industries Range of modal options

Strategic location on the Mississippi River



1 2 3 4

Central to US manufacturing

"...metropolitan areas attain a more central position within the national trade network based on their production or logistics specialties in particular commodities."

This is the case for high-ranking St. Louis.

- from 'Mapping Freight'. Brookings Institution





Home to specialized industries







Range of modal options



4 highways with national access



5 airports with capacity



6 Class I railroads



3rd largest inland port



6 natural gas & 9 refined product pipelines



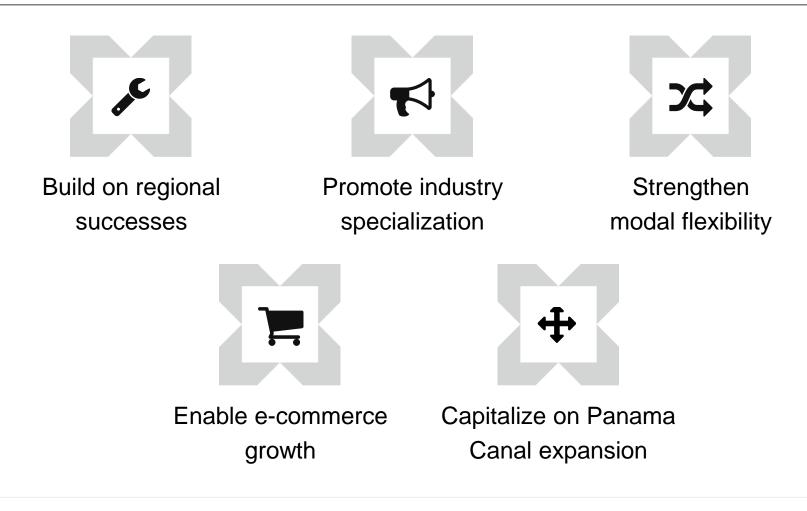


Strategic location on the Mississippi















Build on regional successes

Further understand why large manufacturers and distributors locate here

Focus and improve upon the freight-based factors








Promote industry specialization

Promote skilled workforce development

Facilitate supporting freight business development







Strengthen modal flexibility

Improve intermodal connections








Enable e-commerce growth

Increase the efficiency of the regional freight network

Optimize the network for e-commerce







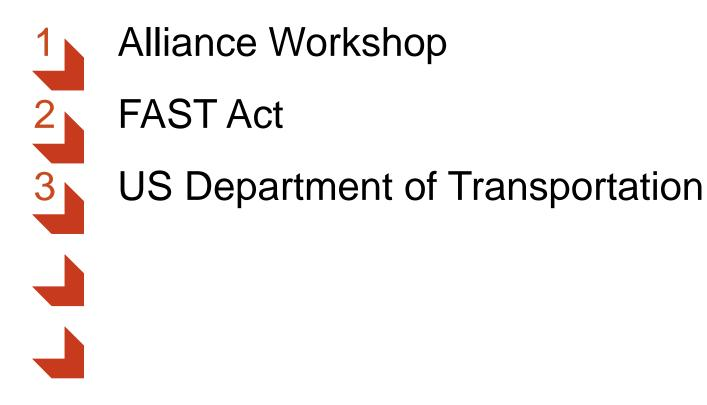
Capitalize on Panama Canal expansion

Make St. Louis a key part of the emerging national freight network

Build strategic partnerships across the nation









THANK YOU.

Mary C. Lamie, P.E. EXECUTIVE DIRECTOR

314.982.1562 MCLamie@BiStateDev.org