

105 West Capitol Avenue P.O. Box 270 Jefferson City, Missouri 65102

Missouri Department of Transportation

Patrick K. McKenna, Director

1.888.ASK MODOT (275.6636)

December 15, 2015

Dear Members of the Joint Committee on Transportation Oversight:

I'm pleased to present you with the Missouri Department of Transportation's 2015 Report to the Joint Committee on Transportation Oversight.

This comprehensive account of MoDOT's projects and finances covers July 1, 2014 to June 30, 2015 and demonstrates our commitment to fiscal responsibility and wise use of taxpayer dollars.

I look forward to working with you to deliver a safe, affordable and efficient transportation system in Missouri.

Sincerely,

Patrick K. McKenna

Director




# 4237'Tgr qt v'\q'\'j g'Lqlpv'Eqo o kwgg'' Qp'Vt cpur qt \w\dqp'Qxgt uki j v'''

# Vcdrg'qh'Eqpvgpvu'''

Gzgew	dwo'l ku	n o et l	- 11			"	""	******		'Kp'Eqo rncpeg'y ky 'Tgxkugf 'Ucwwgu'qh'O kuqwtk430; 7' * <u>Rctci tcrj</u> '' <u>Tghgtgpeg</u> +'
UZgewi	mag Cv	συτι								
Uc wwą	g''									
30"	<b>Н</b> фсре С0 D0''	Eqo d y kyj 'l	lpf gr g	kpcpekc pf gpv'C	wf kaqt	t)u'Tgr	_		u''' '3;;4''''	Reteiterj '*3+'*e+'' Reteiterj '*3+'*f+'''
**		Tucp								
40''	Rt qi to C0'' D0''	Etkegt		rt ql gev				" li i v	of that I	Rctci tcrj '*4+'' Otkf i g'Eqpuvtwevkqp''
**********	E0"	Uej gf Rt qlg	'wg''' ew'Cf f	gf 'tq't	j g'423	86/423:	'UVKR'k	p'H[ '4		)'\j g''''''
50''	C0"	F gwck Vt cpu	ngf'Yq nrqtwcy	kqp'Ko r	'hqt 'H 't qxgo	kxg'[gc gpv'Rt		<b>!''</b>	'' 'Uvc vgy k ng''	Reteiterj '*5+'' fg'''
······································	D0''	40"Q	vjgt'Vt Jugf'Cr	cpur qt	w wqp	'O qf gu	ı''		lpf gt 'qh'	***
				Gzrgpf <b>[</b> '4237		'Rt qlge	v'hqt 'Eq	pust we	evkqp'''	Retei terj '*6+
7'/'80'' ''	_		do cvgu p'4237'	–	etgf'w	q'Equad	'qh'Rt ql ''	gevu'''	••	Retei terj '*7+'( '*8+''
90'' ''	Tgeqo	o gpf	c vkqpu'	hqt 'Uvc v	wyt { '	'qt 'Tgi	wr.wqt{	'Ej cpi	i gu'''	Retei terj '*9+''
:0" "	Gzrgp	f kwtg	u'd{ 'Ug	wt eg'qh	iHwpf	u'd{ 'Fk	unt lev'''	11	**	Retei terj '*: +'''
;0"	F guli p	/Dwkf	'Rt qlg	ewi'Rt qi	t guu'k	p'H[ '42	237''	"	"	Kp'Eqo rncpeg'y ky ''
••	"	"	"	"	••	"	"	"	••	Tgxkigf 'Uw wwgu'qh'' O kinqwt k4490829''
"	**	**	**	**	**	"	**	**	"	Retei terj '*38+







# Tough Choices Ahead: **What Really Matters**

Transportation is more than just roads and bridges. It affects each and every one of us every day. It is how we get to the doctor, visit family and friends and buy the goods and services we need. It is critical to our quality of life.



# In This Report ...

The 2015 Report to the Joint Committee on Transportation Oversight provides a comprehensive account of MoDOT's projects and finances from July 1, 2014 to June 30, 2015.

The Missouri Department of Transportation is:

- Committed to fiscal responsibility by being good stewards and using taxpayer dollars wisely;
- Committed to innovation to help address the state's transportation needs; and
- Committed to promoting safety.

In addition to explaining our project planning process, the report lists the projects included in the 2016-2020 Statewide Transportation Improvement Program, our five-year transportation project schedule.



# **Focusing On Missouri Bridges**

Missouri currently has 641 critical-condition bridges—50 more than a year ago. These bridges are just one or two steps away from being closed.

These bridges are an average of 64 years old but were designed and built to last 50 years. It is due to a diligent program of inspection, repair and maintenance that the structures remain in service. Bridges are closed when a problem is discovered that is a safety issue. But given current financial confines, MoDOT will have to carefully prioritize which bridges are repaired or replaced and which might need to be closed.

It would take more than \$820 million to replace all of the current criticalcondition bridges throughout the state. The construction cycle is ongoing. On average, approximately 100 bridges fall into this category each year.

Prioritizing How We Spend Our Dollars: MoDOT will focus its resources on maintaining our state's highway system, which is the nation's 7th largest.

It will be a challenge as costs of asphalt, concrete and steel—the staples of the industry—cost as much as 200 percent more than they did in 1992. We will have to stretch every dollar further through efficiency because





Three out of four teens killed in Missouri crashes were unbuckled.



One in five crashes in Missouri involved a young driver under the age of 21.

inflation has decreased our purchasing power by more than 50 percent. MoDOT will continue to address the state's transportation needs using all available resources, innovation and forward thinking.

The Missouri Highways and Transportation Commission approved the 2016-2020 Statewide Transportation Improvement Program (STIP) in July, demonstrating its commitment to taking care of the existing highway system. The STIP lists all transportation projects planned by state and regional agencies for a five-year period (July 1, 2015 through June 30, 2020).

Missouri's 2016-2020 STIP is primarily maintenancefocused with little room for anything else. In previous years, the annual contractor awards in the STIP were as high as \$1.2 billion, with about 50 percent used for taking care of the system. Without bond proceeds and funding from the American Recovery and Reinvestment Act, STIP awards have declined and nearly 85 percent is aimed at taking care of the system.



The complete plan can be viewed at www.modot.org/plansandprojects/construction program/STIP2016-2020/.



# **X** Keeping Missourians Safe

MoDOT will look to the Missouri General Assembly in 2016 to pass two pieces of legislation focused on safety.

In 2014, there were 766 fatalities on Missouri roads. As of Nov. 16, 2015, there were more than 740 fatalities. On the same date a year ago, there were 648 fatalities. Missouri's fatal crashes revealed 63 percent of the fatalities were unbuckled when the crash occurred. Seat belt surveys continue to show that 20 percent of the general public and one-third of teens still do not use seat belts.

Primary Enforcement of Safety Belt Law: Missouri's statewide law is a secondary enforcement law with regard to wearing a seat belt. A law enforcement officer must have stopped a driver for some other violation to also cite the driver for not wearing their seat belt. The proposed legislation will allow a law enforcement officer to stop a driver solely for failure to wear their seat belt if the violation is clearly visible to the officer.

### Consider:

- Six out of 10 vehicle occupants killed in Missouri crashes were unbuckled:
- Three out of four teens killed in Missouri crashes were unbuckled: and
- One in five crashes in Missouri involved a young driver under the age of 21.

All Driver Texting Ban: Missouri's current law, passed in 2009, prohibits texting while driving for drivers 21 years of age and under. The proposed legislation would prohibit all drivers from texting and driving when operating a motor vehicle.



# Economic Development

Impacting Our Communities: A sound transportation system creates jobs and strengthens the economy. Infrastructure is one of the first considerations when new businesses decide where to locate. MoDOT is forced to prioritize where it spends its limited funds. This means lost economic development opportunities for Missourians.

David Young, complex manager at Tyson Foods in Monett, believes a safe and efficient highway system is important to him and to his business. He points out that the highway system is the primary way employees and delivery trucks get to and from their operations at Tyson, from transporting live chickens and raw materials for packaging, to distributing their finished products.

For Tyson, the lack of major transportation improvements creates an almost immediate market impact. If bridges have weight limits, trucks must go miles out of their way. "This then creates competitive disadvantages for Tyson and holds them back from distributing or traveling in certain areas," Young says.

MoDOT Releases First State Freight Plan: The Missouri Department of Transportation, together with key freight partners, developed the Missouri State Freight Plan to provide a vision and plan for taking care of its existing freight system and make the best and most strategic investments possible when funds are available. The plan was released at the Missouri Highways and Transportation Commission's February meeting.

Missouri's multimodal freight system is a vital cog in the state's economy; it supports the movement of trucks, planes, barges and trains as they transport more than one billion tons of freight valued at about \$1.3 trillion per year.



MoDOT has the plan, but lacks the resources to build the freight network that will spur Missouri's economy. This is another missed opportunity for economic development.

Waterways Trust Fund: The department will work with the General Assembly to enact legislation to establish a Waterways Trust Fund which would fund capital improvement projects for ports across the state. This would serve as a dedicated funding source of General Revenue dollars.



### **Good Governance**

Financial Management In Good Shape: A team of independent auditors determined that the department's finances meet generally accepted accounting principles—which shows we are being accountable with the resources we are given. It is the 16th consecutive year that MoDOT has received a clean opinion, meaning that the agency's financial statements are sound.



Support for Transportation: The "Report Card from Missourians," conducted in late spring and early summer, monitored customer satisfaction and support for additional funding streams. The survey, last done in 2013, was conducted by phone to more than 3,500 randomly selected persons. The survey, last done in 2015, was conducted by phone to more than 3,500 persons to obtain a representative population sample across Missouri.

### Findings included:

- 87 percent of those polled were willing to pay more to adequately fund Missouri state roads.
- 81 percent of those surveyed were satisfied with MoDOT, and
- 85 percent said they trust MoDOT to keep its commitments.


When asked about specific funding mechanisms, the top choice was an increase in the state fuel tax (24 percent) followed closely by adding tolls to some interstate highways (23 percent). Two years ago, the survey results showed that an increase in the general sales tax

was the most favored funding stream. Other new revenue sources supported were: increase car registration and license fees (11.4 percent) and replace state gas tax with a vehicle mileage tax (13 percent).

Meet Our Commitments: Through solid fiscal management, MoDOT will continue working to bring in projects on time and under budget—keeping our commitment to preserve the transportation system which is essential to the state. In the last 10 years, MoDOT completed 4,606 projects worth \$12.2 billion; these projects came in 6.3 percent under budget. To date in Fiscal Year 2016, 70 percent of the completed projects were done on or ahead of schedule.

Managing Resources Through Innovation: Innovation is at the heart of MoDOT's creative culture. The agency strives to be bold and deliver the best value to our customers. Front and center is the annual employee competition, Innovations Challenge.

Since it began in 2007, the challenge format has generated more than 1,000 employee innovations with more than 100 chosen to be MoDOT best practices. MoDOT shares these best practices with transportation partners in Missouri and across the nation.



MoDOT Embarks On "Road to Tomorrow": The Missouri Highways and Transportation Commission would like to see the nation's oldest interstate highway reborn through innovation and technology.

In June, the MHTC announced its intention to make Interstate 70 from Kansas City to St. Louis available to private industry, entrepreneurs and innovators as a laboratory for construction of the next generation of highways through a program dubbed "Road to Tomorrow."

A team of MoDOT employees has been soliciting and evaluating ideas from the private sector. Those ideas

focus on innovations in traffic engineering, design and construction and innovative ways of funding transportation infrastructure. MoDOT looks forward to exploring creative solutions for I-70.

Commercial Motor Vehicle Platooning Pilot: The department will work with the General Assembly to pass legislation to authorize a pilot project involving platooning of commercial motor vehicles. Platooning is a wireless technology that connects trucks and would allow for the second truck to follow at a close distance for better fuel economy and safety. Current state laws relating to commercial motor vehicles would remain intact.

# **>>**

### Missouri's Future



Moving Forward With A New Director: Patrick K. McKenna has been named the new director of the Missouri Department of Transportation by the Missouri Highways and Transportation Commission. He started Dec. 7.

McKenna previously served as the deputy commissioner of the New Hampshire Department of

Transportation. In his role as deputy commissioner, McKenna served as the chief financial, operating and legislative officer for the organization. He has also worked in leadership positions in the public, private and non-profit sectors. McKenna also worked for several years as the sole proprietor of a real estate holdings company.

McKenna will replace Interim Director Roberta Broeker, who will return to her previous position as MoDOT's chief financial officer.

Maintaining Our System: MoDOT understands the critical link between Missouri's transportation funding challenge and citizens receiving the services and transportation options they need and want. The agency remains dedicated to maintaining our system and honoring our commitments with the resources that have been made available to us.

As the agency charts our course for the future, the Missouri Department of Transportation's charge remains unchanged: continue to be good stewards of taxpayer dollars, continue to look for innovative solutions, provide outstanding customer service and promote safety.



For more information visit www.modot.org.



### Missouri Revised Statutes

# Chapter 21 General Assembly Section 21.795

August 28, 2015

Joint committee on transportation oversight, members, quorum--report, when, contents--meetings, examination of reports, records required to be submitted.

- 21.795. 1. There is established a permanent joint committee of the general assembly to be known as the "Joint Committee on Transportation Oversight" to be composed of seven members of the standing transportation committees of both the senate and the house of representatives and three nonvoting ex officio members. Of the fourteen members to be appointed to the joint committee, the seven senate members of the joint committee shall be appointed by the president pro tem of the senate and minority leader of the senate and the seven house members shall be appointed by the speaker of the house of representatives and the minority floor leader of the house of representatives. The seven senate members shall be composed, as nearly as may be, of majority and minority party members in the same proportion as the number of majority and minority party members in the senate bears to the total membership of the senate. No major party shall be represented by more than four members from the house of representatives. The ex officio members shall be the state auditor, the director of the oversight division of the committee on legislative research, and the commissioner of the office of administration or the designee of such auditor, director or commissioner. The joint committee shall be chaired jointly by both chairs of the senate and house transportation committees. A majority of the committee shall constitute a quorum, but the concurrence of a majority of the members, other than the ex officio members, shall be required for the determination of any matter within the committee's duties.
- 2. The department of transportation shall submit a written report prior to December thirty-first of each year to the governor and the lieutenant governor. The report shall be posted to the department's internet website so that general assembly members may elect to access a copy of the report electronically. The written report shall contain the following:
- (1) A comprehensive financial report of all funds for the preceding state fiscal year which shall include a report by independent certified public accountants, selected by the commissioner of the office of administration, attesting that the financial statements present fairly the financial position of the department in conformity with generally accepted government accounting principles. This report shall include amounts of:
- (a) State revenues by sources, including all new state revenue derived from highway users which results from action of the general assembly or voter-approved measures taken after August 28, 2003, and projects funded in whole or in part from such new state revenue, and amounts of federal revenues by source;
  - (b) Any other revenues available to the department by source;
- (c) Funds appropriated, the amount the department has budgeted and expended for the following: contracts, right-of-way purchases, preliminary and construction engineering, maintenance operations and administration;

- (d) Total state and federal revenue compared to the revenue estimate in the fifteen-year highway plan as adopted in 1992. All expenditures made by, or on behalf of, the department for personal services including fringe benefits, all categories of expense and equipment, real estate and capital improvements shall be assigned to the categories listed in this subdivision in conformity with generally accepted government accounting principles;
- (2) A detailed explanation of the methods or criteria employed to select construction projects, including a listing of any new or reprioritized projects not mentioned in a previous report, and an explanation as to how the new or reprioritized projects meet the selection methods or criteria;
- (3) The proposed allocation and expenditure of moneys and the proposed work plan for the current fiscal year, at least the next four years, and for any period of time expressed in any public transportation plan approved by either the general assembly or by the voters of Missouri. This proposed allocation and expenditure of moneys shall include the amounts of proposed allocation and expenditure of moneys in each of the categories listed in subdivision (1) of this subsection;
- (4) The amounts which were planned, estimated and expended for projects in the state highway and bridge construction program or any other projects relating to other modes of transportation in the preceding state fiscal year and amounts which have been planned, estimated or expended by project for construction work in progress;
- (5) The current status as to completion, by project, of the fifteen-year road and bridge program adopted in 1992. The first written report submitted pursuant to this section shall include the original cost estimate, updated estimate and final completed cost by project. Each written report submitted thereafter shall include the cost estimate at the time the project was placed on the most recent five-year highway and bridge construction plan and the final completed cost by project;
- (6) The reasons for cost increases or decreases exceeding five million dollars or ten percent relative to cost estimates and final completed costs for projects in the state highway and bridge construction program or any other projects relating to other modes of transportation completed in the preceding state fiscal year. Cost increases or decreases shall be determined by comparing the cost estimate at the time the project was placed on the most recent five-year highway and bridge construction plan and the final completed cost by project. The reasons shall include the amounts resulting from inflation, department-wide design changes, changes in project scope, federal mandates, or other factors;
- (7) Specific recommendations for any statutory or regulatory changes necessary for the efficient and effective operation of the department;
- (8) An accounting of the total amount of state, federal and earmarked federal highway funds expended in each district of the department of transportation; and
- (9) Any further information specifically requested by the joint committee on transportation oversight.
- 3. Prior to February fifteenth of each year, the committee shall hold an annual meeting and call before its members, officials or employees of the state highways and transportation commission or department of transportation, as determined by the committee, for the sole purpose of receiving and examining the report required pursuant to subsection 2 of this section. The committee shall not have the power to modify projects or priorities of the state highways and transportation commission or department of transportation. The committee may make recommendations to the state highways and transportation commission or the department of transportation. Disposition of those recommendations shall be reported by the commission or the department to the joint committee on transportation oversight.
- 4. In addition to the annual meeting required by subsection 3 of this section, the committee shall meet two times each year. The co-chairs of the committee shall establish an agenda for each

meeting that may include, but not be limited to, the following items to be discussed with the committee members throughout the year during the scheduled meeting:

- (1) Presentation of a prioritized plan for all modes of transportation;
- (2) Discussion of department efficiencies and expenditure of cost-savings within the department;
- (3) Presentation of a status report on department of transportation revenues and expenditures, including a detailed summary of projects funded by new state revenue as provided in paragraph (a) of subdivision (1) of subsection 2 of this section; and
- (4) Implementation of any actions as may be deemed necessary by the committee as authorized by law. The co-chairs of the committee may call special meetings of the committee with ten days' notice to the members of the committee, the director of the department of transportation, and the department of transportation.
- 5. The committee shall also review all applications for the development of specialty plates submitted to it by the department of revenue. The committee shall approve such application by a majority vote. The committee shall approve any application unless the committee receives:
- (1) A signed petition from five house members or two senators that they are opposed to the approval of the proposed license plate and the reason for such opposition;
- (2) Notification that the organization seeking authorization to establish a new specialty license plate has not met all the requirements of section <u>301.3150</u>;
  - (3) A proposed new specialty license plate containing objectionable language or design;
- (4) A proposed license plate not meeting the requirements of any reason promulgated by rule. The committee shall notify the director of the department of revenue upon approval or denial of an application for the development of a specialty plate.
- 6. The committee shall submit records of its meetings to the secretary of the senate and the chief clerk of the house of representatives in accordance with sections 610.020 and 610.023.
- (L. 1998 H.B. 1681 & 1342 merged with S.B. 883, A.L. 2003 H.B. 668, A.L. 2004 S.B. 1233, et al., A.L. 2009 H.B. 683 merged with H.B. 752, A.L. 2012 H.B. 1402)
- (2009) Messages on specialty license plates communicate private, not government, speech; specialty plate program allows the State to engage in viewpoint discrimination and thus violates the First Amendment. Roach v. Stouffer, 560 F.3d 860 (8th Cir.).

# Financial Statements RSMo 21.795.2

The information in this section is in accordance with the following section of the reporting statute. "2. The department of transportation shall submit a written report prior to December thirty-first of each year to the governor and the lieutenant governor. The report shall be posted to the department's Internet website so that general assembly members may elect to access a copy of the report electronically. The written report shall contain the following:

- (1) A comprehensive financial report of all funds for the preceding state fiscal year which shall include a report by independent certified public accountants, selected by the commissioner of the office of administration, attesting that the financial statements present fairly the financial position of the department in conformity with generally accepted government accounting principles. This report shall include amounts of:
- (a) State revenues by sources, including all new state revenue derived from highway users which results from action of the general assembly or voterapproved measures taken after August 28, 2003, and projects funded in whole or in part from such new state revenue, and amounts of federal revenues by source;
- (b) Any other revenues available to the department by source;
- (c) Funds appropriated, the amount the department has budgeted and expended for the following: contracts, right-of-way purchases, preliminary and construction engineering, maintenance operations and administration;
- (d) Total state and federal revenue compared to the revenue estimate in the fifteen-year highway plan as adopted in 1992. All expenditures made by, or on behalf of, the department for personal services including fringe benefits, all categories of expense and equipment, real estate and capital improvements shall be assigned to the categories listed in this subdivision in conformity with generally accepted government accounting principles,..." Section 21.795.2(1), RSMo Supp. 2009.

As part of the annual report legislation, MoDOT is required to have its financial data audited by independent certified public accountants. MoDOT retained RubinBrown, LLP, who audited the department's financial statements for the fiscal year ended June 30, 2015.

The audited comprehensive annual financial report encompasses \$2.22 billion in expenditures, including other state agencies. The agency is responsible for building and maintaining the 33,892-mile state highway system, as well as for planning and distributing funds for the state's aviation, waterways, railroads and transit needs. MoDOT has facilities in every county in the state and has over 5,000 employees providing services to the citizens of Missouri.

The fiscal year 2015 auditor's report contains the unmodified opinion of the auditors that the combined financial statements present fairly, in all material respects, the financial position of the department and the results of its operations and cash flows, in conformity with accounting principles generally accepted in the United States.

# Comprehensive Annual Financial Report

for the fiscal year ended **June 30, 2015** 

Prepared by the Financial Services Division under the direction of Roberta Broeker, CPA, Interim Director/Chief Financial Officer and Brenda Morris, CPA, Financial Services Director

> Missouri Department of Transportation 105 West Capitol Avenue Jefferson City, MO 65102 573-526-8106



# **Table of Contents**

	Page
Introductory Section	_
Letter of Transmittal	7
Principal Officials	12
Organizational Chart	13
Financial Section	
Independent Auditors' Report on Financial Statements and Supplementary Information	17
Management's Discussion and Analysis	22
Basic Financial Statements	
Government-wide Financial Statements	
Statements of Net Position	36
Statements of Activities	37
Fund Financial Statements	
Governmental Funds	
Balance Sheets	40
Reconciliation of the Governmental Funds Balance Sheets to the Statements of Net Position	43
Statements of Revenues, Expenditures and Changes in Fund Balances	44
Reconciliation of the Governmental Funds Statements of Revenues, Expenditures and Changes in Fund Balances to the Statements of Activities	47
Proprietary Funds	
Statements of Net Position	48
Statements of Revenues, Expenses and Changes in Net Position	49
Statements of Cash Flows	50
Fiduciary Funds	
Statements of Assets and Liabilities – Agency Fund	51
Index for the Notes to the Financial Statements	55
Required Supplementary Information	
Budgetary Comparison Schedules – State Highways and Transportation Department Fund	84
Budgetary Comparison Schedules – State Road Fund	85
Budget Basis to GAAP Reconciliations and Disclosure	86
Schedule of Proportionate Share of Net Pension Liability (NPL)	87
Schedule of Pension Contributions	87
Schedule of Funding Progress – Other Post-Employment Benefits	88
Combining Financial Statements	
Nonmajor Governmental Funds	
Combining Balance Sheets	90
Combining Statements of Revenues, Expenditures and Changes in Fund Balances	92
Proprietary Funds – Internal Service	
Combining Statements of Net Position	96
Combining Statements of Revenues, Expenses and Changes in Net Position	97
Combining Statements of Cash Flows	98

# **Table of Contents**

# (continued)

	Page
Fiduciary Funds – Agency	
Combining Statements of Assets and Liabilities	101
Combining Statements of Changes in Assets and Liabilities	102
Budgetary Comparison Schedules and Reconciliations – Debt Service and Nonmajor Governmental Funds	
Budgetary Comparison Schedule and Reconciliation – State Road Bond Fund	106
Budgetary Comparison Schedule and Reconciliation – Multimodal Federal Fund	107
Budgetary Comparison Schedule and Reconciliation – State Transportation Fund	108
Budgetary Comparison Schedule and Reconciliation – Aviation Trust Fund	109
Budgetary Comparison Schedule and Reconciliation – State Transportation Assistance Revolving Fund	110
Budgetary Comparison Schedule and Reconciliation – Motor Carrier Services (MCS) Federal Fund	111
Budgetary Comparison Schedule and Reconciliation – Grade Crossing Safety Fund	112
Budgetary Comparison Schedule and Reconciliation – Railroad Expense Fund	113
Budgetary Comparison Schedule and Reconciliation – Highway Safety Fund	114
Budgetary Comparison Schedule and Reconciliation – Motorcycle Safety Fund	115
Statistical Section	
Index and Overview Statistical Section	119
Financial Trends	121
Revenue Capacity	128
Debt Capacity	132
Demographic and Economic Information	136
Operating Information	140
Other Information	
Independent Auditors' Report on Internal Control Over Financial Reporting and on Compliance and Other Matters Based on an Audit of the Financial Statements Performed in Accordance with <i>Government Auditing Standards</i>	149



This page intentionally left blank



This page intentionally left blank



**Missouri Department of Transportation** 

Roberta Broeker, Interim Director

105 West Capitol AvenueP.O. Box 270Jefferson City, Missouri 65102

573.751.2551 Fax: 573.751.6555

1.888.ASK MODOT (275.6636)

September 28, 2015

The Honorable Jay Nixon, Governor Members of the Missouri Legislature Members of the Missouri Highways and Transportation Commission Citizens of the State of Missouri

The Missouri Department of Transportation (MoDOT or the Department) is pleased to submit the Comprehensive Annual Financial Report (CAFR) of the Department for the fiscal year ended June 30, 2015.

Revised Statutes of Missouri, Section 21.795, require the Department, an agency of the state of Missouri, to have a financial statement audit performed annually by an independent certified public accountant. In fulfillment of this requirement, as well as bond requirements, the Department prepared this CAFR and contracted with the independent auditing firm of RubinBrown, LLP to audit the financial statements.

The objective of the independent audit is to provide reasonable assurance the financial statements are free from material misstatement. The independent audit involved examining, on a test basis, evidence supporting the amounts and disclosures in the financial statements, assessing the accounting principles used and significant estimates made by management and evaluating the overall financial statement presentation. The independent auditors concluded, based upon the audit, that there was a reasonable basis for rendering an unmodified opinion and that the Department's financial statements for the fiscal year ended June 30, 2015, are fairly presented, in all material respects, in conformity with accounting principles generally accepted in the United States of America (GAAP). Their report is presented as the first component in the financial section of this report.

GAAP requires management provide a narrative introduction, overview and analysis to accompany the basic financial statements in the form of Management's Discussion and Analysis. This letter of transmittal is designed to complement Management's Discussion and Analysis, which can be found immediately following the report of the independent auditors, and should be read in conjunction with it.

The CAFR comprises all funds from which MoDOT spends including certain other state agencies' spending as allowed by Missouri law. Only MoDOT appropriations are reported for other state of Missouri funds. Responsibility for both the accuracy of the data and the completeness and fairness of the presentation, including all disclosures, rests with the Department.

To provide a reasonable basis for making these representations, the Department has established a comprehensive internal control framework designed to protect the Department's assets from loss, theft, or misuse and to compile reliable information for the preparation of the financial statements in conformity with GAAP. The Department's internal control includes both automated controls, which are an integral component of the financial accounting system, and comprehensive policies and procedures. In addition, the Department's Audits and Investigations Division is an independent audit unit that performs audits of the various districts and divisions of the Department.

Because the cost of internal controls should not outweigh their benefits, the Department's comprehensive framework of internal control has been designed to provide reasonable rather than absolute assurance that the financial statements are free from material misstatements.

To the best of our knowledge and belief, this financial report is complete and reliable in all material respects and is reported in a manner designed to present fairly the financial position and results of operations of the various funds. All disclosures necessary to enable the reader to gain an understanding of the Department's financial activities have been included.

### **Profile of the Department**

MoDOT works to provide a world-class transportation experience that delights our customers and promotes a prosperous Missouri. The Department is responsible for designing, building, operating and maintaining Missouri's transportation system - the seventh largest in the United States with approximately 33,895 miles of highway and 10,376 bridges. The Department also works to improve airports, river ports, railroads, public transit systems and pedestrian and bicycle travel.

In 1979, voters of the State passed a constitutional amendment merging the State Highway Department with the Department of Transportation, becoming the Missouri Highways and Transportation Department. In 1996, the Missouri Highways and Transportation Department became the Missouri Department of Transportation by legislative action. The Missouri Highways and Transportation Commission (MHTC or Commission), a six-member bipartisan board, governs the Department. Commission members are appointed by the governor and are confirmed by the Missouri Senate. No more than three commission members may be of the same political party. The Commission appoints the MoDOT director.

The Commission is responsible for the annual update of the Department's five-year Statewide Transportation Improvement Program (STIP) and awards contracts for highway projects. The Commission has authority to issue bonds secured by highway revenues.

As shown on the organizational chart following this letter, the Department is organized by divisions and districts. The divisions represent a variety of disciplines and provide direction and oversight of the activities in the districts and support to the Department. These activities include the design and construction of highways and facilities, transportation planning including the five-year STIP, maintenance and safety of the existing highway system and activities related to other modes of transportation, such as aviation, railways, river ports, freight, transit, and bicycle and pedestrian facilities. The districts represent seven geographical regions of the state of Missouri and are responsible for providing projects and services to the citizens of Missouri.

### **Budgetary Controls**

The Commission approves the appropriation request submitted to the State Legislature for all governmental funds reported by MoDOT with the exception of those funds appropriated to other state agencies and to the Office of Administration for certain fringe benefits. The request is developed with input from the districts and divisions. The legal authority of the State Road Fund budget and any related amendments is the Commission. The legal authority for all other funds rests with the Legislature who takes action on appropriation requests between January and May for the subsequent year's appropriations.

The Department relies on the statewide accounting system to control total expenditures by appropriation utilizing features in the system to ensure budgetary compliance. An additional budgetary control in place includes management using reports to monitor spending by program, division or appropriation.

### **Missouri Economy**

Missouri's transportation system impacts the state's economy. Missouri businesses depend on our roadways, rail, waterways and airports to move their products and services both nationally and globally. An efficient, well-connected transportation system helps attract new businesses to our communities and helps existing businesses maintain a competitive edge with easy customer access, minimal shipping costs and strong links to a diverse workforce. The Department believes investments in transportation should create jobs and provide opportunities for advancement to all Missouri citizens.

Missouri employment continues to show slight growth. Per the Bureau of Labor Statistics, United States Department of Labor, in fiscal year 2015, the unemployment rate continued to decline to 5.8 percent in June 2015. This compares to an unemployment rate of 6.5 percent in June 2014. Compared to the national trend, the Missouri unemployment rate declined less than the United States rate and ended 0.5 percentage points higher in June of 2015 than the national rate of 5.3 percent. Employment gains occurred over the previous year in most areas including construction, manufacturing, finance, professional and business services, educational and health services, leisure and hospitality and

government. Personal income in the first quarter of 2015 is continuing to show steady growth at 3.6 percent over the previous year. Consumer confidence increased in fiscal year 2015, but still remains fairly low, which indicates that consumers continue to be cautious about making purchases.

MoDOT contributes to the economy in the areas of job creation, personal income growth and new value added to the economy. Based on the 2015-2019 STIP investment of \$3,468.0 million, an analysis estimates that on average, each year the plan creates 3,946 additional jobs, \$203.1 million in new personal income and \$247.8 million in new value added to the economy. By comparison, the analysis of the 2014-2018 STIP investment of \$4,400.0 million estimates 6,528 jobs, \$309.9 million in new personal income and \$414.5 million in new value added to the economy. The methodology used for the analysis of the 2015-2019 STIP was updated to include higher wage rates, increased labor productivity and fewer large transportation improvement projects. While providing a more accurate estimate of economic return, the overall result is a smaller transportation investment in this STIP supports fewer jobs and has a smaller return for every dollar invested.

The Department's state fuel tax receipts, the second largest source of transportation revenue, increased 1.2 percent in 2015 from 2014; however, the 2015 state fuel tax receipts are 5.0 percent lower than receipts from 2008, the year with the most receipts in the last eight years. Lower fuel prices have equated to people driving more, which in turn uses more fuel. There have been no increases in the motor fuel tax rate since 1996 and it is not indexed to keep pace with inflation. Motor vehicle and driver licensing fees increased 3.0 percent from 2014. Vehicle and driver licensing fees, similar to motor fuel taxes, are not indexed to keep pace with inflation and for most annual registration fees no increases have occurred since 1984. Motor vehicle sales tax receipts increased 6.1 percent from 2014. Overall, state revenues for the Department increased 3.1 percent in 2015 compared to 2014.

Federal funding continues to be uncertain. Congress passed Moving Ahead for Progress in the 21<sup>st</sup> Century (MAP-21), a two-year \$105.0 billion transportation bill for the nation's transportation projects on June 29, 2012. This two-year act was set to expire September 30, 2014. On July 31, 2014, Congress transferred \$10.8 billion into the Highway Trust Fund and extended MAP-21 until May 31, 2015. In May 2015, Congress passed another two-month extension that expired July 31, 2015. In July 2015, Congress took action to provide \$8.1 billion to the Highway Trust Fund and to extend MAP-21 until October 29, 2015. These short-term fixes will not solve the federal transportation funding issue. Congress will still need to work on a new highway authorization act to secure funding for transportation in the future.

### Construction

Missouri's 2016-2020 STIP is primarily maintenance-focused with little room for anything else, but that has not always been the case. In 2004, Missouri voters approved Amendment 3, which redirected motor vehicle sales taxes formerly deposited into the State's General Revenue Fund to the newly created State Road Bond Fund and directed MoDOT to sell bonds and use the proceeds to improve roads and bridges. With that, Missouri's major roads went from 47.0 percent in good condition to 89.2 percent as of December 2014. Minor, less traveled roads have been maintained at 78.3 percent in good condition as of December 2014, a significant improvement from December 2012 when only 69.3 percent were in good condition. The condition of Missouri's bridges steadily improved during the five years of the Safe and Sound Bridge Improvement Program, a program to replace or rehabilitate 802 bridges throughout the state; however, that trend has reversed as the number of bridges in good condition has been declining since fiscal year 2012.

An unprecedented amount of work was also made possible when the President signed into law the American Recovery and Reinvestment Act (ARRA) in February 2009. This \$787.0 billion act was intended to stimulate the economy and provide jobs to the American public. As of September 30, 2013, the Department expended \$639.2 million and completed its projects associated with Missouri's highway infrastructure, on-the-job training, ferry boat and forest highway projects. In addition, the Department has also expended \$67.7 million for other transportation modes, such as rail and transit. Only ARRA rail projects are still in progress.

But these opportunities are over. ARRA funds are gone and the bond proceeds have been used to make improvements Missourians wanted. Now the redirected vehicle sales taxes that made it possible are being used to pay off that debt, just like the mortgage on a home.

The I-64 Daniel Boone Bridge design-build project costing \$125.0 million was awarded in July 2012. The project is needed to maintain the existing system by constructing a new bridge over the Missouri River between St. Louis and St. Charles counties to replace an aging structure. The bridge being replaced was built in the mid-1930s and was not designed for interstate level traffic. The project is expected to be completed in the summer of 2016.

In February 2014, construction began on the Manchester Bridge project, located in Jackson County, to replace the I-70 bridges over Manchester Trafficway, the Blue River and an adjacent rail yard. Built in the late 1950s, the current I-70 bridges are among the earliest pieces of interstate construction in western Missouri and need frequent maintenance and extensive repairs. The project is scheduled to conclude in December 2015.

The Department, St. Charles County and local municipalities came together to allocate \$119.4 million toward extending Route 364 (Page Phase 3). The project included building an improved connection from Page Avenue and Mid Rivers Mall Drive to I-64/U.S. Route 40/61 at Route N. The design-build contracting process was approved in February 2013 and the project was completely opened to traffic in November 2014.

In July 2014, a project was awarded and construction began to replace the U.S. Route 69 Bridges over the Missouri River between Platte County, Missouri and Wyandotte County, Kansas. The project cost of \$79.0 million will be split with the state of Kansas. The southbound U.S. Route 69 Bridge, commonly referred to as the Fairfax Bridge, was built in 1933. The northbound U.S. Route 69 Bridge, commonly referred to as the Platte Purchase Bridge, was built in 1957. Both were built to accommodate the type, size, and weight of vehicles at the time they were constructed, and were not designed for the heavy loads and high volume of truck traffic typically found today within the heavy industrial zone where these bridges are located. The new bridges will be opened for traffic in December 2016.

MoDOT began construction in September 2014 on a project that will convert U.S. Route 60 to a freeway between Greene County Farm Road 241 west of Rogersville and Chicory Road east of Rogersville. This \$35.0 million project was awarded in June 2014 and will be completed by December 2016.

The Columbia I-70 Bridges project costs \$18.0 million and will replace three bridges over local streets in Columbia. The I-70 bridges cross over Business Loop 70/West Boulevard, Garth Avenue and MO Route 763/Rangeline Street. The project was awarded in June 2015, with construction starting in August 2015. The project is expected to be complete in the fall of 2016.

### **Long-term Financial Planning**

The Department's 2016 budget, \$2.1 billion, approved by the Commission in June, is approximately \$127.8 million less than the Department's 2015 budget, with amendments. With the completion of projects built with Amendment 3 bond proceeds and ARRA funds, the construction program over the next several years will be smaller than previous years. Program funds will focus on taking care of the existing transportation system as revenues are insufficient to do more.

The Department projects its annual construction program, which only a few years ago was \$1.3 billion, will be just under \$600.0 million in 2016. The baseline annual amount of contractor awards required to keep the statewide system of roads and bridges in the condition it is today is estimated to be \$485.0 million. Because revenues from the three major state revenue sources were higher than projected, contractor awards for fiscal year 2017 will be higher than published in the 2016-2020 STIP. Even with the higher contractor awards, the funds available will be focused on maintaining the current transportation system.

The Commission approved the Bolder Five-Year Direction, a cost savings initiative within MoDOT, in June 2011. As of March 1, 2015, the completion date, the Department realized \$605.0 million in savings. The savings have been invested in minor road improvements and in the STIP. In addition to monetary savings, the Department continues to explore ways to do things differently to maximize the limited resources the Department has available.

### Other Information

The Department is required to undergo an annual Single Audit in accordance with the provisions of the Single Audit Act Amendments of 1996 and the U.S. Office of Management and Budget Circular A-133, "Audits of States, Local Governments and Non-Profit Organizations." The Department's information will be included in the state of Missouri's Single Audit for the fiscal year ended June 30, 2015.

### Acknowledgements

This CAFR is published to demonstrate our intention to maintain the highest quality standards of public accountability. This report could not have been published without the dedicated efforts of MoDOT employees. The commitment and professionalism of the Financial Services Division staff contributed significantly to the timely preparation of the 2015 report.

Respectfully submitted,

Roberta Broeker, CPA

Interim Director/Chief Financial Officer

& Brock

## **Principal Officials**

as of June 30, 2015

_					
Co	m	m	10	211	٦r
$\sim$			13	יוכ	91

Stephen R. Miller
Lloyd J. Carmichael
Gregg C. Smith
Michael B. Pace
Michael T. Waters
Mary Nelson\*
Pam Harlan

Chairman
Wice Chairman
Member
Member
Member
Member
Secretary

**MoDOT** Roberta Broeker Interim Director/Chief Financial Officer Ed Hassinger Chief Engineer Kathryn Harvey Assistant Chief Engineer Rich Tiemeyer **Chief Counsel** Bill Rogers Audits and Investigations Director Dennis Heckman State Bridge Engineer Dave Ahlvers State Construction and Materials Engineer Fay Fleming Communications Director Eric Schroeter State Design Engineer **Equal Opportunity and Diversity Director** Rudy Nickens Lester Woods External Civil Rights Director Brenda Morris Financial Services Director Debbie Rickard General Services Director Jay Wunderlich Governmental Relations Director Micki Knudsen **Human Resources Director** Beth Ring Information Systems Director Becky Allmeroth State Maintenance Engineer Scott Marion Motor Carrier Services Director Michelle Teel Multimodal Operations Director Jeff Padgett Risk and Benefits Management Director Eileen Rackers State Traffic and Highway Safety Engineer Machelle Watkins State Transportation Planning Director

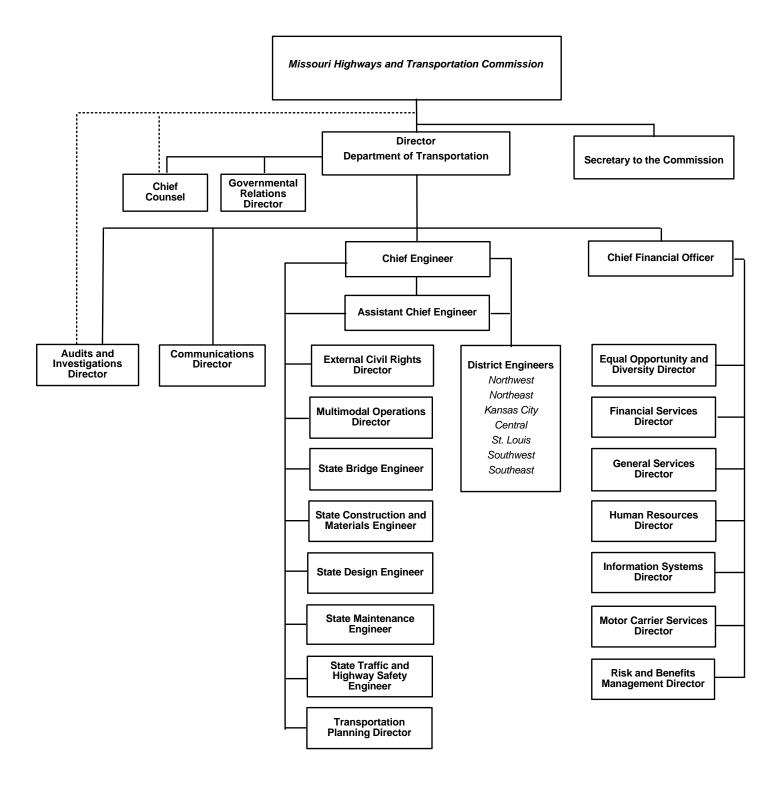
### **Districts**

Don Wichern
Paula Gough
Dan Niec
Dave Silvester
Greg Horn
Rebecca Baltz
Mark Shelton
Northwest District Engineer
Kansas City District Engineer
Central District Engineer
St. Louis District Engineer
Southwest District Engineer
Southeast District Engineer

<sup>\*</sup> Commissioner Nelson was appointed by the Governor on July 14, 2015 and is awaiting confirmation by the State Senate.

# **Organizational Chart**

June 30, 2015





This page intentionally left blank

# Financial Section



This page intentionally left blank



### **Independent Auditors' Report**

RubinBrown LLP
Certified Public Accountants
& Business Consultants

One North Brentwood Saint Louis, MO 63105

T 314.290.3300 F 314.290.3400

W rubinbrown.com
E info@rubinbrown.com

Missouri Highways and Transportation Commission Missouri Department of Transportation Jefferson City, Missouri

### Report On The Financial Statements

We have audited the accompanying financial statements of the governmental activities, each major fund, and the aggregate remaining fund information of the Missouri Department of Transportation (the Department) as of and for the years ended June 30, 2015 and 2014, and the related notes to the financial statements, which collectively comprise the Department's basic financial statements as listed in the table of contents.

### Management's Responsibility For The Financial Statements

Management is responsible for the preparation and fair presentation of these financial statements in accordance with accounting principles generally accepted in the United States of America; this includes the design, implementation, and maintenance of internal control relevant to the preparation and fair presentation of financial statements that are free from material misstatement, whether due to fraud or error.

### Auditors' Responsibility

Our responsibility is to express opinions on these financial statements based on our audits. We conducted our audits in accordance with auditing standards generally accepted in the United States of America and the standards applicable to financial audits contained in *Government Auditing Standards*, issued by the Comptroller General of the United States. Those standards require that we plan and perform the audit to obtain reasonable assurance about whether the financial statements are free from material misstatement.

An audit involves performing procedures to obtain audit evidence about the amounts and disclosures in the financial statements. The procedures selected depend on the auditors' judgment, including the assessment of the risks of material misstatement of the financial statements, whether due to fraud or error. In making those risk assessments, the auditor considers internal control relevant to the entity's preparation and fair presentation of the financial statements in order to design audit procedures that are appropriate in the circumstances, but not for the purpose of expressing an opinion on the effectiveness of the entity's internal control. Accordingly, we express no such opinion. An audit also includes evaluating the appropriateness of accounting policies used and the reasonableness of significant accounting estimates made by management, as well as evaluating the overall presentation of the financial statements.

We believe that the audit evidence we have obtained is sufficient and appropriate to provide a basis for our audit opinions.



### **Opinions**

In our opinion, the financial statements referred to above present fairly, in all material respects, the respective financial position of the governmental activities, each major fund, and the aggregate remaining fund information of the Missouri Department of Transportation as of June 30, 2015 and 2014, and the respective changes in financial position and, where applicable, cash flows thereof for the years then ended in accordance with accounting principles generally accepted in the United States of America.

### Financial Reporting Entity

As discussed in Note 1, the financial statements of the Missouri Department of Transportation are intended to present the financial position, the changes in financial position and cash flows, where applicable, of only that portion of the governmental activities, each major fund and the aggregate remaining fund information of the state of Missouri that is attributable to the transactions of the Department. They do not purport to, and do not, present fairly the financial position of the state of Missouri as of June 30, 2015 and 2014, and the changes in its financial position and cash flows, where applicable, for the years then ended in conformity with accounting principles generally accepted in the United States of America.

### Change in Accounting Principle

As discussed in Note 13 to the financial statements, in 2015 the Department adopted GASB Statement 68, Accounting and Financial Reporting for Pensions, as amended by GASB Statement 71, Pension Transition for Contributions Made Subsequent to the Measurement Date. Our opinion is not modified with respect to these matters.

### Other Matters

### Required Supplementary Information

Accounting principles generally accepted in the United States of America require that the Management's Discussion and Analysis on pages 22 through 33, the Budgetary Comparison Schedules on pages 84 through 86, the Schedule of Proportionate Share of Net Pension Liability and the Schedule of Pension Contributions on page 87, and the Schedule of Funding Progress – Other Post-Employment Benefits on page 88 be presented to supplement the basic financial statements. Such information, although not a part of the basic financial statements, is required by the Governmental Accounting Standards Board who considers it to be an essential part of financial reporting for placing the basic financial statements in an appropriate operational, economic, or historical context. We have applied certain limited procedures to the required supplementary information in accordance with auditing standards generally accepted in the United States of America, which consisted of inquiries of management about the methods of preparing the information and comparing the information for consistency with management's responses to our inquiries, the basic financial statements, and other knowledge we obtained during our audit of the basic financial statements. We do not express an opinion or provide any assurance on the information because the limited procedures do not provide us with sufficient evidence to express an opinion or provide any assurance.

### Other Information

Our audit was conducted for the purpose of forming opinions on the financial statements that collectively comprise the Department's basic financial statements. The combining financial statements and the budgetary comparison schedules and reconciliations — debt service and nonmajor governmental funds, the introductory and statistical sections listed in the table of contents are presented for purposes of additional analysis and are not a required part of the basic financial statements. Such information has not been subjected to the auditing procedures applied in the audit of the basic financial statements, and accordingly, we do not express an opinion or provide any assurance on it.

### Other Reporting Required By Government Auditing Standards

In accordance with Government Auditing Standards, we have also issued our report dated September 28, 2015 on our consideration of the Department's internal control over financial reporting and on our tests of its compliance with certain provisions of laws, regulations, contracts, and grant agreements and other matters. The purpose of that report is to describe the scope of our testing of internal control over financial reporting and compliance and the results of that testing, and not to provide an opinion on internal control over financial reporting or on compliance. That report is an integral part of an audit performed in accordance with Government Auditing Standards in considering the Department's internal control over financial reporting and compliance.

September 28, 2015

RulinBrown LLP



This page intentionally left blank

# Management's Discussion and Analysis

### **Management's Discussion and Analysis**

The following section of our annual financial report presents our discussion and analysis of the Department's (or MoDOT's) financial performance during the year. It is intended to assist you in understanding how the various statements relate to each other and provide an objective and easily readable analysis of the Department's financial activities based on currently known facts, decisions and conditions. We encourage readers to consider the information presented here in conjunction with the letter of transmittal included in the introductory section and information presented in the Department's financial statements and notes, which follow this section. Please note the beginning net position for fiscal year 2015 was restated for the implementation of Governmental Accounting Standards Board (GASB) 68, Accounting and Financial Reporting for Pensions. GASB 71, Pension Transition for Contributions Made Subsequent to the Measurement Date, was implemented as a clarification of GASB 68. The notes to the financial statements provide more detail.

#### FINANCIAL HIGHLIGHTS

#### Government-wide Highlights

- The net position of the Department at the close of the fiscal year was \$26.6 billion compared to \$27.4 billion at 2014. The department's net position decreased 3.0 percent compared to an increase of 1.7 percent in fiscal year 2014 from 2013. Of the fiscal year 2015 amount, \$0.5 billion is a negative unrestricted amount which is offset by the department's investment in capital assets. The inclusion of the pension liability in fiscal year 2015 is the reason for the negative unrestricted amount. The fiscal year 2014 net position had \$0.8 billion restricted for highways and transportation uses.
- The majority of the Department's assets is capital assets, which totaled \$29.7 billion and \$29.5 billion for fiscal years 2015 and 2014, respectively. This represents a 0.8 percent increase compared to a 1.3 percent increase in 2014 from 2013. The decrease in capital assets is less infrastructure added as the Department's focus shifts to taking care of the existing system.
- Non-current liabilities of the Department total \$4.1 billion at June 30, 2015 compared to \$3.2 billion at 2014, a \$0.9 billion increase. The increase in noncurrent liabilities is the additional of the net pension liability. Fiscal year 2014 compared to 2013 had a \$0.1 billion decrease.

#### **Fund Highlights**

- As of the close of the fiscal year, the Department's governmental funds reported combined ending fund balances of \$1.0 billion, compared to \$1.1 billion in 2014, a decrease of \$0.1 billion. From fiscal year 2014 to 2013, a decrease of \$0.1 billion also occurred.
- Approximately 96.1 percent of the Department's governmental fund balances, or \$1.0 billion, are available for spending at the Department's discretion in accordance with the purpose of the funds, compared to 97.6 percent, or \$1.1 billion, in 2014. The nonspendable fund balance related to inventories increased from \$29.1 million in fiscal year 2014 to \$37.6 million in fiscal year 2015, because the Department prepared for maintenance activities by purchasing inventory and delays occurred due to wet weather. At June 30, 2015, there was not an unassigned fund balance compared to \$1.6 million unassigned negative fund balance at June 30, 2014. The unassigned (negative) fund balance was due to the timing of receipts, while the corresponding expenditures were recorded as incurred.
- The *proprietary funds* reported combined net position of \$34.0 million at the close of the fiscal year, compared to \$36.5 million in 2014. Restricted investments at the close of both years totaled \$0.3 million, resulting in unrestricted net position of \$33.7 million and \$36.2 million for fiscal years 2015 and 2014, respectively.

#### **OVERVIEW OF THE FINANCIAL STATEMENTS**

This discussion and analysis is an introduction to the Department's basic financial statements, which include three components: (1) *government-wide financial statements*, (2) *fund financial statements* and (3) *notes to the financial statements*. This section also contains required supplementary information and combining financial statements.

#### Government-wide Financial Statements (Reporting the Department as a Whole)

The government-wide financial statements are designed to provide readers an overall picture of the Department's financial position. The statements provide both current and noncurrent information about the Department's financial status, which assist the reader in assessing the Department's economic condition at the end of the fiscal year. These statements are prepared using the economic resources measurement focus and the accrual basis of accounting, which are similar to methods followed by most private-sector businesses. These statements take into account all of the current year's revenues and expenses, even if the related cash has not been received or paid. The government-wide financial statements include two statements: the Statements of Net Position and the Statements of Activities. These statements take a much longer view of the Department's finances than do the fund-level statements.

- The Statements of Net Position combine and consolidate all of the Department's assets and liabilities, except fiduciary funds, with the difference between the two reported as "net position". This includes current financial resources, capital assets and long-term obligations. Over time, increases or decreases in net position indicate whether the Department's financial health is improving or deteriorating, respectively. Fiduciary fund resources are not reported as they are not available to support Department programs.
- The Statements of Activities present information showing how the Department's net assets changed during the fiscal year. The Department reports changes in net position as soon as the event giving rise to the change occurs, regardless of the timing of the related cash flows. Thus, revenues and expenses are reported in the statements for some items that will result in cash flows in future fiscal periods (e.g., uncollected taxes and earned but unused compensated absences).

The Department's basic services are reported as governmental activities, including administration; fleet, facilities and information systems; maintenance; construction; other modal systems; and other activities. Taxes, fees and federal grants finance most of these activities.

This report includes two schedules that reconcile the amounts reported on the governmental fund financial statements (prepared using the modified accrual basis of accounting and current financial resources measurement focus) with the governmental activities on the appropriate government-wide statements (prepared using the accrual basis of accounting and economic resources measurement focus). The following summarizes the impact of utilizing GASB Statement 34 reporting:

- Other long-term assets that are not available to pay for current period expenditures are not reported on governmental fund statements.
- Internal service fund activities are reported as governmental activities on the government-wide statements, but reported separately as proprietary funds in the fund financial statements.
- Unless currently due and payable, long-term liabilities, such as capital lease obligations, compensated absences and others, appear as liabilities only on the government-wide statements.
- Capital outlay spending results in capital assets on the government-wide statements, but is reported as expenditures on the
  governmental fund statements.
- Bond, note and capital lease issuances result in liabilities on the government-wide statements, but are recorded as other financing sources on the governmental fund statements.
- Certain other outlays represent either increases or decreases in liabilities on the government-wide statements, but are reported as expenditures on the governmental fund statements.

Deferred inflows and outflows of resources are related to transactions that have occurred but are not yet recognized in the financial statements as revenues or expenditures.

#### Fund Financial Statements (Reporting the Department's Major Funds)

The fund financial statements provide detailed information about the major individual funds. A fund is an accounting entity with a self-balancing set of accounts the Department uses to keep track of specific sources of funding and spending for a particular purpose. The Department, like other state and local governments, uses fund accounting to ensure and demonstrate compliance with finance-related legal and contractual requirements. All of the funds of the Department can be divided into three categories: governmental funds, proprietary funds and fiduciary funds. It is important to note these fund categories use different accounting approaches and should be interpreted differently.

• Governmental Funds Most of the basic services provided by the Department are reported in governmental funds. Reporting focuses on how financial resources flow in and out of the funds, and amounts remaining at year-end for future spending. Governmental funds are accounted for using the modified accrual basis of accounting, which measures cash and other assets that can be readily converted to cash. These statements provide a detailed short-term view of the Department's general governmental operations and the basic services it provides. This information should help determine whether there are more or less current financial resources available for the Department's current needs. Because the focus of governmental fund financial statements is narrower than that of government-wide financial statements, it is useful to compare these statements with the governmental activities information presented in the government-wide financial statements. By doing so, readers may better understand the long-term impact of the government's short-term financing decisions. Both the governmental fund Balance Sheets and the governmental fund Statements of Revenues, Expenditures and Changes in Fund Balances provide a reconciliation to facilitate a comparison between governmental funds and governmental activities in the government-wide statements. These reconciliations are presented on the page immediately following the governmental fund financial statements.

The Department reports three major governmental funds. Information is presented separately in the governmental funds Balance Sheets and the governmental funds Statements of Revenues, Expenditures and Changes in Fund Balances for the State Highways and Transportation Department Fund (Highway Fund), the State Road Fund (Road Fund) and the State Road Bond Fund. The Highway and Road funds are special revenue funds used to account for the proceeds of specific revenue sources that are legally restricted to expenditures for specified purposes. The State Road Bond Fund is a debt service fund, which was constitutionally established to receive monies from the state's motor vehicle sales tax and is used to fund the repayment of bonds. Data from other funds are combined into a single, aggregated presentation as nonmajor governmental funds. Examples of the nonmajor funds include statutorily established funds for multimodal activities. Individual fund data for each of these nonmajor governmental funds is provided within combining financial statements following the Notes to the Financial Statements.

• **Proprietary Funds** When the Department charges customers for some of the services it provides, whether to outside customers, other agencies, or to units within the Department, these funds are reported in proprietary funds. These funds are used to show activities that operate more like those found in the private sector and utilize full accrual accounting, like the government-wide statements.

The Department has two internal service funds: Missouri Highways and Transportation Commission (MHTC) Self Insurance Plan and the MoDOT and Missouri State Highway Patrol (MSHP) Medical and Life Insurance Plan. Individual data for each of these funds is provided within the combining financial statements following the Notes to the Financial Statements. Internal service fund activities are reported as governmental activities on the government-wide statements with eliminations made to remove the effect of the interfund activity.

• **Fiduciary Funds** Fiduciary funds are used to account for resources held for the benefit of parties outside the Department. These funds are not reflected in the government-wide financial statements because the resources of these funds are not available to support the Department's activities. These agency funds account for monies held on behalf of various political subdivisions and other interested parties.

#### Notes to the Financial Statements

The *Notes to the Financial Statements* provide additional information that is essential to a full understanding of the data provided in the government-wide and fund financial statements. The notes to the financial statements, which discuss particular accounts in more detail, can be found immediately following the fiduciary funds Statements of Assets and Liabilities.

#### Required Supplementary Information

A section of *Required Supplementary Information* follows the Notes to the Financial Statements. This section includes budgetary comparisons and a separate reconciliation between the fund balances for budgetary purposes and the fund balances as presented for the major special revenue funds in the governmental fund financial statements. The Budgetary Comparison has been provided for the Department's two major special revenue funds to demonstrate compliance with this budget. The legal authority for approval of the Department's budget and amendments for all funds, except the Road Fund, rests with the State Legislature. The authority for the Road Fund rests with the Commission.

Also included is a schedule that reports information about the funding progress of the MoDOT and MSHP Medical and Life Insurance Plan.

#### **Combining Statements**

The Combining Statements section presents statements reporting individual and total columns for nonmajor governmental funds, proprietary (internal service) funds and fiduciary (agency) funds. This information is presented only in summary form in the basic financial statements.

#### **Budgetary Comparison Schedules and Reconciliations**

The Budgetary Comparison Schedules and Reconciliations section includes budgetary comparisons and reconciliations between the fund balances for budgetary purposes and the fund balances as presented for the major debt service and nonmajor special revenue funds in the governmental fund financial statements. The legal authority for approval of these budgets and amendments rests with the State Legislature.

#### **GOVERNMENT-WIDE FINANCIAL ANALYSIS**

#### Statements of Net Position

As noted earlier, net position may serve over time as a useful indicator of the Department's financial health. The following tables, graphs and analyses discuss the financial position and changes in financial position for the Department as a whole as of and for the fiscal years ended June 30, 2015, 2014 and 2013. The Department's combined net position decreased \$818.1 million over the course of this fiscal year's operations, a decrease of 3.0 percent. This compares to an increase of \$465.0 million in 2014 from 2013. Accounting standards required the total amount of pension obligations be added to liabilities this year to show a better picture of the fiscal position of the entity. The pension obligation of \$1.1 billion caused the decrease in net position.

The following table reflects the condensed financial information derived from the Statements of Net Position as of June 30, 2015, 2014 and 2013:

Amounts in millions)				Percent Change
Assets	2015	2014	2013	2015-2014
Current and other assets	\$ 1,264	\$ 1,448	\$ 1,514	(12.7)%
Capital assets, net	29,712	29,477	29,093	0.8
Total assets	30,976	30,925	30,607	0.2
Deferred Outflows of Resources				
Deferred bond refunding	204	<u>91</u>	14	124.2
Total deferred outflows of resources	204	<u>91</u>	<u> 14</u>	124.2
iabilities				
Current liabilities	399	428	414	(6.8)
Noncurrent liabilities	<u>4,075</u>	<u>3,170</u>	3,254	28.5
Total liabilities	4,474	<u>3,598</u>	<u>3,668</u>	24.4
Deferred Inflows of Resources				
Pension obligations	<u>106</u>			100.0
Total deferred inflows of resources	<u> 106</u>			100.0
let Position				
Net Investment in capital assets	27,075	26,636	26,077	1.6
Restricted (internal service fund requirements and				
highways and transportation uses)	(475)	782	876	(100.0)
Unrestricted	<u>(475</u> )		<u></u>	(100.0)
Total net position	\$ <u>26,600</u>	\$ <u>27,418</u>	\$ <u>26,953</u>	(3.0) %

The total assets of the Department were \$31.0 billion with deferred outflows of \$204.0 million, while total liabilities were \$4.5 billion, with deferred inflows of \$106.0 million, resulting in a net position of \$26.6 billion. Total assets increased \$51.9 million in 2015, compared to a \$317.2 million increase in 2014 from 2013. Total liabilities increased \$876.5 million in 2015, compared to a \$70.9 million decrease in 2014 from 2013. The addition of the pension obligation has a significant effect on many of the areas on the Statements of Net Position. Deferred outflows of resources, total liabilities and deferred inflows of resources increased while the total net position decreased. The largest portion of the department's net position, \$27.1 billion, is the investment in capital assets (i.e., land, buildings, equipment, infrastructure and other) less any related debt outstanding needed to acquire or construct the asset. The Department uses capital assets to provide services to citizens; consequently, these assets are not available for future spending. The negative unrestricted amount is the net amount of assets, deferred outflows of resources, liabilities and deferred inflows of resources that are not included in the net investment of capital assets. Available cash balances, included in current and other net assets, are used to pay debts and liabilities.

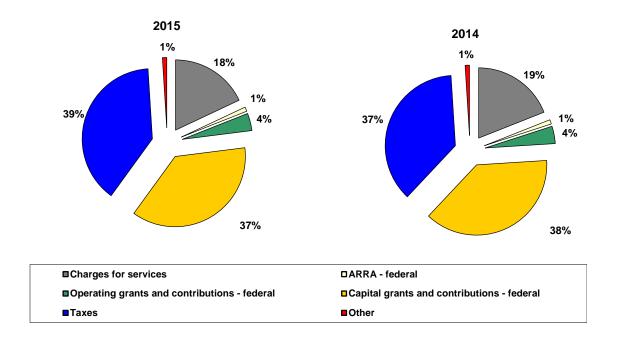
#### Statements of Activities

The following condensed financial information was derived from the government-wide Statements of Activities and reflects how the Department's net position changed during the year, compared to the prior years. The information is for the fiscal years ended June 30, 2015, 2014 and 2013:

(Amounts in millions)				Percent
	2015	2014	2013	Change 2015-2014
Revenues				2010 2011
Program revenues				
Charges for services	\$ 385	\$ 413	\$ 428	(6.8)%
American Recovery and Reinvestment Act	Ψ 000 15	29	φ 420 50	(48.3)
Operating grants and contributions – federal	10	20	00	(10.0)
government	83	88	88	(5.7)
Capital grants and contributions – federal				(511)
government	764	839	892	(8.9)
General revenues				( /
Taxes	828	802	791	3.2
Investment earnings (loss)	11	14	(1)	(21.4)
Miscellaneous	(1)	(2)	7	`50.0 <sup>´</sup>
Total revenues	2,085	2,183	2,255	(4.5)
Expenses	<u> </u>		· <u></u>	, ,
Program expenses				
Administration	25	33	32	24.2
Fleet, facilities and information systems	30	33	35	(9.1)
Maintenance	329	420	398	(21.7)
Construction	275	194	223	41.8
Multimodal operations	84	89	89	(5.6)
Interest on debt	113	130	136	(13.1)
Other state agencies	227	209	200	8.6
Self insurance (workers' compensation and				
liability)	21	19	15	10.5
Medical and life insurance	106	97	95	9.3
Pension	92			100.0
Other post-employment benefits	50	51	75	(2.0)
Depreciation on assets	<u>457</u>	443	414	3.2
Total expenses	<u>1,809</u>	<u>1,718</u>	<u>1,712</u>	5.3
Changes in net position	276	465	543	(40.6)
Net position, beginning of year, as previously reported	27,418	26,953	26,410	1.7
Restatement of net position, net pension liability	<u>(1,094</u> )			(100.0)
Net position, beginning of year, as restated	<u>26,324</u>	<u>26,953</u>	<u>26,410</u>	(2.3)
Net position, end of year	\$ <u>26,600</u>	\$ <u>27,418</u>	\$ <u>26,953</u>	(3.0) %

#### Governmental Activities

The following chart depicts revenues of the governmental activities, as a percent, for the fiscal years ended June 30, 2015 and 2014:



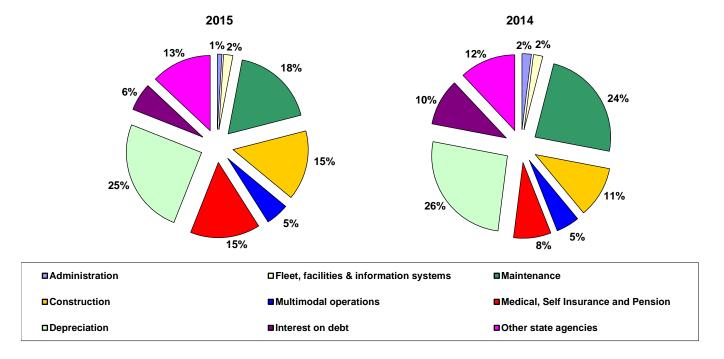
Revenues for the year decreased \$98.4 million compared to a decrease of \$71.3 million in 2014 from 2013. Federal grants revenue, including operating grants and contributions and capital grants and contributions, decreased \$95.1 million from fiscal year 2014. The decrease is the timing and age of advance construction conversions. Advance construction is a Federal Highway Administration financing technique that allows states to initiate a project using non-federal funds and claim reimbursement on the project at a later date, when additional federal funds are available. Projects converted in fiscal year 2015 had fewer expenditures incurred, which equated to less reimbursement being received when they were converted. In addition, because the federal fiscal year is different than the state fiscal year, variances can occur based on when projects are converted. ARRA federal revenue continues to decrease as the program ends and only a few rail projects are still in progress. The following three revenue sources provided \$2.0 billion, or 94.8 percent, of the Department's revenues:

- Charges for services, including licenses, fees, permits and cost reimbursements: \$385.6 million
- Sales and fuel taxes: \$828.5 million
- Federal Highway Administration capital grants: \$764.0 million

In 2014, these same revenue sources provided \$2.1 billion, or 94.1 percent, of the Department's revenues.

As other revenue sources decline, revenues derived from taxes become a larger portion of the revenue for the department. Taxes overall increased 3.2 percent with sales tax revenues increasing more than 7.6 percent from fiscal year 2015 to 2014. Despite the increases in taxes, overall, revenues decreased. The primary component of the decrease in revenues is cost reimbursements received from local entities for cost share projects, which reflects the suspension of the cost share program.

The following chart depicts expenses of the governmental activities for the fiscal years ended June 30, 2015 and 2014:



Expenses for the year increased \$91.2 million, or 5.3 percent. The overall increase in expenses is the addition of pension expense as well as increased expenses for construction and other state agencies, the Patrol and the Department of Revenue.

The Department's expenses for construction and maintenance of the state's highway system totaled \$604.0 million and \$614.0 million in 2015 and 2014, respectively. This represents 33.4 percent and 35.8 percent of the total expenses for 2015 and 2014, respectively.

#### **FUND FINANCIAL ANALYSIS**

As previously mentioned, the Department uses fund accounting to ensure and demonstrate compliance with budgetary and legal requirements. The following is a brief discussion of highlights from the fund financial statements. The purpose of the Department's governmental fund financial statements is to provide information on near-term inflows, outflows and balances of spendable resources.

#### Governmental Funds

At the end of the fiscal year, the fund balances of the governmental funds totaled \$1.0 billion, a decrease of \$161.7 million from the previous year. This compares to a decrease of \$71.5 million in 2014 from 2013. Revenues from the federal government decreased \$84.3 million from 2014. The decrease in federal government revenue is the timing and age of advance construction conversions. Advance construction is a Federal Highway Administration financing technique that allows states to initiate a project using non-federal funds and claim reimbursement on the project at a later date, when additional federal funds are available. Projects converted in fiscal year 2015 had fewer expenditures incurred, which equated to less reimbursements being received when they were converted. In addition, because the federal fiscal year is different than the state fiscal year, variances can occur based on when the projects are converted. The Department spent \$31.9 million less in 2015. This change is a combination of decreases in maintenance, \$16.3 million; capital outlay, \$136.1 million; debt service, \$10.4 million; and multimodal operations, \$4.0 million; a combination of increases from administration, \$2.2 million; fleet, facilities and information systems, \$3.1 million; construction, \$111.7 million; and other state agencies, \$17.9 million. Other financing sources decreased 63.6 percent because the Commission issued refunding bonds in fiscal year 2014 and no bonds were issued in fiscal year 2015. In fiscal year 2015, maintenance expenditures decreased in nonmajor funds due to a milder winter with fewer expenditures related to snow and ice expenditures and lower fuel prices when compared to fiscal year 2014.

State Highways and Transportation Department Fund: The Highway Fund was established by statute to receive revenues derived from the use of state highways. The fund pays the costs incurred to collect revenues received and to administer and enforce state motor vehicle laws and traffic regulations. As shown on the Balance Sheets, the fund ended the fiscal year with assets of \$106.8 million, liabilities of \$9.8 million, deferred inflows of resources \$2.4 million and a restricted fund balance of \$94.6 million. The Constitution requires the balance of funds remaining after other state agency expenditures be transferred to the Road Fund.

As shown on the Statements of Revenues, Expenditures and Changes in Fund Balances of the governmental funds, the Highway Fund had \$687.0 million in revenues, compared to \$685.7 million from 2014, a minimal increase. In 2014, revenues were \$47.8 million less than 2013. The largest portion of the revenue decrease in fiscal year 2014 is attributed to legislation that became effective in fiscal year 2014 that changed all state use tax to a sales tax. A portion of the use tax collected was deposited into the Highway Fund, but sales tax is not.

State Road Fund: The Road Fund was constitutionally established to receive monies from the motor vehicle sales tax, the federal government and other revenues. This is the primary operating fund of the Department and pays to construct, improve and maintain the state highway system and to administer the Commission and the Department. The fund ended the year with assets of \$929.1 million, a decrease of \$171.4 million from 2014. This compares to a decrease in 2014 of \$79.6 million from 2013. Deferred inflows of resources for the fund was \$26.1 million compared to \$22.2 million in fiscal year 2014. Liabilities totaled \$108.9 million, a decrease of \$17.4 million from 2014, and fund balances totaled \$794.2 million, a decrease of \$157.9 million from 2014 compared to a decrease of \$82.2 million in 2014 from 2013.

State Road Bond Fund: The Bond Fund was constitutionally established to receive monies from the state's motor vehicle sales tax. Monies are used to fund the repayment of bonds issued by the Commission. The fund was established in fiscal year 2006 as a debt service fund. At the end of this fiscal year, total assets were \$55.9 million, compared to \$50.1 million in 2014. The American Recovery and Reinvestment Act of 2009 (ARRA) revenue represents the federal government subsidy received for the Build America Bonds issued in 2010. Sales tax revenue increased \$12.7 million. Revenues are used to repay bonds; therefore, expenditures of the Bond Fund were \$164.3 million in 2015 compared to \$143.8 million in 2014.

#### **Proprietary Funds**

The Department's internal service funds consist of the MHTC Self Insurance Fund (workers' compensation, fleet liability and general liability) and the MoDOT and MSHP Medical and Life Insurance Plan. The self insurance fund receives premiums from the Department for fleet and general liability claims and from the Department, MSHP and MoDOT and Patrol Employees' Retirement System (MPERS) for workers' compensation claims. The Department, MSHP, MPERS and employees of those agencies pay premiums to the medical and life insurance fund.

As shown on the Statements of Net Position – Proprietary Funds, total assets decreased \$3.9 million in 2015 compared to an increase of \$3.7 million in 2014. Total current liabilities of the proprietary funds at 2015 were \$43.4 million, a decrease of \$2.0 million from 2014. In 2014, total current liabilities of the proprietary funds increased \$2.4 million from 2013. Total pending self insurance claims and incurred but not reported claims increased \$2.1 million compared to a \$2.2 million decrease in 2014 from 2013.

Total net position of the internal service funds decreased \$2.6 million at the end of the current fiscal year to \$34.0 million, compared to an increase of \$3.6 million in 2014 from 2013. Highway worker's compensation and general liability expenses increased \$2.4 million while nonoperating revenues had a minimal decrease of \$78.0 thousand due to a change in the market value of investments.

The largest operating expenses of the proprietary funds, medical and prescription drug benefits, totaled \$114.0 million compared to \$104.9 million in 2014. This accounts for 76.6 percent of the total operating expenses, compared to 76.1 percent in 2014. This \$9.1 million increase compares to a \$2.0 million increase in 2014 from 2013. The net income of the Self Insurance fund was \$4.0 million in fiscal year 2015 compared to \$4.9 million in fiscal year 2014. The change in net position of the medical and life insurance plan was a negative \$6.6 million in fiscal year 2015 compared to a negative change in net position of \$1.3 million in fiscal year 2014. The increase in negative net position is the net effect of an operating loss of \$7.2 million and nonoperating revenue of \$0.6 million. The operating loss can be attributed to an increase in dollar amount of medical and prescription drug claims as well as the change in incurred but not reported claims.

#### Fiduciary Funds

The Department's agency funds are used to account for monies held on behalf of various political subdivisions and other interested parties. These funds act as clearing accounts and thus do not have a net position.

#### SIGNIFICANT EVENTS FOR THE YEAR ENDED JUNE 30, 2015

The I-64 Daniel Boone Bridge Design-Build project costing \$125.0 million was awarded in July 2012. The project is needed to maintain the existing system by constructing a new bridge over the Missouri River between St. Louis and St. Charles counties to replace an aging structure. The bridge being replaced was built in the mid-1930s and was not designed for interstate level traffic. The project is expected to be completed in the summer of 2016.

The Department, St. Charles County and the local municipalities partnered together to extend Route 364 in St. Charles County (Page Phase 3), a \$119.4 million project. The project included building an improved connection from Page Avenue and Mid Rivers Mall Drive to I-64/US Route 40/61 at Route N. The design-build contracting process was approved in February 2013 and the project was completely opened to traffic in November 2014.

In February of 2014, construction began on the Manchester Bridge project, located in Jackson County, to replace the I-70 bridges over Manchester Trafficway, the Blue River and an adjacent rail yard. This project is a "take care of the system" type project. Built in the late 1950s, the current I-70 bridges are among the earliest pieces of interstate construction in western Missouri and need frequent maintenance and extensive repairs. The project is scheduled to conclude in December 2015.

In July 2014, a project was awarded and construction began to replace the U.S. 69 Bridges over the Missouri River between Platte County, Missouri and Wyandotte County, Kansas. The project cost of \$79.0 million will be split with the state of Kansas. The southbound U.S. Route 69 Bridge, commonly referred to as the Fairfax Bridge, was built in 1933. The northbound U.S. Route 69 Bridge, commonly referred to as the Platte Purchase Bridge was built in 1957. Both were built to accommodate the type, size and weight of vehicles at the time they were constructed, and were not designed for the heavy loads and high volume of truck traffic typically found today within the heavy industrial zone where these bridges are located. The new bridges will open to traffic in December 2016.

The Department began construction in September 2014 on a project that will convert U.S. Route 60 to a freeway between Greene County Farm Road 241 west of Rogersville and Chicory Road east of Rogersville. This \$35.0 million project was awarded in June 2014 and will be completed by December 2016.

The Columbia Interstate 70 (I-70) Bridges project costs \$18.0 million and will replace three bridges over local streets in Columbia. The I-70 bridges cross over Business Loop 70/West Boulevard, Garth Avenue and MO Route 763/Rangeline Street. The project was awarded in June 2015, with construction starting in August 2015. The project is expected to be complete in the fall of 2016.

Additional federal revenues became available to all states when the President signed ARRA into law. As of September 30, 2013, the Department expended \$639.2 million and completed its projects associated with Missouri's highway infrastructure, on-the-job training, ferry boat and forest highway projects. The Department has also expended \$67.7 million for other transportation modes, such as rail and transit. Only ARRA rail projects are still in progress.

While construction project bid amounts and subsequent construction awards were slightly higher than the budgeted amount in fiscal year 2014, in fiscal year 2015, the construction award amount was once again less than the budgeted amount as it was in years prior to fiscal year 2014. The Department has successfully used a variety of innovations, which focus on getting the most value for each tax dollar, to minimize the impacts of rising costs. These innovations include:

- practical design, governed by three ground rules safety, communication and quality delivers "good" projects everywhere, instead of "perfect" projects somewhere;
- value engineering, a systematic process to review and provide recommendations to improve value while addressing the project's purpose and need;
- alternate bidding of materials on specific projects;
- alternate technical concepts allowing the bidder to propose design changes with bid submittal; and
- packaging of bids to increase competition among bidders.

The Department is recognized nationally by other departments of transportation for its performance management system and practical design efforts. In fact, the Federal Highway Administration acknowledged the Department's performance management system as a noteworthy practice because it achieves accountability and transparency, aligns performance measures and strategic goals and is an outcome-based performance management tool.

During the fiscal year 2015 legislative session, the legislature considered legislation that would increase the motor fuel tax. The original bill that was filed would have increased motor fuel tax by two cents each year for three years and then would have indexed the rate to the consumer price index. The legislature through the amendment process had several different versions with reduced increases. Although the legislation was discussed at length, ultimately nothing was passed.

#### CAPITAL ASSETS AND LONG-TERM OBLIGATION ADMINISTRATION

#### Capital Assets

The Department's investment in capital assets for its governmental activities as of June 30, 2015, totals \$54.0 billion, with accumulated depreciation of \$24.3 billion and a net value of \$29.7 billion. The net value represents an increase of \$235.7 million from fiscal year 2014, compared to an increase of \$383.3 million in 2014 from 2013. These assets are summarized in the table below. Additional information about the Department's capital assets is presented in the Notes to the Financial Statements.

(Amounts in millions)				Percent
	2015	2014	2013	Change <u>2015-2014</u>
Land and permanent easements	\$ 2,633	\$ 2,486	\$ 2,490	5.9 %
Software in progress	4	3	1	33.3
Construction in progress	13	159	167	(91.8)
Infrastructure in progress	1,652	2,170	2,735	(23.9)
Land improvements	16	17	18	(5.9)
Buildings	160	162	156	(1.2)
Software	6	5	6	20.0
Vehicles and equipment	176	174	171	1.1
Temporary easements	1	1	1	
Infrastructure	25,051	24,300	23,348	3.1
Total	\$ <u>29,712</u>	\$ <u>29,477</u>	\$ <u>29,093</u>	0.8 %

As provided by generally accepted accounting principles (GAAP), the Department records its infrastructure assets at actual or estimated historical cost. Included in infrastructure are 33,895 miles of highways and 10,376 bridges that the Department is responsible for maintaining.

The Statewide Transportation Improvement Program (STIP) sets the specific construction projects the Department will undertake in the next five years. It covers highways and bridges, transit, aviation, rail, waterways, enhancements and other projects. The program, updated annually, is dynamic with adjustments made to project plans during the life of the STIP based on needs and goals of the Department. The Commission approves amendments during the fiscal year as circumstances require.

#### Long-Term Obligation Administration

The following table presents a summary of the Department's long-term obligations for governmental activities. Additional information about the Department's long-term obligations is presented in the Notes to the Financial Statements.

(Amounts in millions)				Percent Change
	2015	2014	2013	2015-2014
State road bonds	\$2,510	\$2,679	\$2,918	(6.3)%
Premium on bonds	199	230	84	(13.5)
Advances from other entities	7	23	26	(69.6)
Capital lease obligations			2	`
Compensated absences	32	33	32	(3.0)
Other liabilities	7	3	5	133.3
Total obligations	2,755	2,968	3,067	(7.2)
Current portion of obligations	202	211	<u>198</u>	(4.3)
Total noncurrent obligations	\$ <u>2,553</u>	\$ <u>2,757</u>	\$ <u>2,869</u>	(7.4)%

The Department's total noncurrent obligations, excluding pending self insurance claims, incurred but unreported claims, pension and other post-employment obligations decreased \$204.0 million from 2014, compared to a decrease of \$112.0 million in 2014 from 2013. At the end of the current fiscal year, state road bonds total \$2.5 billion, or 91.1 percent, of the total obligations. Revenues collected under Article IV, Section 30(a) and (b) of the Missouri Constitution and revenues collected from federal highway reimbursements secure the bonds. These revenues are state highway user fees, including fuel taxes, sales taxes, licenses and fees and federal highway reimbursements. Principal payments are due on various dates through fiscal year 2033.

The advances from other entities are related to construction projects accelerated to meet the needs of the users. Principal payments are due on various dates through fiscal year 2021.

The Department has entered into various capital lease obligations. The lease agreements provide a means of financing office equipment. Capital lease payments mature on various dates through fiscal year 2020.

#### RECENT EVENTS AND FUTURE BUDGETS

The Department's fiscal year 2016 budget for all funds was approved by the Legislature in May 2015 and signed into law by the Governor in June 2015. The fund level is the legal level of control for the State Road Fund, with approval of the State Road Fund budget by the Commission. The Commission approved the budget for all funds in June 2015, with a total spending plan of \$2.1 billion. The fiscal year 2016 budget is less than the fiscal year 2015 budget, and it is significantly smaller than the fiscal year 2011 budget of \$3.0 billion. Program funds over the next several years will focus on taking care of the existing transportation system as revenues are insufficient to do more.

Federal funding continues to be uncertain. On June 29, 2012, Congress passed Moving Ahead for Progress in the 21st Century (MAP-21), a two-year, \$105.0 billion transportation bill for the nation's transportation projects. This two-year act was set to expire September 30, 2014. On July 31, 2014, Congress transferred \$10.8 billion into the Highway Trust Fund and extended MAP-21 until May 31, 2015. In May 2015, Congress passed another two-month extension that expired July 31, 2015. In July 2015, Congress took action to provide \$8.1 billion to the Highway Trust Fund and to extend MAP-21 until October 29, 2015. These short-term fixes will not solve the federal transportation funding issue. Congress will still need to work on a new highway authorization act to secure funding for transportation in the future.

Annually, the Department prepares a financial forecast that is used to develop its STIP. The financial forecast for the 2016-2020 STIP projected a significant decline in federal revenues because of the inability to match all federal funds, as well as, an ongoing erosion of state revenues. This reduced projected funding led to a significant decline in estimated construction awards. Because revenues from the three major state revenue sources were higher than projected in fiscal year 2015, contractor awards for fiscal year 2017 will be higher than published in the 2016-2020 STIP. Even with the higher contractor awards, the funds available will be focused on maintaining the current transportation system. This means more maintenance-related activities like resurfacing and bridge repair projects rather than expansion projects. The financial forecast will be refreshed in the fall and will determine the projected awards for the upcoming years.

The STIP further illustrates the downturn in MoDOT's construction budget that has been falling since a peak of \$1.3 billion in 2009. In fiscal year 2016, construction awards are projected to be just under \$600.0 million. The baseline amount of contractor awards needed to maintain roads and bridges in the condition they are today is estimated at \$485.0 million. Since 1992, concrete and asphalt costs have outpaced fuel tax revenue two-to-one. With no new funding source available in the near future, the Department will work closely with planning partners and other transportation stakeholders to keep the funding conversation going.

MoDOT has always embraced innovative solutions to get projects done better, faster and cheaper. In June 2015, the Commission reached out to the world to bring solutions for I-70 by creating the "Road to Tomorrow" team. MoDOT's "Road to Tomorrow" team has solicited private industry, innovators, entrepreneurs and the general public for innovative techniques, products and funding streams to rebuild I-70 as the first section of the "highway of the future". Ideas submitted will be screened and vetted.

#### **ECONOMIC CONDITIONS**

The current economic environment presents government entities, including state transportation departments, with unusual circumstances and challenges. The past year has seen improvement in the Missouri economy. Consumer sentiment indices have shown a slight increase in consumer confidence, but they remain fairly low as consumers remain cautious with spending. All three major state revenue sources increased in fiscal year 2015. Surprisingly, fuel prices have decreased significantly in the last year and motor fuel taxes collected was up in fiscal year 2015, the first time in several years. A certain amount of uncertainty exists as to the sustainability of the growth from these sources. While the bidding environment for fiscal year 2014 was not favorable, that reversed in fiscal year 2015. During the previous five fiscal years, 2011-2015, 1,722 highway and bridge construction projects estimated at \$3.7 billion were awarded for \$3.5 billion, a 5.74 percent difference.

#### **CONTACTING THE DEPARTMENT'S FINANCIAL MANAGEMENT**

This financial report is designed to provide the Missouri Department of Transportation's interested parties, including citizens, taxpayers, customers, investors and creditors, with a general overview of the Department's finances and to demonstrate the Department's accountability for the money it receives. Questions about this report or requests for additional financial information should be addressed to the Missouri Department of Transportation, Financial Services Division, P.O. Box 270, Jefferson City, MO 65102. This report is also included in the Report to the Joint Committee on Transportation Oversight and is available on the Department's website at www.modot.org.



This page intentionally left blank

# Government-wide Financial Statements

# **Statements of Net Position**

June 30, 2015 and 2014

	Governmental Activities		
	2015	2014	
Assets			
Current assets			
Cash and cash equivalents	\$ 797,065,572	\$ 965,699,201	
Investments	2,027,008	3,303,283	
Restricted cash and investments	71,154,650	72,250,000	
State taxes and fees receivables	131,696,061	137,254,182	
Federal government receivables	72,766,961	77,779,235	
Miscellaneous receivables, net	17,606,025	39,976,921	
Loans receivable	327,998	341,764	
Inventories	37,574,480	29,135,029	
Total current assets	1,130,218,755	1,325,739,615	
Noncurrent assets			
Investments	121,933,202	108,417,861	
Restricted cash and investments	200,000		
Miscellaneous receivables, net	10,832,468	12,547,870	
Loans receivable	1,033,374	1,359,115	
Capital assets	1,000,07 4	1,000,110	
	4 201 866 002	1 010 100 207	
Assets not being depreciated	4,301,866,993 <u>25,410,492,694</u>	4,818,408,397	
Assets being depreciated, net		<u>24,658,204,174</u>	
Total noncurrent assets	<u>29,846,358,731</u>	<u>29,598,937,417</u>	
Total assets	<u>30,976,577,486</u>	30,924,677,032	
Deferred Outflows of Resources			
Bond refunding	79,024,126	91,218,404	
		91,210,404	
Pension contributions  Total deferred outflows of resources	<u>124,597,572</u>	91,218,404	
Total deferred outflows of resources	203,621,698	91,210,404	
Liabilities			
Current liabilities			
	04 094 742	110 252 002	
Accounts payable	94,084,712	118,352,903	
Accrued payroll	24,173,234	23,432,173	
Accrued interest payable	25,715,853	23,469,734	
Deposits	1,332,705	758,573	
Unearned revenue	17,622,408	18,685,379	
Pending self insurance claims	18,365,000	17,541,000	
Incurred but not reported claims	15,680,000	14,982,000	
Financing and other obligations	<u>202,265,942</u>	210,991,374	
Total current liabilities	<u>399,239,854</u>	428,213,136	
Noncurrent liabilities			
Pending self insurance claims	48,778,816	47,216,461	
Incurred but not reported claims	12,429,000	13,410,000	
Net pension liability	1,079,844,816		
Other post-employment benefit obligations	380,743,798	351,544,236	
Financing and other obligations	<u>2,552,930,757</u>	2,757,109,627	
Total noncurrent liabilities	4,074,727,187	3,169,280,324	
Total liabilities	4,473,967,041	3,597,493,460	
Deferred Inflows of Resources			
Pension obligations	<u>105,957,686</u>		
Total deferred inflows of resources	<u>105,957,686</u>		
Not Position			
Net Position			
Net investment in capital assets	27,075,170,368	26,636,055,757	
Restricted for:			
Internal service fund requirements	300,000	300,000	
Highways and transportation		782,046,219	
Unrestricted	<u>(475,195,911</u> )		
Total net position	\$ <u>26,600,274,457</u>	\$ <u>27,418,401,976</u>	
		<u></u>	

The notes to the financial statements are an integral part of these statements.

# **Statements of Activities**

Years Ended June 30, 2015 and 2014

	Governmental Activities		
	2015	2014	
Transportation Program Expenses			
Administration	\$ 24,672,341	\$ 32,790,697	
Fleet, facilities and information systems	29,864,529	32,790,073	
Maintenance	329,098,380	419,999,406	
Construction	274,932,657	194,551,808	
Multimodal operations	84,259,338	89,148,029	
Interest	112,690,238	129,873,350	
Other state agencies	226,369,722	208,609,602	
Self insurance	21,375,544	19,407,407	
Medical and life insurance	106,452,874	97,482,972	
Pension	91,857,655		
Other post-employment benefits	50,179,235	50,586,458	
Depreciation	457,406,357	442,733,984	
Total transportation program expenses	1,809,158,870	1,717,973,786	
Transportation Program Revenues			
Charges for services			
Licenses, fees and permits	290,319,461	290,152,501	
Intergovernmental/cost reimbursements/miscellaneous	55,447,636	85,337,046	
Interest	5,315	51,964	
Member insurance premiums	39,870,440	38,169,311	
Total charges for services	385,642,852	413,710,822	
Federal government			
American Recovery and Reinvestment Act	14,628,334	28,764,691	
Operating	82,520,993	87,530,939	
Capital	763,951,868	839,911,985	
Total federal government	861,101,195	956,207,615	
Total transportation program revenues	1,246,744,047	1,369,918,437	
Net expense of transportation program	(562,414,823)	(348,055,349)	
General Revenues			
Fuel taxes	493,076,325	489,983,918	
Sales and use taxes	335,419,712	311,761,030	
Unrestricted investment earnings (loss)	10,569,229	13,755,109	
State appropriations	15,009,755	14,346,615	
Gain (loss) on sale of capital assets	<u>(15,842,870</u> )	(16,407,568)	
Total general revenues	<u>838,232,151</u>	<u>813,439,104</u>	
Changes in Net Position	275,817,328	465,383,755	
Net Position, beginning of year, as previously reported	27,418,401,976	26,953,018,221	
Restatement of net position, net pension liability	<u>(1,093,944,847</u> )		
Net Position, beginning of year, as restated	26,324,457,129	26,953,018,221	
Net Position, end of year	\$ <u>26,600,274,457</u>	\$ <u>27,418,401,976</u>	



This page intentionally left blank

# Fund Financial Statements

### **Balance Sheets**

### Governmental Funds June 30, 2015 and 2014

	2015				
	State Highways and Transportation Department Fund	State Road Fund	State Road Bond Fund	Nonmajor Governmental <u>Funds</u>	Total Governmental Funds
Assets					
Cash and cash equivalents	\$ 6,761,118	\$713,355,794	\$41,015,693	\$24,130,231	\$ 785,262,836
State taxes and fees receivable	97,565,630	18,895,606	14,746,988	487,837	131,696,061
Federal government receivable		65,767,339		6,999,622	72,766,961
Miscellaneous receivables, net	2,428,287	22,211,282	95,762	1,214,753	25,950,084
Loans receivable				1,361,372	1,361,372
Due from other funds		242,020			242,020
Inventories		37,574,480			37,574,480
Restricted cash and investments	<u></u>	71,054,650	Ф <u></u>	<u></u>	71,054,650
Total assets	\$ <u>106,755,035</u>	\$ <u>929,101,171</u>	\$ <u>55,858,443</u>	\$ <u>34,193,815</u>	\$ <u>1,125,908,464</u>
Liabilities, Deferred Inflows of Resources and Fund Balances Liabilities					
Accounts payable	\$ 2,004,983	\$ 81,474,660	\$	\$ 8,871,005	\$ 92,350,648
Accrued payroll	7,756,708	16,307,217		109,309	24,173,234
Deposits		1,332,705			1,332,705
Unearned revenue		9,750,252		260,438	10,010,690
Due to other funds				242,020	242,020
Total liabilities	9,761,691	<u>108,864,834</u>		9,482,772	128,109,297
Deferred Inflows of Resources					
Deferred Revenues	2,359,952	26,073,470		243,619	28,677,041
Total deferred inflows of resources	2,359,952	<u>26,073,470</u>		<u>243,619</u>	28,677,041
Fund balances		07.574.400			07.574.400
Nonspendable – inventories		37,574,480			37,574,480
Unassigned	04 622 202	756 500 207	 EE 0E0 440	24 467 424	024 547 646
Restricted – highways and transportation  Total fund balances	<u>94,633,392</u> 94,633,392	756,588,387	55,858,443 55,858,443	24,467,424	931,547,646 969.122.126
Total liabilities, deferred inflows of resources	<u>94,633,392</u> \$106.755.035	794,162,867 \$030,101,171	55,858,443 \$55.858.443	<u>24,467,424</u> \$ <u>34.193.815</u>	
and fund balances	φ <u>100,733,035</u>	\$ <u>929,101,171</u>	φ <u>υυ,ουο,443</u>	ψ <u>34, 133,015</u>	\$ <u>1,125,908,464</u>

20	1	1

State Highways and Transportation Department Fund	State Road Fund	State Road Bond Fund	Nonmajor Governmental Funds	Total Governmental Funds
\$ 8,715,400 103,857,406  3,395,221    \$ 115,968,027	\$ 866,458,834 19,602,586 62,053,996 43,472,957  7,844,525 29,135,029 71,950,000 \$1,100,517,927	\$36,669,426 13,330,509  63,917    \$50,063,852	\$25,638,948 463,681 15,725,239 3,335,614 1,700,879   \$46,864,361	\$ 937,482,608 137,254,182 77,779,235 50,267,709 1,700,879 7,844,525 29,135,029 71,950,000 \$1,313,414,167
\$ 1,196,187 7,273,756   8,469,943 2,074,523 2,074,523	\$ 98,779,510 16,064,945 758,573 10,624,707  126,227,735 22,212,790 22,212,790	\$   	\$13,017,776 93,472  583,769 7,844,525 21,539,542  2,031,057 2,031,057	\$ 112,993,473 23,432,173 758,573 11,208,476 7,844,525 156,237,220 26,318,370 26,318,370
105,423,561 105,423,561 \$115,968,027	29,135,029  <u>922,942,373</u> <u>952,077,402</u> \$ <u>1,100,517,927</u>	50,063,852 50,063,852 \$50,063,852	(1,575,780) <u>24,869,542</u> <u>23,293,762</u> \$ <u>46,864,361</u>	29,135,029 (1,575,780) <u>1,103,299,328</u> <u>1,130,858,577</u> \$ <u>1,313,414,167</u>



This page intentionally left blank

# Reconciliation of the Governmental Funds Balance Sheets to the Statements of Net Position

Governmental Funds June 30, 2015 and 2014

	Total	
	2015	2014
Fund balances – total governmental funds	\$ 969,122,126	\$ 1,130,858,577
Amounts reported for governmental activities in the statements of net position are different because:		
Capital assets, net of accumulated depreciation of \$24,287,711,690 and \$23,890,841,995 in 2015 and 2014, respectively, used in governmental activities are not financial resources and therefore are not reported in the funds.	29,712,359,687	29,476,612,571
Amounts resulting from the difference calculated between the reacquisition price and the net carrying amount of refunded bonds, reported as deferred outflows of resources, are not reported in the funds.	79,024,126	91,218,404
Some of the Department's tax and other revenue will be collected after the 60-day availability period and is deferred in the fund financial statements. However, revenue from this amount is recognized in the government-wide financial statements, net of allowance for uncollectible amounts.	28,677,041	26,318,370
Internal service funds are used by management to charge the costs of certain activities to individual funds. The assets and liabilities of the internal service funds are included only in the statements of net position.  Medical and life insurance plan Self insurance plan	23,709,834 10,242,923	30,284,966 6,224,059
Certain changes in the net pension liability are amortized over time and are not reported in the funds.	18,639,886	
Certain liabilities, including bonds payable, are not due and payable in the current period and therefore are not reported in the funds (current and noncurrent). Financing and other obligations Pension obligations Other post-employment benefits obligations Accrued interest payable	(2,755,196,699) (1,079,844,816) (380,743,798) (25,715,853)	(2,968,101,001)  (351,544,236) (23,469,734)
Total net position – governmental activities	\$ <u>26,600,274,457</u>	\$ <u>27,418,401,976</u>

# **Statements of Revenues, Expenditures and Changes in Fund Balances**

Governmental Funds

Years Ended June 30, 2015 and 2014

			2015		
	State Highways and Transportation Department Fund	State Road Fund	State Road Bond Fund	Nonmajor Governmental Funds	Total Governmental Funds
Revenues	Ф 400 <del>7</del> 00 000	<b>f</b> 400.000	Φ.	Ф 040 040	Ф 400 070 00F
Fuel taxes	\$ 492,700,999	\$ 128,680	\$	\$ 246,646	\$ 493,076,325
Sales and use taxes	1,624,896	159,900,440	164,274,352	9,620,024	335,419,712
Licenses, fees and permits Intergovernmental/cost	187,446,092	100,202,370		2,670,999	290,319,461
reimbursements/miscellaneous	4,994,890	43,632,172	416	2,388,959	51,016,437
Investment earnings	260,640	7,680,363	579,402	134,954	8,655,359
American Recovery and Reinvestment Act	200,040	7,417,054	5,392,783	1,948,548	14,758,385
State government		7,417,004	0,002,700	15,009,755	15,009,755
Federal government		757,676,085		84,178,380	841,854,465
Total revenues	687,027,517	1,076,637,164	170,246,953	116,198,265	2,050,109,899
Expenditures Current					
Administration		50.713.412			50,713,412
Fleet, facilities and information systems		38,980,057			38,980,057
Maintenance		418,005,872		16,322,595	434,328,467
Construction		328,246,059		10,322,333	328,246,059
Multimodal operations		432,877		84,929,842	85,362,719
Capital outlay		713,572,065		214,561	713,786,626
Debt service		152,961,283	164,487,260	214,001	317,448,543
Other state agencies	251,407,679				251,407,679
Total expenditures	251,407,679	1,702,911,625	164,487,260	101,466,998	2,220,273,562
Excess of revenues over (under) expenditures	435,619,838	(626,274,461)	5,759,693	14,731,267	(170,163,663)
Other Financing Sources (Uses)					
Notes issued		3,618,567			3,618,567
Refunding bonds issued					
Premium on bonds					
Refunding bonds escrow payment					
Capital leases issued		18,362			18,362
Capital asset sales		4,790,283			4,790,283
Transfers in		459,967,612	34,898		460,002,510
Transfers out	<u>(446,410,007</u> )	(34,898)		<u>(13,557,605</u> )	<u>(460,002,510</u> )
Total other financing sources (uses)	<u>(446,410,007</u> )	<u>468,359,926</u>	34,898	<u>(13,557,605</u> )	8,427,212
Net Changes in Fund Balances	(10,790,169)	(157,914,535)	5,794,591	1,173,662	(161,736,451)
Fund Balances, beginning of year	105,423,561	952,077,402	50,063,852	23,293,762	1,130,858,577
Fund Balances, end of year	\$ <u>94,633,392</u>	\$ <u>794,162,867</u>	\$ <u>55,858,443</u>	\$ <u>24,467,424</u>	\$ <u>969,122,126</u>

		2014		
State Highways and				
Transportation		State	Nonmajor	Total
Department	State Road	Road Bond	Governmental	Governmental
Fund	Fund	Fund	Funds	Funds
\$ 489,629,923	\$ 128,032	\$	\$ 225,963	\$ 489,983,918
2,320,388	147,776,270	151,612,341	10,052,031	311,761,030
187,620,158	100,109,044		2,428,698	290,157,900
5,836,383	78,193,683		722,832	84,752,898
264,207	10,785,218	413,683	215,631	11,678,739
	12,986,185	4,913,556	10,734,899	28,634,640
			14,346,615	14,346,615
	839,979,131		<u>86,191,381</u>	926,170,512
<u>685,671,059</u>	<u>1,189,957,563</u>	<u>156,939,580</u>	<u>124,918,050</u>	2,157,486,252
	48,547,149			48,547,149
	35,904,361			35,904,361
	436,404,202		14,172,464	450,576,666
	216,562,721			216,562,721
	762,747		88,569,370	89,332,117
	849,812,486		84,830	849,897,316
	184,001,031	143,838,727		327,839,758
233,469,660	<del></del>	<del></del>	<del></del>	233,469,660
233,469,660	1,771,994,697	<u>143,838,727</u>	102,826,664	2,252,129,748
452,201,399	(582,037,134)	13,100,853	22,091,386	(94,643,496)
	12 240 455			12 240 455
	13,240,155 900,990,000			13,240,155 900,990,000
	185,693,095			185,693,095
	(1,082,244,879)			(1,082,244,879)
	(2,043,820)			(2,043,820)
	7,443,361		44,480	7,487,841
	476,745,383			476,745,383
(454,584,060)			(22,161,323)	(476,745,383)
(454,584,060)	499,823,295		(22,116,843)	23,122,392
(2,382,661)	(82,213,839)	13,100,853	(25,457)	(71,521,104)
107,806,222	1,034,291,241	36,962,999	23,319,219	1,202,379,681
\$ <u>105,423,561</u>	\$ <u>952,077,402</u>	\$ <u>50,063,852</u>	\$ <u>23,293,762</u>	\$ <u>1,130,858,577</u>



This page intentionally left blank

# **Reconciliation of the Governmental Funds** Statements of Revenues, Expenditures and Changes in Fund Balances to the Statements of Activities Years Ended June 30, 2015 and 2014

	2015	2014
Net changes in fund balances – total governmental funds	\$(161,736,451)	\$ (71,521,104)
Amounts reported for governmental activities in the statements of activities are different because:		
Governmental funds report capital outlays as expenditures. However, in the statements of activities, the costs of those assets are allocated over their estimated useful lives and reported as depreciation expense. These are the amounts by which capital outlays (\$713,786,626 and \$849,897,316 for 2015 and 2014, respectively) exceeded depreciation (\$457,406,357 and \$442,733,984 for 2015 and 2014, respectively).	256,380,269	407,163,332
In the statements of activities, only the gains (losses) on the sale of the capital assets are reported, whereas in the governmental funds, the proceeds from the sale increase financial resources. Thus, the changes in net position differ from the changes in fund balances by the book value of the assets sold.	(20,633,153)	(23,895,409)
Certain revenues in the statements of activities that do not provide current financial resources are not reported as revenues in the governmental funds.	2,358,671	(3,189,940)
Certain changes in the net pension liability, not applicable to the current period, are not reported in the governmental funds.	124,597,572	
Proceeds from the issuance of long-term debt provide current financial resources to governmental funds, but issuing debt increases long-term liabilities in the statements of net position. Repayment of principal is an expenditure in the governmental funds, but the repayment reduces long-term liabilities in the statements of net position. These are the net effects of the differences in the treatment of long-term debt obligations and related items.	185,275,929	163,269,002
Some expenses reported in the statements of activities do not require the use of current financial resources and, therefore, are not reported as expenditures in the governmental funds.		
Compensated absences Interest expense recognition Claims and judgments Net pension liability Other post-employment benefits obligations Pollution remediation obligations	1,160,644 15,845,447 (3,818,115) (91,857,655) (29,199,562)	(1,012,974) 19,062,856 1,527,528  (29,606,785) 30,000
Internal service funds are used by management for the medical and life insurance plan and the self insurance plan. The net revenues of internal service funds are reported with governmental activities.		
Medical and life insurance plan Self insurance plan	(6,575,132) 4,018,864	(1,336,680) 4,893,929
Changes in net position – governmental activities	\$ <u>275,817,328</u>	\$ <u>465,383,755</u>

# **Statements of Net Position**

Proprietary Funds June 30, 2015 and 2014

	Internal Ser	Internal Service Funds	
	2015	2014	
Assets			
Current assets			
Cash and cash equivalents	\$ 11,802,736	\$ 28,216,593	
Investments	2,027,008	3,303,283	
Restricted investments	100,000	300,000	
Miscellaneous receivables Total current assets	<u>2,488,409</u> 16,418,153	<u>2,257,082</u> 34,076,958	
Noncurrent assets	10,410,133	34,070,930	
Investments	121,933,202	108,417,861	
Restricted investments	200,000		
Total noncurrent assets	122,133,202	108,417,861	
Total assets	138,551,355	142,494,819	
Liabilities			
Current liabilities			
Accounts payable	1,734,064	5,359,430	
Unearned revenue	7,611,718	7,476,903	
Pending self insurance claims	18,365,000	17,541,000	
Incurred but not reported claims	<u> 15,680,000</u>	14,982,000	
Total current liabilities	43,390,782	45,359,333	
Noncurrent liabilities	40 770 040	47.040.404	
Pending self insurance claims Incurred but not reported claims	48,778,816 12,429,000	47,216,461	
Total noncurrent liabilities	61,207,816	<u>13,410,000</u> 60,626,461	
Total liabilities	104,598,598	105,985,794	
	<u></u>	<u> </u>	
Net Position			
Restricted net position	300,000	300,000	
Unrestricted net position	33,652,757	36,209,025	
Total net position	\$ <u>33,952,757</u>	\$ <u>36,509,025</u>	

# **Statements of Revenues, Expenses** and Changes in Net Position

Proprietary Funds Years Ended June 30, 2015 and 2014

	Internal Set	Internal Service Funds	
	2015	2014	
Operating Revenues			
Self insurance premiums			
Highway workers' compensation	\$ 7,200,000	\$ 6,900,000	
Highway patrol workers' compensation	2,750,000	3,000,000	
Highway fleet vehicle liability	1,400,000	1,400,000	
Highway general liability	12,500,000	11,410,000	
Medical insurance premiums			
State	74,048,522	73,050,798	
Member	39,870,440	38,169,311	
Other	6,516,813	5,346,829	
Total operating revenues	144,285,775	139,276,938	
Operating Expenses			
Self insurance programs			
Highway workers' compensation	6,116,125	4,871,116	
Highway patrol workers' compensation	2,310,090	1,723,458	
Highway fleet vehicle liability	953,547	2,458,877	
Highway general liability	10,980,555	9,786,534	
Other	1,015,227	567,422	
Medical and life insurance program			
Insurance premiums	6,854,614	6,609,549	
Medical benefits	90,260,350	83,413,544	
Prescription drug benefits	23,751,514	21,495,343	
Professional fees	934,397	1,062,677	
Administrative services	5,631,672	5,881,532	
Total operating expenses	148,808,091	137,870,052	
Operating income (loss)	(4,522,316)	1,406,886	
Nonoperating Revenues			
Net appreciation and investment income	<u>1,966,048</u>	2,150,363	
Total nonoperating revenues	<u>1,966,048</u>	2,150,363	
Changes in Net Position	(2,556,268)	3,557,249	
Net Position, beginning of year	36,509,025	32,951,776	
Net Position, end of year	\$ <u>33,952,757</u>	\$ <u>36,509,025</u>	

# **Statements of Cash Flows**

Proprietary Funds Years Ended June 30, 2015 and 2014

	Internal Service Funds	
	2015	2014
Cash Flows From Operating Activities Receipts from interfund services provided Payments for interfund services used Payments to suppliers	\$ 144,106,558 (138,988,626) (11,206,661)	\$ 139,093,764 (132,502,164) (5,188,589)
Net cash provided by (used in) operating activities	<u>(6,088,729</u> )	<u>1,403,011</u>
Cash Flows From Investing Activities  Proceeds from sale and maturities of investments  Purchases of investments  Interest received  Investment fees  Net cash provided by (used in) investing activities	48,273,106 (60,722,105) 2,243,205 (119,334) (10,325,128)	47,400,889 (41,526,394) 2,442,834 (133,221) 8,184,108
Net increase (decrease) in cash and cash equivalents	(16,413,857)	9,587,119
Cash and Cash Equivalents, beginning of year	28,216,593	18,629,474
Cash and Cash Equivalents, end of year	\$ <u>11,802,736</u>	\$ <u>28,216,593</u>
Reconciliation of Operating Income (Loss) to Net Cash Provided by (Used in) Operating Activities Operating income (loss) Adjustments to reconcile operating income (loss) to net cash provided by (used in) operating activities	\$ (4,522,316)	\$ 1,406,886
Receivables Accounts and claims payable Unearned revenue Net cash provided by (used in) operating activities	(179,217) (1,522,011) 134,815 \$(6,088,729)	(183,175) 110,541 <u>68,759</u> \$ <u>1,403,011</u>
Noncash Items Impacting Recorded Assets Increase (decrease) in fair value of investments	\$ <u>(209,933)</u>	\$ <u>(194,544</u> )

# **Statements of Assets and Liabilities**

Fiduciary Funds – Agency June 30, 2015 and 2014

	Agency Funds	
	2015	2014
Assets		
Restricted cash and cash equivalents	\$65,119,872	\$43,670,322
Restricted investments		21,444,033
Other	1,674	50,346
Total assets	\$ <u>65,121,546</u>	\$ <u>65,164,701</u>
Liabilities		
Due to other governments	\$10,765,737	\$ 4,697,641
Advances from other governments	54,355,809	60,467,060
Total liabilities	\$ <u>65,121,546</u>	\$65,164,701



This page intentionally left blank

# Notes to the Financial Statements



This page intentionally left blank

# INDEX FOR THE NOTES TO THE FINANCIAL STATEMENTS

For the Years Ended June 30, 2015 and 2014

	Page
Note 1 – Summary of Significant Accounting Policies	56
(A) Financial Reporting Entity	
(B) Government-wide and Fund Financial Statements	
(C) Measurement Focus, Basis of Accounting and Financial Statement Presentation	
(D) Financial Statement Element Attributes	
Note 2 – Deposits and Investments	61
Note 3 – Receivables	64
Note 4 – Capital Assets	66
Note 5 – Risk Management	68
(A) Workers' Compensation, Vehicle and General Liabilities	
(B) Other Claims	
Note 6 – Medical and Life Insurance Plan	68
Note 7 – Pension Plan	69
(A) General Information about the Pension Plan	
(B) Actuarial Information	
(C) Liabilities, Expenses, Deferred Outflows of Resources and Deferred Inflows of Resources Related to Pensions	
Note 8 – Other Post-Employment Benefits (OPEB)	71
Note 9 – Financing and Other Obligations	73
(A) State Road Bonds	
(B) Notes Issued	
(C) Capital Lease Obligations	
(D) Pollution Remediation Obligations	
Note 10 – Tax Revenues	79
Note 11 – Interfund Transactions	80
Note 12 – Commitments and Contingencies	80
(A) Unemployment Benefits	
(B) Construction Commitments	
(C) Operating Leases	
(D) Federal Funding	
Note 13 – Accounting Pronouncements and Restatements	81

#### **Note 1: Summary of Significant Accounting Policies**

The State Highway Department was created in 1913 to act as the agent of the state of Missouri (the state) for public roads. The State Highway Commission was created in 1921 with the passage of the Centennial Road Law and was charged with the administration of the network of connecting state highways, including their location, design, construction and maintenance.

In 1979, Missouri voters passed a constitutional amendment merging the State Highway Department with the Department of Transportation. By statute, the resulting department was named the Missouri Highways and Transportation Department. The constitutional amendment gave the Highways and Transportation Commission (the MHTC or Commission) the authority over all state transportation programs and facilities. The Commission is a bipartisan body of six members appointed by the Governor, with the consent of the Senate, for a term of six years. In 1996, by legislative action, the Missouri Highways and Transportation Department became the Missouri Department of Transportation (MoDOT or Department).

In 2002, several functions from other state agencies were combined with MoDOT. This consolidation was the result of legislative action and the Governor's Executive Order, which created the "One-Stop Shop" for motor carrier services (MCS), railroad operators and overdimension and overweight permitting. In 2003, by Governor's Executive Order, the Division of Highway Safety was transferred from the Department of Public Safety to MoDOT. Legislation passed in 2014 to recognize that 2003 reorganization, transferring all the authority, powers, duties, and functions of the Division of Highway Safety relating to the motorcycle safety program, the driver improvement program, the ignition interlock program, and other state highway safety programs from the Department of Public Safety to the Commission and Department. In 2006, the unit that audits motor carrier operators was transferred to MoDOT from the Department of Revenue. This unit is responsible for auditing International Fuel Tax Agreement tax returns and International Registration Plan applications.

#### (A) Financial Reporting Entity

Governmental Accounting Standards Board (GASB) Statement 14, *The Financial Reporting Entity*, as amended by GASB Statement 61, establishes the criteria to be used for defining primary governments, component units and related organizations. The Department does not meet the GASB's criteria to be reported as its own primary government or other stand-alone government and is part of the primary government of the state. Like other state agencies, the Department is included in the financial statements of the state. These financial statements report the funds from which MoDOT spends. The nonmajor Multimodal Fund includes only MoDOT appropriations from the state's General fund. The nonmajor MCS Federal Fund is the Motor Carrier Safety Assistance Program.

Certain legally separate organizations are involved in transportation-related projects, such as the Missouri Transportation Finance Corporation (MTFC) and other transportation corporations. Although these organizations cooperate with the Department to meet their objectives and are included in the financial statements of the state as blended or discretely presented component units, they are not part of the Department's defined reporting entity.

The state's Comprehensive Annual Financial Report may be obtained by writing to the state of Missouri, Office of Administration, Division of Accounting, P. O. Box 809, Jefferson City, MO 65102, or may be accessed online at www.oa.mo.gov/acct.

#### (B) Government-wide and Fund Financial Statements

#### 1. Government-wide Financial Statements

The government-wide statements of net position and statements of activities report the overall financial activities of the Department, except for fiduciary activities. Eliminations have been made to minimize the double-counting of internal activities. The financial activities of the Department consist only of governmental activities, which are primarily supported by state taxes and intergovernmental revenues.

The Department administers a single program – transportation. The statements of activities demonstrate the degree to which the direct expenses of that function are offset by program revenues. Direct expenses are those that are clearly identifiable with the function. Program revenues include (a) charges paid by the recipients of goods or services offered by the program and (b) grants and contributions that are restricted to meeting the operational or capital requirements of the program. Revenues that are not classified as program revenues, including all taxes, are presented as general revenues.

# 2. Fund Financial Statements

The fund financial statements provide information about the Department's funds, including its fiduciary funds. Separate statements for each fund category – governmental, proprietary and fiduciary – are presented. The emphasis of fund financial statements is on major governmental funds, each displayed in a separate column. All remaining governmental funds are aggregated and reported as nonmajor funds.

The Department reports the following governmental funds:

**State Highways and Transportation Department Fund (Highway Fund)** – This special revenue fund was established by Section 226.200, Revised Statutes of Missouri (RSMo.) to receive revenues derived from the use of state highways. This fund pays the costs incurred to collect that revenue, to administer and enforce any state motor vehicle laws or traffic regulations and to provide other related functions.

**State Road Fund (Road Fund) –** This special revenue fund was constitutionally established to receive monies from the state's motor vehicle sales tax, the federal government, transfers from the Highway Fund and other related revenues. Disbursements consist of costs incurred to construct, improve and maintain the state highway system and for debt service payments.

**State Road Bond Fund** – This debt service fund was constitutionally established to receive monies from the state's motor vehicle sales tax. Monies are used for the repayment of bonds issued by the Commission to fund the construction and reconstruction of the state highway system or for refunded bonds.

**Nonmajor Funds** – The remaining funds are considered nonmajor. They are special revenue funds, which account for grants and other resources whose use is restricted for a particular purpose.

The Department reports the following additional fund types:

**Internal Service Funds** – These proprietary funds account for the financing of services provided to other funds within the Department and other participating agencies on a cost-reimbursement basis. These funds are used to account for medical and life insurance coverage and self insurance activities. Department activity comprises the majority of these funds. These funds are included in the government-wide statements by eliminating off-setting revenues and expenses.

**Agency Funds** – These fiduciary funds account for monies held on behalf of various political subdivisions and other interested parties and will be used to reimburse the Department for expenditures incurred by the Department on behalf of the previously mentioned parties and to collect and administer registration, license fees and fuel taxes payable to states, excluding Hawaii and Alaska, and Canadian provinces. These funds are not included in the government-wide statements, because they are held on behalf of various political subdivisions and other interested parties, and they are not available for Department use.

# (C) Measurement Focus, Basis of Accounting and Financial Statement Presentation

# 1. Government-wide Financial Statements

The government-wide, proprietary and fiduciary fund financial statements are reported using the economic resources measurement focus and the accrual basis of accounting. Revenues are recorded when earned and expenses are recorded at the time liabilities are incurred, regardless of when the related cash flows take place. Nonexchange transactions in which the Department gives (or receives) value without directly receiving (or giving) equal value in exchange include fuel taxes, sales and use taxes, Medicare Part D gap coverage federal subsidies, grants, entitlements and donations. On an accrual basis, revenues from fuel taxes and sales and use taxes are recognized in the fiscal year in which the underlying exchange transaction occurs. Revenues from Medicare Part D gap coverage, based on the current funding levels from the federal government, are recognized in the fiscal year in which the revenue-generating transactions occur. Because potential retroactive adjustments to the federal subsidies are not measurable, revenue impacts are recognized in the fiscal period in which adjustments are made by the federal government. Revenues from grants, entitlements and donations are recognized in the fiscal year in which all eligibility requirements imposed by the provider have been met.

# 2. Fund Financial Statements

Governmental funds are reported using the current financial resources measurement focus and the modified accrual basis of accounting. Under this method, all revenue sources are recognized when measurable and available. Revenues are considered to be available when they are collectible within the current period or soon enough thereafter to pay liabilities of the current period. For this purpose, the Department, consistent with the state of Missouri, considers revenues to be available if they are collected within 60 days of the end of the current fiscal year. Expenditures are recorded when the related fund liability is incurred, except for principal and interest on general long-term debt, claims and judgments and compensated absences, which are recognized as expenditures to the extent they have matured. General capital asset acquisitions are reported as expenditures in governmental funds. Proceeds of general long-term debt and acquisitions under capital leases are recorded as other financing sources.

Proprietary funds distinguish operating revenues and expenses from nonoperating items. The Department's operating revenues and expenses generally result from providing services in connection with the internal service funds' principal ongoing operations. The principal operating revenues are charges for insurance premiums. Operating expenses include self insurance claims, benefits claims, insurance premiums and administrative expenses. Investment income is reported as nonoperating revenue.

When both restricted and unrestricted resources are available for use, it is the Department's policy to use restricted resources first, then unrestricted resources as needed.

# (D) Financial Statement Element Attributes

# 1. Cash and Cash Equivalents and Investments

Cash and cash equivalents include:

- Cash
- · Repurchase agreements, which are investments with original maturities of three months or less
- Pooled monies, including pooled investments, with the State Treasurer's Office

Investments are valued at fair value.

#### 2. Inventories

Inventories, primarily consisting of maintenance materials, are valued at cost using the weighted average method. Inventories are recorded in the governmental funds as expenditures when consumed rather than when purchased.

#### 3. Interfund Transactions

The Department reports the following types of interfund transactions:

**Interfund services provided and used –** This consists of sales and purchases of goods and services between funds for a price approximating their external exchange value. Interfund services provided and used are reported as revenues in seller funds and as expenditures or expenses in purchaser funds. This internal activity is included in the government-wide statements by eliminating off-setting revenues and expenses.

**Transfers** – This consists of flows of assets (such as cash or goods) without equivalent flows of assets in return and without a requirement for repayment. In governmental funds, transfers are reported as other financing uses in the funds making transfers and as other financing sources in the funds receiving transfers.

## 4. Capital Assets

Capital assets, such as land, buildings, equipment and infrastructure assets, are reported at cost (or estimated historical cost) as governmental activities in the government-wide financial statements. Infrastructure assets are those assets that are normally immovable and of value to the citizens of the state of Missouri, such as roads, bridges, streets and sidewalks, drainage systems, lighting systems and similar items. The Department capitalizes assets with an expected useful life of more than one year with a cost greater than \$1,000 for equipment, \$5,000 for software and \$15,000 for buildings and land improvements. No dollar threshold is set for land, easements and infrastructure. Donated capital assets are recorded at their fair value at the date of the donation.

Capital assets utilized in the governmental funds are recorded as expenditures in the governmental fund financial statements. Depreciation expense, including amortization of leased capital and intangible assets, is recorded in the government-wide financial statements.

Capital assets are depreciated or amortized on the straight-line method over the asset's estimated useful life. There is no depreciation recorded for land, permanent easements, software in progress, construction in progress and infrastructure in progress. Generally, estimated useful lives are as follows:

Vehicles, machinery and equipment
Buildings and other improvements
Infrastructure
Software
Temporary Easements

1 to 20 years
10 to 50 years
7 to 50 years
5 years
3 years

#### 5. Deferred Outflows of Resources and Deferred Inflows of Resources

In addition to assets, financial statements may report a separate section for deferred outflows of resources. Deferred outflows of resources consists of the consumption of net position that is applicable to a future reporting period and so will not be recognized as an outflow of resources until then. Deferred outflows of resources related to refunding long-term debt and certain pension contributions are reported in the statements of net position. The deferred bond refunding amount results from the difference in the carrying value of refunded debt and its reacquisition price, and is amortized over the shorter of the life of the refunded or refunding debt. The pension contributions represent contributions made to the plan between the measurement date of the pension obligations and the end of the fiscal year.

In addition to liabilities, financial statements may report a separate section for deferred inflows of resources. Deferred inflows of resources consists of the acquisition of net position that is applicable to a future reporting period and so will not be recognized as inflow of resources until then. Deferred inflows of resources in the fund financial statements are reported as receivables, when the corresponding revenues are unavailable. Deferred inflows of resources includes federal reimbursements, cost reimbursements and other miscellaneous receivables. For the government-wide financial statements, deferred inflows of resources relate to certain changes in pension obligations that are amortized over future periods.

# 6. Deposits and Unearned Revenue

Deposits consist of amounts held to ensure permit work, such as driveway installations, is completed to MoDOT specifications. Upon approval, the deposits are returned.

Unearned revenue consists of amounts collected in advance of the year in which earned. In the government-wide and governmental funds, local shares of project costs and property sales down-payments are held until work or contract completion. In the internal service funds, employee and employer medical insurance premiums received a month in advance are held for the subsequent month's coverage.

# 7. Compensated Absences

Under the terms of the Department's personnel policy, Department employees are granted 10 to 14 hours of annual leave per month. Additionally, certain employees can accrue a maximum of 240 hours of compensatory time for unpaid overtime. Employees have accrued annual leave and compensatory time available amounting to \$32,272,194 and \$33,432,838 as of June 30, 2015 and 2014, respectively, recorded in the government-wide financial statements. Because employees are not paid for accumulated sick leave upon retirement or termination, no liability has been recorded for this leave.

# 8. Bond Premiums, Discounts and Issuance Costs

In the government-wide financial statements, bond premiums and discounts are amortized over the life of the bonds using the effective interest method. Bonds payable are reported net of the applicable bond premium or discount.

In the fund financial statements, governmental fund types recognize bond premiums and discounts, as well as bond issuance costs, during the current period. The face amount of debt issued is reported as other financing sources. Premiums on debt issuances are reported as other financing sources and discounts are reported as other financing uses. Issuance costs, whether or not withheld from the actual debt proceeds received, are reported as debt service expenditures.

# 9. Pollution Remediation Obligations

MoDOT estimates the components of expected pollution remediation activities and determines whether expected outlays for those components should be accrued as a liability and expensed or, if appropriate, capitalized. Pollution remediation obligations are measured at the current cost of future activities and are valued using the expected cash flow method, which measures the liability based on probability-weighted amounts. The determined liabilities could change over time due to changes in costs of goods and services, changes in remediation technology or changes in laws and regulations governing the remediation efforts.

# 10. Pensions

Pension-related expenses, liabilities, deferred outflows of resources and deferred inflows of resources have been determined on the same basis as they are reported by the MoDOT and Patrol Employees' Retirement System (MPERS). For this purpose, benefit payments are recognized when due and payable in accordance with the benefit terms. Investments are reported at fair value.

# 11. Fund Balances

In the fund financial statements, fund balances are displayed as follows:

**Nonspendable –** This consists of State Road Fund balances of \$37,574,480 and \$29,135,029 at June 30, 2015 and 2014, respectively, representing inventories held.

**Unassigned -** This consists of a deficit fund balance in the Multimodal Federal Fund of \$1,575,780 as of June 30, 2014. Under the modified accrual basis of accounting, fund payables are recorded as expenditures when incurred. However, due to the timing of receipts, the corresponding federal revenue was deferred, resulting in a negative fund balance.

**Restricted** – This consists of fund balances that are legally restricted by outside parties or by law through constitutional provisions or enabling legislation. Total restricted fund balances of \$931,547,646 and \$1,103,299,328 at June 30, 2015 and 2014, respectively, were restricted by enabling legislation.

## 12. Net Position

In the government-wide and proprietary fund financial statements, net position is displayed as follows:

**Net Investment in Capital Assets –** This consists of capital assets, net of accumulated depreciation, less the outstanding balances of any bonds, notes or other borrowings that are attributable to the acquisition, construction or improvement of those assets.

**Restricted** – This consists of assets that are legally restricted by outside parties or by law through constitutional provisions or enabling legislation. This also includes unexpended bond or lease proceeds less the related outstanding liability. Total restricted net position at June 30, 2015 and 2014, \$300,000 and \$782,346,219, respectively, were restricted by enabling legislation or by outside parties.

**Unrestricted** – This consists of the net amount of assets, deferred outflows of resources, liabilities, and deferred inflows of resources that are not included in the determination of net investment in capital assets or the restricted component of net position. As a result of the inclusion of the net pension liability in fiscal year 2015, the unrestricted net position at June 30, 2015 is a deficit of \$475,195,911.

# 13. Use of Estimates

The preparation of financial statements in conformity with accounting principles generally accepted in the United States of America (GAAP) requires management to make estimates and assumptions that affect the reported amounts of assets, liabilities and disclosures of contingent assets and liabilities at the date of the financial statements and the reported amounts of revenues, expenses or expenditures and other changes in net position or fund balances during the reporting period. Actual results could differ from those estimates.

# Note 2: Deposits and Investments

Cash and investments include amounts held by the State Treasurer's Office as required by the state constitution for all state funds of the primary government. Interest income earned on cash and investments in the State Treasury is allocated to the funds based on the respective investment and cash balances. In addition, cash and investments also include funds held in depository banks, as allowed by state statute.

By policy, investments may include linked deposits, certificates of deposit, commercial paper, bankers' acceptances, repurchase agreements and reverse repurchase agreements, U.S. Treasury obligations and federal agency securities. The Department's investments are reported at fair value. While the majority of the Department's investments are pooled in the State Treasury or with the Department of Revenue, a portion is held at banks outside those state agencies. At June 30, 2015 and 2014, the Department's portfolio of non-pooled funds had \$124,160,210 and \$133,365,177, respectively, of uninsured, unregistered investments held in the Commission's or State's name. Also at June 30, 2015 and 2014, the Department had book balances of \$11,639,443 and \$67,188,078, respectively, and bank balances of \$14,033,465 and \$67,959,364, respectively, of repurchase agreements. All repurchase agreements were collateralized by securities held by a financial institution's trust department in the Commission's or State's name.

Interest Rate Risk – The State Treasurer's Office policy states it will minimize the risk that the market value of investments will fall due to changes in general interest rates by maintaining an effective duration of less than 2.5 years and holding at least 25.0 percent of the portfolio's total market value in securities with a maturity of 12 months or less. MoDOT's policy for the investment portfolios of non-pooled funds states they are to be structured so securities mature to meet cash requirements for ongoing operations, thereby avoiding the need to sell securities on the open market prior to maturity. Of the total non-pooled investments, \$123,943,346 is highly sensitive to interest rate changes because the investments are callable or subject to prepayment. The effective maturities are disclosed based on assumptions provided by the Department's investment advisor.

**Credit Risk** – The State Treasurer's Office policy states it will minimize the risk of loss due to the failure of a security issuer or backer by pre-approving financial institutions, companies, brokers and dealers and conducting regular credit monitoring and due diligence. MoDOT's policy for the investment portfolios of non-pooled funds states they are to be limited to the safest types of securities, as described above. The policies for both portfolios require diversification so potential losses on individual securities will be minimized.

**Concentration of Credit Risk** – The policies of both the State Treasurer's Office and the Department state investments are to be diversified and limits are set to minimize the risk of loss resulting from excess concentration in a specific maturity, issuer or class of security. The asset allocation is periodically reviewed by the State Treasurer and the Department's investment advisor. At June 30, 2015 and 2014, no investments in any one organization (other than those issued or sponsored by the U.S. Government and those in pooled investments) represented 5.0 percent of total investments.

At June 30, 2015, the Department's cash and investments consisted of the following:

	State Highways Transpor Departn Func	s and tation nent	State Road Fund	State Bond			major nds	S	ternal ervice unds		ency nds
Cash and investments: Cash and investments				<u> </u>							
pooled in the State											
Treasury	\$6,761,	118	\$713,355,794	\$41,01	5.693	\$24.1	30,231	\$		\$	
Cash deposited with	<b>4</b> -, ,		** :=,===,:= :	<b>+</b> · · · , • ·	-,	<del></del>	,	•		*	
banks									163,293		
U.S. agency obligations								123	,943,346		
U.S. Treasury obligations									16,864		
Repurchase agreements	<u> </u>	<del></del>	<u></u>	<u> </u>			<del></del>		<u>,639,443</u>		
Total	\$ <u>6,761,</u>	<u>118</u>	\$ <u>713,355,794</u>	\$ <u>41,01</u>	5,693	\$ <u>24,1</u> ;	30,231	\$ <u>135</u>	<u>,762,946</u>	\$	
Restricted assets: Cash and investments pooled in the State											
Treasury	\$		\$ 71,054,650	\$		\$		\$		\$	
Cash and investments pooled with the Mo.											
Dept. of Revenue Cash deposited with										10,7	64,063
banks										54,3	55,809
U.S. Treasury obligations									200,000		
Certificate of deposit									100,000	<u> </u>	
Total	\$		\$ <u>71,054,650</u>	\$		\$		\$	300,000	\$ <u>65,1</u>	19,872

At June 30, 2014, the Department's cash and investments consisted of the following:

	State Highways and Transportation Department Fund	State Road Fund	State Road Bond Fund	Nonmajor Funds	Internal Service Funds	Agency Funds
Cash and investments:  Cash and investments						
pooled in the State						
Treasury	\$8,715,400	\$ 866,458,834	\$36,669,426	\$25,638,948	\$	\$
Cash deposited with	, -, -,	,,,	, , ,	, -,,-	•	•
banks					2,641	
U.S. agency obligations					111,705,665	
U.S. Treasury obligations					15,479	
Repurchase agreements					28,213,952	
Total	\$ <u>8,715,400</u>	\$ <u>866,458,834</u>	\$ <u>36,669,426</u>	\$ <u>25,638,948</u>	\$ <u>139,937,737</u>	\$ <u></u>
Restricted assets:						
Cash and investments						
pooled in the State	<b>c</b>	\$ 71.950.000	\$	\$	\$	Φ.
Treasury Cash and investments	\$	\$ 71,950,000	ъ <del></del>	\$	\$	\$
pooled with the Mo.						
Dept. of Revenue						4,696,041
Cash deposited with						4,030,041
banks						155
U.S. agency obligations						21,444,033
U.S. Treasury obligations					200,000	
Certificate of deposit					100,000	
Repurchase agreements						38,974,126
Total	\$	\$ 71,950,000	\$	\$	\$ 300,000	\$ <u>65,114,355</u>

The maturities of mortgage-backed investments have been estimated based on the weighted average life of the investment type. Estimated maturities will differ from actual maturities because issuers may have the right to call or prepay obligations.

At June 30, 2015, the Department's investments had the following maturities:

		Investment Maturities (in years)				
Investment Type	Fair Value	Less than 1	1 to 5	6 to 10		
Repurchase agreements	\$ 11,639,443	\$11,639,443	\$	\$		
Certificate of deposit	100,000	100,000				
U.S. Treasury obligations	216,864		216,864			
U.S. agency obligations	123,943,346	2,027,008	112,989,131	8,927,207		
	\$ <u>135,899,653</u>	\$ <u>13,766,451</u>	\$ <u>113,205,995</u>	\$ <u>8,927,207</u>		

At June 30, 2014, the Department's investments had the following maturities:

		Invest	<u>ment Maturities (in y</u>	/ears)	
Investment Type	Fair Value	Less than 1	1 to 5	6 to 10	
Repurchase agreements	\$ 67,188,078	\$ 67,188,078	\$	\$	
Certificate of deposit	100,000	100,000			
U.S. Treasury obligations	215,479	215,479			
U.S. agency obligations	133,149,698	8,554,851	111,259,332	<u>13,335,515</u>	
	\$ <u>200,653,255</u>	\$ <u>76,058,408</u>	\$ <u>111,259,332</u>	\$ <u>13,335,515</u>	

At June 30, 2015, the Department's non-pooled investments were rated as shown below:

Investment Type	Moody's	Standard and Poor's	Fair Value
U.S. agency obligations	Aaa	AA+	\$123,943,346
U.S. Treasury obligations	Aaa	AA+	216,864
Repurchase agreements	Aaa	AA+	11,639,443
			\$ <u>135,799,653</u>

At June 30, 2014, the Department's non-pooled investments were rated as shown below:

Investment Type	Moody's	Standard and Poor's	Fair Value
U.S. agency obligations	Aaa	AA+	\$ 133,149,698
U.S. Treasury obligations	Aaa	AA+	215,479
Repurchase agreements	Aaa	AA+	67,188,078
-			\$200.553.255

# Note 3: Receivables

Reimbursement receivables consist of billings to outside entities for repayment of expenditures incurred by MoDOT. Also included are miscellaneous receivables from contractors and others. Reimbursement receivables are shown net of an allowance for doubtful accounts of \$2,957,672 and \$3,573,114 at June 30, 2015 and 2014, respectively. The Department provides an allowance based upon a review of the outstanding receivables, historical collection information and existing economic conditions.

Contributions receivable consists of amounts due from participating employers and members in the Department's insurance and risk management plans. The federal government receivable represents funds to be received on federally-participating projects. Loans receivable represents loans to cities and counties for nonhighway-related projects, such as airport improvements.

Receivables at June 30, 2015 for the government's individual major funds, nonmajor funds and internal service funds were as follows:

	State Highways and Transportation Department Fund	State Road Fund	State Road Bond Fund	Nonmajor <u>Funds</u>
State taxes and fees	\$ 97,565,630	\$ 18,895,606	\$14,746,988	\$ 487,837
Federal government		65,767,339		6,999,622
Miscellaneous:				
Reimbursements	2,367,153	21,018,051		1,184,980
Interest	61,134	1,193,231	95,762	29,773
Contributions				
Total miscellaneous	2,428,287	22,211,282	95,762	1,214,753
Loans				1,361,372
Total receivables	\$ <u>99,993,917</u>	\$ <u>106,874,227</u>	\$ <u>14,842,750</u>	\$ <u>10,063,584</u>

Receivables at June 30, 2014 for the government's individual major funds, nonmajor funds and internal service funds were as follows:

	State Highways and Transportation Department <u>Fund</u>		State Road Bond <u>Fund</u>	Nonmajor <u>Funds</u>
State taxes and fees Federal government Miscellaneous:	\$103,857,406 	\$ 19,602,586 62,053,996	\$13,330,509 	\$ 463,681 15,725,239
Reimbursements	3,336,523	42,380,363		3,301,886
Interest Contributions	58,698	1,092,594	63,917	33,728
Total miscellaneous Loans Total receivables	3,395,221  \$ <u>107,252,627</u>	43,472,957  \$ <u>125,129,539</u>	63,917  \$ <u>13,394,426</u>	3,335,614 1,700,879 \$21,225,413

Internal Service Funds	Total	Due Within One Year
\$	\$131,696,061	\$131,696,061
	72,766,961	72,766,961
595,615	25,165,799	14,333,331
315,716	1,695,616	1,695,616
<u>1,577,078</u>	1,577,078	1,577,078
2,488,409	28,438,493	17,606,025
	1,361,372	327,998
\$ <u>2,488,409</u>	\$ <u>234,262,887</u>	\$ <u>222,397,045</u>

Internal Service Funds	Total	Due Within One Year
\$	- \$137,254,182	\$137,254,182
	- 77,779,235	77,779,235
507,740	9,526,512	36,978,642
263,606	1,512,543	1,512,543
1,485,736	1,485,736	1,485,736
2,257,082	52,524,791	39,976,921
	1,700,879	341,764
\$2,257,082	2 \$269,259,087	\$255,352,102

# **Note 4: Capital Assets**

Changes in capital assets for the year ended June 30, 2015 are summarized below:

	Beginning Balance	Additions	Deletions/ Retirements	Transfers	Ending Balance
	Balarioo	Additions	TO THO THO THO	Transisio	Balarioo
Nondepreciable capital assets					
Land and permanent easements	\$ 2,486,248,707	\$ 659,545	\$ 8,746,631	\$ 154,937,555	\$ 2,633,099,176
Software in progress	3,424,179	1,463,061		(996, 136)	3,891,104
Construction in progress	158,653,614	17,710,756		(163,389,544)	12,974,826
Infrastructure in progress	2,170,081,897	660,593,965		(1,178,773,975)	1,651,901,887
Total nondepreciable capital assets	4,818,408,397	680,427,327	<u>8,746,631</u>	(1,188,222,100)	4,301,866,993
Depreciable/amortizable capital assets					
Land improvements	28,965,221		139,068	1,036,887	29,863,040
Buildings	268,496,309	99,379	3,185,875	7,415,102	272,824,915
Software	21,028,559	2,208,505	115,228	996,136	24,117,972
Equipment and vehicles	500,025,957	30,748,799	21,562,191		509,212,565
Temporary easements	2,160,208	302,616	844,892		1,617,932
Infrastructure	<u>47,728,369,915</u>		46,575,930	<u>1,178,773,975</u>	<u>48,860,567,960</u>
Total depreciable/amortizable					
capital assets	<u>48,549,046,169</u>	33,359,299	72,423,184	<u>1,188,222,100</u>	49,698,204,384
Accumulated depreciation/amortization					
Land improvements	11,974,607	1,233,466	129,097		13,078,976
Buildings	106,157,122	8,683,232	2,058,607		112,781,747
Software	15,901,929	2,403,158	114,965		18,190,122
Equipment and vehicles	326,483,629	27,468,469	20,578,601		333,373,497
Temporary easements	828,676	719,986	844,892		703,770
Infrastructure	23,429,496,032	416,898,046	<u>36,810,500</u>		23,809,583,578
Total accumulated					
depreciation/amortization	<u>23,890,841,995</u>	457,406,357	60,536,662	<del></del>	24,287,711,690
Total depreciable/amortizable capital					
assets, net	24,658,204,174	<u>(424,047,058</u> )	11,886,522	<u>1,188,222,100</u>	<u>25,410,492,694</u>
Total net capital assets	\$ <u>29,476,612,571</u>	\$ <u>256,380,269</u>	\$ <u>20,633,153</u>	\$	\$ <u>29,712,359,687</u>

Changes in capital assets for the year ended June 30, 2014 are summarized below:

Beginning Balance	Additions	Deletions/ Retirements	<u>Transfers</u>	Ending Balance
\$ 2,489,518,763 1,459,303 167,383,106 2,734,582,631 5,392,943,803	\$ 279,789 2,091,416 21,262,137 791,584,820 815,218,162	\$ 11,798,394    11,798,394	\$ 8,248,549 (126,540) (29,991,629) (1,356,085,554) (1,377,955,174)	\$ 2,486,248,707 3,424,179 158,653,614 2,170,081,897 4,818,408,397
28,986,465 259,982,735 19,363,437 491,064,238 1,936,847 46,420,050,152	87,301  1,538,582 32,534,449 518,822	487,026 12,851,025  23,572,730 295,461 47,765,791	378,481 21,364,599 126,540   1,356,085,554	28,965,221 268,496,309 21,028,559 500,025,957 2,160,208 47,728,369,915
47,221,383,874	34,679,154	<u>84,972,033</u>	<u>1,377,955,174</u>	<u>48,549,046,169</u>
10,889,170 103,815,259 13,626,796 319,842,269 478,604 23,072,330,931	1,193,035 8,325,584 2,275,133 28,862,445 645,533 401,432,254	107,598 5,983,721  22,221,085 295,461 44,267,153	   	11,974,607 106,157,122 15,901,929 326,483,629 828,676 23,429,496,032
23,520,983,029	442,733,984	72,875,018	<del></del>	23,890,841,995
23,700,400,845	(408,054,830)	12,097,015	1,377,955,174	24,658,204,174
\$ <u>29,093,344,648</u>	\$ <u>407,163,332</u>	\$ <u>23,895,409</u>	\$	\$ <u>29,476,612,571</u>

# Note 5: Risk Management

The Department is exposed to various risks of loss related to torts; theft of, damage to and destruction of assets; errors and omissions; injuries to employees; and natural disasters. In addition, various lawsuits against the Department arise incident to the Department's normal operations. These risks have been classified as workers' compensation, vehicle liability, general liability, condemnation and inverse condemnation, contractor suits, employment suits, environmental regulatory liability and levy and drainage district suits. It is the policy of the Department to manage its risks internally, with the exception of purchased earthquake and major building insurance policies. No insurance settlements exceeded coverage in the last three years. In addition, all state employees and officers are covered by the state's Legal Expense Fund.

# (A) Workers' Compensation, Vehicle and General Liabilities

The Department sets aside assets for the settlement of workers' compensation, vehicle liability and general liability claims in an internal service fund, the MHTC Self Insurance Fund. Section 537.610, RSMo. limits the liability of the state and its public entities on claims within the scope of Sections 537.600 to 537.650, RSMo., except for those claims governed by the provisions of the Missouri Workers' Compensation Law, Chapter 287, RSMo. The limits were \$2,727,489 and \$2,687,594 for all claims arising out of a single accident or occurrence, and \$409,123 and \$403,139 for any one person in a single accident or occurrence, at June 30, 2015 and 2014, respectively, as set by the Missouri Department of Insurance.

Estimated pending self insurance claims represent the expected losses to be realized on known claims pending and include minor non-incremental claims adjustment expenses. Estimated unreported claims represent expected losses or claims incurred but not reported. Amounts are reported based on actuarial calculations. Liabilities for incurred losses related to workers' compensation and general and vehicle liability claims are reported at their discounted value, assuming an investment yield of 2.0 percent.

Changes in pending self insurance claims and incurred but not reported claims for workers' compensation, vehicle and general liability during the past two years are:

	Beginning Balance	Current Claims and Estimate <u>Changes</u>	Claim Payments	Ending Balance
2015	\$83,149,461	\$20,360,317	\$19,256,962	\$84,252,816
2014	\$85,261,962	\$18,839,985	\$20,952,486	\$83,149,461

# (B) Other Claims

Claims for condemnation and inverse condemnation, contractor suits, levy and drainage district suits, environmental regulatory liability and employment suits are paid from the State Road Fund. Liabilities are reported when it is probable that a loss has occurred and the amount of that loss can be reasonably estimated. As listed in the Financing and Other Obligations note disclosure, the Department has approximately \$6,711,060 and \$2,892,945 in claims and judgments payable at June 30, 2015 and 2014, respectively. The Department is involved in other such suits for which no liability has been recorded, as a probable loss has not occurred. The aggregate potential liability of all claims deemed probable or possible to result in a loss was estimated to be approximately \$15,740,060 and \$15,515,445 as of June 30, 2015 and 2014, respectively. These estimates are within a range of \$2,988,105 to \$115,584,105 and \$5,728,966 to \$62,671,445 as of June 30, 2015 and 2014, respectively.

# Note 6: Medical and Life Insurance Plan

The MoDOT and Missouri State Highway Patrol (MSHP) Insurance Plan (the Medical and Life Insurance Plan) Internal Service Fund accounts for the medical coverage provided on a self insured basis and life insurance benefits underwritten by commercial insurance companies. These benefits are available to employees, retirees, certain disabled employees, spouses, certain dependents and survivors of deceased employees and retirees of the Department, the MSHP and the MoDOT and Patrol Employees' Retirement System (MPERS). Changes to plan benefits and funding are required to be approved by the Commission. Incurred but not reported claims of \$11,000,000 and \$10,000,000 were reported in the Medical and Life Insurance Plan as of June 30, 2015 and 2014, respectively.

Claims incurred but not reported represent estimated unreported claims. This liability is established from an actuarial report, which is based on data provided by the Department and claims administrators. Changes in the incurred but not reported claims liability during the past two years are:

		Current Claims		
	Beginning <u>Balance</u>	and Estimate <u>Changes</u>	Claim <u>Payments</u>	Ending <u>Balance</u>
2015	\$10,000,000	\$114,011,864	\$113,011,864	\$11,000,000
2014	\$10,100,000	\$104,908,887	\$105,008,887	\$10,000,000

# Note 7: Pension Plan

# (A) General Information about the Pension Plan

# 1. Plan Description

MPERS provides retirement, death, and disability benefits. MPERS was established in accordance with Section 104.020, RSMo., and is administered by an 11-member Board of Trustees. The plan is administered in accordance with the requirements of a cost sharing, multiple-employer, public employee retirement plan under the Revised Statutes of Missouri. MPERS is a part of the state of Missouri financial reporting entity and is included in the State's financial reports as a component unit shown as a pension trust fund. As a separate legal entity, MPERS issues its own stand-alone financial report, which provides detailed information regarding actuarial assumptions and funding progress. Copies may be requested from the MoDOT and Patrol Employees' Retirement System, P.O. Box 1930, Jefferson City, Missouri 65102, or can be found online at www.mpers.org.

#### 2. Benefits Provided

Employees eligible to be members of MPERS are those working in a position that normally requires the performance of duties for at least 1,040 hours annually. Benefits are designated by state statute. Any amendments to the plan require changes in state statute. MPERS has three benefit structures known as the Closed Plan, the Year 2000 Plan, and the Year 2000 Plan - 2011 Tier.

Closed Plan - Employees covered by the Closed Plan are fully vested for benefits upon receiving five years of creditable service. The base benefit in the Closed Plan is equal to 1.6 percent multiplied by the final average pay multiplied by years of creditable service. For members employed prior to August 28, 1997, Cost of Living Allowances (COLAs) are provided annually based on 80.0 percent of the increase in the Consumer Price Index for all urban consumers for the United States (CPI-U). The minimum rate is 4.0 percent and the maximum rate is 5.0 percent, until the cumulative amount of COLAs equals 65.0 percent of the original benefit. Thereafter, the 4.0 percent minimum rate is eliminated and the annual COLA rate will be equal to 80.0 percent of the increase in the CPI-U (annual maximum of 5.0 percent). For members employed on or after August 28, 1997, COLAs are provided annually based on 80.0 percent of the increase in the CPI-U, up to a maximum rate of 5.0 percent. This benefit structure is closed to new entrants.

Year 2000 Plan - Employees covered by the Year 2000 Plan are fully vested for benefits upon earning five years of creditable service. The base benefit in the Year 2000 Plan is equal to 1.7 percent multiplied by the final average pay multiplied by years of creditable service. Members retiring under the Rule of 80 receive an additional temporary benefit until age 62. The temporary benefit is equivalent to 0.8 percent multiplied by final average pay multiplied by years of creditable service. COLAs are provided annually based on 80.0 percent of the increase in the CPI-U, up to a maximum rate of 5.0 percent. This benefit structure is closed to new entrants.

Year 2000 Plan - 2011 Tier - Employees covered by the Year 2000 Plan - 2011 Tier are fully vested for benefits upon earning 10 years of creditable service. The base benefit in the 2011 Tier is equal to 1.7 percent multiplied by the final average pay multiplied by years of creditable service. Members retiring under the Rule of 90 receive an additional temporary benefit until age 62. The temporary benefit is equivalent to 0.8 percent multiplied by final average pay multiplied by years of creditable service. COLAs are provided annually based on 80.0 percent of the change in the CPI-U, up to a maximum rate of 5.0 percent.

## 3. Contributions

Employer contributions paid to the system are determined by an actuary and are set by the Board. Annual contribution amounts are designed to fund in advance the benefits designated by state statute. Employee contribution amounts are designated by state statute. New employees hired for the first time on or after January 1, 2011 (Year 2000 Plan-2011 Tier) contribute 4.0 percent of their pay. The Department's contributions to MPERS for fiscal years 2015 and 2014 were 58.76 percent and 54.25 percent, respectively, of eligible (covered) payroll. Required employer contributions totaling \$124,597,572 and \$116,000,251 for fiscal years 2015 and 2014, respectively, represent funding of normal costs and amortization of the unfunded accrued liability. Actual contributions made were 100.0 percent of required contributions.

# (B) Actuarial Information

The total pension liability was determined by an actuarial valuation as of June 30, 2014, using the following actuarial assumptions, applied to all prior periods included in the measurement:

Inflation	3.0%
Salary increases	3.5% to 11%
Investment rate of return	7.75%
Cook of Bullion and Street and a	0.400/

Cost-of-living adjustments 2.40% compound

The mortality tables, for post-retirement mortality, used in evaluating allowances to be paid to non-disabled pensioners were the RP2000 Combined Healthy Mortality Tables, projected 16 years and set back one year for males and females. Pre-retirement mortality used was 70 percent for males and 50 percent for females of the postretirement tables, set back one year for males and females. Disabled pension mortality was based on Pension Benefit Guaranty Corporation's Disabled Mortality Tables. The healthy mortality tables include a margin for mortality improvement. The margin is in the 16-year projection. The disabled mortality tables do not include a margin for mortality improvement.

The actuarial assumptions used in the June 30, 2014 valuation were based on the results of an actuarial experience study for the period July 1, 2007 – June 30, 2012.

The Board of Trustees establishes MPERS' policy in regard to the allocation of invested assets, and may amend the policy. The following is MPERS current asset allocation policy:

Asset Class	Target Allocation
Global equity	30 %
Private equity	15
Fixed income	25
Real assets	5
Real estate	10
Hedge funds	15
Cash	0

The long-term (30-year) expected rate of return on pension plan investments was determined using a building-block method in which best-estimate ranges of expected future real rates of return (expected returns, net of pension plan investment expense and inflation) are developed for each major asset class. These ranges are combined to produce the long-term expected rate of return by weighting the expected future real rates of return by the target asset allocation percentage and by adding expected inflation. Best estimates of arithmetic real rates of return were adopted by the plan's trustees after considering input from the plan's investment consultant(s) and actuary(ies). These estimates for each major asset class included in MPERS' target asset allocation as of June 30, 2014 are summarized in the following table:

Asset Class	Long-Term Expected Real Rate of Return
Global equity Private equity Fixed income Real assets	5.05% 6.75 0.59 4.75
Real estate Hedge funds	2.75 3.25

A single discount rate of 7.75 percent was used to measure the total pension liability. This single discount rate was based on the expected rate of return on pension plan investments of 7.75 percent. The projection of cash flows used to determine this single discount rate assumed that plan member contributions will be made at the current contribution rate and that employer contributions will be made at rates equal to the difference between actuarially determined contribution rates and the member rate. Based on these assumptions, the pension plan's fiduciary net position was projected to be available to make all projected future benefit payments of current plan members. Therefore, the long-term expected rate of return on pension plan investments was applied to all periods of projected benefit payments to determine the total pension liability.

Regarding the sensitivity of the net pension liability to changes in the single discount rate, the following presents the Department's proportional share of the plan's net pension liability, calculated using a single discount rate of 7.75 percent, as well as what the Department's proportional share of the plan's net pension liability would be if it were calculated using a single discount rate that is 1-percentage-point lower or 1-percentage-point higher:

1 Percent Decrease (6.75%)	Current Discount Rate (7.75%)	1 Percent Increase (8.75%)
\$1,357,138,116	\$1,079,844,816	\$848,581,820

# (C) Liabilities, Expenses, Deferred Outflows of Resources and Deferred Inflows of Resources Related to Pensions

At June 30, 2015, the Department reported a liability of \$1,079.84 million for its proportionate share of the net pension liability. The net pension liability was measured as of June 30, 2014, and the total pension liability used to calculate the net pension liability was determined by an actuarial valuation as of that date. The Department's proportion of the net pension liability was based on a projection of the Department's long-term share of contributions to the pension plan relative to the projected contributions of all participating departments, actuarially determined. At June 30, 2014, the Department's proportion was 63.79 percent. For the year ended June 30, 2015, the Department recognized pension expense of \$91.86 million. At June 30, 2015, the Department reported deferred outflows of resources and deferred inflows of resources related to pensions from the following sources:

	Deferred Outflows of Resources	of Resources
Difference between expected and actual experience Net difference between projected and actual investment	\$	\$ 8,663,279
earnings on pension plan investment		97,294,407
Contributions subsequent to measurement date	<u>124,597,572</u>	
Total	\$ <u>124,597,572</u>	\$ <u>105,957,686</u>

Deferred outflows of resources resulting from Department contributions subsequent to the measurement date will be recognized as a reduction of the net pension liability in the year ended June 30, 2016. Other amounts reported as deferred outflows of resources and deferred inflows of resources related to pensions will be recognized in pension expense as follows:

	Net Deferred Outflows
Year Ending	of Resources
2016	\$ 26,896,675
2017	26,896,675
2018	26,896,675
2019	<u>25,267,661</u>
Total	\$ 105.957.686

# Note 8: Other Post-Employment Benefits (OPEB)

The Department provides a portion of healthcare insurance through the Medical and Life Insurance Plan, as discussed in the prior Note, in accordance with Section 104.270, RSMo. For purposes of reporting OPEB costs and obligations in accordance with GASB Statement 45, the Insurance Plan is disclosed within the state of Missouri reporting entity as a single employer plan. However, it is disclosed for the Department's reporting purposes as an agent, multiple-employer plan, as it includes employees of MoDOT, MSHP and MPERS, and is not a separate legal entity. These other post-employment benefit costs are included in the Medical and Life Insurance Plan Internal Service Fund.

Eligible members are employees who retire from the Department participating in the Medical and Life Insurance Plan with a minimum of five years of creditable service if hired before January 1, 2011 or ten years of creditable service if hired on or after January 1, 2011. Premiums vary by coverage categories, which include retirees, certain disabled employees, spouses, certain dependents and survivors of deceased employees and retirees. Members' and the Department's required contribution rates average approximately 31.7 percent and 68.3 percent, respectively, of total premiums. Plan member contributions range from \$81 to \$834 per month. The medical insurance benefits, and employer and member contribution amounts, are recommended by the Medical and Life Insurance Plan's Board of Trustees and are approved by the Commission. Retiree medical premiums are based on total years of service, with the Commission contributing 2.0 percent per year of service, not to exceed 50.0 percent of the total premium. The Insurance Plan is financed on a pay-as-you-go basis.

	Plan Total		Department Portion			
	<u>2015</u>	<u>2014</u>	2013	<u>2015</u>	<u>2014</u>	<u>2013</u>
Annual OPEB cost Net OPEB obligations at year end	\$ 72,601,215 544,582,647	\$ 73,230,318 499,473,379	\$104,781,853 453,735,008	\$ 50,179,235 380,743,798	\$ 50,586,458 351,544,236	\$ 75,151,587 321,937,451
Percentage of annual OPEB cost contributed	n/a	n/a	n/a	42 %	42 %	29 %

The Department contributed \$21.0 million, including implicit rate subsidies, during each of the fiscal years 2015 and 2014. Payments for OPEB liabilities are made from the Road Fund. Although funding is not related to payroll amounts, an equivalent Annual Required Contribution (ARC) rate would be 23.7 percent and 23.7 percent of annual covered payroll of \$212,044,881 and \$213,845,536 for fiscal years 2015 and 2014, respectively. MoDOT's share of the changes in the Plan's net OPEB obligation at June 30, 2015 and 2014 is as follows:

	2015	2014
Normal cost	\$ 17,238,832	\$ 17,238,832
Amortization payment	35,406,639	35,406,639
Interest on net OPEB obligation	18,188,537	16,856,231
Adjustment to ARC	(20,654,773)	(18,915,244)
Annual OPEB cost	50,179,235	50,586,458
Contributions	(20,979,673)	(20,979,673)
Increase in net OPEB obligation	29,199,562	29,606,785
Net OPEB obligation – beginning of year	<u>351,544,236</u>	321,937,451
Net OPEB obligation – end of year	\$ <u>380,743,798</u>	\$ <u>351,544,236</u>

Based on an actuarial valuation report as of July 1, 2013, the Plan's total actuarial accrued liability is \$842.8 million. Because the Plan is an internal service fund of the Department, the Plan's assets have not been set aside; therefore, there is no actuarial value of assets. The Department's portion of the actuarial accrued liability at year-end was as follows:

Actuarial accrued liability (AAL)	\$602,620,999
Actuarial value of assets	
Unfunded actuarial accrued liability (UAAL)	\$ <u>602,620,999</u>
Funded ratio (actuarial value of plan assets/AAL)	0 %
Fiscal Year 2015 covered payroll	\$212,044,881
UAAL as a percentage of covered payroll	284 %

Actuarial valuations reflect a long-term perspective and involve estimates of the value of reported amounts and assumptions about the probability of events far into the future. These calculations are subject to continual revision as actual results are compared to past expectations and new estimates are made about the future. A Schedule of Funding Progress, presented as Required Supplementary Information, follows the Notes to the Financial Statements. As allowed by the GASB, this reporting requirement is being implemented prospectively, as data is not available for prior years. Over time, a Schedule of Funding Progress presents trend information about whether the actuarial value of plan assets is increasing or decreasing relative to the actuarial accrued liability for benefits. The actuarial calculations have been based on the substantive plan in place at the time of valuation and on the pattern of cost sharing between the employers and members at that point.

The actuarial methods and assumptions utilized in the valuation were as follows:

Actuarial cost method	projected unit credit
UAAL amortization method	level dollar amount
UAAL amortization period, closed/open	30 years, open
Investment return (discount) rate	4.5 %
Healthcare cost trend rate	8%, decreasing
	to 5% in 2017

# Note 9: Financing and Other Obligations

Changes in long-term obligations for the year ended June 30, 2015 were as follows:

Obligation	Beginning Balance	Additions	Reductions	Ending Balance	Due Within One Year
State road bonds	\$2,679,170,000	\$	\$169,550,000	\$2,509,620,000	\$168,470,000
Notes issued	22,923,199	3,618,567	19,311,932	7,229,834	6,585,335
Capital leases	92,683	18,362	50,927	60,118	38,697
Claims and judgments	2,892,945	5,223,332	1,405,217	6,711,060	5,243,560
Compensated absences	33,432,838	20,767,706	21,928,350	32,272,194	21,928,350
Pollution remediation	· · ·	2,980	2,980	, , , <u></u>	· · ·
	\$ <u>2,738,511,665</u>	\$ <u>29,630,947</u>	\$ <u>212,249,406</u>	\$ <u>2,555,893,206</u>	\$202,265,942
Amortization of financing act	tivity:				
Discount	,			\$ (18,534)	
Premium				199,322,027	
				\$ <u>2,755,196,699</u>	

Changes in long-term obligations for the year ended June 30, 2014 were as follows:

Obligation	Beginning Balance	Additions	Reductions	Ending Balance	Due Within One Year
State road bonds	\$2,918,000,000	\$900,990,000	\$1,139,820,000	\$2,679,170,000	\$169,550,000
Notes issued	26,404,304	13,240,156	16,721,261	22,923,199	15,693,366
Capital leases	2,268,795	(2,043,820)	132,292	92,683	48,257
Claims and judgments	4,420,473	2,176,595	3,704,123	2,892,945	2,809,746
Compensated absences	32,419,864	23,902,979	22,890,005	33,432,838	22,890,005
Pollution remediation	30,000	· · · ·	30,000	·	
	\$ <u>2,983,543,436</u>	\$ <u>938,265,910</u>	\$ <u>1,183,297,681</u>	\$ <u>2,738,511,665</u>	\$ <u>210,991,374</u>
Amortization of financing act	ivity:				
Discount	•			\$ (24,404)	
Premium				229,613,740	
				\$2,968,101,001	

Information related to claims and judgments and compensated absences can be found in the Summary of Significant Accounting Policies Note and the Risk Management Note.

Payments on State Road bonds are made from the Road Fund and the Road Bond Fund. Compensated absences are made by the governmental funds from which the related salaries are paid. All other long-term obligation payments are liquidated from the Road Fund.

House Bill 1742, signed by the Governor on May 30, 2000, authorized the Department to issue bonds of \$2.25 billion through 2006, with no more than \$500.0 million issued in any one year. Under Constitutional Amendment 3, approved by Missouri voters on November 2, 2004, the authority of the Commission to issue State Road bonds is not subject to statutory provisions.

# (A) State Road Bonds

# 1. Bonded Debt Detail:

	2015	2014
Series A 2005 State Road bonds, originally issued for \$278,660,000, to finance projects pursuant to the Smoother, Safer, Sooner road and bridge program, due in annual installments of \$23,835,000 to \$33,940,000 beginning May 1, 2006 through 2015; interest varying from 2.50 percent to 5.00 percent; secured by revenues collected under Article IV, Section 30(b) of the Missouri Constitution.	\$	\$ 33,940,000
Series B 2005 State Road bonds, originally issued for \$72,000,000, to finance projects pursuant to the Smoother, Safer, Sooner road and bridge program, demand bonds due in 2015; variable interest rate determined weekly, not to exceed 10 percent or the maximum rate permitted by law; secured by revenues collected under Article IV, Section 30(b) of the Missouri Constitution. See Variable Rate Demand Bonds subsection.		15,660,000
Series A 2006 State Road bonds, originally issued for \$296,670,000, to finance projects pursuant to the Smoother, Safer, Sooner road and bridge program; due in annual installments of \$10,000,000 to \$49,085,000; beginning in 2009 through 2021; interest varying from 3.75 percent to 5.00 percent; secured by revenues collected under Article IV, Section 30(b) of the Missouri Constitution.	22,520,000	42,520,000
Series 2006 Refunding State Road bonds, originally issued for \$394,870,000, to advance refund certain portions of Series A 2000 through 2003 State Road bonds; due in annual installments of \$13,110,000 to \$61,200,000 beginning February 1, 2013 through 2022; interest varying from 4.00 percent to 5.00 percent; secured by revenues collected under Article IV, Section 30(b) of the Missouri Constitution.	291,045,000	340,235,000
Series A 2007 State Road bonds, originally issued for \$526,800,000, to finance projects pursuant to the Smoother, Safer, Sooner road and bridge program due in annual installments of \$1,600,000 to \$69,765,000 beginning in 2009 through 2027; interest varying from 4.00 percent to 5.25 percent; secured by revenues collected under Article IV, Section 30(b) of the Missouri Constitution.	143,175,000	156,730,000
Series A 2008 Federal Reimbursement State Road bonds, originally issued for \$142,735,000, to finance federally-eligible projects, including the new I-64 project in St. Louis, due in annual installments of \$7,140,000 to \$12,870,000 beginning in 2011 through 2025; interest varying from 3.00 percent to 5.00 percent; secured by revenues collected from federal highway reimbursements.	104,805,000	112,860,000
Series A 2009 Federal Reimbursement State Road bonds, originally issued for \$195,625,000, to finance federally-eligible projects, including the Safe and Sound bridge program, due in annual installments of \$14,505,000 to \$21,870,000 beginning in 2011 through 2021; interest varying from 2.00 percent to 5.00 percent; secured by revenues collected from federal highway reimbursements.	117,365,000	134,190,000
Series B 2009 Federal Reimbursement State Road bonds, originally issued for \$404,375,000, to finance federally-eligible projects, including the Safe and Sound bridge program, due in annual installments of \$23,175,000 to \$43,250,000 beginning in 2022 through 2033; interest varying from 4.80 percent to 5.45 percent, exclusive of expected U.S. Treasury subsidy; secured by revenues collected from federal highway reimbursements.	404,375,000	404,375,000
Series C 2009 State Road bonds, originally issued for \$300,000,000, to finance projects pursuant to Amendment 3 due in annual installments of \$19,070,000 to \$28,015,000 beginning in 2017 through 2029; interest varying from 4.31 percent to 5.63 percent, exclusive of expected U.S. Treasury subsidy; secured by revenues collected under Article IV, Section 30(b) of the Missouri Constitution.	300,000,000	300,000,000

Series A 2010 Federal Reimbursement State Road bonds, originally issued for \$128,865,000, to finance federally-eligible projects, including the new Mississippi River Bridge in St. Louis and the Safe and Sound bridge program, due in annual installments of \$2,745,000 to \$13,610,000 beginning in 2011 through 2022; interest varying from 1.50 percent to 5.00 percent; secured by revenues collected from federal highway reimbursements.

Series B 2010 Federal Reimbursement State Road bonds, originally issued for \$56,135,000, to finance federally-eligible projects, including the new Mississippi River Bridge in St. Louis and the Safe and Sound bridge program, due in annual installments of \$11,290,000 to \$15,425,000 beginning in 2022 through 2025; interest varying from 4.72 percent to 5.02 percent, exclusive of expected U.S. Treasury subsidy; secured by revenues collected from federal highway reimbursements.

Series C 2010 Refunding State Road bonds, originally issued for \$130,390,000, to advance refund certain portions of Series A 2001 through 2003 State Road bonds; due in annual installments of \$1,205,000 to \$31,145,000 beginning February 1, 2013 through 2023; interest varying from 3.00 percent to 5.00 percent; secured by revenues collected under Article IV, Section 30(b) of the Missouri Constitution.

Series A 2014 First Lien Refunding State Road bonds, originally issued for \$589,015,000, to advance refund certain portions of Series A & B 2006 First Lien State Road bonds; due in annual installments of \$18,810,000 to \$104,510,000 beginning May 1, 2017 through 2026; interest varying from 2.00 percent to 5.00 percent; secured by revenues collected under Article IV, Section 30(b) of the Missouri Constitution.

Series B 2014 Second Lien Refunding State Road bonds, originally issued for \$311,975,000, to advance refund certain portions of Series 2007 Second Lien State Road bonds; due in annual installments of \$3,130,000 to \$68,350,000 beginning May 1, 2018 through 2025; interest varying from 3.00 percent to 5.00 percent; secured by revenues collected under Article IV, Section 30(b) of the Missouri Constitution.

\$ 77,460,000	\$ 88,580,000
56,135,000	56,135,000
91,750,000	92,955,000
589,015,000	589,015,000
311,975,000	 311,975,000

\$2,679,170,000

\$2,509,620,000

## 2. Tax Status of Bonds

Tax-Exempt issuances: The Series Refunding Series 2006 and 2010 bonds are Senior Bonds and would take priority in payment over other bonds. The Series A and B 2006 and Refunding Series A 2014 bonds are First Lien bonds. The Series A 2005 bonds were First Lien bonds. The Series A 2007 bonds and Refunding Series B 2014 are Second Lien bonds. The Series B 2005 bonds were Third Lien bonds. The Series A 2008, A 2009 and A 2010 bonds are liens on federal highway reimbursement revenues. As tax-exempt issuances, these bonds are subject to federal arbitrage regulations.

Taxable issuances: The Series B 2009 and B 2010 bonds are liens on federal highway reimbursement revenues. The Series C 2009 bonds are Third Lien bonds. These bonds are taxable Build America Bonds as established under the American Recovery and Reinvestment Act of 2009.

## 3. Variable Rate Demand Bonds

The Series B 2005 State Road bonds were issued as variable rate instruments with weekly rate changes and matured May 1, 2015. The remarketing agents determined the interest rate as the lowest rate that would permit the bonds to be sold at par. During the year, interest rates ranged from 0.02 percent to 0.08 percent. Accrued interest was paid on a monthly basis. These bonds were demand obligations and were subject to tender. If the tendered bonds could not have been remarketed, the remarketing agents had agreed to purchase the bonds and hold them for a maximum of 180 days. The remarketing agents received quarterly fees to provide the service. The fees were 7.5 basis points of amounts outstanding.

Under an irrevocable letter of credit issued by State Street Bank and Trust Company, the bank was obligated to pay the bond trustee the purchase price of bonds not remarketed. The original letter of credit expired July 21, 2012. The letter of credit was extended to match the final maturity of the bonds, May 1, 2015. No monies were drawn on the letter of credit. The Department paid quarterly fees of 17 basis points to the bank on the original letter of credit. Under the extended letter of credit, the quarterly fees were 60 basis points.

# 4. Bond Debt Maturity

Annual debt service requirements to maturity are indicated in the following schedule. The interest amounts for the demand obligation bonds reflect the year-end rate of 0.18 percent and are based upon the current debt service schedule. The interest payments for the Build America Bonds are shown excluding the expected receipt of interest subsidy payments from the U.S. Treasury.

Fiscal Year	Principal Due	Interest Due	Total Due
	-		
2016	\$ 168,470,000	\$124,630,321	\$ 293,100,321
2017	190,770,000	116,788,687	307,558,687
2018	200,185,000	107,954,523	308,139,523
2019	209,355,000	98,351,723	307,706,723
2020	218,270,000	88,317,734	306,587,734
2021-2025	980,165,000	287,129,109	1,267,294,109
2026-2030	417,055,000	86,967,874	504,022,874
2031-2034	125,350,000	_13,809,337	139,159,337
	\$ <u>2,509,620,000</u>	\$ <u>923,949,308</u>	\$ <u>3,433,569,308</u>

# 5. Defeased Debt - Fiscal Year 2014

In June 2014, the Commission issued \$901.0 million in State Road Bonds with interest rates ranging from 2.00 percent to 5.00 percent to advance refund \$977.8 million of outstanding State Road Bonds. The net proceeds of \$1,082.2 million were deposited into an irrevocable trust with an escrow agent to purchase State and Local Government Securities (SLGS) and U.S. Treasury Notes to provide for future debt service payments of portions of the Series A 2006, B 2006, and 2007 bonds. As a result, those portions of the bonds are considered defeased, and the liability for those bonds has been removed from the Department's government-wide statements of net position. The reacquisition price (\$1,086.7 million) exceeded the net carrying amount of the old debt (\$1,001.1 million) by \$85.6 million. This advanced refunding was undertaken to reduce total debt service payments by \$122.7 million and resulted in an economic gain (present value savings) of \$105.6 million. The amounts of outstanding bonds considered defeased at June 30, 2015 and 2014 are as follows:

Bond Series	Principal Defeased
2006 A	\$149,150,000
2006 B	503,330,000
2007	325,290,000
Total	\$ <u>977,770,000</u>

# (B) Notes Issued

# 1. Notes Issued Detail:

	2015	2014
City of Kansas City; to make improvements at Route 150 and Botts Road; principal due August 1, 2012 and August 1, 2013; no interest will accrue.	\$	\$ 2,684,000
Kansas City Tax Increment Financing Commission; to construct interchange improvements at I-29 and Tiffany Springs Parkway; principal due August 15, 2014; no interest will accrue.		4,088,705
City of O'Fallon; to accelerate a portion of the Route 364 (Page Avenue Extension) project, which consists of constructing a south outer road; principal due July 1, 2015; no interest will accrue.	6,585,335	6,585,335
City of Poplar Bluff; to improve intersections at Route 67, Business Route 67, and Oak Grove Road; principal due August 1, 2014; no interest will accrue.		3,647,331
County of St. Charles; to provide a location, needs and cost study of a river crossing on Highway 40 between St. Louis County and St. Charles County; principal due July 1, 2020; no interest will accrue.	644,499	644,498
County of St. Charles; to make improvements to I-70 at Mid Rivers Mall Drive interchange and Route 370; principal due August 1, 2014; no interest will accrue.		3,334,405
Highway 71/291 Transportation Development District; to make improvements to the Route 291 and Route 71 interchange in the City of Harrisonville; principal due August 15, 2014; no interest will accrue.		<u>1,938,925</u>
	\$ <u>7,229,834</u>	\$ <u>22,923,199</u>

# 2. Notes Issued Debt Maturity

Annual debt service requirements to maturity for all notes issued are indicated in the following schedule. In addition to the notes described in Notes Issued Detailed, the Commission is responsible for loan interest payments to make improvements to Highway 36, due in annual installments beginning in fiscal year 2011 through 2020, at an interest rate of 3.99 percent. The U.S. Highway 36 – Interstate 72 Corridor Transportation Development District is responsible for principal payments.

Fiscal Year	Principal Due	Interest Due	Total Due
2016	\$6,585,335	\$ 627,680	\$7,213,015
2017	· · · · · · ·	506,783	506,783
2018		382,894	382,894
2019		259,403	259,403
2020		155,065	155,065
2021-2025	644,499		644,499
	\$7,229,834	\$ <u>1,931,825</u>	\$9,161,659

# (C) Capital Lease Obligations

The Department is committed under several capital leases to finance the acquisition of various vehicles and equipment, as well as a building. Lease-purchase agreements for equipment, vehicles and the building grant a security interest in the related capital assets. The assets acquired through these capital leases are included in capital assets as follows:

	2015	2014
Equipment	\$176,431	\$158,069
Less: accumulated depreciation	<u>118,239</u>	64,125
Capital leased assets, net	\$ <u>58,192</u>	\$ <u>93,944</u>

The following schedule presents the future minimum lease payments under the capital leases and the present value of the future minimum lease payments as of June 30, 2015:

2016	39,470
2017	12,034
2018	7,722
2019	1,925
2020	<u>163</u>
Total minimum lease payments	61,314
Less: amount representing interest	<u>1,196</u>
Present value of minimum lease payments	\$ <u>60.118</u>

# (D) Pollution Remediation Obligations

MoDOT is involved in remediation activities in two instances related to buildings and grounds caused by contamination and a fuel leak. The potential for additional pollution remediation exists; however, any future remediation obligations are not yet estimable.

# Note 10: Tax Revenues

Tax revenues for the fiscal years 2015 and 2014 were as follows:

	State Highways and Transportation Department Fund	State Road Fund	State Road Bond Fund	Nonmajor Funds	Total 2015
Fuel taxes	\$492,700,999	\$ 128,680	\$	\$ 246,646	\$493,076,325
Sales and use taxes	<u>1,624,896</u>	<u>159,900,440</u>	164,274,352	9,620,024	335,419,712
Total tax revenue	\$ <u>494,325,895</u>	\$ <u>160,029,120</u>	\$164,274,352	\$ <u>9,866,670</u>	\$828,496,037
	State Highways and Transportation Department Fund	State Road Fund	State Road Bond Fund	Nonmajor Funds	Total 2014
Fuel taxes	\$489,629,923	\$ 128,032	\$	\$ 225,963	\$489,983,918
Sales and use taxes	<u>2,320,388</u>	<u>147,776,270</u>	151,612,341	10,052,031	311,761,030
Total tax revenue	\$ <u>491,950,311</u>	\$ <u>147,904,302</u>	\$151,612,341	\$10,277,994	\$801,744,948

Taxes are remitted by the Missouri Department of Revenue to the Department subsequent to collection. The Department receives the following taxes:

- Fuel taxes are paid on the sale of gasoline, aviation fuel used in propelling aircraft with reciprocating engines and diesel fuel. The taxes are authorized by Sections 142.010 142.350, 155.080 and 155.090, and 142.362 142.621, RSMo. The tax rate on gasoline and diesel fuels is \$0.17 per gallon. The State receives 75.0 percent of the first \$0.11 and 70.0 percent of the next \$0.06. The remaining tax is distributed to cities and counties. In addition, the Department receives the entire tax on aviation fuel of \$0.09 per gallon.
- Sales and use taxes are paid on the purchase of any new or used motor vehicle or trailer, on vehicles purchased out of state and titled in Missouri and on the sale of a vehicle between individuals within Missouri. The taxes are authorized by Sections 144.070 and 144.440, RSMo. The general sales tax rate is 3.0 percent and Proposition C tax (Section 144.701, RSMo.) is 1.0 percent, for a total of 4.0 percent. The Department receives 75.0 percent of the motor vehicle sales voter-approved Constitutional Amendment 3 tax. The remainder is distributed to cities, counties and school districts. In fiscal year 2013, the State received 100 percent of the 3.0 percent general use tax and 75.0 percent of the Proposition C use tax. The other 25.0 percent of the Proposition C use tax is distributed to cities and counties. During the 2013 legislative session, the legislature passed changes to Sections 144.020 and 144.440, RSMo., that changed all state use tax to a state sales tax. The State no longer collects use tax on motor vehicle transactions, but motor vehicle transactions are subject to sales tax. In addition, the Department receives sales and use tax on jet fuel, limited to a maximum of \$10.0 million annually.

# **Note 11: Interfund Transactions**

State statute (226.200, RSMo.) requires the transfer of unspent monies in the Highway Fund to the State Road Fund on a monthly basis. Transfers for the years ended June 30, 2015 and 2014 were as follows:

	20	15	2014		
	Transfers In	Transfers Out	Transfers In	Transfers Out	
State Highways and					
Transportation Department Fund	\$	\$446,410,007	\$	\$454,584,060	
State Road Fund	459,967,612	34,898	476,745,383		
State Road Bond Fund	34,898				
Nonmajor Funds		<u> 13,557,605</u>		22,161,323	
Total transfers	\$ <u>460,002,510</u>	\$ <u>460,002,510</u>	\$ <u>476,745,383</u>	\$ <u>476,745,383</u>	

The due to/from amounts in the Road Fund and non-major funds represent interfund services provided and used. Amounts receivable/payable as of June 30, 2015 and 2014 were as follows:

	20	)15	2	2014	
	<u>Receivable</u>	<u>Payable</u>	Receivable	Payable	
State Road Fund	\$242,020	\$	\$7,844,525	\$	
Nonmajor Funds Total due to/from	\$ <u>242,020</u>	<u>242,020</u> \$ <u>242,020</u>	\$ <u>7,844,525</u>	7,844,525 \$ <u>7,844,525</u>	

# **Note 12: Commitments and Contingencies**

# (A) Unemployment Benefits

The Department is subject to the Missouri Employment Security Law. Department employees who qualify are entitled to benefit payments during periods of unemployment. The Department is required to reimburse the Division of Employment Security for benefit payments made to its former employees. The Department has identified no practical method of estimating the amount of future benefit payments that may be made to former employees for wage credits earned prior to June 30, 2015 and 2014. Consequently, this potential obligation is not included in the accompanying basic financial statements. Total reimbursements made by the Department were \$206,258 and \$391,025 for fiscal years 2015 and 2014, respectively.

# (B) Construction Commitments

Construction awards outstanding for both state and federal participating projects at June 30, 2015 and 2014 amounted to approximately \$590,272,914 and \$635,008,222, respectively. The federal portion of this total was \$491,575,358 and \$473,023,196, or approximately 83.28 percent and 74.49 percent, for 2015 and 2014, respectively.

# (C) Operating Leases

The Department is committed under operating leases for buildings, as well as various office and maintenance equipment. Lease expenditures for the years ended June 30, 2015 and 2014 amounted to \$1,986,136 and \$2,251,075, respectively. Future minimum lease payments for these leases are as follows:

	<u>2015</u>	<u>2014</u>
Year ending:	·	<u></u>
2015	\$	\$355,904
2016	221,570	8,619
2017	55,044	2,155
2018	14,319	744
2019	744	744
2020	744	744
	\$ <u>292,421</u>	\$ <u>368,166</u>

# (D) Federal Funding

The Department receives federal grants that are subject to review and audit by federal grantor agencies. This could result in requests for reimbursement by the grantor agency for any expenditures disallowed under grant terms. The Department believes such disallowances, if any, would be immaterial.

# Note 13: Accounting Pronouncements and Restatements

MoDOT implemented GASB Statement 68, Accounting and Financial Reporting for Pensions, in fiscal year 2015. This statement establishes new financial reporting and disclosure requirements of the Department as an employer participating in a cost-sharing, multiple-employer, defined benefit pension plan. Under the new requirements, in addition to expanded note disclosure, the Department's financial statements reflect the accrual of unfunded actuarially-determined obligations. In addition, MoDOT implemented GASB Statement 71, Pension Transition for Contributions Made Subsequent to the Measurement Date, in fiscal year 2015. This statement establishes accounting requirements related to certain pension contributions, effective with the implemention of GASB 68. The effect of the implementation on the comparative statements is as follows:

Government-wide financial statements:	July 1, 2014
Net Position, beginning of year, as previously reported Restatement of net position, net pension liability Net Position, beginning of year, as restated	\$27,418,401,976 (1,093,944,847) \$26,324,457,129
Restatement consists of:	
Net pension liability is reported as a noncurrent liability, July 1, 2014 Contributions made subsequent to the beginning net pension liability's measurement date of June 30, 2013 are reported as deferred outflows of	\$ 1,210,908,096
resources	(116,963,249)
	\$ <u>1,093,944,847</u>



This page intentionally left blank

Budgetary Comparison Schedules – State Highways and Transportation Department Fund Year Ended June 30, 2015 With Summarized Financial Information for 2014

	Budgete	ed Amounts		Final	s Between Budget Actual
	Original	Final	Actual	2015	2014
Budgetary fund balance, beginning of year	\$ 8,727,667	\$ 8,727,667	\$ 8,727,667	\$	\$
Resources (inflows)					
Fuel taxes	480,444,000	480,444,000	494,520,033	14,076,033	(32,533,601)
License, fees and permits	186,197,000	186,197,000	191,889,108	5,692,108	249,114
Vehicle sales and use taxes			1,647,752	1,647,752	(48,329,318)
Interest	253,000	253,000	240,315	(12,685)	(538,799)
Intergovernmental/cost reimbursements/miscellaneous Amount available for	4,992,000	4,992,000	6,247,852	1,255,852	1,635,376
appropriation	680,613,667	680,613,667	703,272,727	22,659,060	(79,517,228)
Charges to appropriations (outflows) Appropriations spent by other	000 447 000	004 004 740	050 400 750	40.045.000	4.057.455
state agencies	<u>260,447,368</u>	<u>264,024,749</u>	<u>250,108,753</u>	<u>13,915,996</u>	<u>4,857,155</u>
Total charges to appropriations	260,447,368	264,024,749	250,108,753	13,915,996	4,857,155
Transfers to State Road Fund	420,166,299	416,588,918	(446,410,007)	(29,821,089)	73,415,940
Budgetary fund balance, end of year	\$	\$	\$ <u>6,753,967</u>	\$ <u>6,753,967</u>	\$ <u>(1,244,133</u> )

Variances Between

# **Required Supplementary Information**

Budgetary Comparison Schedules – State Road Fund Year Ended June 30, 2015 With Summarized Financial Information for 2014

	<b>Budgeted Amounts</b>			Final Budget and Actual		
	Original	Final	Actual	2015	2014	
Budgetary fund balance,						
beginning of year	\$ 939,721,199	\$ 939,721,199	\$ 939,721,199	\$	\$	
Resources (inflows)	φ 939,721,199	φ 939,721,199	φ 939,721,199	φ	φ	
Fuel taxes	153,000	153,000	128,680	(24,320)	(27,967)	
				` ' '		
License, fees and permits	86,557,000	86,557,000	102,217,604	15,660,604	13,216,989	
Vehicle sales and use taxes	147,991,000	147,991,000	158,598,938	10,607,938	25,042,808	
Interest	5,968,000	5,968,000	5,169,427	(798,573)	(12,644,784)	
Intergovernmental/cost	400 044 000	400 044 000	75.040.070	(57.007.000)	(40.400.044)	
reimbursements/miscellaneous	132,914,000	132,914,000	75,616,672	(57,297,328)	(13,108,611)	
Federal government	831,409,000	832,009,000	760,238,525	(71,770,475)	(93,908,527)	
American Recovery and						
Reinvestment Act					<u>(433,781</u> )	
Amount available for						
appropriation	<u>2,144,713,199</u>	<u>2,145,313,199</u>	<u>2,041,691,045</u>	(103,622,154)	<u>(81,863,873</u> )	
Charges to appropriations (outflows) Administration						
Personal service	17,764,450	17,764,450	17,053,497	710,953	388,856	
Fringe benefits	29,266,768	28,272,791	27,109,684	1,163,107	627,135	
Expense and equipment	7,137,160	7,092,708	6,554,461	538,247	731,348	
Maintenance	.,,	.,,.	-,,	,	,	
Personal service	135,365,933	133,885,933	131,385,179	2,500,754	1,290,182	
Fringe benefits	120,480,388	121,474,365	114,157,255	7,317,110	4,982,161	
Expense and equipment	200,591,642	192,575,667	189,542,583	3,033,084	1,814,669	
Construction	200,001,042	102,010,001	100,042,000	0,000,004	1,014,000	
Personal service	61,469,471	63,730,707	61,375,435	2,355,272	2,241,124	
Fringe benefits	50,085,255	51,995,834	48,576,399	3,419,435	2,828,619	
Expense and equipment	12,222,242	20,406,541	19,169,196	1,237,345	938,596	
Contracts	1,056,882,485	1,182,723,212	899,513,532	283,209,680	52,013,487	
Right of way purchase	20,000,000	20,000,000	13,270,177	6,729,823	4,751,127	
Fleet, facilities and	20,000,000	20,000,000	13,270,177	0,723,023	4,731,127	
information systems						
Personal service	10,836,630	10,830,796	10,488,483	342,313	228,386	
	8,913,999	8,913,999	8,395,142	542,313 518,857	370,715	
Fringe benefits		60,010,554				
Expense and equipment	56,536,957	60,010,554	48,233,995	11,776,559	9,870,320	
Multimodal operations	400 500	440.050	450.400	(0.500)	(00.504)	
Personal service	460,589	446,653	456,192	(9,539)	(20,581)	
Fringe benefits	426,958	426,958	325,864	101,094	23,051	
Expense and equipment	24,852	24,852	473,286	(448,434)	(95,518)	
Program	176,000	176,000	175,997	3	700	
Bond principal and interest payments	138,321,024	129,000,000	128,951,107	48,893	789	
Total charges to appropriations	1,926,962,803	2,049,752,020	1,725,209,638	324,542,382	82,984,466	
Transfers from Highway Fund	448,466,299	444,888,918	446,410,007	1,521,089	(73,415,940)	
Transfers from Highway Safety Fund	30,000,000	30,000,000	21,166,817	<u>(8,833,183</u> )	<u>(13,055,336</u> )	
Budgetary fund balance, end of year	\$ <u>696,216,695</u>	\$ <u>570,450,097</u>	\$ <u>784,058,231</u>	\$ <u>213,608,134</u>	\$ <u>(55,350,683</u> )	

Budget Basis to GAAP Reconciliations and Disclosure Years Ended June 30, 2015 and 2014

The following are reconciliations of the differences between the State's budgetary basis and accounting principles generally accepted in the United States of America (GAAP) basis for 2015:

	State Highways and Transportation Department Fund	State Road Fund
Fund balance, budgetary basis	\$ 6,753,967	\$784,058,231
Receivables	99,993,917	106,874,228
Due from other funds		242,020
Inventories		37,574,480
Payables	(9,760,163)	(98,090,348)
Deposits		(1,332,705)
Unearned revenue		(9,750,252)
Deferred revenues	(2,359,952)	(26,073,470)
Change in fair value of investments	5,623	660,683
Fund balance, GAAP basis	\$ 94,633,392	\$ <u>794,162,867</u>

The following are reconciliations of the differences between the State's budgetary basis and accounting principles GAAP basis for 2014:

	State Highways and Transportation <u>Department Fund</u>	State Road Fund
Fund balance, budgetary basis	\$ 8,727,667	\$ 939,721,199
Receivables	107,252,627	125,129,539
Due from other funds		7,844,525
Inventories		29,135,029
Payables	(8,469,943)	(114,844,455)
Deposits		(758,573)
Unearned revenue		(10,624,707)
Deferred revenues	(2,074,523)	(22,212,790)
Change in fair value of investments	(12,267)	(1,312,365)
Fund balance, GAAP basis	\$105.423.561	\$ 952.077.402

# **Budgetary Principles and Presentation**

The budgetary comparison schedules are presented on the State's budgetary basis of accounting. Under this basis, revenues are recognized when cash is received. Expenditures are recognized for cash disbursements made during the fiscal year and for cash adjustments made in the lapse period, as defined by the Office of Administration.

All governmental funds reported by MoDOT have legally adopted annual budgets. The legal authority for approval of the Department's budget and amendments for the State Highways and Transportation Department Fund rests with the State Legislature. The Commission approves the State Road Fund budget and amendments. The fund level is the legal level of control for the State Road Fund. However, at any time, the Commission may approve the Department to spend more or less than the State Legislature or the fund level of the State Road Fund, which will drive the Department's budget to be higher or lower than the other legal limits.

The Department develops its budget through processes involving the districts and the central office divisions. Upon Commission approval, the legislative budget request is sent to the Office of Administration on October 1 and is forwarded to the Governor's Office. The Governor develops a recommendation regarding the budget and forwards both the budget request and the recommendation to the Legislature. The Legislature generally acts on budget matters between January and May. The Governor has veto authority and generally acts on those matters in June. Upon Commission approval in June, the Department then internally distributes available funds based on input and feedback from the districts and the central office divisions.

Schedule of Proportionate Share of Net Pension Liability (NPL)\*

Actuarial Valuation Date	MoDOT's Proportion of NPL	MoDOT's Share of NPL	MoDOT's Covered Payroll	MoDOT's NPL as a Percentage of Covered Payroll	Plan Fiduciary Net Position as a Percentage of Total Pension <u>Liability</u>
6/30/2014	63.79 %	\$1,079,844,816	\$213,845,536	504.96 %	53.63 %

<sup>\*</sup>This schedule will ulitimately present ten years of data when available.

# **Required Supplementary Information**

Schedule of Pension Contributions

· · · · · · · · · · · · · · · · · · ·	centage of red Payroll
2015 \$124,597,572 \$124,597,572 \$ \$212,044,881	58.76 %
2014 116,000,251 116,000,251 213,845,536	54.24
2013 107,190,383 107,190,383 210,507,429	50.92
2012 102,014,954 102,014,954 224,455,344	45.45
2011 99,109,317 99,109,317 251,164,672	39.46
2010 83,667,034 83,667,034 266,455,521	31.40
2009 82,112,149 82,112,149 267,292,152	30.72
2008 81,450,011 81,450,011 262,657,307	31.01
2007 80,949,952 80,949,952 260,289,235	31.10
2006 75,755,230 75,755,230 248,459,265	30.49

There were no changes to benefit terms in the plan or to assumptions in valuations for the plan year ended June 30, 2014.

Schedule of Funding Progress for Other Post-Employment Benefits\*

Actuarial Valuation <u>Date</u>	Actuarial Value of <u>Assets</u>	Actuarial Accrued Liability (AAL)	Unfunded AAL (UAAL)	Funded Ratio	Covered Payroll	UAAL as a Percentage of Covered Payroll
7/1/2013		\$602,620,999	\$602,620,999	0 %	\$213,845,536	282 %
7/1/2011		783,896,843	783,896,843	0	224,455,344	349
7/1/2009		798,601,629	798,601,629	0	266,455,521	300
7/1/2007		686,992,459	686,992,459	0	262,657,307	262

<sup>\*</sup>This schedule will ulitimately present ten years of data when available.

Actuarial valuations are performed biennially. The Department is the majority employer participating in the MoDOT and MSHP Medical and Life Insurance Plan. The Insurance Plan's total actuarial accrued liability is \$842.8 million.

Because the Insurance Plan is an internal service fund of the Department, the net assets have not been set aside; therefore, there is no actuarial value of assets. This results in a calculated funded ratio of zero percent. The Insurance Plan is financed on a payas-you-go basis. The Plan's funding is not based on covered payroll; the required information is displayed for information purposes. Refer to the Medical and Life Insurance Plan and Other Post-Employee Benefits disclosures in the Notes to the Financial Statements for further information on the Insurance Plan.

# Combining Financial Statements Nonmajor Governmental Funds

# **Combining Balance Sheets**

Nonmajor Governmental Funds – Special Revenue June 30, 2015

With Summarized Financial Information for 2014

	Multimodal Federal Fund	State Transportation Fund	Aviation Trust Fund	State Transportation Assistance <u>Revolving Fund</u>	MCS Federal Fund
Assets	•			<b>.</b>	
Cash and cash equivalents	\$1,542,438	\$3,270,047	\$11,299,977	\$2,631,556	\$ 118,419
State taxes and fees receivable		391,066	5,987		
Federal government receivable	4,598,079				91,460
Miscellaneous receivables, net	1,127,449		13,712	16,061	
Loans receivable				<u>1,361,372</u>	
Total assets	\$ <u>7,267,966</u>	\$ <u>3,661,113</u>	\$ <u>11,319,676</u>	\$ <u>4,008,989</u>	\$ <u>209,879</u>
Liabilities, Deferred Inflows of Resources and Fund Balances					
Liabilities					
Accounts payable	\$6,019,987	\$ 9,612	\$ 281,853	\$	\$ 89,483
Accrued payroll	21,135	9,459	32,519		
Unearned revenue	260,438	· 			
Due to other funds	9,874	4,166	16,337		
Total liabilities	6,311,434	23,237	330,709		89,483
Deferred Inflows of Resources					
Deferred revenues	186,588				
Total deferred inflows of resources	186,588				
Fund Balances					
Unassigned					
Restricted – highways and transportation	769,944	3,637,876	10,988,967	4,008,989	120,396
Total fund balances	769,944	3,637,876	10,988,967	4,008,989	120,396
Total liabilities, deferred inflows of	\$7,267,966	\$3,661,113	\$11,319,676	\$4,008,989	\$ 209,879
resources and fund balances	7 <u>. 1=0. 1000</u>	Ψ <u>σισσ.ισ</u>	+ ··· · · · · · · · · · · · · · · · · ·	Ψ <u>,σσσ,σσσ</u>	7 <u>=00,010</u>

Grade				To	tal
Crossing Safety Fund	Railroad Expense Fund	Highway Safety Fund	Motorcycle Safety Fund	2015	2014
\$3,878,017 90,784  57,031  \$4,025,832	\$976,830  500  \$ <u>977,330</u>	\$ 208,328  2,310,083   \$ 2,518,411	\$204,619    \$204,619	\$24,130,231 487,837 6,999,622 1,214,753 _1,361,372 \$34,193,815	\$25,638,948 463,681 15,725,239 3,335,614 1,700,879 \$46,864,361
\$ 446,505    446,505	\$ 5,404 29,976  15,907 _51,287	\$2,018,161 16,220  195,736 2,230,117	\$   	\$ 8,871,005 109,309 260,438 242,020 9,482,772	\$13,017,776 93,472 583,769 <u>7,844,525</u> 21,539,542
57,031 57,031				243,619 243,619	2,031,057 2,031,057
3,522,296 3,522,296 \$4,025,832	926,043 926,043 \$ <u>977,330</u>	288,294 288,294 \$2,518,411	204,619 204,619 \$204,619	24,467,424 24,467,424 \$34,193,815	(1,575,780) <u>24,869,542</u> <u>23,293,762</u> \$ <u>46,864,361</u>

# **Combining Statements of Revenues, Expenditures and Changes in Fund Balances**

Nonmajor Governmental Funds – Special Revenue Year Ended June 30, 2015 With Summarized Financial Information for 2014

	Multimodal Federal Fund	State Transportation Fund	Aviation Trust Fund	State Transportation Assistance Revolving Fund	MCS Federal Fund
Revenues					
Fuel taxes	\$	\$	\$ 246,646	\$	\$
Sales and use taxes		4,379,975	5,240,049		
Licenses, fees and permits				740	
Intergovernmental/cost					
reimbursements/miscellaneous	2,384,899				841
Investment earnings			71,684	63,270	
American Recovery and Reinvestment Act	1,948,548				
State government	15,009,755				
Federal government	54,532,773				<u>1,170,115</u>
Total revenues	73,875,975	<u>4,379,975</u>	5,558,379	<u>64,010</u>	<u>1,170,956</u>
Expenditures					
Current					
Maintenance					1,170,956
Multimodal operations	71,315,690	3,195,719	6,718,607	817	
Capital outlay	214,561				
Total expenditures	71,530,251	3,195,719	6,718,607	817	1,170,956
Excess of revenues over (under)					
expenditures	2,345,724	<u>1,184,256</u>	(1,160,228)	<u>63,193</u>	
Other Financing Sources (Uses)					
Capital asset sales					
Transfers out					
Total other financing sources (uses)		<u></u>			
Net Changes in Fund Balances	2,345,724	1,184,256	(1,160,228)	63,193	
Fund Balances, beginning of year	(1,575,780)	2,453,620	12,149,195	3,945,796	120,396
Fund Balances, end of year	\$ <u>769,944</u>	\$ <u>3,637,876</u>	\$ <u>10,988,967</u>	\$ <u>4,008,989</u>	\$ <u>120,396</u>

Grade				To	otal
Crossing Safety Fund	Railroad Expense Fund	Highway Safety Fund	Motorcycle Safety Fund	2015	2014
\$	\$	\$	\$	\$ 246,646 9,620,024	\$ 225,963 10,052,031
1,314,990	1,027,745		327,524	2,670,999	2,428,698
36	65	3,118		2,388,959	722,832
				134,954	215,631
				1,948,548	10,734,899
		28,475,492		15,009,755 84,178,380	14,346,615 86,191,381
1,315,026	1,027,810	28,478,610	327,524	116,198,265	124,918,050
2,925,716  2,925,716	773,293  773,293	14,921,019   14,921,019	230,620   230,620	16,322,595 84,929,842 214,561 101,466,998	14,172,464 88,569,370 84,830 102,826,664
(1,610,690)	254,517	13,557,591	96,904	14,731,267	22,091,386
		(13,557,605) (13,557,605)		(13,557,605) (13,557,605)	44,480 (22,161,323) (22,116,843)
(1,610,690)	254,517	(14)	96,904	1,173,662	(25,457)
<u>5,132,986</u>	671,526	288,308	<u>107,715</u>	23,293,762	23,319,219
\$ <u>3,522,296</u>	\$ <u>926,043</u>	\$ <u>288,294</u>	\$ <u>204,619</u>	\$ <u>24,467,424</u>	\$ <u>23,293,762</u>



This page intentionally left blank

# Combining Financial Statements Proprietary Funds

Combining Statements of Net Position
Proprietary Funds – Internal Service
June 30, 2015 With Summarized Financial Information for 2014

	MoDOT & MSHP	MHTC	T	otal
	Medical and Life Insurance Plan	Self Insurance Plan	2015	2014
Assets				
Current assets				
Cash and cash equivalents	\$ 8,461,020	\$ 3,341,716	\$ 11,802,736	\$ 28,216,593
Investments	316,336	1,710,672	2,027,008	3,303,283
Restricted investments	100,000		100,000	300,000
Miscellaneous receivables	<u>2,213,952</u>	<u>274,457</u>	<u>2,488,409</u>	2,257,082
Total current assets	<u>11,091,308</u>	5,326,845	<u>16,418,153</u>	34,076,958
Noncurrent assets				
Investments	32,931,741	89,001,461	121,933,202	108,417,861
Restricted investments		200,000	200,000	
Total noncurrent assets	32,931,741	89,201,461	122,133,202	108,417,861
Total assets	44,023,049	94,528,306	<u>138,551,355</u>	142,494,819
Liabilities				
Current liabilities				
Accounts payable	1,701,497	32,567	1,734,064	5,359,430
Unearned revenue	7,611,718		7,611,718	7,476,903
Pending self insurance claims		18,365,000	18,365,000	17,541,000
Incurred but not reported claims	<u>11,000,000</u>	4,680,000	15,680,000	14,982,000
Total current liabilities	20,313,215	23,077,567	43,390,782	45,359,333
Noncurrent liabilities				
Pending self insurance claims		48,778,816	48,778,816	47,216,461
Incurred but not reported claims		12,429,000	12,429,000	13,410,000
Total noncurrent liabilities		61,207,816	61,207,816	60,626,461
Total liabilities	20,313,215	84,285,383	104,598,598	105,985,794
Net Position				
Restricted net position	100,000	200,000	300,000	300,000
Unrestricted net position	23,609,834	10,042,923	33,652,757	36,209,025
Total net position	\$ <u>23,709,834</u>	\$ <u>10,242,923</u>	\$ <u>33,952,757</u>	\$ 36,509,025

# **Combining Statements of Revenues, Expenses and Changes in Net Position**

Proprietary Funds – Internal Service Year Ended June 30, 2015 With Summarized Financial Information for 2014

	MoDOT & MSHP	MHTC	To	otal
	Medical and Life Insurance Plan	Self Insurance Plan	2015	2014
Operating Revenues	mourance r lan	<u> </u>		
Self insurance premiums				
Highway workers' compensation	\$	\$ 7,200,000	\$ 7,200,000	\$ 6,900,000
Highway patrol workers' compensation	·	2,750,000	2,750,000	3,000,000
Highway fleet vehicle liability		1,400,000	1,400,000	1,400,000
Highway general liability		12,500,000	12,500,000	11,410,000
Medical insurance premiums			, ,	, ,
State	74,048,522		74,048,522	73,050,798
Member	39,870,440		39,870,440	38,169,311
Other	6,350,111	<u>166,702</u>	6,516,813	5,346,829
Total operating revenues	120,269,073	24,016,702	144,285,775	139,276,938
Operating Expenses				
Self insurance programs				
Highway workers' compensation		6,116,125	6,116,125	4,871,116
Highway patrol workers' compensation		2,310,090	2,310,090	1,723,458
Highway fleet vehicle liability		953,547	953,547	2,458,877
Highway general liability		10,980,555	10,980,555	9,786,534
Other		1,015,227	1,015,227	567,422
Medical and life insurance program				
Insurance premiums	6,854,614		6,854,614	6,609,549
Medical benefits	90,260,350		90,260,350	83,413,544
Prescription drug benefits	23,751,514		23,751,514	21,495,343
Professional fees	934,397		934,397	1,062,677
Administrative services	<u>5,631,672</u>		<u>5,631,672</u>	<u>5,881,532</u>
Total operating expenses	127,432,547	21,375,544	<u>148,808,091</u>	<u>137,870,052</u>
Operating income (loss)	(7,163,474)	2,641,158	(4,522,316)	1,406,886
Nonoperating Revenues				
Net appreciation and investment income	588,342	1,377,706	1,966,048	2,150,363
Total nonoperating revenues	588,342	1,377,706	1,966,048	2,150,363
<b>3</b>				
Changes in Net Position	(6,575,132)	4,018,864	(2,556,268)	3,557,249
Net Position, beginning of year	30,284,966	6,224,059	36,509,025	32,951,776
Net Position, end of year	\$ <u>23,709,834</u>	\$ <u>10,242,923</u>	\$ <u>33,952,757</u>	\$ <u>36,509,025</u>

## **Combining Statements of Cash Flows**

Proprietary Funds – Internal Service Year Ended June 30, 2015 With Summarized Financial Information for 2014

	MoDOT & MSHP	MHTC	Tot	Total	
	Medical and Life Insurance Plan	Self Insurance Plan	2015	2014	
Cash Flows From Operating Activities					
Receipts from interfund services provided	\$ 120,139,867	\$ 23,966,691	\$144,106,558	\$139,093,764	
Payments for interfund services used	(119,731,664)	(19,256,962)	(138,988,626)	(132,502,164)	
Payments to suppliers	<u>(10,214,834</u> )	<u>(991,827</u> )	(11,206,661)	<u>(5,188,589</u> )	
Net cash provided by (used in) operating			<b></b>		
activities	<u>(9,806,631</u> )	3,717,902	(6,088,729)	1,403,011	
Cash Flows From Investing Activities					
Proceeds from sale and maturities of investments	10,900,957	37,372,149	48,273,106	47,400,889	
Purchases of investments	(8,629,484)	(52,092,621)	(60,722,105)	(41,526,394)	
Interest received	683,979	1,559,226	2,243,205	2,442,834	
Investment fees	(35,952)	(83,382)	(119,334)	(133,221)	
Net cash provided by (used in) investing activities	2,919,500	(13,244,628)	(10,325,128)	8,184,108	
investing activities	2,515,500	(13,244,020)	(10,020,120)	0,104,100	
Net increase (decrease) in cash and cash					
equivalents	(6,887,131)	(9,526,726)	(16,413,857)	9,587,119	
Cash and Cash Equivalents, beginning of year	15,348,151	12,868,442	28,216,593	18,629,474	
Cash and Cash Equivalents, end of year	\$ <u>8,461,020</u>	\$ <u>3,341,716</u>	\$ <u>11,802,736</u>	\$ <u>28,216,593</u>	
Reconciliation of Operating Income (Loss) to Net Cash Provided by (Used in) Operating Activities Operating income (loss) Adjustments to reconcile operating income (loss) to net cash provided by (used in) operating activities	\$ (7,163,474)	\$ 2,641,158	\$ (4,522,316)	\$ 1,406,886	
Receivables	(129,206)	(50,011)	(179,217)	(183,175)	
Accounts and claims payable	(2,648,766)	1,126,755	(1,522,011)	110,541	
Unearned revenue	134,815		134,815	68,759	
Net cash provided by (used in) operating activities	\$ (9.806.631)	\$_3,717,902	\$ (6,088,729)	\$ <u>1.403.011</u>	
<del>-</del>					
Noncash Items Impacting Recorded Assets Increase (decrease) in fair value of investments	\$ <u>(68,183</u> )	\$ <u>(141,750</u> )	\$ <u>(209,933)</u>	\$ <u>(194,544</u> )	

# Combining Financial Statements Fiduciary Funds



This page intentionally left blank

## **Combining Statements of Assets and Liabilities**

Fiduciary Funds – Agency June 30, 2015 With Summarized Financial Information for 2014

			<u> </u>	
	Local Fund	MCS Agency Fund	2015	2014
Assets				
Restricted cash and cash equivalents	\$54,355,809	\$10,764,063	\$65,119,872	\$43,670,322
Restricted investments				21,444,033
Other		1,674	1,674	50,346
Total assets	\$ <u>54,355,809</u>	\$ <u>10,765,737</u>	\$ <u>65,121,546</u>	\$ <u>65,164,701</u>
Liabilities				
Due to other governments	\$	\$10,765,737	\$10,765,737	\$ 4,697,641
Advances from other governments	<u>54,355,809</u>	<u></u>	<u>54,355,809</u>	60,467,060
Total liabilities	\$ <u>54,355,809</u>	\$ <u>10,765,737</u>	\$ <u>65,121,546</u>	\$ <u>65,164,701</u>

## **Combining Statements of Changes in Assets and Liabilities**

Fiduciary Funds – Agency Years ended June 30, 2015 and 2014

	2015			
	Beginning			Ending
	<u>Balance</u>	Additions	<u>Deductions</u>	<u>Balance</u>
<u>Local Fund</u>				
Assets	<b>#20.074.000</b>	Ф OF OOC O4O	Ф <b>7</b> 0 004 <b>7</b> 40	ФЕ4 ОБЕ 000
Restricted cash and cash equivalents Restricted investments	\$38,974,282 21,444,033	\$ 95,286,240 44,501,261	\$ 79,904,713 65,945,294	\$54,355,809
Other	21,444,033 48,745	44,501,201	48,745	
Total assets	\$ <u>60,467,060</u>	\$ <u>139,787,501</u>	\$ <u>145,898,752</u>	\$ <u>54,355,809</u>
Liabilities				
Advances from other governments	\$ <u>60,467,060</u>	\$ <u>29,163,613</u>	\$ <u>35,274,864</u>	\$ <u>54,355,809</u>
Total liabilities	\$ <u>60,467,080</u>	\$ <u>29,163,613</u>	\$ <u>35,274,864</u>	\$ <u>54,355,809</u>
MCS Agency Fund				
Assets	<b>A</b>		<b>****</b>	<b>*</b> • • • • • • • • • • • • • • • • • • •
Restricted cash and cash equivalents Other	\$ 4,696,041	\$206,683,043	\$200,615,021	\$10,764,063
Total assets	1,600 \$ <u>4,697,641</u>	23,439 \$ <u>206,706,482</u>	23,365 \$200,638,386	1,674 \$ <u>10,765,737</u>
Liabilities				
Due to other governments	\$ <u>4,697,641</u>	\$ <u>206,706,482</u>	\$ <u>200,638,386</u>	\$ <u>10,765,737</u>
Total liabilities	\$ <u>4,697,641</u>	\$ <u>206,706,482</u>	\$ <u>200,638,386</u>	\$ <u>10,765,737</u>
Totals				
Assets				
Restricted cash and cash equivalents	\$43,670,323	\$301,969,283	\$280,519,734	\$65,119,872
Restricted investments	21,444,033	44,501,261	65,945,294	
Other	50,345	23,439	72,110	1,674
Total assets	\$ <u>65,164,701</u>	\$ <u>346,493,983</u>	\$ <u>346,537,138</u>	\$ <u>65,121,546</u>
Liabilities	A 4 007 0 11	<b>#</b>	<b>#</b>	<b>0.40.705.70</b>
Due to other governments	\$ 4,697,641	\$206,706,482	\$200,638,386	\$10,765,737
Advances from other governments  Total liabilities	<u>60,467,060</u> \$ <u>65,164,701</u>	<u>29,163,613</u> \$ <u>235,870,095</u>	<u>35,274,864</u> \$ <u>235,913,250</u>	<u>54,355,809</u> \$ <u>65,121,546</u>
i otai ilabilities	φ <u>υυ, 104,701</u>	ψ <u>233,070,093</u>	φ <u>∠აა,σ1ა,∠აυ</u>	φ <u>υυ, 121,040</u>

2014					
Beginning Balance	Additions	<u>Deductions</u>	Ending <u>Balance</u>		
\$28,321,391	\$ 89,895,968	\$ 79,243,078	\$38,974,281		
58,136,872	27,765,332	64,458,171	21,444,033		
177,767	542,036	671,057	<u>48,746</u>		
\$86,636,030	\$ <u>118,203,336</u>	\$ <u>144,372,306</u>	\$ <u>60,467,060</u>		
\$ <u>86,636,030</u>	\$ <u>24,766,738</u>	\$ 50,935,707	\$ <u>60,467,060</u>		
\$ <u>86,636,030</u>	\$ <u>24,766,738</u>	\$ 50,935,707	\$ <u>60,467,060</u>		
\$ 5,240,750 349 \$ 5,241,099 \$ 5,241,099	\$203,754,358 6,480 \$203,760,838	\$204,299,067 5,229 \$204,304,296	\$ 4,696,041 1,600 \$ 4,697,641		
\$ <u>5,241,099</u>	\$ <u>203,760,838</u>	\$ <u>204,304,296</u>	\$ <u>4,697,641</u>		
\$33,562,142	\$ <u>293,650,325</u>	\$ <u>283,542,144</u>	\$43,670,323		
58,136,871	27,765,333	64,458,171	21,444,033		
178,115	548,517	676,287	50,345		
\$91,877,128	\$ <u>321,964,175</u>	\$348,676,602	\$ <u>65,164,701</u>		
\$ 5,241,099	\$203,760,838	\$204,304,296	\$ 4,697,641		
86,636,029	<u>24,766,738</u>	50,935,707	60,467,060		
\$91,877,128	\$ <u>228,527,576</u>	\$255,240,003	\$65,164,701		



This page intentionally left blank

# Budgetary Comparison Schedules and Reconciliations Debt Service and Nonmajor Governmental Funds

Debt Service - State Road Bond Fund

Year Ended June 30, 2015

With Summarized Financial Information for 2014

	Final Budgeted		Final	s Between Budget Actual
	Amounts	Actual	2015	2014
Budgetary fund balance, beginning of year Resources (inflows)	\$ 36,721,033	\$ 36,721,033	\$	\$
Vehicle sales and use tax Interest	150,004,000 273,000	162,857,873 461,837	12,853,873 188.837	39,137,308 (523,564)
Amount available for appropriation	186,998,033	200,040,743	13,042,710	38,613,744
Charges to appropriations (outflows				
Bond principal and interest payments	<u>162,081,996</u>	<u>159,058,163</u>	3,023,833	88,982
Total charges to appropriations	<u>162,081,996</u>	<u>159,058,163</u>	3,023,833	<u>88,982</u>
Budgetary fund balance, end of year	\$ <u>24,916,037</u>	\$ <u>40,982,580</u>	\$ <u>16,066,543</u>	\$ <u>38,702,726</u>

The following reconciliation is the difference between the state's budgetary basis and accounting principles generally accepted in the United States of America (GAAP) basis:

Reconciliation to GAAP	Actual 
Budgetary fund balance, end of year Receivables Payables	\$40,982,580 14,842,750 (1,000)
Change in fair value of investments	34,113
GAAP basis fund balance, end of year	\$ <u>55,858,443</u>

Tion Financial Section

Nonmajor Governmental – Multimodal Federal Fund Year Ended June 30, 2015 With Summarized Financial Information for 2014

	Final Budgeted		Final I	s Between Budget Actual
	Amounts	Actual	2015	2014
Budgetary fund balance, beginning of year Resources (inflows)	\$ 1,651,161	\$ 1,651,161	\$	\$
State government Intergovernmental/cost	17,028,305	13,938,305	(3,090,000)	(92,325)
reimbursement/miscellaneous		2,278,610	2,278,610	982,189
American Recovery and Reinvestment Act	14,000,000	1,311,184	(12,688,816)	(17,730,480)
Federal government	52,566,531	<u>55,375,103</u>	2,808,572	(9,333,578)
Amount available for appropriation	85,245,997	74,554,363	(10,691,634)	(26,174,194)
Charges to appropriations (outflows)  Multimodal operations				
Personal service	243,214	300,957	(57,743)	(4,597)
Fringe benefits	203,594	219,409	(15,815)	(852)
Expense and equipment	140,000	103,061	36,939	220,931
Program	90,491,278	72,388,498	18,102,780	26,447,000
Total charges to appropriations	91,078,086	73,011,925	18,066,161	26,662,482
Budgetary fund balance, end of year	\$ <u>(5,832,089</u> )	\$ <u>1,542,438</u>	\$ <u>7,374,527</u>	\$ <u>488,288</u>

The following reconciliation is the difference between the state's budgetary basis and accounting principles generally accepted in the United States of America (GAAP) basis:

Reconciliation to GAAP	Actual <u>2015</u>
Budgetary fund balance, end of year	\$ 1,542,438
Receivables	4,904,682
Due from other funds	820,846
Payables	(6,041,122)
Unearned revenues	(260,438)
Deferred revenues	(186,588)
Due to other funds	<u>(9,874</u> )
GAAP basis fund balance, end of year	\$ <u>769,944</u>

Nonmajor Governmental - State Transportation Fund Year Ended June 30, 2015 With Summarized Financial Information for 2014

	Final Budgeted			s Between Budget Actual
	Amounts	Actual	2015	2014
Budgetary fund balance, beginning of year Resources (inflows)	\$2,110,874	\$2,110,874	\$	\$
Sales and use taxes	3,940,864	4,344,331	403,467	<u>1,116,131</u>
Amount available for appropriation	6,051,738	6,455,205	403,467	1,116,131
Charges to appropriations (outflows)				
Multimodal operations				
Personal service	125,829	137,039	(11,210)	8,772
Fringe benefits	102,706	101,552	`1,154 <sup>′</sup>	8,032
Expense and equipment	23,479	30,645	(7,166)	11,568
Program	2,985,353	2,915,922	69,431	67,439
Total charges to appropriations	3,237,367	3,185,158	52,209	95,811
Budgetary fund balance, end of year	\$2,814,371	\$3,270,047	\$ <u>455,676</u>	\$1,211,942

The following reconciliation is the difference between the state's budgetary basis and accounting principles generally accepted in the United States of America (GAAP) basis:

Reconciliation to GAAP	Actual 
Budgetary fund balance, end of year Receivables	\$3,270,047 391,066
Payables Due to other funds	(23,237)
GAAP basis fund balance, end of year	\$ <u>3,637,876</u>

Nonmajor Governmental - Aviation Trust Fund Year Ended June 30, 2015 With Summarized Financial Information for 2014

	Final Budgeted		Variances Between Final Budget and Actual		
	Amounts	<u>Actual</u>	2015	2014	
Budgetary fund balance, beginning of year Resources (inflows	\$13,166,319	\$13,166,319	\$	\$	
Fuel taxes	270,696	247,362	(23,334)	(78,495)	
Sales and use taxes	5,141,623	5,747,310	605,687	1,087,260	
Interest	16,466	58,806	42,340	(3,482)	
Intergovernmental/cost reimbursements/miscellaneous Amount available for appropriation	18,595,104	 19,219,797	624,693	3,998 1,009,281	
Charges to appropriations (outflows)  Multimodal operations					
Personal service	463,360	444,475	18,885	24,014	
Fringe benefits	365,537	352,698	12,839	27,367	
Expense and equipment	138,932	150,127	(11,195)	19,559	
Program	8,350,000	6,454,752	1,895,248	9,377,975	
Total charges to appropriations	9,317,829	7,402,052	1,915,777	9,448,915	
Budgetary fund balance, end of year	\$ <u>9,277,275</u>	\$ <u>11,817,745</u>	\$ <u>2,540,470</u>	\$ <u>10,458,196</u>	

The following reconciliation is the difference between the state's budgetary basis and accounting principles generally accepted in the United States of America (GAAP) basis:

Reconciliation to GAAP	Actual <u>2015</u>
Budgetary fund balance, end of year	\$11,817,745
Receivables	19,699
Payables	(821,634)
Due to other funds	(16,337)
Change in fair value of investments	(10,506)
GAAP basis fund balance, end of year	\$ <u>10,988,967</u>

Nonmajor Governmental – State Transportation Assistance Revolving Fund Year Ended June 30, 2015

With Summarized Financial Information for 2014

	Final Budgeted			Final E	s Between Budget Actual
	Amounts	Actual	2015	2014	
Budgetary fund balance, beginning of year Resources (inflows)	\$2,230,976	\$2,230,976	\$	\$	
Interest		63,601	63,601	73,993	
License fees, and permits Intergovernmental/cost		740	740	·	
reimbursements/miscellaneous	391,682	339,503	(52,179)	(53,520)	
Amount available for appropriation	2,622,658	<u>2,634,820</u>	12,162	20,473	
Charges to appropriations (outflows)  Multimodal operations					
Expense and equipment	817	817			
Program				<u>550,000</u>	
Total charges to appropriations	<u>817</u>	<u>817</u>	<del></del>	<u>550,000</u>	
Budgetary fund balance, end of year	\$ <u>2,621,841</u>	\$ <u>2,634,003</u>	\$ <u>12,162</u>	\$ <u>570,473</u>	

The following reconciliation is the difference between the state's budgetary basis and accounting principles generally accepted in the United States of America (GAAP) basis:

Reconciliation to GAAP	Actual <u>2015</u>
Budgetary fund balance, end of year Receivables Change in fair value of investments	\$2,634,003 1,377,433 (2,447)
GAAP basis fund balance, end of year	\$ <u>4,008,989</u>

Nonmajor Governmental – MCS Federal Fund Year Ended June 30, 2015 With Summarized Financial Information for 2014

	Final Budgeted <u>Amounts</u>		Variances Between Final Budget and Actual	
		<u>Actual</u>	2015	2014
Budgetary fund balance, beginning of year Resources (inflows Intergovernmental/cost	\$ 120,396	\$ 120,396	\$	\$
reimbursements/miscellaneous		841	841	4,597
Federal government	1,999,725	<u>1,364,589</u>	<u>(635,136</u> )	<u>(521,993</u> )
Amount available for appropriation	<u>2,120,121</u>	<u>1,485,826</u>	<u>(634,295</u> )	<u>(517,396</u> )
Charges to appropriations (outflows) Maintenance				
Program	1,999,725	<u>1,367,407</u>	632,318	521,896
Total charges to appropriations	1,999,725	1,367,407	632,318	521,896
Budgetary fund balance, end of year	\$ <u>120,396</u>	\$ <u>118,419</u>	\$ <u>(1,977</u> )	\$ <u>4,500</u>

The following reconciliation is the difference between the state's budgetary basis and accounting principles generally accepted in the United States of America (GAAP) basis:

Reconciliation to GAAP	Actual 
Budgetary fund balance, end of year Receivables	\$118,419 91.460
Payables	<u>(89,483</u> )
GAAP basis fund balance, end of year	\$ <u>120,396</u>

Nonmajor Governmental – Grade Crossing Safety Fund Year Ended June 30, 2015 With Summarized Financial Information for 2014

	Final Budgeted		Variances Final E and A	Budget
	Amounts	Actual	2015	2014
Budgetary fund balance, beginning of year Resources (inflows	\$5,310,422	\$5,310,422	\$	\$
License, fees and permits Intergovernmental/cost	1,331,857	1,325,763	(6,094)	18,146
reimbursements/miscellaneous  Amount available for appropriation	6,642,279	3,999 6,640,184	3,999 (2,095)	48,199 66,345
Charges to appropriations (outflows)  Multimodal operations				
Expense and equipment Program	12,625 4,000,000	12,624 2,749,543	1 1,250,457	9,107 1,787,207
Total charges to appropriations	4,012,625	2,762,167	1,250,458	1,796,314
Transfers to Railroad Expense Fund				
Budgetary fund balance, end of year	\$ <u>2,629,654</u>	\$ <u>3,878,017</u>	\$ <u>1,248,363</u>	\$ <u>1,862,659</u>

The following reconciliation is the difference between the state's budgetary basis and accounting principles generally accepted in the United States of America (GAAP) basis:

Reconciliation to GAAP	Actual 
Budgetary fund balance, end of year Receivables Payables Deferred revenues	\$3,878,017 147,815 (446,505) 
GAAP basis fund balance, end of year	\$ <u>3,522,296</u>

Nonmajor Governmental – Railroad Expense Fund Year Ended June 30, 2015 With Summarized Financial Information for 2014

	Final Budgeted		Variances Between Final Budget and Actual	
	Amounts	Actual	2015	2014
Budgetary fund balance, beginning of year Resources (inflows)	\$ 706,049	\$ 706,049	\$	\$
License, fees and permits Intergovernmental/cost	802,559	1,027,245	224,686	(37,237)
reimbursements/miscellaneous		65	<u>65</u>	
Amount available for appropriation	<u>1,508,608</u>	<u>1,733,359</u>	<u>224,751</u>	<u>(37,237</u> )
Charges to appropriations (outflows)  Multimodal operations				
Personal service	429,723	331,227	98,496	5,169
Fringe benefits	356,401	257,702	98,699	45,174
Expense and equipment	<u> 157,726</u>	167,600	(9,874)	<u>31,551</u>
Total charges to appropriations	943,850	756,529	187,321	81,894
Budgetary fund balance, end of year	\$ <u>564,758</u>	\$ <u>976,830</u>	\$412,072	\$ <u>44,657</u>

The following reconciliation is the difference between the state's budgetary basis and accounting principles generally accepted in the United States of America (GAAP) basis:

Reconciliation to GAAP	Actual 
Budgetary fund balance, end of year Receivables Payables Due to other funds	\$976,830 500 (35,380) <u>(15,907)</u>
GAAP basis fund balance, end of year	\$ <u>926,043</u>

Nonmajor Governmental – Highway Safety Fund Year Ended June 30, 2015 With Summarized Financial Information for 2014

	Final Budgeted		Final I	s Between Budget Actual
	Amounts	Actual	2015	2014
Budgetary fund balance, beginning of year Resources (inflows) Intergovernmental/cost	\$ 264,496	\$ 264,496	\$	\$
reimbursements/miscellaneous		3,118	3,118	8,090
Federal government	<u>19,566,091</u>	34,986,689	15,420,598	<u>15,376,328</u>
Amount available for appropriation	19,830,587	35,254,303	15,423,716	15,384,418
Charges to appropriations (outflows)  Maintenance				
Personal service	283,494	248,479	35,015	23,167
Fringe benefits	251,084	190,550	60,534	39,215
Expense and equipment	54,393	54,317	76	
Program	18,977,120	13,385,812	5,591,308	1,232,404
Total charges to appropriations	<u>19,566,091</u>	<u>13,879,158</u>	5,686,933	1,294,786
Transfers to Road Fund	(30,000,000)	(21,166,817)	8,833,183	13,055,336
Budgetary fund balance, end of year	\$ <u>(29,735,504</u> )	\$ <u>208,328</u>	\$ <u>18,569,966</u>	\$ <u>(27,144,968</u> )

The following reconciliation is the difference between the state's budgetary basis and accounting principles generally accepted in the United States of America (GAAP) basis:

Reconciliation to GAAP	Actual 
Budgetary fund balance, end of year Receivables Payables Due to other funds	\$ 208,328 2,310,083 (2,034,381) (195,736)
GAAP basis fund balance, end of year	\$ <u>288,294</u>

Nonmajor Governmental – Motorcycle Safety Fund Year Ended June 30, 2015 With Summarized Financial Information for 2014

	Final Budgeted		Variances Final B and A	Budget
	Amounts	Actual	2015	2014
Budgetary fund balance, beginning of year Resources (inflows)	\$107,715	\$107,715	\$	\$
License, fees and permits  Amount available for appropriation	428,600 536,315	327,524 435,239	(101,076) (101,076)	<u>(71,117)</u> <u>(71,117</u> )
Charges to appropriations (outflows) Maintenance				
Expense and equipment Program Total charges to appropriations	3,600 <u>425,000</u> <u>428,600</u>	3,600 <u>227,020</u> <u>230,620</u>	197,980 197,980	1,367 <u>106,859</u> <u>108,226</u>
Budgetary fund balance, end of year	\$ <u>107,715</u>	\$ <u>204,619</u>	\$ <u>96,904</u>	\$ <u>37,109</u>

The following reconciliation is the difference between the state's budgetary basis and accounting principles generally accepted in the United States of America (GAAP) basis:

Reconciliation to GAAP	Actual 
Budgetary fund balance, end of year	\$ <u>204,619</u>
GAAP basis fund balance, end of year	\$ <u>204,619</u>



This page intentionally left blank



This page intentionally left blank

## **Index and Overview Statistical Section**

<u>Financial Trends</u>	<u>Page</u>
These schedules are intended to assist in understanding and assessing the Department's	
financial performance over time.	
Net Position – Government-wide	121
Changes in Net Position – Government-wide	122
Changes in Fund Balances – Governmental Funds	124
Fund Balances – Governmental Funds	126
Expenditures of Federal Awards	127
Revenue Capacity	
These schedules are intended to assist in understanding and assessing the factors affecting	
Missouri's fuel tax, the Department's largest source of income.	
Revenue Base – State Motor Fuel Taxes	128
Revenue Rates – State Motor Fuel Taxes	129
Principal Revenue Suppliers – State Motor Fuel Taxes	130
Debt Capacity	
These schedules are intended to assist in understanding and assessing the Department's	
current burden and the Department's ability to issue additional debt in the future.	
Ratios of Outstanding Debt	132
Pledged Revenue Coverage Related to Revenue Bonds	134
Demographic and Economic Information	
These schedules are intended to assist in understanding the environment in which the	
Department's financial activities take place.	
Population, Personal Income and Unemployment Rate	136
Employment Sectors	137
Licensed Drivers with Population Data	138
Vehicle Registrations with Fuel Tax Receipts	139
Operating Information	
These schedules are intended to provide information about the Department's services	
and infrastructure.	
Demand and Level of Service Indicators	140
Capital Asset Indicators	144
Employee Full-Time Equivalents (FTE)	146

#### Sources:

Unless otherwise stated, information in the following tables is derived from the Missouri Department of Transportation (MoDOT) annual financial reports for the years shown.

#### Note:

The objective of this statistical section is to provide users with historical perspective by presenting information for multiple years. Schedules originate with the year that the Department began tracking the information, the tracking process or data collection system changed, or it became administratively feasible to report retroactively.



This page intentionally left blank

## Financial Trends Net Position – Government-wide

Years Ended June 30

(Amounts in Thousands)

	Net Investment			
<u>Year</u>	in Capital Assets	Restricted	<u>Unrestricted</u>	Total
2015	\$27,075,170	\$ 300	\$ (475,196)	\$26,600,274
2014	26,636,056	782,346		27,418,402
2013	26,077,114	875,904		26,953,018
2012	25,383,369	1,027,111		26,410,480
2011	24,603,720	1,390,363		25,994,083
2010	24,396,695	985,705		25,382,400
2009	24,461,090	678,643		25,139,733
2008	23,945,040	1,061,821		25,006,861
2007	24,016,417	788,665		24,805,082
2006	24,341,909	401,282		24,743,191

#### Notes:

Amounts for 2009 include the restatement of beginning balances due the to implementation of GASB 51, Accounting and Financial Reporting for Intangible Assets.

Amounts for fiscal year 2012, 2013 and 2014 were restated due to the implementation of GASB 65, *Items Previously Reported as Assets and Liabilities*, and to correct errors related to infrastructure in progress, infrastructure and infrastructure depreciation.

Amounts for 2015 include restatement of beginning balances due to the implementation of GASB 68, *Accounting and Financial Reporting for Pensions*.

# Financial Trends Changes in Net Position – Government-wide

Years Ended June 30

(Amounts in Thousands)

	2015	2014	2013	2012
Transportation Program Expenses				
Administration	\$ 24,672	\$ 32,791	\$ 32,244	\$ 30,040
Fleet, facilities and information systems	29,865	32,790	34,905	37,268
Maintenance	329,098	420,000	398,274	389,803
Construction	274,933	194,552	222,767	321,048
Multimodal operations	84,259	89,148	89,184	68,282
Interest	112,690	129,873	136,493	140,710
Other state agencies	226,370	208,610	199,660	214,696
Self insurance	21,376	19,407	15,336	13,894
Medical and life insurance	106,453	97,483	94,695	97,137
Pension obligations	91,858			
Other post-employment benefit obligations	50,179	50,586	75,152	75,896
Depreciation	457,406	442,734	413,382	323,238
Total transportation program expenses	<u>1,809,159</u>	<u>1,717,974</u>	<u>1,712,092</u>	<u>1,712,012</u>
Transportation Program Revenues				
Charges for services				
Licenses, fees and permits	290,319	290,153	283,022	284,677
Member insurance premiums	39,870	38,169	37,328	35,636
Other	<u>55,454</u>	<u>85,389</u>	108,043	<u>131,371</u>
Total charges for services	385,643	413,711	428,393	451,684
Federal government				
American Recovery and Reinvestment Act	14,628	28,765	49,912	99,266
Operating	82,521	87,531	87,689	73,930
Capital	763,952	839,912	892,031	860,754
Total federal government	<u>861,101</u>	956,208	1,029,632	1,033,950
Total transportation program revenues	<u>1,246,744</u>	<u>1,369,919</u>	<u>1,458,025</u>	<u>1,485,634</u>
Net expense of transportation program	<u>(562,415</u> )	(348,055)	(254,067)	(226,379)
General Revenues				
Fuel taxes	493,076	489,984	486,529	496,608
Sales and use taxes	335,420	311,761	304,163	291,279
Unrestricted investment earnings	10,569	13,755	(1,157)	13,309
State appropriations	15,010	14,347	11,630	11,130
Donated assets				
Gain (loss) on sale of capital assets	<u>(15,843</u> )	<u>(16,408</u> )	<u>(4,560</u> )	(3,223)
Total general revenues	838,232	<u>813,439</u>	<u>796,605</u>	809,103
Changes in Net Position	\$ <u>275,817</u>	\$ <u>465,384</u>	\$ <u>542,538</u>	\$ <u>582,725</u>

#### Notes:

Government-wide financial statements are prepared on a full accrual basis and include transactions related to capital assets and long-term obligations. These statements also include the effects of eliminating off-setting revenues and expenses related to the Department's internal service funds.

Amounts for fiscal year 2012, 2013 and 2014 were restated due to the implementation of GASB 65, *Items Previously Reported as Assets and Liabilities*, and to correct errors related to infrastructure in progress, infrastructure and infrastructure depreciation.

2011	2010	2009	2008	2007	2006
\$ 33,168	\$ 33,648	\$ 34,834	\$ 33,645	\$ 38,887	\$ 30,838
44,866	55,543	54,464	56,721	54,400	53,222
412,469	433,729	424,327	406,374	378,902	362,163
318,551	268,009	257,943	240,821	273,086	165,494
64,873	110,151	85,999	74,128	71,268	60,530
147,720	138,106	106,538	102,344	75,228	53,543
198,814	177,646	174,587	178,319	169,906	146,969
29,222	31,967	19,210	32,103	7,854	27,387
94,472	90,644	89,774	87,710	102,642	92,952
79,025	83,132	65,804	69,731		
<u>747,674</u>	<u>876,501</u>	<u>751,246</u>	<u>746,456</u>	<u>849,957</u>	<u>829,556</u>
<u>2,170,854</u>	<u>2,299,076</u>	<u>2,064,726</u>	<u>2,028,352</u>	<u>2,022,130</u>	<u>1,822,654</u>
274,673	284,337	290,399	291,843	259,086	299,892
32,591	30,868	29,047	26,534	25,369	26,216
150,871	108,214	160,013	86,719	67,816	46,165
458,135	423,419	479,459	405,096	352,271	372,273
248,894	298,421	28,279			
57,953	84,212	76,569	62,179	78,588	61,630
1,228,181	974,391	833,839	907,956	797,196	<u>768,173</u>
1,535,028	1,357,024	938,687	970,135	875,784	829,803
1,993,163	1,780,443	1,418,146	1,375,231	1,228,055	1,202,076
(477.004)	(540,000)	(0.40, 500)	(050,404)	(704.075)	(000 570)
<u>(177,691</u> )	<u>(518,633</u> )	<u>(646,580</u> )	<u>(653,121</u> )	<u>(794,075</u> )	<u>(620,578</u> )
499,416	503,488	499,506	514,908	517,648	522,896
269,336	250,432	233,810	272,039	275,259	182,465
13,950	12,123	27,607	51,581	49,301	24,450
11,132	12,111	16,634	13,257	12,283	11,453
				441	4
<u>(4,460</u> )	<u>(16,854</u> )	(1,928)	<u>3,115</u>	1,034	1,436
789,374	<u>761,300</u>	<u>775,629</u>	<u>854,900</u>	<u>855,966</u>	<u>742,704</u>
\$ <u>611,683</u>	\$ <u>242,667</u>	\$ <u>129,049</u>	\$ <u>201,779</u>	\$ <u>61,891</u>	\$ <u>122,126</u>

# Financial Trends Changes in Fund Balances – Governmental Funds

Years Ended June 30

(Amounts in Thousands)

_	2015	2014	2013	2012
Revenues	Ф 400.0 <del>7</del> 0	Ф. 400 004	Ф. 400 F00	Ф. 400.000
Fuel taxes	\$ 493,076	\$ 489,984	\$ 486,529	\$ 496,608
Sales and use taxes	335,420	311,761	304,163	291,279
Licenses, fees and permits	290,319	290,158	283,022	284,614
Intergovernmental/cost reimbursements/miscellaneous	51,017	84,753	138,732	138,629
Investment earnings	8,655	11,679	(1,149)	11,011
American Recovery and Reinvestment Act	14,758	28,635	49,912	99,265
State government	15,010	14,346	11,630	11,131
Federal government	<u>841,855</u>	926,170	985,071	928,718
Total revenues	2,050,110	<u>2,157,486</u>	<u>2,257,910</u>	<u>2,261,255</u>
Expenditures				
Administration	50,713	48,547	46,936	46,636
Fleet, facilities and information systems	38,980	35,904	38,058	41,133
Maintenance	434,328	450,577	454,740	440,357
Construction	328,246	216,563	241,931	354,259
Multimodal operations	85,363	89,332	89,404	68,481
Capital outlay	713,787	849,897	956,489	1,112,769
Debt service - principal	188,913	178,903	165,332	143,582
Debt service - interest	128,536	148,936	150,721	155,534
Other state agencies	<u>251,408</u>	233,470	226,683	240,086
Total expenditures	2,220,274	<u>2,252,129</u>	<u>2,370,294</u>	<u>2,602,837</u>
Excess of revenues over (under) expenditures	(170,164)	(94,643)	(112,384)	(341,582)
Other Financing Sources (Uses)				
Notes issued	3,619	13,240	9,493	9,097
Bonds issued				
Refunding bonds issued		900,990		
Refunding bonds escrow payment		(1,082,245)		
Bond interest rate swap				
Premium on bonds		185,693		
Discount on bonds				
Capital leases issued	18	(2,044)	116	12
Refinancing capital leases issued				
Capital lease termination payment				
Capital asset sales	4,790	7,488	13,301	10,591
Transfers in	460,003	476,745	511,732	496,854
Transfers out	(460,003)	<u>(476,745</u> )	<u>(511,732</u> )	<u>(496,854</u> )
Total other financing sources (uses)	8,427	23,122	22,910	<u>19,700</u>
Net Changes in Fund Balances	\$ <u>(161,737</u> )	\$ <u>(71,521</u> )	\$ <u>(89,474</u> )	\$ <u>(321,882)</u>
Debt service as a percentage of noncapital	24.0			20.51
expenditures	21 %	23 %	22 %	20 %
Debt service as a percentage of total revenues	15 %	15 %	14 %	13 %

#### Notes:

Governmental fund financial statements are prepared on a modified accrual basis to report changes in net current financial resources. These statements differ from cash-based budget reports primarily because revenues are recognized if they are collected within 60 days of the end of the fiscal year and expenditures are recorded when the related liability is incurred, except that certain long-term obligations are recognized to the extent they have matured.

Some amounts have been recategorized for comparability and implementation of GASB 54, Fund Balance Reporting and Governmental Fund Type Definitions in fiscal year 2011.

2011	2010	2009	2008	2007	2006
\$ 499,416	\$ 503,488	\$ 499,506	\$ 514,908	\$ 517,648	\$ 522,896
269,336	251,343	234,599	270,339	275,259	182,465
274,709	284,909	290,925	290,709	259,086	299,892
131,809	128,160	139,105	80,668	89,997	53,652
11,548	8,957	23,417	46,890	44,388	22,256
248,834	298,333	28,279	,	,	·
11,132	12,111	16,634	13,257	12,283	11,453
<u>1,283,838</u>	<u>1,059,348</u>	909,634	970,135	<u>877,795</u>	<u>827,791</u>
<u>2,730,622</u>	<u>2,546,649</u>	<u>2,142,099</u>	<u>2,186,906</u>	<u>2,076,456</u>	<u>1,920,405</u>
48,833	49,247	49,224	46,822	45,797	42,843
49,110	59,586	56,986	58,933	58,759	68,753
450,103	471,740	466,143	433,653	436,796	411,847
338,482	293,021	273,099	264,693	300,579	190,713
65,112	110,412	86,202	74,303	71,485	60,676
1,249,787	1,405,741	1,307,318	1,143,496	1,248,304	1,252,825
166,854	102,261	103,123	88,097	105,630	73,919
162,911	146,006	115,468	109,730	89,997	57,776
223,667	201,472	197,248	199,237	189,409	169,726
2,754,859	2,839,486	2,654,811	2,418,964	2,546,756	2,329,078
(24,237)	(292,837)	(512,712)	(232,058)	(470,300)	(408,673)
10,095	10,910	1,856	4,539	406	1,787
	1,085,000	142,735	526,800	800,000	350,660
130,390				394,870	
(150,477)				(432,408)	
			(11,118)		
20,972	30,631	2,835	27,808	73,180	21,336
			(170)		
4,869	3,284	581	763	1,355	2,646
			22,985		
			(22,559)		
9,358	7,252	6,830	8,705	8,679	6,669
515,181	536,864	527,110	574,864	523,744	570,592
<u>(515,181</u> )	<u>(536,864</u> )	<u>(527,110</u> )	<u>(574,864</u> )	<u>(523,744</u> )	<u>(570,592</u> )
<u>25,207</u>	<u>1,137,077</u>	<u>154,837</u>	<u>557,753</u>	<u>846,082</u>	<u>383,098</u>
\$ <u>970</u>	\$ <u>844,240</u>	\$ <u>(357,875</u> )	\$ <u>325,695</u>	\$ <u>375,782</u>	\$ <u>(25,575</u> )
22 %	17 %	16 %	16 %	15 %	12 %
12 %	10 %	10 %	9 %	9 %	7 %

# Financial Trends Fund Balances – Governmental Funds

Years Ended June 30 (Amounts in Thousands)

<u>Year</u>	Nonspendable - Inventories	Restricted - Highways and <u>Transportation</u>	<u>Unassigned</u>	Total
2015	\$37,574	\$ 931,548	\$	\$ 969,122
2014	29,135	1,103,299	(1,576)	1,130,858
2013	34,841	1,167,773	(234)	1,202,380
2012	45,790	1,248,963	(2,899)	1,291,854
2011	46,731	1,567,005		1,613,736
2010	43,711	1,569,055		1,612,766
2009	47,693	1,210,523	(489,690)	768,526
2008	42,443	1,083,957	`	1,126,400
2007	40,366	760,339		800,705
2006	37,673	388,576	(1,326)	424,923

#### Notes:

Amounts were reclassified in fiscal year 2011 due to implementation of GASB 54, Fund Balance Reporting and Governmental Fund Type Definitions.

# **Financial Trends Expenditures of Federal Awards**

Years Ended June 30

(Amounts in Thousands)

	Roads				
<u>Year</u>	and Bridges	<u>Multimodal</u>	Motor Carriers	Highway Safety	Total
2014	\$ 843,571	\$65,095	\$3,374	\$31,199	\$ 943,239
2013	912,736	61,776	3,225	40,381	1,018,118
2012	940,436	44,769	2,838	24,523	1,012,566
2011	1,459,615	43,409	1,576	18,517	1,523,117
2010	1,244,642	69,158	1,701	21,925	1,337,426
2009	858,715	52,741	1,207	25,377	938,040
2008	909,643	46,440	1,410	17,208	974,701
2007	800,933	47,658	1,327	34,637	884,555
2006	764,803	45,148	1,434	28,596	839,981
2005	764,091	34,203	2,733	20,057	821,084

#### Source:

MoDOT Schedule of Expenditures of Federal Awards prepared for inclusion in the State Auditor's single audit report for the state of Missouri

#### Notes:

Expenditures include State Emergency Management Agency amounts.

Fiscal year 2015 data is not yet available.

# Revenue Capacity Revenue Base - State Motor Fuel Taxes

Years Ended June 30 (Amounts in Thousands)

			Distribution		
<u>Year</u>	Gallons	Net State <u>Receipts</u>	Cities	Counties	<u> MoDOT</u>
2015	4,009,046	\$680,045	\$103,909	\$81,487	\$494,649
2014	3,925,826	667,361	100,077	78,484	488,800
2013	3,919,121	666,106	99,433	77,980	488,693
2012	3,976,007	676,601	100,994	79,206	496,401
2011	4,033,033	685,447	103,065	80,851	501,531
2010	4,032,237	684,164	102,113	80,085	501,966
2009	4,002,068	680,862	101,685	79,750	499,427
2008	4,182,599	710,246	106,357	83,418	520,471
2007	4,141,906	704,071	105,875	83,036	515,160
2006	4,156,348	707,856	104,820	82,208	520,828

Source:

MoDOT Financial Services Division

Notes:

Amounts are provided on a cash basis.

Dollar amounts are shown net of motor fuel tax refunds.

### Revenue Capacity Revenue Rates – State Motor Fuel Taxes

Years Ended June 30 (Cents per Gallon)

<u>Year</u>	Total <u>Fuel Tax Rate</u>	Local <u>Governments</u>	<u>MoDOT</u>
2015	17.00	4.55	12.45
2014	17.00	4.55	12.45
2013	17.00	4.55	12.45
2012	17.00	4.55	12.45
2011	17.00	4.55	12.45
2010	17.00	4.55	12.45
2009	17.00	4.55	12.45
2008	17.00	4.55	12.45
2007	17.00	4.55	12.45
2006	17.00	4.55	12.45

Source:

MoDOT Financial Services Division

Note:

Motor fuel tax rates are established by Chapter 142, RSMo. Increases in these rates require a statutory change.

# Revenue Capacity Principal Revenue Suppliers – State Motor Fuel Taxes

Year Ended June 30

(Amounts in Thousands)

	2015	2006
Gallons from top ten suppliers Net revenue from top ten suppliers Net revenue from all suppliers	3,464,260 \$ 588,924 \$ 680,045	3,388,082 \$ 575,974 \$ 707,856
Percentage from top ten suppliers	87 %	81 %

#### Sources:

Net revenue from top ten suppliers: Missouri Department of Revenue

Net revenue from all suppliers: MoDOT Financial Services Division

Remainder of information is extrapolated

#### Notes:

Top ten supplier information is released by the Department of Revenue only in the aggregate. Information on individual suppliers is not available. There are 119 total suppliers.



This page intentionally left blank

# **Debt Capacity Ratios of Outstanding Debt**

Years Ended June 30

(Amounts in Thousands Except Per Capita)

	Debt Outstanding at June 30						
<u>Year</u>	Road Bonds	Notes Issued	Capital Leases	<u>Total</u>			
2015	\$2,509,620	\$ 7,230	\$ 60	\$2,516,910			
2014	2,679,170	22,923	93	2,702,186			
2013	2,918,000	26,404	2,269	2,946,673			
2012	3,071,525	28,405	2,466	3,102,396			
2011	3,204,715	23,678	8,476	3,236,869			
2010	3,352,640	32,707	14,322	3,399,669			
2009	2,355,925	27,164	19,646	2,402,735			
2008	2,298,080	34,042	28,443	2,360,565			
2007	1,833,795	46,453	35,225	1,915,473			
2006	1.119.885	68.376	43.505	1.231.766			

Sources:

Personal Income: United States Department of Commerce, Bureau of Economic Analysis

Population: United States Department of Commerce, Census Bureau

Notes:

Personal income and population are reported on a calendar year basis within the applicable fiscal year.

Ratio of Del	ot to Income	Ratio of Debt to Population		
Personal Income	Percentage of Personal <u>Income</u>	<u>Population</u>	Per Capita	
\$255,748,000	0.98 %	6,064	\$415	
238,095,000	1.13	6,044	447	
223,049,000	1.32	6,022	490	
229,986,000	1.35	6,011	516	
217,486,000	1.49	6,012	538	
213,238,000	1.59	5,987	568	
205,288,000	1.17	5,912	406	
198,757,000	1.19	5,878	402	
188,399,000	1.02	5,838	328	
178,036,000	0.69	5,788	213	

# Debt Capacity Pledged Revenue Coverage Related to Revenue Bonds

Years Ended June 30

(Amounts in Thousands Except Coverage)

					IIIOI LIEII BUIL	
			Senior			
			Net			
	Senior		Pledged			
	Bond	Operating	Revenues			
<u>Year</u>	Revenues (1)	Expenses (2)	<u>Available</u>	<u>Principal</u>	<u>Interest</u>	<u>Coverage</u>
2015	\$934.340	\$373,739	\$560,601	\$50,395	\$21,555	7.79
2014	914.514	348.537	\$565,977	47.815	23.877	7.89
2013	937,165	333.327	603,838	44.255	25,467	8.66
2012	935,399	342,240	593,159	31,790	26,868	10.11
2011	929,143	324,416	604,727	56,795	28,443	7.09
2010	916,929	281,320	635,609	41,280	32,386	8.63
2009	906,977	279,971	627,006	39,540	34,339	8.49
2008	965,169	279,823	685,346	38,005	36,118	9.25
2007	959,049	269,210	689,839	36,740	38,899	9.12
2006	946,991	245,217	701,774	35,440	40,537	9.25
				End	eral Reimburse	mont
			Federal	rede	erai Reimburse	ment
			Reimbursement			
	Endoral					
	Federal		<b>Bonds Net</b>			
Voor	Reimbursement	Evnoncos	Bonds Net Pledged	Principal	Interest (s)	Coverage
<u>Year</u>		<u>Expenses</u>	<b>Bonds Net</b>	<u>Principal</u>	Interest (6)	<u>Coverage</u>
<u>Year</u> 2015	Reimbursement	Expenses \$	Bonds Net Pledged	<b>Principal</b> \$36,000	Interest (6) \$31,203	Coverage 9.29
	Reimbursement Revenues (5)		Bonds Net Pledged Revenues			
2015	Reimbursement Revenues (5) \$ 624,417		Bonds Net Pledged Revenues \$ 624,417	\$36,000	\$31,203	9.29
2015 2014	Reimbursement <u>Revenues (5)</u> \$ 624,417 708,726		Bonds Net Pledged Revenues \$ 624,417 708,726	\$36,000 34,825	\$31,203 32,453	9.29 10.53
2015 2014 2013	Reimbursement Revenues (5) \$ 624,417 708,726 771,710	\$ 	Bonds Net Pledged Revenues \$ 624,417 708,726 771,710	\$36,000 34,825 33,450	\$31,203 32,453 33,161	9.29 10.53 11.59
2015 2014 2013 2012	Reimbursement Revenues (5) \$ 624,417 708,726 771,710 719,532	\$ 	Bonds Net Pledged Revenues \$ 624,417 708,726 771,710 719,532	\$36,000 34,825 33,450 32,725	\$31,203 32,453 33,161 33,889	9.29 10.53 11.59 10.80
2015 2014 2013 2012 2011	Reimbursement Revenues (5) \$ 624,417 708,726 771,710 719,532 1,226,128	\$ 	## Bonds Net Pledged Revenues  \$ 624,417	\$36,000 34,825 33,450 32,725	\$31,203 32,453 33,161 33,889 36,026	9.29 10.53 11.59 10.80 18.40

Senior Lien Bonds

Sources:

2007 2006

MoDOT Financial Services Division

#### Notes:

- (1) Senior Bond Revenues consist of various percentages of the state motor fuel tax, sales and use taxes and motor vehicle fees, as set by the state's constitution and statutes. Revenues are reported net of refunds and exclude sales tax revenue deposited into the State Road Bond Fund.
- (2) Operating Expenses consist of retirement benefit costs, the cost of enforcement of motor vehicle laws and the cost of collection of taxes and fees. The cost of collection reflects actual expenditures and does not reflect any Missouri Department of Revenue refunds associated with spending over the three percent cap during previous years.
- (3) First, Second, Third Lien Revenues consist of sales taxes deposited into the State Road Bond Fund.
- (4) First, Second, Third Lien Net Pledged Revenues consist of excess Senior Net Pledged Revenues and sales tax deposited into the State Road Bond Fund.
- (5) Federal Reimbursement Revenues exclude American Recovery and Reinvestment Act revenue and amounts passed through to other political entities. For debt service coverage calculation purposes, excess First, Second, Third Lien Net Revenues are not included.
- (6) Federal reimbursement interest is reported net of federal subsidies associated with Build America Bonds.

			First Lien			Second Lien			Third Lien	
First, Second, Third Lien <u>Revenues (3)</u>	First, Second, Third Lien Net Pledged <u>Revenues (4)</u>	<u>Principal</u>	Interest	<u>Coverage</u>	<u>Principal</u>	Interest	Coverage	<u>Principal</u>	Interest	Coverage
\$162,858	\$651,509	\$53,940	\$30,044	7.76	\$13,555	\$21,768	5.46	\$15,660	\$10,308	4.48
149,793	644,078	52,330	38,643	7.08	12,055	25,316	5.02	15,025	10,352	4.19
113,443	647,559	50,805	41,111	7.05	10,605	25,798	5.05	14,410	9,974	4.24
106,451	640,952	49,385	43,432	6.91	5,465	26,024	5.16	13,825	9,989	4.33
100,945	620,434	48,025	45,721	6.62	1,600	26,088	5.11		10,048	4.72
93,744	655,687	41,725	47,609	7.34	5,280	26,299	5.42		4,785	5.22
91,013	644,140	35,575	49,140	7.60	9,775	26,690	5.32		668	5.29
84,476	695,699	24,510	50,204	9.31		16,978	7.59		1,654	7.45
65,738	679,938	23,530	40,651	10.60				13,080	2,339	8.55
26,096	651,893	23,835	10,392	19.05					2,047	17.98

# Demographic and Economic Information Population, Personal Income and Unemployment Rate

Years Ended December 31

(Amounts in Thousands)

<u>Population</u>	Personal Income	Per Capita Personal <u>Income</u>	Unemployment Rate
6,064	\$255,748,000	\$42	5.1 %
6,044	238,095,000	39	7.4
6,022	223,049,000	39	7.6
6,011	229,986,000	38	7.7
6,012	217,486,000	36	9.2
5,988	213,238,000	36	9.2
5,912	205,288,000	35	6.0
5,878	198,757,000	34	5.1
5,838	188,399,000	32	5.2
5,788	178,036,000	31	6.3
	6,064 6,044 6,022 6,011 6,012 5,988 5,912 5,878 5,838	Population         Income           6,064         \$255,748,000           6,044         238,095,000           6,022         223,049,000           6,011         229,986,000           6,012         217,486,000           5,988         213,238,000           5,912         205,288,000           5,878         198,757,000           5,838         188,399,000	Population         Personal Income         Personal Income           6,064         \$255,748,000         \$42           6,044         238,095,000         39           6,022         223,049,000         39           6,011         229,986,000         38           6,012         217,486,000         36           5,988         213,238,000         36           5,912         205,288,000         35           5,878         198,757,000         34           5,838         188,399,000         32

Sources:

Population: United States Department of Commerce, Census Bureau

Personal Income, Per Capita Personal Income and Unemployment Rate: United States Department of

Commerce, Bureau of Economic Analysis

# **Demographic and Economic Information Employment Sectors**

Years Ended December 31

(Amounts in Thousands)

	2014		2005			
	<b>Employees</b>	<u>Rank</u>	<u>Percentage</u>	<u>Employees</u>	<u>Rank</u>	Percentage
Trade, transportation and utilities	537	1	20 %	557	1	20 %
Government	441	2	16	440	2	16
Education and health services	438	3	16	376	3	14
Professional and business services	358	4	13	326	4	12
Leisure and hospitality	278	5	10	266	6	10
Manufacturing	261	6	9	310	5	11
Financial activities	165	7	6	164	7	6
Other services	113	8	4	119	9	4
Construction, natural resources and mining	112	9	4	150	8	5
Information	<u>57</u>	10	2	64	10	2
Total	<u>2,760</u>		<u>100</u> %	<u>2,772</u>		<u>100</u> %

Source:

United States Department of Labor, Bureau of Labor Statistics

Note:

Information on employers is provided at the more general level of employment sectors, rather than the top ten specific employers of the state of Missouri. This data is more relevant to the mission of a transportation system.

# **Demographic and Economic Information Licensed Drivers with Population Data**

Years Ended June 30

(Amounts in Thousands)

<u>Year</u>	Licensed Drivers	Change in <u>Licensed Drivers</u>	<u>Population</u>	Change in Population
2014	4,295	15	6,044	22
2013	4,280	(8)	6,022	11
2012	4,288	11	6,011	(1)
2011	4,277	31	6,012	24
2010	4,246	28	5,988	76
2009	4,218	21	5,912	34
2008	4,197	35	5,878	40
2007	4,162	22	5,838	50
2006	4,140	5	5,788	43
2005	4,135	87	5,745	39

Sources:

Licensed Drivers: Missouri Department of Revenue for federal reporting

Population: United States Department of Commerce, Census Bureau

Notes:

Fiscal year 2015 licensed drivers data is not yet available.

Population is reported on a calendar year basis within the applicable fiscal year.

# Demographic and Economic Information Vehicle Registrations with Fuel Tax Receipts

Years Ended June 30

(Amounts in Thousands Except Fuel Tax Receipts per Registration)

Fiscal <u>Year</u>	Registrations	Percentage Change in <u>Registrations</u>	Net State Fuel Tax Receipts	Percentage Change in <u>Fuel Tax Receipts</u>	Fuel Tax Receipts per Registration
2014	6,390	(6.1) %	\$680,045	1.9 %	106
2013	6,807	2.2	667,361	0.2	98
2012	6,659	8.7	666,106	(2.8)	100
2011	6,124	(8.5)	685,447	0.2	112
2010	6,691	10.5	684,164	0.5	102
2009	6,057	1.6	680,862	(4.1)	112
2008	5,961	(0.6)	710,246	0.9	119
2007	5,997	(0.7)	704,071	(0.5)	117
2006	6,040	`7.7 <sup>′</sup>	707,856	(0.4)	117
2005	5,609	(1.9)	710,343	`1.4 <sup>´</sup>	127

Sources:

Registrations: Missouri Department of Revenue, Missouri State Highway Patrol and MoDOT for federal reporting

Fuel Tax Receipts: MoDOT Financial Services Division, cash basis

Note:

Fiscal year 2015 registrations data is not yet available.

# **Operating Information Demand and Level of Service Indicators**

Years Ended December 31

### Daily Vehicle Miles Traveled (Amounts in Thousands)

<u>Year</u>	State <u>Highways</u>	Non-State <u>Highways</u>	Total Public Highways	Population (Amounts in <u>Thousands)</u>	Average Daily Miles <u>Per Capita</u>
2014	134,056	60,293	194,349	6,064	32.1
2013	131,064	58,871	189,935	6,044	31.4
2012	130,518	56,887	187,405	6,022	31.1
2011	129,512	58,948	188,460	6,011	31.4
2010	130,628	62,879	193,507	6,012	32.2
2009	130,047	59,257	189,304	5,988	31.6
2008	130,703	55,834	186,537	5,912	31.6
2007	134,149	55,303	189,452	5,878	32.2
2006	132,758	55,828	188,586	5,838	32.3
2005	132,604	55,763	188,367	5,788	32.5

#### Sources:

Daily Vehicle Miles Traveled: MoDOT Transportation Planning Division

Population: United States Department of Commerce, Census Bureau



This page intentionally left blank

### **Operating Information Demand and Level of Service Indicators**

Years Ended June 30

Freight 1	Γonnage	By M	ode
(Amounts	In Thous	sands	1 (1) (2)

Travel Information by Mode

<u>Year</u>	<u>Port</u>	Motor <u>Carrier</u>	<u>Aviation</u>	<u>Rail</u>	Number of Transit <u>Passengers</u>	Number of River Runner Rail Passengers	Number of Airline Passengers (Amounts in Millions) (2)
2015	n/a-cy	n/a-cy	n/a-cy	n/a-cy	n/a-src	185,600	n/a-cy
2014	45,000	485,000	196	431,000	63,100,000	189,200	11.9
2013	35,000	464,000	198	420,000	62,500,000	197,000	11.6
2012	30,000	409,000	195	438,000	63,400,000	193,000	11.6
2011	33,000	400,000	197	449,000	58,600,000	191,000	11.7
2010	33,000	398,000	182	441,000	56,300,000	165,000	11.5
2009	24,000	368,000	190	416,000	68,400,000	153,000	11.5
2008	26,000	361,000	240	412,000	68,600,000	138,000	13.0
2007	29,000	470,000	260	410,000	64,800,000	144,312	13.4
2006	35,000	399,000	267	441,000	71,100,000	174,513	13.0

#### Source:

MoDOT Tracker - Measures of Departmental Performance

#### Notes:

- (1) Data is estimated and provides generalized trends and movements.
- (2) Measured on a calendar year basis.
- (3) Negative numbers mean final project cost was less than the amount budgeted for the project.
- (4) Prior years data may be updated for information received in subsequent years.

n/a-cy: Not available - calendar year basis.

n/a-src: Not available - external source provides data.

Road and Bridge Pro	ojects	Safety				
Percent of Programmed Project Cost As Compared To Final Project Cost (3)	Percent of Projects Completed on Time	Number of Fatalities from Traffic Crashes (2) (4)	Number of Serious Injuries from Traffic Crashes (2) (4)	Percent of Stripes on Major Roads In Good Condition (2)		
(5.56) %	67 %	n/a-cy	n/a-cy	n/a-cy		
(7.70)	73	766	4,491	83.0 %		
(12.47)	80	757	4,939	92.1		
(10.43)	75	826	5,506	96.4		
(15.37)	74	786	5,643	92.4		
(11.48)	79	821	6,096	91.3		
0.31	67	878	6,540	91.0		
(2.27)	71	960	6,931	96.4		
(2.57)	74	992	7,744	95.7		
1.61	64	1,096	8,151	95.4		

# Operating Information Capital Asset Indicators (1)

Years Ended December 31

v	Centerline	Percentage of Major Highways	Number of	
<u>Year</u>	Miles (2)	In Good Condition (3)	Deficient Bridges (4)	
2014	33,892	89.2 %	1,914	
2013	33,890	89.7	1,966	
2012	33,885	88.5	2,081	
2011	33,845	88.1	2,208	
2010	33,702	85.8	2,486	
2009	33,639	86.5	2,679	
2008	33,676	83.4	2,838	
2007	33,685	78.0	2,844	
2006	33,681	74.0	2,836	
2005	32,423	60.8	2,892	

#### Sources:

MoDOT Tracker - Measures of Departmental Performance

Centerline miles provided by Transportation Planning Division

#### Notes:

- (1) Assets of non-highway modes are not owned by the state. MoDOT administers funds to those entities, primarily through federal and state grants.
- (2) Beginning in 2006, outer roadways were included in the mileage report.
- (3) The Department's emphasis on Smooth Roads Initiative projects in 2005 and 2006 significantly increased the condition of major highways.
- (4) The Safe and Sound Bridge Improvement program, completed in October 2012, rehabilitated 248 and replaced 554 bridges.

### **Operating Information** Capital Asset Indicators Years Ended December 31

				Tot	al Public Ce	enterline Mi	les			
Functional Classification	2014	2013	2012	2011	2010	2009	2008	2007	2006	2005
Rural										
Interstate	842	841	867	723	722	722	722	722	800	800
Freeway/expressway	920	923	878	967	953	2	2			
Principal arterial	2,043	2,037	2,103	2,157	2,171	3,115	3,116	3,117	3,246	3,171
Minor arterial	3,953	3,964	3,962	3,959	3,944	3,948	3,927	3,927	4,076	4,135
Major collector	16,134	16,164	16,191	16,181	16,185	16,182	16,211	16,216	16,444	16,461
Minor collector	5,946	5,953	5,961	5,954	5,944	5,948	5,961	5,966	5,995	5,949
Local	923	934	965	963	935	885	875	869	922	21
Urban										
Interstate	538	538	512	482	459	459	459	459	381	381
Freeway/expressway	461	446	434	455	470	398	397	399	343	344
Principal arterial	689	708	719	730	730	803	808	811	701	694
Minor arterial	582	571	565	549	527	526	516	513	352	340
Major collector	517	485	446	445	414	410	437	442	235	111
Minor collector	23	14	2							
Local	321	312	280	280	248	241	245	244	<u> 186</u>	<u> </u>
Total centerline miles	33,892	<u>33,890</u>	<u>33,885</u>	<u>33,845</u>	33,702	<u>33,639</u>	<u>33,676</u>	<u>33,685</u>	<u>33,681</u>	<u>32,423</u>
Statewide Composite										
Interstate	1,380	1,379	1,379	1,206	1,181	1,181	1,181	1,181	1,181	1,181
Freeway/expressway	1,381	1,369	1,312	1,421	1,423	400	399	399	343	344
Arterial	7,267	7,280	7,349	7,394	7,372	8,392	8,367	8,368	8,375	8,340
Collector	22,620	22,616	22,600	22,580	22,542	22,540	22,609	22,624	22,674	22,521
Local	1,244	1,246	1,245	1,244	1,184	1,126	1,120	1,113	1,108	37
Total centerline miles	33,892	33,890	33,885	<u>33,845</u>	33,702	33,639	33,676	33,685	33,681	32,423

Source:

MoDOT Transportation Planning Division

Beginning in 2006, outer roadways were included in the mileage report.

### **Operating Information** Employee Full-Time Equivalents (FTE) Years Ended June 30

	<u>2015</u>	<u>2014</u>	<u>2013</u>	<u>2012</u>	<u>2011</u>	<u>2010</u>	<u>2009</u>	<u>2008</u>	<u>2007</u>
District offices Central office	4,610 <u>771</u>	4,653 <u>765</u>	4,501 <u>765</u>	4,685 <u>886</u>	5,183 <u>1,028</u>	5,541 <u>1,096</u>	5,512 <u>1,124</u>	5,577 <u>1,189</u>	5,765 <u>1,233</u>
Total	<u>5,381</u>	<u>5,418</u>	5,266	<u>5,571</u>	<u>6,211</u>	6,637	6,636	6,766	6,998

Source:

State of Missouri payroll reporting system

Note:

The decreases in 2011-2013 resulted from planned staffing reductions.

### Other Information



This page intentionally left blank



RubinBrown LLP
Certified Public Accountants
& Business Consultants

One North Brentwood Saint Louis, MO 63105

T 314.290.3300 F 314.290.3400

W rubinbrown.com E info@rubinbrown.com

Independent Auditors' Report On Internal Control Over Financial Reporting And On Compliance And Other Matters Based On An Audit Of Financial Statements Performed In Accordance With Government Auditing Standards

Missouri Highways and Transportation Commission Missouri Department of Transportation Jefferson City, Missouri

We have audited, in accordance with the auditing standards generally accepted in the United States of America and the standards applicable to financial audits contained in *Government Auditing Standards* issued by the Comptroller General of the United States, the financial statements of the governmental activities, each major fund, and the aggregate remaining fund information of the Missouri Department of Transportation (the Department), as of and for the year ended June 30, 2015, and the related notes to the financial statements, which collectively comprise the Department's basic financial statements, and have issued our report thereon dated September 28, 2015.

#### **Internal Control Over Financial Reporting**

In planning and performing our audit of the financial statements, we considered the Department's internal control over financial reporting (internal control) to determine the audit procedures that are appropriate in the circumstances for the purpose of expressing our opinions on the financial statements, but not for the purpose of expressing an opinion on the effectiveness of the Department's internal control. Accordingly, we do not express an opinion on the effectiveness of the Department's internal control.

A deficiency in internal control exists when the design or operation of a control does not allow management or employees, in the normal course of performing their assigned functions, to prevent, or detect and correct misstatements on a timely basis. A material weakness is a deficiency, or combination of deficiencies, in internal control, such that there is a reasonable possibility that a material misstatement of the entity's financial statements will not be prevented, or detected and corrected on a timely basis. A significant deficiency is a deficiency, or a combination of deficiencies, in internal control that is less severe than a material weakness, yet important enough to merit attention by those charged with governance.

Our consideration of internal control was for the limited purpose described in the first paragraph of this section and was not designed to identify all deficiencies in internal control that might be material weaknesses or significant deficiencies. Given these limitations, during our audit we did not identify any deficiencies in internal control that we consider to be material weaknesses. However, material weaknesses may exist that have not been identified.



#### **Compliance And Other Matters**

As part of obtaining reasonable assurance about whether the Department's financial statements are free of material misstatement, we performed tests of its compliance with certain provisions of laws, regulations, contracts and grant agreements, noncompliance with which could have a direct and material effect on the determination of financial statement amounts. However, providing an opinion on compliance with those provisions was not an objective of our audit, and accordingly, we do not express such an opinion. The results of our tests disclosed no instances of noncompliance or other matters that are required to be reported under *Government Auditing Standards*.

#### **Purpose Of This Report**

The purpose of this report is solely to describe the scope of our testing of internal control and compliance and the results of that testing, and not to provide an opinion on the effectiveness of the entity's internal control or on compliance. This report is an integral part of an audit performed in accordance with *Government Auditing Standards* in considering the entity's internal control and compliance. Accordingly, this communication is not suitable for any other purpose.

September 28, 2015

KulinBrown LLP

### Total State & Federal Revenue as proposed in the 1992 Plan RSMo 21.795.2(1)(d)

The information in this section is in accordance with the highlighted portion in the following section of the reporting statute. "2. The department of transportation shall submit a written report prior to December thirty-first of each year to the governor, lieutenant governor, and every member of the senate and house of representatives. The report shall be posted to the department's Internet website so that general assembly members may elect to access a copy of the report electronically. The written report shall contain the following:

- (1) A comprehensive financial report of all funds for the preceding state fiscal year which shall include a report by independent certified public accountants, selected by the commissioner of the office of administration, attesting that the financial statements present fairly the financial position of the department in conformity with generally accepted government accounting principles. This report shall include amounts of:
- (a) State revenues by sources, amounts of federal revenues by source;
- (b) Any other revenues available to the department by source;
- (c) Funds appropriated, the amount the department has budgeted and expended for the following: contracts, right-of-way purchases, preliminary and construction engineering, maintenance operations and administration;
- (d) Total state and federal revenue compared to the revenue estimate in the fifteen-year highway plan as adopted in 1992. All expenditures made by, or on behalf of, the department for personal services including fringe benefits, all categories of expense and equipment, real estate and capital improvements shall be assigned to the categories listed in this subdivision in conformity with generally accepted government accounting principles; ..." Section 21.795.2, RSMo 2009 (L. 2009 HB 683 merged with HB 752). (emphasis added).

SCHEDULE OF 2015 TOTAL STATE AND FEDERAL REVENUE
This data is presented to provide financial information to comply with RSMo 21.795.2(1)(d)

### Total State and Federal Revenue Comparison - RSMo 21.795.2(1)(d) Actual Revenue Comparison in Fifteen Year Plan Format (Dollars in Millions)

	Actual FY 2015	FY 2010 3/10/92 Plan	Actual Less: 3/10/92
Current State Revenue <sup>1</sup>	\$1,103	\$864	\$239
From Funding Package	168	187	(19)
Total State Revenue	1,271	1,051	220
Estimated Federal Funds <sup>2</sup>	624	583	41
Total Funds Available	\$1,895	\$1,634	\$261

#### Notes:

<sup>&</sup>lt;sup>1</sup>Incidental revenue was not included in current revenue in the 1992 Plan projections. Therefore, for a direct comparison, incidental revenue is excluded from the actual total.

<sup>&</sup>lt;sup>2</sup>The federal funds variance is due to increased federal highway fund apportionments from the federal highway and transit programs legislation – the Safe, Accountable, Flexible, Efficient Transportation Equity Act: A Legacy for Users (SAFETEA-LU) and Moving Ahead for Progress in the 21st Century (MAP-21). The American Recovery and Reinvestment Act (ARRA) also provided additional federal highway funds.

### Criteria for Project Prioritization RSMo 21.795.2(2)

#### Introduction

The information in this section is in accordance with the highlighted portion in the following section of the reporting statute. "(2) A detailed explanation of the methods or criteria employed to select construction projects, including a listing of any new or reprioritized projects not mentioned in a previous report, and an explanation as to how the new or reprioritized projects meet the selection methods or criteria;" Section 21.795.2(2), RSMo (A.L. 2012 H.B. 1402)

The Five-Year Highway and Bridge Construction Schedule establishes work for 2016-2020. As each year of the plan is completed, a new year is added. Except for improvements specified in Sections 2B and 2C, schedules for 2016-2020 are the same as in last year's report.

The Missouri Highways and Transportation Commission endorsed the Planning Framework in March of 2004. The framework is an open and transparent process for project selection and prioritization that includes public participation.

#### **Public Involvement**

Public involvement in project development and programming activities is a key element in gaining public acceptance critical to the success of any transportation improvement program. In Missouri, the approach is primarily to seek involvement from four groups: metropolitan planning organizations, regional planning commissions, local officials and the general public. Through public involvement, Missourians have a say in how transportation dollars are spent.

Metropolitan planning organizations represent urbanized areas with populations over 50,000. They are responsible for transportation planning within their regions. Regional planning commissions represent multi-county rural regions and are charged with coordinating functions of local governments, including transportation planning. The public is involved in the planning process in two ways: 1) through election of the local officials who comprise the regional planning commission and metropolitan planning organization boards of directors; and 2) through direct contact with MoDOT, metropolitan planning organizations, regional planning commissions or local officials.

Public involvement for development of transportation improvements begins several years before the projects actually appear in the STIP.

Transportation planning consists of a series of decisions that direct the use of current and future available resources to accomplish Missouri's transportation goals. The current transportation planning process can be summarized in the following steps.

- 1. Develop Missouri's long range transportation plan
- 2. Identify and prioritize needs
- 3. Develop solutions and design projects
- 4. Prioritize and select projects for the STIP's Highway and Construction Schedule

#### **Develop Missouri's Long Range Transportation Plan**

MoDOT's long-range transportation plan identifies the state's transportation vision for the next 20 years. The plan also identifies what the public expects of the state transportation system.

MoDOT's current long range transportation plan was completed in February 2014. The federally required plan, called "A Vision for Missouri's Transportation Future," is designed to guide transportation decision making throughout the state. It was developed after an intense seven-month public engagement period that resulted in over 12,000 suggestions ranging from big picture ideas to localized projects.

Based on the input received, four goal areas were established: 1) take care of the transportation system and services we enjoy today; 2) keep all travelers safe, no matter the mode of transportation; 3) invest in projects that spur economic growth and create jobs; and 4) give Missourians better transportation choices (more viable urban and rural transit, friendlier bike and pedestrian accommodations, improvements in rail, ports and airport operations).

The vision is Missouri's ideal transportation system, but without additional resources, MoDOT will not be able to deliver this vision.

The plan, including what Missourians said should be priorities over the next 20 years, can be found at www.missourionthemove.org.

#### **Identify and Prioritize Needs**

There are many transportation problems, often called needs, on Missouri's transportation system. Identifying these needs is a continuous process and crucial for successful planning. For example, one need might be redesigning a high-accident location, such as an intersection; another need might be a location improvement that helps a new business move products more efficiently. There are two levels of needs identification, regional and statewide, and they are classified in two groups – physical system condition needs and functional needs. Physical system condition needs target the state of repair of road and bridge components. Functional needs target how well the transportation system is operating.

Statewide needs are identified formally through the long-range transportation plan process, and public outreach is done in conjunction with the long-range transportation plan development. These needs typically cross several county lines, and involve interstates and major highways.

MoDOT districts work with planning partners – such as local and regional elected and community officials, and representatives of the metropolitan planning organizations and regional planning commissions – to identify regional transportation needs. Specific methods

and timeframes are discussed in the implementation section of MoDOT's planning framework for guiding transportation decisions and investments.

Prioritizing needs is the process of deciding which problems, from the list of identified needs, should be addressed first. This can be a difficult task given a wide variety of needs. Not only do needs have different subject matter – safety, maintenance or economic development – they have varying time horizons. A structurally deficient bridge might be a more immediate need than a resurfacing project. However, simply being an immediate need does not imply higher priority. These complicated decisions require a coordinated effort from many groups.

Needs prioritization is based on the goals in Missouri's long-range transportation plan. MoDOT districts work with planning partners to prioritize regional needs annually. Statewide needs are prioritized periodically as funds become available; however, emerging needs can be added to the needs priority list between updates. Both regional and statewide needs will be prioritized using the processes established in MoDOT's planning framework, which are based primarily on objective data. Using the results of the prioritization process as a starting point, MoDOT districts work with planning partners to divide needs into three categories.

- High Resources are focused on addressing these needs first. They are the first to be selected for preliminary engineering.
- Medium These needs may be addressed as additional resources become available.
- Low No work is in progress to address these needs at this time.

The high-priority needs list is fiscally constrained to about 10 years of funding and is not a commitment to design or construct projects. Existing needs will be re-evaluated each time needs are prioritized. Some high-priority needs may never be designed or constructed due to prohibitive costs, changing priorities or other reasons. Needs from the high-priority list will be selected for preliminary project design.

#### **Develop Solutions and Design Projects**

When the high-priority needs have been identified, they are evaluated to find the best solution to the problem based on engineering expertise, public input and financial considerations. Environmental impact is another factor that influences the development and selection of a solution. There are a variety of environmental reviews that must occur for the proposed solutions. Some solutions may be less desirable or eliminated from consideration due to the extent of the environmental impacts. After a solution is agreed upon, design plans are started.

Determining the cause of a problem is often more complicated than might be expected. For instance, a high incidence of accidents at a given intersection might be due to poor sight distances, weather conditions, signal timing, roadway geometry or even reckless driving. Identifying the primary reason or combination of reasons for the problem is key to developing effective solutions.

When a problem is identified, the natural tendency for any problem-solver is to immediately offer the solution. Effective planning requires developing many possible solutions in order to

capture the most efficient and effective solution. MoDOT engineers and planners are experts at generating good solutions to transportation problems. MoDOT staff is even more effective when working with local and regional officials to generate the solutions. This process reveals issues and concerns that may not have previously been evident.

The public's involvement in defining needs and determining the appropriate solutions will take several forms. The public may actually initiate the investigation of needs by contacting MoDOT or its planning partners. The public, through its local officials, has representation in determining the best solution for the transportation need. As MoDOT develops public involvement plans for specific projects, the public will have further opportunity to review concepts and provide input.

#### **Prioritize and Select Projects for Construction**

Deciding which projects to do and when to do them is a complicated and often controversial matter. Gathering and discerning public input is crucial to realizing the full benefit of available funds for Missouri's transportation system. MoDOT relies on local and regional planning agencies for this process.

The project prioritization processes are based primarily on data and serve as a starting place for determining the best candidates for funding. There are separate project prioritization processes for each category in MoDOT's funding distribution method.

MoDOT recognizes the need for a balance between taking care of the current transportation system and expanding the system to accommodate anticipated future demand. As a result, transportation funding is divided accordingly. The nature of this balance is adjusted through the level of funds in each category. The project prioritization processes include the following.

- Safety
- Taking care of the system
- Major projects and emerging needs (regional)
- Major projects and emerging needs (statewide)
- Interstates and major bridges

Projects are divided into three categories - high, medium and low - within each funding category. Each time projects are prioritized, existing projects not yet programmed for construction are re-evaluated.

Projects are prioritized against other projects in the same funding category. Larger projects of statewide significance are compared with one another. Smaller projects and those intended to take care of the existing system are compared with one another. MoDOT works with local and regional officials to determine the priority of the projects in each funding category. Projects on the high-priority project list are candidates for funding.

Facing a program with only \$325 million in contractor awards by 2017, the Commission approved the "Missouri's 325 System" in February 2015. The state-maintained highway system is divided into primary and supplementary routes. Primary routes include approximately 8,000 miles of the 34,000 mile system and are the roads that connect cities

and provide for longer-distance travel across the state. Supplementary routes are the remaining miles used mostly for local travel. The Highway and Bridge Construction Schedule will focus on maintaining the primary system. The supplementary system will receive limited routine maintenance.

Additionally, each of Missouri's nine metropolitan planning organizations (MPO) located in Cape Girardeau (Southeast Metropolitan Planning Organization - SEMPO), Columbia (Columbia Area Transportation Study Organization - CATSO), Fayetteville-Springdale-Rogers AR (and a small part of McDonald County,-MO) (Northwest Arkansas Regional Planning Commission - NWARPC), Jefferson City (Capital Area Metropolitan Planning Organization - CAMPO), Joplin (Joplin Area Transportation Study Organization - JATSO), Kansas City (Mid-America Regional Council - MARC), St. Joseph (St. Joseph Area Transportation Study Organization - SJATSO), St. Louis (East-West Gateway Council of Governments - EWGCOG) and Springfield (Ozarks Transportation Organization - OTO) prepares a Transportation Improvement Program (TIP) and a long-range transportation plan (LRTP) for its MPO area. These TIPs are the accumulation of federally funded projects proposed by their local governments and MoDOT. These projects are consistent with the LRTP's goals and objectives. MoDOT uses public input received throughout the year to develop its submittal for the MPO's TIP. Each MPO has an approved public involvement plan for its respective area that allows for review and feedback from individual citizens, organizations, agencies and local area governments. Using public input as one of its decision factors, the MPO determines the projects in its area that will be programmed for construction. Northwest Arkansas Regional Planning Commission, representing the Fayetteville-Springdale-Rogers AR-MO metropolitan area, is Missouri's newest MPO. It is an expansion of Arkansas's MPO into a small part of McDonald County, Missouri, which took effect in June 2014.

These TIPs are incorporated by reference into the five-year STIP without modification.

#### **Public Review Period**

Comments from the public and the planning partners are considered throughout the year in an effort to maximize Missouri's resources. Based on public and engineering input, a draft of the STIP is published, followed by a 30-day public review period. During this public review period, the program is distributed to MoDOT districts for public access, and the Federal Highway Administration (FHWA) and Federal Transit Administration (FTA) for review. The STIP is also available on MoDOT's Web site at <a href="https://www.modot.org/plansandprojects/index.htm">www.modot.org/plansandprojects/index.htm</a>. Citizens have the opportunity to provide comments by mail, e-mail or telephone (by calling 1-888-ASK-MODOT) to district representatives during this time period. MoDOT responds to the comments received through an acknowledgement or by providing additional information, depending on the nature of the comment. Most answers or acknowledgements are sent within five business days of receiving the comment. Some comments require more time for research before an answer can be provided. Changes are made as appropriate in response to comments before a final STIP is developed and presented to the Missouri Highways and Transportation Commission (MHTC) for approval. Input from this part of the process will be used to measure the effectiveness of the program and to begin making improvements on next year's program. The STIP becomes effective when approved by the MHTC as well as the FHWA and FTA.

#### **Program Amendments**

Projects can be amended to the STIP and to a TIP. The public involvement process for STIP amendments occurs prior to incorporating the project in the program. Public involvement for projects inside a MPO area will be coordinated by the MPO according to its approved TIP amendment process.

A seven-day public comment period is provided for all proposed amendments and administrative amendments to the STIP. Administrative modifications do not require a seven-day public comment period. All projects, regardless of proposal time, follow the public involvement processes and policies defined in MoDOT's planning framework.

#### Reprioritized Projects in the 2015-2019 Highway and Bridge Construction Schedule RSMo 21.795.2(2)

#### Introduction

The information in this section is in accordance with the highlighted portion in the following section of the reporting statute. "(2) A detailed explanation of the methods or criteria employed to select construction projects, including a listing of any new or reprioritized projects not mentioned in a previous report, and an explanation as to how the new or reprioritized projects meet the selection methods or criteria;" Section 21.795.2(2), RSMo (A.L. 2012 H.B. 1402)

This section identifies projects in the 2015-2019 Highway and Bridge Construction Schedule reprioritized in the 2016-2020 schedule and in state fiscal year 2015.

Projects delayed, accelerated or removed are considered reprioritized. Reprioritization occurs when root projects are split into more specific projects; existing project contracts are extended; adjusting for unforeseen circumstances; and working with planning organizations and other outside agencies. Reprioritization is a normal aspect of the planning process and reflects an effort to efficiently and responsively manage the schedule.

An explanation for the date change is included with each project.

The total number of projects reprioritized (delayed, accelerated and/or removed) is 139, which represents 17 percent of the projects in the 2015-2019 Highway and Bridge Schedule. This amount and percentage is higher than last year's amount of 130 and percentage of 12.

# Reprioritized Projects in the 2015-2019 Highway and Bridge Construction Schedule RSMo 21.795.2(2)

#### **KEY**

	County location of project		Job number used to track project costs		State fiscal year in which project is now to be awarded	
Г			İ	2015-2019 STIP	Current SFY or	
	County	Route	Job No.	SFY	Award Date	Description of Location/Improvement
						Reason(s):
_		Route location of project		State fiscal year in which project was to be awarded in the previous STIP		Details of project description, improvement and location of project
						Reason projects were reprioritized from the

Reason projects were reprioritized from the 2015-2019 Highway and Construction Program

County	Route	Job No.	2015-2019STIP SFY	Current SFY or Award Date	Description of Improvement / Location
Andrew	29	0I3001A	2015	Removed	Job Order Contracting for pavement repair from Rte. K in Andrew County to Platte County. Includes I-229 in Andrew and Buchanan Counties.  Reason:  * The project was removed because an existing project was extended for a second year.
Atchison	136	1P2224	2016	2017	Pavement and shoulder improvements from Tarkio to Rte. M.  Reason:  * The project was delayed to accelerate a higher regional priority.
Atchison	29	013001	2015	Removed	Job Order Contracting for pavement repair from the Iowa State line to Rte. K in Andrew County.  Reason:  * The project was removed because an existing project was extended for a second year.
Buchanan	36	1P3035Z	2016	2020	Payback from the Economic Development program to Buchanan County Agri-Business Center Board in SFY 2020 for the design, engineering and Right way of project 1P3035.  Reason:  * The project was delayed due to coordination with outside agencies.

County	Route	Job No.	2015-2019STIP SFY	Current SFY or Award Date	Description of Improvement / Location
Carroll	W	1P2219C	2015	2020	Improvements to sidewalks and pedestrian ramps in Bogard.
					Reason:  * The project was delayed due to coordination with outside agencies.
Chariton	24	1P3005	2016	2017	Pavement and shoulder improvements from Rte. 5 in Keytesville to Randolph County line.  Reason:  * The project was delayed due to reprioritization of projects.
Clinton	С	153088	2016	2017	Thin pavement treatment and shoulder improvements from Rte. 116 in Plattsburg to Rte. CC in Clay County.  Reason:  * The project was delayed due to reprioritization of projects.
Harrison	35	0I3001B	2015	Removed	Job Order Contracting for pavement repair from the Iowa State line to Rte. 6 in Daviess County near Winston.  Reason:  * The project was removed because an existing project was extended for a second year.

County	Route	Job No.	2015-2019STIP SFY	Current SFY or Award Date	Description of Improvement / Location
Various	Various	0P3010B	2015	Removed	Enhancement projects at various locations in the Northwest District.
					Reason:  * The project was removed due to being a
					root project, from which other projects were split. (1S3027, 1S3096)
Various	Various	0P3011B	2016	2017	Enhancement projects at various primary route locations in the Northwest District.
					Reason:
					* The project was delayed due to reprioritization of projects.
Various	Various	1L1600	2016	Removed	Thin lift overlays at various locations in the Northwest District.
					Reason:
					* The project was removed due to being a root project, from which other projects were split. (1L1600B-E, 1S3089)
Various	Various	1L1700	2017	Removed	Thin lift overlays at various minor route locations in the Northwest District.
					Reason:
					* The project was removed due to being a root project, from which other projects were split. (1P0434, 1P0918, 1P3086)

County	Route	Job No.	2015-2019STIP SFY	<b>Current SFY or Award Date</b>	Description of Improvement / Location
Various	Various	1P3022	2015	2017	Job Order Contracting for guard cable and guardrail repair at various major route locations in the Northwest District.
					Reason:
					* The project was delayed because an existing project was extended for a second year.
Various	Various	1P3023	2016	Removed	Pavement improvements at various major or minor route locations in the Northwest District.
					Reason:
					* The project was removed due to being a root project, from which other projects were split. (1P3023B, 1P3023C)
Various	Various	1S3079	2015	2017	Section 14 streambank protection project with the Corps of Engineers within the Northwest District.
					Reason:
					* The project was delayed due to reprioritization of projects.

County	Route	Job No.	2015-2019STIP SFY	Current SFY or Award Date	Description of Improvement / Location
Various	Various	5B0800P	2008	Removed	Payback beginning in SFY 2008 for Safe and Sound bridge improvements in the Northwest District. Formerly District 2 SAS payments. Funding for right of way in 2009 from contractor. Partially funded by Northeast, Kansas City Rural and Central Districts.  Reason:  * The project was removed due to the work being incorporated into another project. (5B08000)
Worth	246	151049	2016	2018	Replace bridge over the Platte River 1 mile east of Rte. 46 near Sheridan.  Reason:  * The project was delayed due to reprioritization of projects.
Worth	46	152227	2016	2018	Replace bridge over Middle Fork of the Grand River 0.2 mile west of Rte. A near Sheridan.  Reason:  * The project was delayed due to reprioritization of projects.
Lewis	К	3S2202	2017	2019	Bridge improvements over Middle Fabius River 1.9 miles south of Rte. Y near Labelle.  Reason:  * The project was delayed to accelerate a higher regional priority.

21./95.2(2) (Dollars in Thousands)

County	Route	Job No.	2015-2019STIP SFY	Current SFY or Award Date	Description of Improvement / Location
Marion	24	2P3000	2015	2016	Payment to IDOT in SFY 2016 for deck sealing on Quincy Bayview Bridge.  Reason:  * The project was delayed due to coordination with outside agencies.
Marion	24	2P3002	2015	2016	Payment to IDOT in SFY 2016 for bridge improvements on Quincy Bayview Bridge.  Reason:  * The project was delayed due to coordination with outside agencies.
Marion	24	2P3021	2015	2018	Payment to IDOT in SFY 2018 for expansion joint replacement on Quincy Bayview Bridge.  Reason:  * The project was delayed due to coordination with outside agencies.
Montgomery	70	3l2195	2018	2020	Bridge improvements over Loutre River 2.2 miles west of Rte. 161 near Danville.  Reason:  * The project was delayed due to reprioritization of projects.
Ralls	61	3P2206	2015	2017	Pavement and intersection improvements on northbound and southbound lanes from Warren Barrett Drive in Hannibal to 0.5 mile south of Rte. 19 near New London.  Reason:  * The project was delayed due to reprioritization of projects.

County	Route	Job No.	2015-2019STIP SFY	Current SFY or Award Date	Description of Improvement / Location
Randolph	24	2P3051	2016	2017	Pavement and shoulder improvements from the Chariton County line to 1.5 miles west of Rte. C near Huntsville.  Reason:  * The project was delayed to achieve a more advantageous bidding situation.
Various	Various	0P3010C	2015	2017	Enhancement projects at various primary locations in the Northeast District.  Reason:  * The project was delayed due to reprioritization of projects.
Various	Various	0P3011C	2016	2017	Enhancement projects at various primary locations in the Northeast District.  Reason:  * The project was delayed due to reprioritization of projects.
Various	Various	2L1500	2015	Removed	Pavement improvements at various primary route locations in the Northeast District.  Reason:  * The project was removed due to being a root project, from which other projects were split. (2L1500B-K, 2L1500M-N, 2L1601)

County	Route	Job No.	2015-2019STIP SFY	Current SFY or Award Date	Description of Improvement / Location
Various	Various	2L1600	2016	Removed	Pavement improvements at various primary route locations in the Northeast District.
					Reason:  * The project was removed due to being a root project, from which other projects were split. (3P2201, 2P3080)
Various	Various	2L1601	2016	Removed	Pavement improvements on various primary routes in the Northeast District.
					Reason:
					* The project was removed due to being a root project, from which other projects were split. (2P3087, 2P3088)
Various	Various	2P3008	2016	Removed	Bridge improvements at various primary locations in the Northeast District.
					Reason:
					* The project was removed due to being a root project, from which other projects were split. (2S0438, 2S2006,, 3S2184, 2S3073)
Various	Various	2S3006	2015	Removed	Pavement improvements at various major routes and/or regionally significant minor route locations in the Northeast District.
					Reason:
					* The project was removed due to being a root project, from which other projects were split. (2S3006B, 2S3006C, 2S3006E)

County	Route	Job No.	2015-2019STIP SFY	Current SFY or Award Date	Description of Improvement / Location
Various	Various	3L1500	2015	Removed	Pavement improvements on various primary routes in the Northeast District.  Reason:  * The project was removed due to being a root project, from which other projects were split. (3L1500B-H)
Cass	291	4P3002	2016	2017	Capacity improvements from Waters Road to Royal Street in Harrisonville.  Reason:  * The project was delayed due to reprioritization of projects.
Cass	49	4P2360	2017	2018	Bridge improvements over the South Grand River and Tennessee Creek.  Reason:  * The project was delayed due to reprioritization of projects.
Cass	58	4P3081E	2016	2017	Pavement and sidewalk improvements from Rte. D to Clint Drive in Belton.  Reason:  * The project was delayed due to reprioritization of projects.
Cass	7	4P2257	2015	2016	Roadway improvements from Independence Street to Stella Avenue in Harrisonville.  Reason:  * The project was delayed due to coordination with outside agencies.

County	Route	Job No.	2015-2019STIP SFY	Current SFY or Award Date	Description of Improvement / Location
Cass	С	4P3095E	2015	2016	Payment to Peculiar for sidewalk improvements from west Broadway Street to I-49.  Reason:  * The project was delayed due to coordination with outside agencies.
Clay	10	4P3081B	2016	2017	Pavement and sidewalk improvements from Rte. 69 to Rte. Y in Excelsior Springs.  Reason:  * The project was delayed due to reprioritization of projects.
Clay	35	413026	2016	2017	Bridge improvements at Rte. 69 in Liberty.  Reason:  * The project was delayed due to reprioritization of projects.
Clay	35	413036	2016	2017	Pavement improvements from Fishing River Bridge to Rte. 69/Pleasant Valley Interchange.  Reason:  * The project was delayed due to reprioritization of projects.
Clay	435	411980	2016	2017	Operational improvements to the interchange at Rte. 210.  Reason:  * The project was delayed due to reprioritization of projects.

County	Route	Job No.	2015-2019STIP SFY	Current SFY or Award Date	Description of Improvement / Location
Clay	92	4P3081F	2016	2017	Pavement improvements from Rte. 33 in Kearney to Rte. 69 in Excelsior Springs.  Reason:  * The project was delayed due to reprioritization of projects.
Clay	С	4P3051B	2016	2017	Pavement improvements, shoulder additions and edge line rumbles from Rte. 92 to Rte. CC.  Reason:  * The project was delayed due to reprioritization of projects.
Jackson	24	4P3081	2016	2017	Pavement improvements from Rte. 291 to Rte. 7 in Independence.  Reason:  * The project was delayed due to reprioritization of projects.
Jackson	435	412383	2017	2015 Was Awarded: 2015	Bridge rehabilitation at Stadium Drive in Kansas City.  Reason:  * The project was accelerated due to conditions deteriorating faster than expected.
Jackson	49	4P2256	2017	2018	Interchange and bridge improvements at 155th Street over I-49 in Grandview, Belton and Kansas City.  Reason:  * The project was delayed to accelerate a higher regional priority.

County	Route	Job No.	2015-2019STIP SFY	Current SFY or Award Date	Description of Improvement / Location
Jackson	670	4P2316	2017	2019	Payback to Kansas City in SFY 2019 for the replacement of Wyandotte and Central bridges.
					Reason:
					* The project was delayed to accelerate a higher regional priority.
Jackson	71	4P2332C	2018	2020	Pavement improvements from I-670 to Swope Parkway in Kansas City.
					Reason:
					* The project was delayed due to better than expected pavement condition.
Jackson	Stadium Dr.	4S3068	2017	2015	Bridge improvements over I-70 in Kansas
				Was Awarded:	City.
				2015	Reason:  * The project was accelerated due to conditions deteriorating faster than expected.
Johnson	DD	4S3102Z	2015	2016	Payment to Johnson County for construction of a shared use pedestrian facility along Rte. DD from Pembrooke Drive to SE 591 Road.
					Reason:
					* The project was delayed due to coordination with outside agencies.
Platte	435	4I3103	2015	Removed	Right of way for slide correction at Cookingham Drive within Kansas City.
					Reason:
					* The project was removed due to work being completed by local entity.

County	Route	Job No.	2015-2019STIP SFY	Current SFY or Award Date	Description of Improvement / Location
Platte	45	4U1108C	2016	2017	Corridor improvements, including roadway widening and bicycle/pedestrian accommodations, from Rte. K to I-435 in Platte County.
					Reason:
					* The project was delayed due to coordination with outside agencies.
Various	Various	0I3001D	2015	Removed	Job Order Contracting for asphalt pavement repair at various interstate locations in the urban Kansas City District.
					Reason:
					* The project was removed because an existing project was extended for a second year.
Various	Various	0I3001E	2015	Removed	Job Order Contracting for concrete pavement repair at various interstate locations in the urban Kansas City District.
					Reason:
					* The project was removed because an existing project was extended for a second year.
Various	Various	0P3010D	2015	Removed	Enhancement projects at various locations in the rural Kansas City District.
					Reason:
					* The project was removed due to being a root project, from which other projects were split. (3P3037C, 3S3034)

County	Route	Job No.	2015-2019STIP SFY	Current SFY or Award Date	Description of Improvement / Location
Various	Various	0P3010E	2015	Removed	Enhancement projects at various locations in the urban Kansas City District.
					Reason:  * The project was removed due to being a root project, from which other projects were split. (4P2247, 4P3007, 4P3081D)
Various	Various	0P3011D	2016	Removed	Enhancement projects at various locations in the rural Kansas City District.
					Reason:
					* The project was removed due to being a root project, from which other projects were split. (3P3037C)
Various	Various	0P3011E	2016	Removed	Enhancement projects at various locations in the urban Kansas City District.
					Reason:
					* The project was removed due to being a root project, from which other projects were split. (412383, 413038, 4P2257, 4P3004, 4P3081, 4P3081C, 4P3081D)
Various	Various	3P3037	2016	Removed	Pavement and operational improvements at various primary locations in the rural Kansas City District.
					Reason:
					* The project was removed due to being a root project, from which other projects were split. (3P3037B-D)

County	Route	Job No.	2015-2019STIP SFY	Current SFY or Award Date	Description of Improvement / Location
Various	Various	413019	2015	2019	Job Order Contracting for bridge repairs at various locations in the urban Kansas City District.
					Reason:  * The project was delayed because an existing project was extended for a second year.
Various	Various	4P3051	2016	Removed	Safety improvements at various locations in the urban Kansas City District.  Reason:  * The project was removed due to being a
					root project, from which other projects were split. (413022B, 4P3050, 4P3051B)
Various	Various	4P3079	2016	Removed	Corridor safety improvements on Rtes. 50, 169, 291 and 24 in the urban Kansas City District.
					Reason:
					* The project was removed due to being a root project, from which other projects were split. (413022B, 4P3079B, 4P3079C, 4P3079D, 4P3081)
Various	Various	4P3082	2016	Removed	Operational improvements at various locations in the urban Kansas City District.
					Reason:
					* The project was removed due to being a root project, from which other projects were split. (411980, 413105, 413108, 413109, 413116, 413037, 4P3081)

County	Route	Job No.	2015-2019STIP SFY	Current SFY or Award Date	Description of Improvement / Location
Various	Various	4P3082B	2017	Removed	Operational improvements at various locations throughout the Urban Kansas City District.
					Reason:
					* The project was removed due to being a root project, from which other projects were split. (413105, 413108, 413109, 413116, 413037)
Various	Various	4P3095	2015	Removed	Operational improvements at various locations in the urban Kansas City District.
					Reason:
					* The project was removed due to being a root project, from which other projects were split. (4I3107, 4P3095B-K, 4S3104)
Various	Various	4S2393	2016	Removed	Pavement improvements at various minor route locations in the urban Kansas City District.
					Reason:
					* The project was removed due to being a root project, from which other projects were split. (4I3037, 4P3081B, 4P3081D)
Boone	70	513001	2016	2017	Pavement improvements on the eastbound and westbound lanes from the Missouri River to near the St. Charles Road interchange in Columbia.
					Reason:
					* The project was delayed to provide better coordination with other projects.

County	Route	Job No.	2015-2019STIP SFY	Current SFY or Award Date	Description of Improvement / Location
Cole	50	5S3005B	2015	2016	ADA improvements from Stoneridge Parkway to near Rte. 50 in Jefferson City.  Reason:  * The project was delayed to allow for R/W
Cole	Dix Rd.	5P3015	2018	2019	acquisition.  Bridge improvements at Dix Road over Rte. 50 in Jefferson City.  Reason:  * The project was delayed to accelerate a higher regional priority.
Cooper	5	5P3074D	2016	2015 Was Awarded: 2015	Pavement improvements at the I-70 interchange at Booneville.  Reason:  * The project was accelerated due to conditions deteriorating faster than expected.
Cooper	Various	5S3008C	2015	2016	ADA improvements on various primary routes in Howard and Cooper Counties.  Reason:  * The project was delayed due to a right of way condemnation process.
Dent	19	5S3008B	2015	2016	ADA improvements in Salem from north of 11th Street to south of 10th Street.  Reason:  * The project was delayed to allow time for right of way acquisition.

County	Route	Job No.	2015-2019STIP SFY	Current SFY or Award Date	Description of Improvement / Location
Laclede	44	0I3001P	2015	Removed	Job Order Contracting for concrete pavement repair in Laclede, Pulaski, Phelps and Crawford Counties.  Reason:  * The project was removed due to the work being incorporated into another project. (0130010)
Laclede	5	5P3069	2015	2016	Payment to the City of Lebanon for ADA improvements from Rte. 64 to 6th Street. Includes ADA improvements on Rte. 64 from Bennett Street to Rte. 5.  Reason:  * The project was delayed due to coordination with outside agencies.
Morgan	52	5S3008D	2015	2016	ADA improvements in Morgan, Moniteau and Miller Counties.  Reason:  * The project was delayed to allow time for right of way acquisition.
Osage	50	5P3005	2015	2016	Pavement improvements in Linn from 0.2 mile east of Rte. 100 to 0.3 mile east of Rte. 89.  Reason:  * The project was delayed due to bids being rejected by the MHTC.

County	Route	Job No.	2015-2019STIP SFY	Current SFY or Award Date	Description of Improvement / Location
Various	Various	0P3011F	2016	2017	Enhancement projects at various primary locations in the Central District.
					Reason:
					* The project was delayed due to reprioritization of projects.
Various	Various	5L1600	2016	Removed	Pavement improvements on various primary routes in the Central District.
					Reason:
					* The project was removed due to being a root project, from which other projects were split. (513134, 5L1600B-F)
Various	Various	5L3075	2016	Removed	Bridge improvements on various primary routes in the Central District.
					Reason:
					* The project was removed due to being a root project, from which other projects were split. (513134, 5L3075B-D, 5S3090)
Various	Various	5P3004	2015	2016	Job Order Contracting for guard cable and guardrail repair on various routes in the southern portion of the Central District.
					Reason:
					* The project was delayed because an existing project was extended for a second year.

County	Route	Job No.	2015-2019STIP SFY	Current SFY or Award Date	Description of Improvement / Location
Various	Various	5P3074	2016	Removed	Pavement improvements at various major route locations in the Central District.
					Reason:  * The project was removed due to being a root project, from which other projects were split. (5P3074B-D)
Franklin	185	6S3020	2015	2016	Pavement, shoulders and curve improvements from west of Vine Street in Sullivan to west of the Meramec River.
					Reason:  * The project was delayed due to additional requirements after establishment of the award date.
Franklin	47	6P2321	2017	2016	Replace bridge over the Missouri River from Augusta Bottom road to Third Street in Washington.
					Reason:  * The project was accelerated due to conditions deteriorating faster than expected.
Jefferson	30	6S1908	2018	2019	Bridge improvements on eastbound and westbound lanes over Saline Creek. Includes culvert improvement on Gravois Road.
					Reason:  * The project was delayed due to redesigns.

County	Route	Job No.	2015-2019STIP SFY	Current SFY or Award Date	Description of Improvement / Location
St. Charles	64	612384	2016	2015 Was Awarded: 2015	Pavement improvements on the eastbound lanes from Rte. 94 to the Missouri River.  Reason:  * The project was accelerated due to 6I3034D being delayed to SFY 2016.
St. Charles	67	6P3039	2017	2018	Payment to IDOT for bridge improvements on the Clark Bridge.  Reason:  * The project was delayed due to coordination with outside agencies.
St. Charles	N	6S2101	2015	2016	Construct left turn lane and shoulder additions from Eagle Hill Lane to Weiss Road for project STP-5410(622).  Reason:  * The project was delayed due to coordination with outside agencies.
St. Charles	Z	6S3047	2016	2015 Was Awarded: 2015	Intersection improvements at I-70 westbound ramps and north outer road.  Reason:  * The project was accelerated due to 6I3034D being delayed to SFY 2016.

County	Route	Job No.	2015-2019STIP SFY	Current SFY or Award Date	Description of Improvement / Location
St. Louis	100	6Q2246	2017	Removed	ITS operation and expansion on Rte. 100 from Rte. 109 to McKnight Road and Rte. M to South Point Road and Rte. 50 from Rte. 44 to Rte. 47 east.  Reason:
					* The project was removed due to the work being accomplished by other MoDOT projects or technology. (6Q3077, 6S2403)
St. Louis	270	611896	2019	2020	Bridge replacement at the Rte. N interchange.
					Reason:
					* The project was delayed in order to let in combination with 612233.
St. Louis	270	612233	2019	2020	Bridge replacement at the Rte. AC interchange.
					Reason:
					* The project was delayed due to redesigns.
St. Louis City	270	613040	2016	2017	Payment to IDOT for bridge improvements on the Chain of Rocks Bridge.
					Reason:
					* The project was delayed due to coordination with outside agencies.
St. Louis City	799	6P3011	2019	2020	Payment to IDOT for bridge improvements on the Martin Luther King Bridge.
					Reason:
					* The project was delayed due to coordination with outside agencies.

County	Route	Job No.	2015-2019STIP SFY	Current SFY or Award Date	Description of Improvement / Location
Various	Various	0P3010G	2015	Removed	Enhancement projects at various locations in the St. Louis District.
					Reason:  * The project was removed due to being a root project, from which other projects were split. (613034B, 6S1823, 6S1872, 6S2212, 6S2213, 6S2426, 6S3009, 6S3079)
Various	Various	613087	2015	2016	Engineering services contract to create traffic diversion plans from various interstates to various routes in the St Louis District.
					Reason:  * The project was delayed due to reprioritization of projects.
Various	Various	6P3013	2015	2016	Job Order Contracting for bridge repairs at various primary route locations in the St. Louis District.
					Reason:  * The project was delayed because an existing project was extended for a second year.
Various	Various	6P3066	2018	2019	Bridge improvements at various primary locations in the St Louis District.
					Reason:  * The project was delayed due to reprioritization of projects.

County	Route	Job No.	2015-2019STIP SFY	Current SFY or Award Date	Description of Improvement / Location
Various	Various	6P3067	2018	2019	Pavement improvements at various locations.
					Reason:
					* The project was delayed due to reprioritization of projects.
Various	Various	6P3094	2015	2016	Job Order Contracting for guardrail repair at various locations in St. Louis City and St. Louis County.
					Reason:
					* The project was delayed because an existing project was extended for a second year.
Various	Various	6P3095	2015	2016	Job Order Contracting for guard cable repair at various locations in the St. Louis District.
					Reason:
					* The project was delayed because an existing project was extended for a second year.
Various	Various	6P3096	2015	2016	Job Order Contracting for fence repair at various locations in the St. Louis District.
					Reason:
					* The project was delayed because an existing project was extended for a second year.

County	Route	Job No.	2015-2019STIP SFY	Current SFY or Award Date	Description of Improvement / Location
Various	Various	6S3068	2017	Removed	Pavement improvements at various minor route locations in the St. Louis District.
					Reason:  * The project was removed due to being a root project, from which other projects were split. (613113, 6P3071, 6P3094, 6P3095, 6P3096, 6S3101)
Bates	18	7S2231D	2015	Removed	ADA improvements on various sections from Rte. Y to I-49.
					Reason:  * The project was removed due to work being completed by local forces with materials provided by the MoDOT operating budget.
Bates	49	0I3001U	2015	Removed	Job Order Contracting for pavement repair from the Cass County line to Rte. 54 in Vernon County.
					Reason:  * The project was removed because recent resurfacing makes a year of on-call repairs unnecessary.
Bates	49	7P0797	2015	2020	Various improvements from Cass County to I-44 as part of the upgrade to I-49.  Reason:
					* The project was delayed due to coordination with outside agencies.

County	Route	Job No.	2015-2019STIP SFY	Current SFY or Award Date	Description of Improvement / Location
Christian	14	8P2383	2017	2016	High friction surface treatment on curves near Richwood Road.  Reason:  * The project was accelerated to address safety concerns.
Christian	Т	852237	2017	2020	Pavement improvements from Rte. 125 to Rte. UU.  Reason:  * The project was delayed due to reprioritization of projects.
Dallas	38	8S2439	2017	Removed	Streambank stabilization at Greasy Creek in Dallas County.  Reason:  * The project was removed due to work being accomplished by another project.
Greene	13	8P3035	2017	2016	Pavement improvements from Norton Road to Evergreen Street.  Reason:  * The project was accelerated due to conditions deteriorating faster than expected.
Greene	44	0I3001M	2015	Removed	Job Order Contracting for pavement repair in the Ozarks Transportation Organization area.  Reason:  * The project was removed because an existing project was extended for a second year.

County	Route	Job No.	2015-2019STIP SFY	Current SFY or Award Date	Description of Improvement / Location
Greene	60	8P2381	2017	2020	Intersection improvements at Rte. 125.  Reason:  * The project was delayed due to reprioritization of projects.
Jasper	171	7S2230	2015	2020	Railroad crossing safety improvements at Rte. YY in Carl Junction.  Reason:  * The project was delayed due to coordination with outside agencies.
McDonald	71	7P0601	2018	2020	Roadway improvements from Pineville to the Arkansas State line (Bella Vista).  Reason:  * The project was delayed due to coordination with outside agencies.
Newton	44	013001L	2015	Removed	Job Order Contracting for pavement repair from the Oklahoma State line to Rte. 360 in Greene County.  Reason:  * The project was removed because an existing project was extended for a second year.
Stone	13	8P2391	2018	2019	Signal improvements at Kissee Avenue in Kimberling City.  Reason:  * The project was delayed due to reprioritization of projects.

County	Route	Job No.	2015-2019STIP SFY	Current SFY or Award Date	Description of Improvement / Location
Taney	76	802373	2015	2016	Payment to Branson of \$800,000 for multimodal improvements on 76 Country Blvd. from Rte. 376 to 6th St.  Reason:  * The project was delayed due to coordination with outside agencies.
Various	Various	0P3011H	2016	Removed	Enhancement projects at various locations in the rural Southwest District.  Reason:  * The project was removed due to being a root project, from which other projects were split. (7P2193D, 7P3029B, 7P3031B, 7P3038B, 7S2231E, 8S2220B, 8S2457C, 8S2459C)
Various	Various	5B0800V	2008	Removed	Payback beginning in SFY 2008 for Safe and Sound bridge improvements in the rural Southwest District. Formerly District 7 SAS payments. Funding for right of way in 2009 from contractor.  Reason:  * The project was removed due to the work being incorporated into another project. (5B0800W)

County	Route	Job No.	2015-2019STIP SFY	Current SFY or Award Date	Description of Improvement / Location
Various	Various	8P2240	2015	2018	Job Order Contracting for guard cable and guardrail repair at various locations in the rural Southwest District.  Reason:  * The project was delayed because an existing project was extended for a second year.
Various	Various	8P2243	2015	2018	Job Order Contracting for guard cable and guardrail repair at various locations in the urban Southwest District.  Reason:  * The project was delayed because an existing project was extended for a second year.
Various	Various	8P3030	2015	2016	Installation of traffic sensing equipment at various locations in the Ozarks Transportation Organization area.  Reason:  * The project was delayed due to coordination with outside agencies.
Vernon	49	0I3001V	2015	Removed	Job Order Contracting for pavement repair from Rte. 54 in Vernon County to I-44 in Jasper County.  Reason:  * The project was removed because an existing project was extended for a second year.

County	Route	Job No.	2015-2019STIP SFY	Current SFY or Award Date	Description of Improvement / Location
Webster	44	0I3001N	2015	Removed	Job Order Contracting for pavement repair in Webster County.  Reason:  * The project was removed because an existing project was extended for a second year.
Webster	KK	7P3044	2017	2018	Bridge improvements over the James River.  Reason:  * The project was delayed due to reprioritization of projects.
Carter	М	9S3082	2015	2016	Widen for paved shoulders, flatten curves and replace bridge from Rte. 60 to County Road M127.  Reason:  * The project was delayed due to bids being rejected by the MHTC.
Dunklin	53	9P3071	2016	2017	Bridge replacements over St. Francis River and Overflow.  Reason:  * The project was delayed due to additional requirements after establishment of the award date.
Mississippi	57	913002	2015	2016	Payment to IDOT for bridge improvements over Mississippi River at Cairo.  Reason:  * The project was delayed due to coordination with outside agencies.

County	Route	Job No.	2015-2019STIP SFY	Current SFY or Award Date	Description of Improvement / Location
Mississippi	57	913021	2016	2018	Payment to IDOT for expansion joint repairs for Mississippi River Bridge.
					Reason:
					* The project was delayed due to coordination with outside agencies.
New Madrid	162	9S3014G	2015	2018	Pavement improvements from I-55 to County Road 434.
					Reason:
					* The project was delayed to accelerate a higher regional priority.
New Madrid	В	9S3033	2017	2018	Bridge improvements over Drainage Ditch No. 258.
					Reason:
					* The project was delayed due to reprioritization of projects.
New Madrid	Р	9S3067	2017	2018	Bridge improvements over Main Drainage Ditch No. 5.
					Reason:
					* The project was delayed due to reprioritization of projects.
New Madrid	W	953060	2017	2018	Bridge improvements over Ash Slough Ditch.
					Reason:
					* The project was delayed due to reprioritization of projects.

County	Route	Job No.	2015-2019STIP SFY	Current SFY or Award Date	Description of Improvement / Location
Texas	63	9P2243	2017	2019	Pavement improvements from Rte. 32 to Rte. E.
					Reason:
					* The project was delayed to accelerate a higher regional priority.
Various	Various	5B0800Y	2008	Removed	Payback beginning in SFY 2008 for Safe and Sound bridges for the Southeast District. Formerly District 9 SAS payments. Funding for right of way in 2009 from contractor. Partially funded by Central District.
					Reason:
					* The project was removed due to the work being incorporated into another project. (5B0800Z)
Various	Various	9P3047	2015	Removed	Guardrail repairs and upgrades along Rte. 60, 63, I-55 and various other major highways.
					Reason:
					* The project was removed due to the work being incorporated into another project. (9P3100)
Various	Various	9P3084	2015	Removed	Bridge rail retrofit at various locations in Southeast District.
					Reason:
					* The project was removed due to the work being incorporated into another project. (9P3100)

(Dollars in Thousands)

County	Route	Job No.	2015-2019STIP SFY	Current SFY or Award Date	Description of Improvement / Location
Various	Various	0I3000B	2016	Removed	Job Order Contracting for pavement repair at various interstate locations statewide.
					Reason:  * The project was removed due to being a root project, from which other projects were split. (0I3002B, 0I3002C, 0I3002D, 0I3002E, 0I3002F, 0I3002G, 0I3002H, 0I3002I, 0I3002J, 0I3002K, 0I3002L, 0I3002M, 0I3002N, 0I3002O, 0I3002P, 0I3002Q, 0I3002R, 0I3002S, 0I3002T, 0I3002U, 0I3002V, 0I3002W, 0I3002X)
Various	Various	0P3004B	2015	2017	Improvements at various statewide locations.  Reason:  * The project was delayed due to reprioritization of projects.

Project Count: 139

#### Projects Added to the 2015-2019 STIP in FY 2015 or in the 2016-2020 Highway and Bridge Construction Schedule RSMo 21.795.2(2)

#### Introduction

The information in this section is in accordance with the highlighted portion in the following section of the reporting statute. "(2) A detailed explanation of the methods or criteria employed to select construction projects, including a listing of any new or reprioritized projects not mentioned in a previous report, and an explanation as to how the new or reprioritized projects meet the selection methods or criteria;" Section 21.795.2(2), RSMo (A.L. 2012 H.B. 1402)

This section lists projects identified and added to state fiscal year 2015 after the 2015-2019 Highway and Bridge Construction Schedule was approved. It also includes projects added in the 2016-2020 schedule approved by the Commission in July 2015.

MoDOT does not fully program the five-year construction schedule, although funding is assigned to specific categories such as safety or major projects. This allows the department to effectively use its resources and react to evolving needs that cannot be predicted at the start of the five-year period.

The total number of projects added is 219, which is lower than last year's amount of 272. An explanation for the project changes is included with each project.

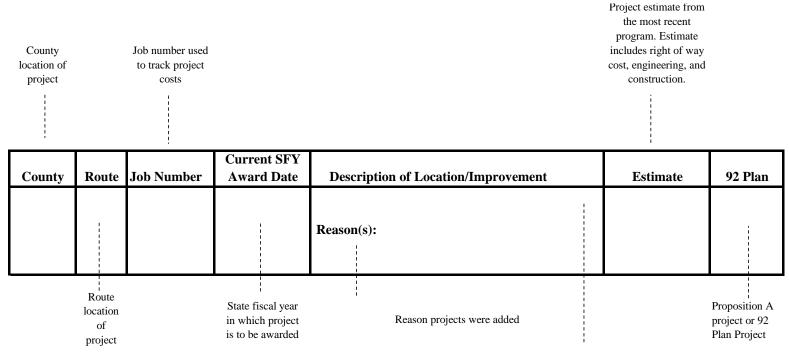
The 2016-2020 STIP illustrates a declining construction program, dropping from over \$596 million in 2016 to \$325 million in 2017 through 2020.

In February 2015, the Commission approved the "Missouri's 325 System," which will help focus the limited resources in an equitable way. The state-maintained highway system is divided into primary and supplementary routes. Primary routes include approximately 8,000 miles of the 34,000 mile system and are the roads that connect cities and provide for longer-distance travel across the state. Supplementary routes are the remaining miles used mostly for local travel. The Highway and Bridge Construction Schedule will focus on maintaining the primary system. The supplementary system will receive limited routine maintenance.

# Projects Added to the 2015-2019 STIP in FY 2015 or in the 2016-2020 Highway and Bridge Construction Schedule

RSMo 21.795.2(2)

Key



Details of project description, improvement and location of project

RSMo 21.795.2(2)

County	Route	Job Number	Current SFY Award Date	Description of Improvement / Location	Estimate	'92 Plan
Andrew	29	013002C	2016	Job Order Contracting for pavement repair from Rte. K in Andrew County to Platte County. Includes I-229 in Andrew and Buchanan Counties.  Reason:  * The project was added due to splitting projects. Split from project 0I3000B.	\$270	No
Atchison	29	013002B	2016	Job Order Contracting for pavement repair from the Iowa State line to Rte. K in Andrew County.  Reason:  * The project was added due to splitting projects. Split from project 013000B.	\$270	No
Atchison	29	113085	2018	Resurface driving lanes and shoulders from Iowa State line to Rte. 111 near Rock Port.  Reason:  * The project was added to improve the pavement.	\$6,868	No
Buchanan	229	113097	2016	Repair earth slide and paved ditch 0.4 mile south of the Highland Avenue interchange in St. Joseph. \$112,000 District Operations funds.  Reason:  * The project was added to repair an earth slide and protect the roadway.	\$129	No

RSMo 21.795.2(2)

						(Dollars III Tribusarius,
County	Route	Job Number	Current SFY Award Date	Description of Improvement / Location	Estimate	'92 Plan
Buchanan	36	1P3094	2016	High friction surface treatment on the westbound lanes between 10th Street and 16th Street in St. Joseph. \$164,900 Accelerated Innovative Deployment (AID) and \$12,000 AID credit for testing.  Reason:  * The project was added due to splitting projects. Split from project 1P3065.	\$223	No
Buchanan	6	153092	2017	Pavement repair from I-29 to Rte. AC (Riverside Road) in St. Joseph. \$207,291 from TEA-21 Demo ID #MO029.  Reason:  * The project was added to provide preventive maintenance and to extend life of the pavement.	\$302	No
Buchanan	6	153096	2017	Pedestrian improvements to sidewalks, ramps and signals from Woodbine Road to Leonard Road, and from Heartland Road to Rte. AC (Riverside Road) in St. Joseph. Project does not include I-29 overpass bridge. \$789,000 Statewide Transportation Enhancement Funds.  Reason:  * The project was added to provide ADA improvements.	\$1,171	No

RSMo 21.795.2(2)

County	Route	Job Number	Current SFY Award Date	Description of Improvement / Location	Estimate	'92 Plan
Caldwell	13	1P0434	2016	Replace bridge over Log Creek 0.5 mile south of Rte. HH south near Kingston. Project involves bridge J0340.  Reason:  * The project was added due to splitting projects. Split from project 1L1700.	\$1,658	No
Clinton	VV	1L1600B	2016	Thin pavement treatment from Rte. 169 to Rte. N near Gower.  Reason:  * The project was added due to splitting projects. Split from project 1L1600.	\$528	No
Daviess	35	013002E	2016	Job Order Contracting for pavement repair from Rte. 6 in Daviess County near Winston to the Clay County line.  Reason:  * The project was added due to splitting projects. Split from project 013000B.	\$270	No
Dekalb	36	1P0875	2017	Replace bridge decks in the eastbound and westbound lanes over I-35 in Cameron. Project involves bridge A1059.  Reason:  * The project was added to improve the bridge condition.	\$2,185	No

RSMo 21.795.2(2)

County	Route	Job Number	Current SFY Award Date	Description of Improvement / Location	Estimate	'92 Plan
Dekalb	36	1P0918	2018	Resurface roadway in the eastbound lane from east of Grindstone Creek to the Caldwell County line, and in the westbound lane from Rte. C to Caldwell County line near Cameron.  Reason:  * The project was added due to splitting projects. Split from project 1L1700.	\$2,366	No
Dekalb	36	1P3086	2018	Reconstruct the horizontal curve in the westbound lane 0.2 mile east of Rte. 33 near Osborn.  Reason:  * The project was added due to splitting projects. Split from project 1L1700.	\$3,313	No
Dekalb	Y	1L1600C	2016	Thin pavement treatment from Rte. K at Stewartsville to Rte. NN.  Reason:  * The project was added due to splitting projects. Split from project 1L1600.	\$443	No
Gentry	136	1P3006	2018	Resurface driving lanes and shoulders from 1.1 miles east of Rte. 169 to 0.5 mile west of Rte. C in Albany.  Reason:  * The project was added to improve the roadway.	\$947	No

RSMo 21.795.2(2)

County	Route	Job Number	Current SFY Award Date	Description of Improvement / Location	Estimate	'92 Plan
Harrison	35	013002D	2016	Job Order Contracting for pavement repair from the Iowa State line to Rte. 6 in Daviess County near Winston.  Reason:  * The project was added due to splitting projects. Split from project 013000B.	\$270	No
Harrison	69	1L1600D	2017	Thin lift overlay from I-35 at the Iowa State line to Rte. M in Eagleville.  Reason:  * The project was added due to splitting projects. Split from project 1L1600.	\$786	No
Holt	118	153089	2016	Pavement and shoulder improvements from Rte. 111 to I-29 at Mound City. \$910,000 Federal Lands Access Program.  Reason:  * The project was added to improve pavement and shoulders.	\$1,632	No
Holt	29	113020	2018	Replace bridge deck and expansion joints over the Nodaway River in the southbound lane, 0.8 mile south of Rte. 59 near Oregon. Project involves bridge A1287.  Reason:  * The project was added to improve the bridge condition.	\$3,997	No

RSMo 21.795.2(2)

County	Route	Job Number	Current SFY Award Date	Description of Improvement / Location	Estimate	'92 Plan
Holt	29	113093	2018	Resurface driving lanes and shoulders from Rte. W to Rte. 118 at Mound City.  Reason:  * The project was added to improve the roadway.	\$8,192	No
Holt	29	113099	2019	Bridge improvements in the northbound and southbound lanes over Kimsey Creek and Rte. E near Mound City. Project involves bridges A1770 and A1771.  Reason:  * The project was added to improve bridges.	\$3,944	No
Holt	29	1P3023B	2017	Bridge painting in the northbound and southbound lanes over Davis Creek, near Mound City. Involves bridges A1767.  Reason:  * The project was added due to splitting projects. Split from project 1P3023.	\$365	No
Holt	29	1P3023C	2017	Bridge improvements in northbound and southbound lanes over Davis Creek and abandoned railroad near Mound City. Involves bridges A1767 and A1768.  Reason:  * The project was added due to splitting projects. Split from project 1P3023.	\$1,527	No

RSMo 21.795.2(2)

County	Route	Job Number	Current SFY Award Date	Description of Improvement / Location	Estimate	'92 Plan
Mercer	136	1P3100	2018	Replace bridge over Big Muddy Creek 2.9 miles east of Rte. 65 near Princeton. Project involves bridge H0953.  Reason:  * The project was added to replace the bridge.	\$1,335	Yes
Nodaway	71	1P3056B	2017	Bridge painting over White Cloud Creek,1.7 miles north of Rte. B near Bolckow. Project involves bridge H0719.  Reason:  * The project was added due to splitting projects. Split from project 1P3056.	\$174	No
Nodaway	FF	153090B	2017	Bridge painting over South Fork Clear Creek, 3.2 miles north of Rte. 71 north of Maryville. Project involves bridge R0192.  Reason:  * The project was added due to splitting projects. Split from project 1S3090.	\$75	No
Nodaway	JJ	1S3057B	2017	Bridge painting over Middle Fork 102 River, 0.4 mile east of Rte. 148 near Hopkins. Project involves bridge L0737.  Reason:  * The project was added due to splitting projects. Split from project 1S3057.	\$156	No

RSMo 21.795.2(2)

County	Route	Job Number	Current SFY Award Date	Description of Improvement / Location	Estimate	'92 Plan
Nodaway	U	1S0623B	2017	Bridge painting over 102 River, 2.2 miles east of Rte. 71 near Arkoe. Project involves bridge R0089.  Reason:  * The project was added due to splitting projects. Split from project 1S0623.	\$151	No
Various	Various	1P3098	2016	On-call work zone enforcement at various locations in the Northwest District.  Reason:  * The project was added to provide safer work zones.	\$15	No
Worth	46	1L1600E	2017	Thin lift overlay from Rte. 169, at Grant City, to Rte. 69 near Eagleville.  Reason:  * The project was added due to splitting projects. Split from project 1L1600.	\$1,715	No
Audrain	15	2P3079	2016	Replace expansion joints on Rte. 15 over Rte. 54 in Audrain Co., Rte. 6 over Rte. 24, and Rte. 24 over South Fabius River in Marion Co. Project involves bridges A4709, A2139 and A2021. \$205,000 District Operations funds.  Reason: * The project was added to provide preventive bridge maintenance and to extend the life of bridges.	\$223	No

RSMo 21.795.2(2)

County	Route	Job Number	Current SFY Award Date	Description of Improvement / Location	Estimate	'92 Plan
Audrain	15	2P3087	2016	Replace bridge over Fish Branch 0.1 mile north of Rte. T near Mexico. Project involves bridge H0548.  Reason:  * The project was added due to splitting projects. Split from project 2L1601.	\$984	No
Audrain	22	2P3095	2019	Pavement improvements from 0.1 mile west of Rte. E in Audrain County near Mexico to Rte. F in Boone County.  Reason:  * The project was added to improve the pavement.	\$1,690	No
Audrain	AA	2L1601B	2016	Pavement treatment from Rte. BB north junction to Rte. 19 in Wellsville.  Reason:  * The project was added due to splitting projects. Split from project 2L1601.	\$121	No
Lincoln	Н	2L1500M	2015	High friction surface treatment on curve 0.2 mile north of Rte. BB near Troy. \$96,000 Accelerated Innovation Deployment (AID) and \$12,000 AID credit for testing.  Reason:  * The project was added due to splitting projects. Split from project 2L1500.	\$129	No

RSMo 21.795.2(2)

County	Route	Job Number	Current SFY Award Date	Description of Improvement / Location	Estimate	'92 Plan
Marion	61	2L1600B	2016	High friction surface treatment on southbound lanes from 0.2 mile south of west outer road Rte. 61 to Rtes. W and 168 intersection in Hannibal. \$48,800 Accelerated Innovation Deployment (AID) and \$8,000 AID credit for testing.  Reason:  * The project was added due to splitting projects. Split from project 2L1600.	\$67	No
Marion	72	213096	2017	Pavement treatment on eastbound and westbound lanes from 0.2 mile west of Rte. 61 to the Mississippi River in Hannibal.  Reason:  * The project was added to improve the pavement.	\$603	No
Montgomery	70	013002J	2016	Job Order Contracting for pavement repair from the Callaway County line to the St. Charles County line.  Reason:  * The project was added due to splitting projects. Split from project 013000B.	\$540	No

RSMo 21.795.2(2)

County	Route	Job Number	Current SFY Award Date	Description of Improvement / Location	Estimate	'92 Plan
Montgomery	70	213092	2016	Job Order Contracting for guard cable repair on I-70 in Montgomery and Warren Counties, Rte. T in Ralls County and Rte. 36 in Macon County.  Reason:  * The project was added to repair guard cable and guardrail.	\$270	No
Montgomery	94	5S3049B	2019	Pavement treatment from 0.2 mile east of Bluffton Road to Rte. 19 near McKittrick.  Reason:  * The project was added due to splitting projects. Split from project 553049.	\$278	No
Montgomery	PP	2L1601C	2016	Pavement treatment from Rte. AA to end of state maintenance near Wellsville.  Reason:  * The project was added due to splitting projects. Split from project 2L1601.	\$57	No
Pike	54	2L1500N	2016	Job Order Contracting for bridge repair on the Champ Clark Bridge over the Mississippi River at Louisiana. \$77,000 IDOT funds. Project involves bridge K0932.  Reason:  * The project was added due to splitting projects. Split from project 2L1500.	\$166	No

RSMo 21.795.2(2)

						(Dollars III Tribusarius)
County	Route	Job Number	Current SFY Award Date	Description of Improvement / Location	Estimate	'92 Plan
Pike	54	2P3094	2016	Job Order Contracting for bridge repair on the Champ Clark Bridge over the Mississippi River at Louisiana. \$75,000 IDOT funds. Project involves bridge K0932.	\$163	No
				Reason:  * The project was added to provide preventive bridge maintenance and to extend the life of the bridge.		
Pike	79	2P3080	2016	Replace bridge over Guinns Creek 0.6 mile south of Rte. H near Annada. Project involves bridge K0323.	\$1,021	Yes
				Reason:  * The project was added due to splitting projects. Split from projects 2L1600 and 2P3008.		
Pike	79	2P3081	2016	Replace bridge over New Bryan Creek 1.4 miles south of Rte. H near Annada. Project involves bridge K0324.	\$1,055	Yes
				Reason:  * The project was added to replace the bridge.		

RSMo 21.795.2(2)

County	Route	Job Number	Current SFY Award Date	Description of Improvement / Location	Estimate	'92 Plan
Pike	79	2P3082	2017	Bridge improvements over Noix Creek 1.1 miles north of Rte. D in Louisiana. Project involves bridge K0487.  Reason:  * The project was added to improve the bridge condition.	\$1,383	No
Pike	79	2P3083	2018	Bridge improvements over Ramsey Creek 2.4 miles north of Rte. H near Annada. Project involves bridge K0322.  Reason:  * The project was added to improve the bridge condition.	\$1,139	Yes
Pike	79	2P3084	2018	Bridge improvements over Fox Creek 1.9 miles south of Rte. W near Clarksville. Project involves bridge K0318.  Reason:  * The project was added to improve the bridge condition.	\$613	Yes
Pike	79	2P3086	2017	Bridge improvements over Buffalo Creek 0.6 mile south of Rte. D near Louisiana. Project involves bridge K0313.  Reason:  * The project was added to improve the bridge condition.	\$656	No

RSMo 21.795.2(2)

County	Route	Job Number	Current SFY Award Date	Description of Improvement / Location	Estimate	'92 Plan
Pike	79	3P2201	2016	Replace bridge over Big Calumet Creek 0.6 mile south of Rte. N near Clarksville. Project involves bridge K0317.	\$1,917	No
				Reason:  * The project was added due to splitting projects. Split from project 2L1600 and 3L1500.		
Ralls	61	3P2234	2015	Bridge improvements on northbound lanes over Salt River 0.1 mile south of Rte. O near New London. Project involves bridge A1062.	\$1,768	No
				Reason:  * The project was added due to splitting projects. Split from project 2P3058.		
Randolph	Randolph 63 2P2	2P2213	2016	Pavement improvements on two disconnected sections on southbound lanes from 0.3 mile south of Rte. 24 at Moberly to the Boone County line.	\$4,099	No
				Reason:  * The project was added to improve the pavement.		

RSMo 21.795.2(2)

County	Route	Job Number	Current SFY Award Date	Description of Improvement / Location	Estimate	'92 Plan
Scotland	136	2L1700B	2015	Pavement and shoulder improvements from the Schuyler County line to 0.5 mile west of BNSF railroad near Medill. \$70,000 Statewide Transportation Enhancement funds.  Reason:  * The project was added due to splitting projects. Split from project 2L1700.	\$2,703	No
Shelby	15	2P3088	2016	Replace bridge over Black Creek 0.8 mile south of Rte. 168 near Shelbyville. Project involves bridge J0768.  Reason:  * The project was added due to splitting projects. Split from project 2L1601.	\$1,664	No
Various	Various	2P3059	2018	Bridge improvements at various primary locations in the Northeast District.  Reason:  * The project was added to improve the condition of various bridges.	\$3,973	No
Various	Various	2P3091	2016	On-call work zone enforcement at various locations in the Northeast District.  Reason:  * The project was added to provide safer work zones.	\$25	No

RSMo 21.795.2(2)

County	Route	Job Number	Current SFY Award Date	Description of Improvement / Location	Estimate	'92 Plan
Various	Various	2P3093	2016	Job Order Contracting for guardrail repair at various locations in the Northeast District.  Reason:  * The project was added to provide guardrail repair on various routes.	\$146	No
Various	Various	2P3102	2018	Pavement improvements on various primary routes in the Northeast District.  Reason:  * The project was added to improve various pavements.	\$5,393	No
Warren	70	2S3006E	2015	Ultra-thin bonded asphalt wearing surface on eastbound lanes from 0.5 mile west of Rte. 47 to the St. Charles County line.  Reason:  * The project was added due to splitting projects. Split from project 2S3001 and 2S3006.	\$1,166	No
Cass	49	413112	2018	Pavement improvements from Rte. 7 to the Bates County line.  Reason:  * The project was added to improve the pavement.	\$3,939	No

RSMo 21.795.2(2)

County	Route	Job Number	Current SFY Award Date	Description of Improvement / Location	Estimate	'92 Plan
Clay	169	4P3079D	2016	Pavement and intersection improvements at various intersections from Rte. W in Smithville to NW Cookingham Drive in Kansas City.  Reason:  * The project was added due to splitting projects. Split from project 4P3079.	\$846	No
Clay	29	413111	2017	Pavement improvements from I-35 to Rte. 210 in North Kansas City.  Reason:  * The project was added to improve the pavement.	\$901	No
Clay	291	4P3079C	2016	Pavement and intersection improvements at various intersections from I-435 to Cedar Ave.  Reason:  * The project was added due to splitting projects. Split from project 4P3079.	\$1,196	No
Clay	435	4I3038B	2017	Pavement improvements from Parvin Road to north of the Missouri River.  Reason:  * The project was added due to splitting projects. Split from project 413038.	\$907	No

RSMo 21.795.2(2)

County	Route	Job Number	Current SFY Award Date	Description of Improvement / Location	Estimate	'92 Plan
Jackson	169	4P3095H	2016	Interchange and ramp improvements on Broadway at I-35 / I-70 in Kansas City. Includes railroad bridge removal over I-35 / I-70. Project involves bridge L0491.  Reason:  * The project was added due to splitting projects. Split from project 4P3095.	\$368	No
Jackson	35	413109	2017	Pavement improvements from I-70 to the Kansas state line.  Reason:  * The project was added due to splitting projects. Split from project 4P3082B.	\$3,385	No
Jackson	435	4I3028B	2016	Bridge improvements from Front Street to Rte. 24. Project involves bridges A1683, A1685, A1686 and A2249.  Reason:  * The project was added due to splitting projects. Split from project 4I3028.	\$1,179	No
Jackson	435	4I3038C	2016	Pavement improvements from Missouri River bridge to Rte. 24.  Reason:  * The project was added due to splitting projects. Split from project 4I3038.	\$2,058	No

RSMo 21.795.2(2)

County	Route	Job Number	Current SFY Award Date	Description of Improvement / Location	Estimate	'92 Plan
Jackson	435	413108	2017	Pavement improvements from Rte. 24 to Rte. 78 in Kansas City.  Reason:  * The project was added due to splitting projects. Split from project 4P3082B.	\$1,177	No
Jackson	435	4 3115	2018	Pavement improvements from the bridge over Raytown Road to Rte. W, Bannister Road.  Reason:  * The project was added to improve the pavement.	\$5,643	No
Jackson	470	413110	2017	Pavement improvements from 3 Trails Crossing to Raytown Road.  Reason:  * The project was added to improve the pavement.	\$2,329	No
Jackson	49	4 3114	2018	Pavement improvements from Blue Ridge Boulevard to 163rd Street.  Reason:  * The project was added to improve the pavement.	\$4,181	No

RSMo 21.795.2(2)

County	Route	Job Number	Current SFY Award Date	Description of Improvement / Location	Estimate	'92 Plan
Jackson	50	4P2292	2017	Interchange improvements at Rte. 291 South junction in Lee's Summit. Project involves bridge A1483. \$6,800,000 MARC-STP Urban funds and \$8,000,000 from Lee's Summit.  Reason:  * The project was added to improve the interchange.	\$15,709	No
Jackson	50	4P3079B	2016	Intersection and pavement improvements at Rte. F, Hutt Road and Lover's Lane in Lone Jack.  Reason:  * The project was added due to splitting projects. Split from project 4P3079.	\$662	No
Jackson	670	413116	2017	Pavement improvements from the east end of River Bluffs Bridge to Troost Avenue Bridge.  Reason:  * The project was added due to splitting projects. Split from project 4P3082B.	\$1,294	No
Jackson	70	4 3113	2018	Pavement improvements from west of Sterling to the Rte. 291 northbound exit.  Reason:  * The project was added to improve the pavement.	\$3,679	No

RSMo 21.795.2(2)

County	Route	Job Number	Current SFY Award Date	Description of Improvement / Location	Estimate	'92 Plan
Johnson	23	3P3037D	2017	Bridge improvements on Rte. 23 over Big Walnut Creek, Rte. 131 over Blackwater River and Pin Oak Creek, Rte. DD over Bear Creek, and Rte. OO over Walnut Creek. Project involves bridges A1983, A1788, A1789, A0748, and N0866.  Reason:  * The project was added due to splitting projects. Split from project 3P3037.	\$1,545	No
Johnson	DD	353048	2016	Drainage improvements, including culvert replacement, west of Shawnee Campground Road. \$326,000 District Operation Funds.  Reason:  * The project was added to improve drainage and replace culvert.	\$356	No
Lafayette	70	013002H	2016	Job Order Contracting for pavement repair in Lafayette and Saline Counties.  Reason:  * The project was added due to splitting projects. Split from project 013000B.	\$278	No
Lafayette	70	313042	2017	Pavement improvements from the Jackson County line to east of Johnson Drive near Odessa.  Reason:  * The project was added to improve the pavement.	\$3,516	No

RSMo 21.795.2(2)

County	Route	Job Number	Current SFY Award Date	Description of Improvement / Location	Estimate	'92 Plan
Platte	29	413105	2017	Pavement improvements from Todd Creek to Vivion Road. Reason:  * The project was added due to splitting projects. Split from project 4P3082B.	\$8,980	No
Platte	635	413107	2016	High friction surface treatment to both lanes of the off ramp at Exit 3B from southbound I-29 southbound I-635. \$76,800 Accelerated Innovation Deployment (AID) and \$12,000 AID credit for testing.  Reason:  * The project was added to address emerging safety needs.	\$105	No
Platte	92	4P3095I	2016	Intersection improvements at Kentucky Avenue in Platte City. \$51,563 Platte City funds.  Reason:  * The project was added due to splitting projects. Split from project 4P3095.	\$429	No
Platte	E	4P3095G	2015	Improve sight distance by adjusting grade west of Elm Grove Road.  Reason:  * The project was added due to splitting projects. Split from project 4P3095.	\$275	No

RSMo 21.795.2(2)

County	Route	Job Number	Current SFY Award Date	Description of Improvement / Location	Estimate	'92 Plan
Platte	JJ	4P3095F	2015	Pavement and culvert improvement 0.5 mile west of Rte. 45 near Weston.  Reason:  * The project was added due to splitting projects. Split from project 4P3095.	\$158	No
Saline	70	313008	2017	Bridge improvements over Davis Creek. Project involves bridges G0517 and A0213.  Reason: * The project was added to improve bridges.	\$4,781	No
Saline	70	313009	2018	Bridge improvements at Rte. 65. Project involves bridge A0203.  Reason:  * The project was added to improve the bridge condition.	\$2,745	No
Various	Various	013002F	2016	Job Order Contracting for asphalt repair at various interstate locations in the urban Kansas City District.  Reason:  * The project was added due to splitting projects. Split from project 0I3000B.	\$1,080	No

RSMo 21.795.2(2)

County	Route	Job Number	Current SFY Award Date	Description of Improvement / Location	Estimate	'92 Plan
Various	Various	013002G	2016	Job Order Contracting for concrete repair at various interstate locations in the urban Kansas City District.  Reason:  * The project was added due to splitting projects. Split from project 0I3000B.	\$1,080	No
Various	Various	4P3082B	2017	Operational improvements at various locations throughout the Urban Kansas City District.  Reason:  * The project was added due to splitting projects. Split from project 4P3082.	\$4,140	No
Various	Various	4P3095J	2015	Various pavement marking improvements at various primary route locations in the urban Kansas City District.  Reason:  * The project was added due to splitting projects. Split from project 4P3095.	\$229	No
Various	Various	4P3095K	2015	Job Order Contracting for structural sign repair at various locations in the urban Kansas City District.  Reason:  * The project was added due to splitting projects. Split from project 4P3095.	\$278	No

RSMo 21.795.2(2)

County	Route	Job Number	Current SFY Award Date	Description of Improvement / Location	Estimate	'92 Plan
Various	Various	4P3117	2017	Job Order Contracting for fence repair at various primary system locations in the urban Kansas City District.  Reason:  * The project was added to provide fence repair on various routes.	\$278	No
Various	Various	4P3118	2018	Job Order Contracting for fence repair at various primary route locations in the urban Kansas City District.  Reason:  * The project was added to provide fence repair on various routes.	\$280	No
Various	Various	4Q2306B	2015	ITS improvements along various interstate routes in the Kansas City District.  Reason:  * The project was added due to splitting projects. Split from project 4Q2306.	\$731	No
Boone	E	5S2182B	2016	Bridge painting from 0.1 mile north of Perche Creek to 0.5 mile north of the Columbia city limits. Project involves bridges A0557 over Perche Creek and A0558 over Rocky Fork Creek.  Reason:  * The project was added due to splitting projects. Split from project 5S2182.	\$298	No

RSMo 21.795.2(2)

County	Route	Job Number	Current SFY Award Date	Description of Improvement / Location	Estimate	'92 Plan
Boone	PP	5P3010F	2016 Let By Others	Payment to Columbia for pavement improvements from 0.1 mile east of the Rte. 63 Connector to 0.2 mile west of Ballenger Lane. City to let as 32-08-13.  Reason:  * The project was added due to splitting projects. Split from project 5P3010B.	\$366	No
Callaway	63	5L3075C	2016	Bridge improvements on the southbound lanes over the Katy Trail, 3 miles north of Rte. 54. Project involves bridge G0976.  Reason:  * The project was added due to splitting projects. Split from project 5L3075.	\$1,201	No
Callaway	70	5I3001B	2016	Pavement improvements on the eastbound and westbound lanes from east of Rte. 54 to Montgomery County.  Reason:  * The project was added due to splitting projects. Split from project 513001.	\$5,161	No
Callaway	70	513137	2020	Pavement improvements on eastbound and westbound lanes from the bridge over Cedar Creek to east of Rte. 54  Reason:  * The project was added to provide preventive maintenance and to extend life of the pavement.	\$6,427	No

RSMo 21.795.2(2)

County	Route	Job Number	Current SFY Award Date	Description of Improvement / Location	Estimate	'92 Plan
Camden	A	5S2200B	2016	Bridge painting at Boer Creek, 3.5 miles west of Richland. Project involves bridge A2096.  Reason:  * The project was added due to splitting projects. Split from project 5S2200.	\$57	No
Cole	179	5L3075B	2015	Pavement improvements from Rte. Z to 0.2 mile north of West Main Street in Jefferson City. Project includes Rte. T from Rte. 179 to north of Rte. 50.  Reason:  * The project was added due to splitting projects. Split from project 5L3075.	\$235	No
Cooper	40	5L1600E	2016	Pavement improvements in Cooper County from Rte. 87 south intersection to I-70, and in Howard County, from Rte. 5 north intersection to Missouri River Bridge at Booneville.  Reason:  * The project was added due to splitting projects. Split from project 5L1600.	\$930	No
Cooper	70	0130021	2016	Job Order Contracting for pavement repair in Cooper, Boone and Callaway Counties.  Reason:  * The project was added due to splitting projects. Split from project 013000B.	\$255	No

RSMo 21.795.2(2)

County	Route	Job Number	Current SFY Award Date	Description of Improvement / Location	Estimate	'92 Plan
Cooper	70	513132	2016	Bridge improvements on the eastbound and westbound lanes over the Lamine River. Project involves bridge A0201.  Reason:  * The project was added to improve the bridge condition.	\$2,769	No
Cooper	Z	5S3052B	2017	Bridge painting over Heaths Creek,1.9 miles south of I-70. Project involves bridge N0047.  Reason:  * The project was added due to splitting projects. Split from project 5S3052.	\$137	No
Crawford	44	5L1600B	2016	Pavement improvements on the eastbound lane from 3.5 miles east of the Phelps/Crawford County line to 0.5 mile west of Rte. H.  Reason:  * The project was added due to splitting projects. Split from project 5L1600.	\$734	No
Crawford	8	5P3133	2017	Pavement improvements from 0.2 mile east of Rte. 19 south junction at Steelville to Rte. AA in Washington County.  Reason:  * The project was added due to splitting projects. Split from project 5S3042.	\$3,786	No

RSMo 21.795.2(2)

						(2011415111111104541145)
County	Route	Job Number	Current SFY Award Date	Description of Improvement / Location	Estimate	'92 Plan
Crawford	Crawford 8	5P3135	2017	Pavement improvements from 1 mile east of the Meramec River to 0.2 mile east of Rte. 19 south junction at Steelville. Includes pavement improvements on Rte. 19 at Steelville from Rte. 8 to near Mill Springs Drive.	\$709	No
				Reason:  * The project was added to improve the pavement.		
Gasconade	Gasconade 19 5L1600D	5L1600D	2016	Pavement and signal improvements from Rte. 28 (Lincoln Avenue) in Owensville to Rte. CC in Crawford County. Includes improvements on Rte. 28 from near First Street to near Krausetown Road in Owensville.	\$1,082	No
			Reason:  * The project was added due to splitting projects. Split from project 5L1600.			
Howard	Howard A 252206B	2S2206B	2016	Bridge painting over Moniteau Creek 0.1 mile north of Rte. CC near Fayette. Project involves bridge X0469.	\$84	No
			Reason:  * The project was added due to splitting projects. Split from project 2S2206.			

RSMo 21.795.2(2)

County	Route	Job Number	Current SFY Award Date	Description of Improvement / Location	Estimate	'92 Plan
Laclede	44	013002Q	2016	Job Order Contracting for asphalt pavement repair in Laclede, Pulaski, Phelps and Crawford Counties.  Reason:  * The project was added due to splitting projects. Split from project 013000B.	\$377	No
Laclede	44	013002R	2016	Job Order Contracting for concrete pavement repair in Laclede, Pulaski, Phelps and Crawford Counties.  Reason:  * The project was added due to splitting projects. Split from project 013000B.	\$166	No
Laclede	5	5P3069B	2016 Let By Others	Payment to the City of Lebanon for ADA improvements from 6th Street to Vance Road. \$518,000 Statewide Transportation Enhancement funds and \$7,000 District Enhancement funds. City to let as STP-3800(806).  Reason:  * The project was added due to splitting projects. Split from project 5P3069.	\$525	No
Maries	28	5L1600C	2016	Pavement improvements from Rte. 63 in Maries County to 0.2 mile west of Rte. 50 in Gasconade County.  Reason:  * The project was added due to splitting projects. Split from project 5L1600.	\$689	No

RSMo 21.795.2(2)

	_					(Dollars III Triousario
County	Route	Job Number	Current SFY Award Date	Description of Improvement / Location	Estimate	'92 Plan
Miller	54	5L3075D	2016	Bridge improvements on the eastbound lanes over Little Gravois Creek. Project involves bridge A1675.  Reason:  * The project was added due to splitting projects. Split from project 5L3075.	\$677	No
Miller	54	5P3131	2016	Pavement improvements on the eastbound and westbound lanes from Rte. 242 to the Cole County line.  Reason:  * The project was added to improve the pavement.	\$6,895	No
Morgan	M	5S0861B	2017	Bridge painting over Haw Creek, 0.4 mile east of the Pettis/Morgan County line. Project involves bridge A1865.  Reason:  * The project was added due to splitting projects. Split from project 550861.	\$32	No
Osage	Y	5S3001B	2016	Bridge painting over Third Creek 4 miles north of Belle. Project involves bridge R0259.  Reason:  * The project was added due to splitting projects. Split from project 5S3001.	\$57	No

RSMo 21.795.2(2)

County	Route	Job Number	Current SFY Award Date	Description of Improvement / Location	Estimate	'92 Plan
Phelps	44	513134	2016	Slide repairs on the eastbound lanes near the Vichy Road overpass at Rolla.  Reason:  * The project was added due to splitting projects. Split from projects 5L1600, 5L3075 and 5P3074C.	\$427	No
Pulaski	17	5L1600F	2016	Pavement improvements from south of Rte. T to I-44 at Waynesville.  Reason:  * The project was added due to splitting projects. Split from project 5L1600.	\$595	No
Various	Various	5P3101	2016	Job Order Contracting for guard cable and guardrail repair on various routes in the northern portion of the Central District.  Reason:  * The project was added to provide guard cable and guardrail repair on various routes.	\$546	No
Various	Various	5P3103	2016	On-call work zone enforcement at various locations in the Central District.  Reason:  * The project was added to provide safer work zones.	\$20	No

RSMo 21.795.2(2)

County	Route	Job Number	Current SFY Award Date	Description of Improvement / Location	Estimate	'92 Plan
Various	Various	5S3043B	2019	Pavement and bridge improvements on various primary routes in the Central District.  Reason:  * The project was added due to splitting projects. Split from project 5S3043.	\$5,478	No
Franklin	47	6P2321B	2016	Demolition of building at Washingtion bridge.  Reason:  * The project was added due to splitting projects. Split from project 6P2321.	\$32	No
Jefferson	21	6P3102	2015	Bridge painting at Old Rte. 21/Shady Valley, West Four Ridge Road, and Old Rte. 21/Schenk Road. \$286,000 district operations budget. Project involves bridges A2941, A2942, A2943, and A2977.  Reason:  * The project was added to paint bridges.	\$331	No
Jefferson	55	613110	2018	Pavement improvements from Rte. Z to the St. Genevieve County Line.  Reason:  * The project was added due to splitting projects. Split from project 6P3067.	\$7,806	No

RSMo 21.795.2(2)

County	Route	Job Number	Current SFY Award Date	Description of Improvement / Location	Estimate	'92 Plan
Jefferson	61	6S3123	2017	Pavement improvements from Rte. M to south of Church Road.  Reason:  * The project was added due to splitting projects. Split from project 6S3050.	\$5,897	No
St. Charles	64	613106	2015	Pavement repairs on two discontinuous sections of the eastbound lanes from 0.5 mile east of I-70 to west of Lake St. Louis Blvd; and from 1 mile east of Rte. DD to 0.5 mile west of Rte. K. \$200,000 district operations budget.  Reason:  * The project was added to repair pavement.	\$217	No
St. Charles	70	613109	2018	Pavement improvements from Rte. 94 in St. Charles County to east of I-270 (McKelvey Road) in St. Louis County.  Reason:  * The project was added due to splitting projects. Split from project 6P3067.	\$4,076	No
St. Charles	Various	6P3118	2016	Job Order Contracting for guardrail repair at various locations in St. Charles County.  Reason:  * The project was added to provide guardrail repair on various routes.	\$323	No

RSMo 21.795.2(2)

County	Route	Job Number	Current SFY Award Date	Description of Improvement / Location	Estimate	'92 Plan
St. Louis	270	613107	2015	Pavement improvements from Rte. D to I-255. \$242,000 District Operations funds.  Reason:  * The project was added to improve the pavement.	\$264	No
St. Louis	270	613108	2015	High friction surface treatment on westbound Rte. 364 to southbound I-270 ramp and eastbound Rte. 364 to northbound I-270 ramp. \$132,000 Accelerated Innovation Deployment (AID) and \$12,000 AID credit for testing.  Reason:  * The project was added to improve roadway and safety.	\$181	No
St. Louis	270	613113	2017	Pavement improvements from I-44 to I-55.  Reason:  * The project was added due to splitting projects. Split from projects 6S3067 and 6P3068.	\$8,727	No
St. Louis	340	6S1872B	2015	Add raised medians, lighting and landscaping between New Ballas Rd. and Craig Rd. \$408,658 Olive Boulevard Transportation Development District.  Reason:  * The project was added due to coordination with outside agencies.	\$410	No

RSMo 21.795.2(2)

County	Route	Job Number	Current SFY Award Date	Description of Improvement / Location	Estimate	'92 Plan
St. Louis	44	6I3034D	2016	Pavement and bridge improvement from Murdoch to River Des Peres at BNSF railroad. Project involves bridges A1739 and A1733.	\$17,320	No
				Reason:  * The project was added due to splitting projects. Split from project 613034B.		
St. Louis	44	613114	2017	Pavement improvements from Rte. 141 to Rte. 109.	\$4,040	No
				Reason:  * The project was added due to splitting projects. Split from project 6P3067.		
St. Louis	50	6S3103	2015	Concrete bridge deck overlay replacement over BNSF Railroad 0.2 mile west of I-55. Project involves bridge A3085. \$638,000 District Operations funds.	\$732	No
				Reason:  * The project was added to improve the bridge condition.		
St. Louis	St. Louis 61 6S31	6S3104	2015	Epoxy polymer bridge deck overlay over I-255. Project involves bridge A6812. \$206,000 District Operations funds.	\$240	No
				Reason:  * The project was added to provide preventive bridge maintenance and to extend the life of the bridge.		

RSMo 21.795.2(2)

County	Route	Job Number	Current SFY Award Date	Description of Improvement / Location	Estimate	'92 Plan
St. Louis	70	613115	2016	Replace damaged overhead sign truss on eastbound I-70 at Rte. 141.  Reason:  * The project was added to replace damaged overhead sign truss.	\$243	No
St. Louis City	44	612332	2018	Bridge improvements at the 3rd Street Viaduct. Project involves bridges L0361, A3162, A3351, A3352 and A3353.  Reason:  * The project was added due to splitting projects. Split from project 6P3066.	\$22,804	No
St. Louis City	64	613111	2018	Pavement improvements east of Sarah Street to 21st Street.  Reason:  * The project was added due to splitting projects. Split from project 6P3067.	\$1,479	No
St. Louis City	70	613112	2017	Pavement improvements along the reversible lanes from east of Union to Broadway.  Reason:  * The project was added due to splitting projects. Split from project 6P3067.	\$2,257	No

RSMo 21.795.2(2)

					(Dollars III Tribusarius)	
County	Route	Job Number	Current SFY Award Date	Description of Improvement / Location	Estimate	'92 Plan
Various	Various	013002K	2016	Job Order Contracting for concrete pavement repair at various primary route locations in the St. Louis District.  Reason:  * The project was added due to splitting projects. Split from project 0I3000B.	\$643	No
Various	Various	013002L	2016	Job Order Contracting for asphalt pavement repair at various interstate locations in Franklin and Jefferson Counties.  Reason:  * The project was added due to splitting projects. Split from project 013000B.	\$643	No
Various	Various	0I3002M	2016	Job Order Contracting for asphalt pavement repair at various interstate locations in St. Charles and St. Louis Counties and St. Louis City.  Reason:  * The project was added due to splitting projects. Split from project 013000B.	\$857	No

RSMo 21.795.2(2)

County	Route	Job Number	Current SFY Award Date	Description of Improvement / Location	Estimate	'92 Plan
Various	Various	613122	2017	Installation of flashing yellow arrows to existing traffic signals on Rtes. 100, 367, I-44, I-55, I-64, I-70, I-170, and I-270. \$341,541 Congestion Mitigation and Air Quality Improvement Program funds.  Reason:  * The project was added to improve traffic flow.	\$427	No
Various	Various	6P3117	2016	Job Order Contracting for guardrail repair at various locations in Franklin and Jefferson Counties.  Reason:  * The project was added to repair guardrail at various locations.	\$500	No
Various	Various	6P3319	2017	On-call work zone enforcement at various locations in the St. Louis District.  Reason:  * The project was added to provide safer work zones.	\$100	No
Various	Various	6S3120	2016	Engineering services contract for signal optimization on Rtes. 100, 115, 367, AC, N, U, and B in St. Louis City and County. \$428,000 Congestion Mitigation and Air Quality Improvement Program funds.  Reason:  * The project was added to improve traffic flow.	\$535	No

RSMo 21.795.2(2)

County	Route	Job Number	Current SFY Award Date	Description of Improvement / Location	Estimate	'92 Plan
Various	Various	6S3121	2016	Engineering services contract for signal optimization on Rtes. 30, 100, 267, and interchanges along I-64 in St. Louis City and County and Rte. 50 in Franklin County. \$420,000 Congestion Mitigation and Air Quality Improvement Program funds.  Reason:  * The project was added to improve	\$525	No
				traffic flow.		
Barry	37	7P2193D	2016	ADA improvements from 5th Street to 17th Street in Cassville. \$594,000 Statewide Transportation Enhancement funds.	\$1,370	No
				Reason:  * The project was added to improve the sidewalks.		
Bates	49	0I3002W	2016	Job Order Contracting for pavement repair from the Cass County line to Rte. 54 in Vernon County.	\$44	No
				Reason:  * The project was added due to splitting projects. Split from project 0I3000B.		

RSMo 21.795.2(2)

County	Route	Job Number	Current SFY Award Date	Description of Improvement / Location	Estimate	'92 Plan
Bates	52	7P3077	2016	Pavement and safety improvements from Rte. BB west of Appleton City to 0.2 mile west of Rte. 13 near Deepwater.  Reason:  * The project was added to improve pavement and safety.	\$2,989	No
Greene	13	8P3039	2016	Bridge improvements over Radio Lane north of Springfield. Project involves bridges A3012.  Reason:  * The project was added to improve the bridge condition.	\$1,518	No
Greene	360	7P3020C	2015	Safety improvements on the James River Freeway westbound ramp to I-44. \$94,000 Open Container funds.  Reason:  * The project was added due to splitting projects. Split from project 7P3020 and 7P3020B.	\$104	No
Greene	44	0I3002O	2016	Job Order Contracting for pavement repair in the Ozarks Transportation Organization area.  Reason:  * The project was added due to splitting projects. Split from project 013000B.	\$216	No

RSMo 21.795.2(2)

County	Route	Job Number	Current SFY Award Date	Description of Improvement / Location	Estimate	'92 Plan
Greene	44	813047	2017	Pavement improvements on disconnected sections from 0.5 mile east of Rte. 125 in Strafford to the Webster County line.  Reason:  * The project was added to improve the pavement.	\$560	No
Greene	60	8P3049	2016	Pavement improvements from Rte. 13 (Kansas Expressway) to 0.7 mile west of Rte. 65 in Springfield.  Reason:  * The project was added to improve the pavement.	\$352	No
Greene	65	8P3046	2016	Pavement improvements at the Rte. D (Sunshine Street) interchange.  Reason:  * The project was added to improve the pavement.	\$75	No
Greene	65	8P3048	2017	Pavement improvements from 0.1 mile north of Valley Water Mill Road to Rte. 60.  Reason:  * The project was added to improve the pavement.	\$8,436	No

RSMo 21.795.2(2)

County	Route	Job Number	Current SFY Award Date	Description of Improvement / Location	Estimate	'92 Plan
Jasper	44	713073	2018	Pavement improvements on various sections from 1.25 miles east of Rte. 37 to 0.5 mile east of Jasper County line and from 1 mile west of Rte. 97 to 1.15 miles east of Rtes. Z/O near Halltown.  Reason:  * The project was added to improve the pavement.	\$11,953	No
Jasper	49	7P3000	2018	Bridge improvements over the BNSF Railroad and Spring River. Project involves bridges A3556 and A3557.  Reason:  * The project was added to improve bridges.	\$4,288	No
Lawrence	44	713049	2017	Eastbound bridge improvement over Spring River. Project involves bridge A0977.  Reason:  * The project was added to improve the bridge condition.	\$2,963	No
Lawrence	44	713074	2018	Pavement improvements on various sections from east of Jasper County line to west of Rte. 97.  Reason:  * The project was added to improve the pavement.	\$837	No

RSMo 21.795.2(2)

County	Route	Job Number	Current SFY Award Date	Description of Improvement / Location	Estimate	'92 Plan
McDonald	49	013002Y	2016	Job Order Contracting for pavement repair from Rte. 59 to 0.7 mile south of Rte. H.  Reason:  * The project was added due to splitting projects. Split from project 0I3002W.	\$65	No
McDonald	49	713072	2017	Pavement improvements from Rte. 59 near Goodman to 1.6 miles south of Rte. 76 in Anderson.  Reason:  * The project was added to improve the pavement.	\$2,892	No
Newton	44	013002N	2016	Job Order Contracting for pavement repair from the Oklahoma State line to Rte. 360 in Greene County.  Reason:  * The project was added due to splitting projects. Split from project 0I3000B.	\$216	No
St. Clair	13	7P3034B	2020	Pavement improvements on the southbound lanes from the Henry County line to NE 201 Road.  Reason:  * The project was added to improve the pavement.	\$842	No

RSMo 21.795.2(2)

County	Route	Job Number	Current SFY Award Date	Description of Improvement / Location	Estimate	'92 Plan
St. Clair	52	7P3081	2016	ADA improvements at various locations in Appleton City. \$120,000 Statewide Transportation Enhancement funds.  Reason:  * The project was added to provide ADA improvements.	\$190	No
Taney	65	7P3076	2019	Pavement improvements from 0.9 mile north of Rte. 465 to Arkansas State line.  Reason:  * The project was added to improve the pavement.	\$5,406	No
Various	Various	7P3080	2017	On-call work zone enforcement at various locations in the rural Southwest District.  Reason:  * The project was added to provide safer work zones.	\$34	No
Various	Various	7\$3069	2015	Chip seal pavement improvements at various locations in the Southwest District. \$1,896,000 district operations budget.  Reason:  * The project was added to improve various pavements.	\$2,006	No

RSMo 21.795.2(2)

County	Route	Job Number	Current SFY Award Date	Description of Improvement / Location	Estimate	'92 Plan
Various	Various	753070	2015	Chip seal pavement improvements at various locations in the Southwest District. \$980,000 district operations budget.  Reason:  * The project was added to improve various pavements.	\$1,037	No
Various	Various	8P3050	2019	Pavement improvements on primary routes in the urban Southwest District.  Reason:  * The project was added to improve various pavements.	\$6,133	No
Various	Various	8P3054	2017	On-call work zone enforcement at various locations in the urban Southwest District.  Reason:  * The project was added to provide safer work zones.	\$44	No
Various	Various	853045	2015	Chip seal pavement improvements at various locations in the urban Southwest District. \$64,000 district operations budget.  Reason:  * The project was added to improve various pavements.	\$68	No

RSMo 21.795.2(2)

County	Route	Job Number	Current SFY Award Date	Description of Improvement / Location	Estimate	'92 Plan
Vernon	49	013002X	2016	Job Order Contracting for pavement repair from Rte. 54 in Vernon County to I-44 in Jasper County.  Reason:  * The project was added due to splitting projects. Split from project 013000B.	\$162	No
Webster	44	013002P	2016	Job Order Contracting for pavement repair in Webster County.  Reason:  * The project was added due to splitting projects. Split from project 0I3000B.	\$109	No
Webster	44	713075	2017	Pavement improvements on disconnected sections from the Greene County line to 2.3 miles east of Rtes. M/J in Conway.  Reason:  * The project was added to improve the pavement.	\$9,813	No
Webster	60	7P3071	2016	High friction surface treatment on curves east of Power Line Road. \$81,800 Accelerated Innovation Deployment (AID) funds and \$12,000 AID credit for testing.  Reason:  * The project was added to improve roadway and safety.	\$114	No

RSMo 21.795.2(2)

County	Route	Job Number	Current SFY Award	Description of Improvement / Location	Estimate	'92 Plan
Bollinger	72	9P3121	<b>Date</b> 2019	Pavement improvements from Rte. 51 to Rte. 34/25/61 intersection in Jackson.  Reason:  * The project was added to improve the pavement.	\$6,198	No
Cape Girardeau	34	9P3102	2015	Stay cable repairs at Emerson Bridge over Mississippi River in Cape Girardeau. Project involves bridge A5076. \$750,000 IDOT funds.  Reason:  * The project was added to improve the bridge condition.	\$1,623	No
Cape Girardeau	55	913110	2018	Pavement improvements from 0.7 mile south of Rte. KK to Rte. T.  Reason:  * The project was added to improve the pavement.	\$3,715	No
Cape Girardeau	61	9P3126	2018	Bridge improvements over Cape LaCrox Creek. Project involves bridge H0572.  Reason:  * The project was added to improve the bridge condition.	\$296	No

RSMo 21.795.2(2)

County	Route	Job Number	Current SFY Award Date	Description of Improvement / Location	Estimate	'92 Plan
Douglas	5	9P3106	2016	Guardrail improvements from north of Rte. JJ to Rte. 160.  Reason:  * The project was added to improve guardrail.	\$999	No
Dunklin	62	9P3100	2015	Bridge replacement over Union Pacific Railroad in Campbell. Project involves bridge K0669.  Reason:  * The project was added to replace or repair a closed bridge.	\$1,803	No
Dunklin	84	9P3113	2016	Pavement improvements from Rte. O to Arkansas State line. Project includes bridge F1001.  Reason:  * The project was added to improve the pavement.	\$833	No
Iron	21	9P3128	2018	Bridge improvements over Carver Creek. Project involves bridge J0990.  Reason:  * The project was added to improve the bridge condition.	\$247	No

RSMo 21.795.2(2)

County	Route	Job Number	Current SFY Award Date	Description of Improvement / Location	Estimate	'92 Plan
Iron	49	9P3116	2016	Pavement improvements from Rte. 72 / Rte. 21 to Rte. 34 in Piedmont. Project includes bridges A4419, F0644, F0646, F0647, G0570, G0568, G0879, G0878, G0633, H0899, and K0357.  Reason:  * The project was added to improve the pavement.	\$3,435	No
Iron	49	9P3129	2018	Bridge improvements over Big Creek. Project involves bridge G0879.  Reason:  * The project was added to improve the bridge condition.	\$1,005	Yes
Madison	72	9P3107	2016	Pavement improvements from Rte. OO to Rte. 51.  Reason:  * The project was added to improve the pavement.	\$3,988	No
Mississippi	57	913098	2017 Let By Others	Payment to IDOT for engineering for new navigational light system over Mississippi River at Cairo. Project involves bridge A2000.  Reason:  * The project was added to provide reimbursement for work on shared bridge.	\$100	No

RSMo 21.795.2(2)

County	Route	Job Number	Current SFY Award	Description of Improvement / Location	Estimate	'92 Plan
		,	Date			
Mississippi	57	913099	2019 Let By Others	Payment to IDOT for new navigational lighting system over Mississippi River at Cairo. Project involves bridge A2000.  Reason:  * The project was added to provide reimbursement for work on shared bridge.	\$500	No
Mississippi	60	9S3097	2017 Let By Others	Payment to IDOT for bridge improvements over Mississippi River at Cairo. Project involves bridge K0950.  Reason:  * The project was added to provide reimbursement for work on shared bridge.	\$1,500	No
Pemiscot	155	913087	2017 Let By Others	Payment to Tennessee Department of Transportation for scour remediation at Caruthersville Mississippi River Bridge. Involves bridge A1700.  Reason:  * The project was added to provide reimbursement for work on shared bridge.	\$3,000	No

RSMo 21.795.2(2)

						(Dollars III THOUSAITUS)
County	Route	Job Number	Current SFY Award Date	Description of Improvement / Location	Estimate	'92 Plan
Pemiscot	155	913088	2017 Let By Others	Payment to Tennessee Department of Transportation for repair of bridge deck expansion joints and navigation lights at Caruthersville Mississippi River Bridge. Involves bridge A1700.	\$1,800	No
				Reason:  * The project was added to provide reimbursement for work on shared bridge.		
Pemiscot	55	913108	2016	Bridge rail improvements at various locations along Rte. I-55 and Rte. 67. Involves bridges A2537, A2518, A2538, A0070, A0257, A0259, A1466, A1929, and A1931.	\$1,032	No
				Reason:  * The project was added to improve bridges.		
Pemiscot	55	913109	2016	Bridge approach repairs at various locations along I-55. Project involves bridges F0175, A1931, L0472, L0474, and L0475.	\$555	No
				Reason:  * The project was added to improve bridges.		

RSMo 21.795.2(2)

County	Route	Job Number	Current SFY Award Date	Description of Improvement / Location	Estimate	'92 Plan
Perry	51	9P3104	2018	Bridge deck and structural repairs over Mississippi River at Chester. Project involves bridge L0135. \$810,000 IDOT funds.  Reason:  * The project was added to improve the bridge condition.	\$1,771	No
Perry	51	9P3115	2016	Pavement improvements from 1.2 miles east of Rte. 61 (near Main Street) to 0.4 mile west of I-55 (at Southtown Lane).  Reason:  * The project was added to improve the pavement.	\$1,421	No
Scott	55	013002U	2016	Job Order Contracting for concrete pavement repair from Rte. 60 in Scott County to the Arkansas State line and all of I-155.  Reason:  * The project was added due to splitting projects. Split from project 0I3000B.	\$136	No
Scott	55	013002V	2016	Job Order Contracting for asphalt pavement repair from Rte. 60 in Scott County to the Arkansas State line and all of I-155.  Reason:  * The project was added due to splitting projects. Split from project 013000B.	\$136	No

RSMo 21.795.2(2)

County	Route	Job Number	Current SFY Award Date	Description of Improvement / Location	Estimate	'92 Plan
Scott	55	913111	2017	Pavement improvements from I-57 to Arkansas State line.  Reason:  * The project was added to improve the pavement.	\$13,882	No
Scott	IS55N TO IS57N	913103	2016	High friction surface treatment on ramp curves at I-55/I-57 interchange. \$76,800 Accelerated Innovation Deployment (AID) and \$12,000 AID credit for testing.  Reason:  * The project was added to improve roadway and safety.	\$108	No
Shannon	19	9P3119	2016	Pavement improvement from Rte. 60 to Rte. 160.  Reason:  * The project was added to improve the pavement.	\$1,519	No
Shannon	19B	9P3101	2015	Intersections and roadway improvements on County Road 19B and County Road 250.  Reason:  * The project was added to improve intersections and roadway.	\$13,954	No

RSMo 21.795.2(2)

County	Route	Job Number	Current SFY Award Date	Description of Improvement / Location	Estimate	'92 Plan
Shannon	60	9P3112	2016	Guardrail improvements at various locations along Rtes. 60, 63, and 67.  Reason:  * The project was added to improve guardrail on various routes.	\$2,216	No
St. Francois	8	9P3114	2016	Pavement improvements from Rte. 67 to Washington County line.  Reason:  * The project was added to improve the pavement.	\$3,132	No
Ste. Genevieve	55	0I3002S	2016	Job Order Contracting for concrete pavement repair from the Jefferson County line to Rte. 60 in Scott County and all of I-57 in Missouri.  Reason:  * The project was added due to splitting projects. Split from project 0I3000B.	\$136	No
Ste. Genevieve	55	013002T	2016	Job Order Contracting for asphalt pavement repair from the Jefferson County line to Rte. 60 in Scott County and all of I-57 in Missouri.  Reason:  * The project was added due to splitting projects. Split from project 0I3000B.	\$136	No

RSMo 21.795.2(2)

County	Route	Job Number	Current SFY Award Date	Description of Improvement / Location	Estimate	'92 Plan
Texas	60	9P3120	2019	Pavement improvements in the westbound lanes from Rte. 95 to Rte. 60/63 interchange.  Reason:  * The project was added to improve the pavement.	\$2,416	No
Texas	63	9P3117	2019	Pavement improvements from Rte. U to Rte. 60 in Cabool.  Reason:  * The project was added to improve the pavement.	\$911	No
Various	Various	9P3105	2016	On-call work zone enforcement at various locations in the Southeast District.  Reason:  * The project was added to provide safer work zones.	\$75	No
Wright	60	9P3004B	2016	Pavement improvements from 4.9 miles west of Rte. 95 to 0.5 mile east of Webster County line.  Reason:  * The project was added due to splitting projects. Split from project 9P3004.	\$7,161	No

RSMo 21.795.2(2)

County	Route	Job Number	Current SFY Award Date	Description of Improvement / Location	Estimate	'92 Plan
Various	Various	013003	2017	Job Order Contracting for pavement repair at various interstate locations statewide.  Reason:  * The project was added to improve various pavements.	\$7,750	No
Various	Various	013004	2018	Job Order Contracting for pavement repair at various interstate locations statewide.  Reason:  * The project was added to improve various pavements.	\$7,750	No
Various	Various	0P3004F	2019	Improvements at various statewide locations. Cost Share/Economic Development funds.  Reason:  * The project was added due to splitting projects. Split from project 0P3004.	\$48,906	No
Various	Various	0P3004G	2020	Improvements at various statewide locations. Cost Share/Economic Development funds.  Reason:  * The project was added due to splitting projects. Split from project 0P3004.	\$46,240	No
Project Count: 219				Total:	\$539,551	

# Highway and Bridge Construction Schedule RSMo 21.795.2(3)

#### Introduction

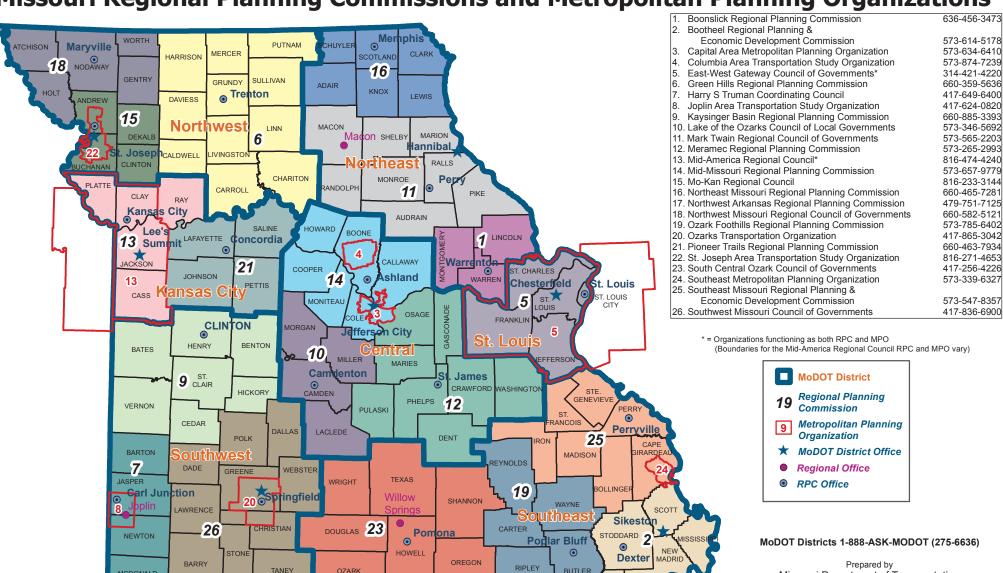
The information in this section is in accordance with the highlighted portion in the following section of the reporting statute. "(3) The proposed allocation and expenditure of moneys and the proposed work plan for the current fiscal year, at least the next four years, and for any period of time expressed in any public transportation plan approved by either the general assembly or by the voters of Missouri. This proposed allocation and expenditure of moneys shall include the amounts of proposed allocation and expenditure of moneys in each of the categories listed in subdivision (1) of this subsection;" Section 21.795.2(3), RSMo (A.L. 2012 H.B. 1402)

MoDOT has proposed a specific plan for highway construction covering the next five years. The plan relies only on currently anticipated revenues, and it specifies projects assumed to be placed under contract or authorized for right-of-way acquisition in the state fiscal years 2016 through 2020. As each year of the plan is completed, a new year is added. This plan also includes other modes of transportation. The construction schedule identifies all projects located on the state system.

The 2016-2020 STIP illustrates a declining construction program, dropping from over \$596 million in 2016 to \$325 million in 2017 through 2020.

In February 2015, the Commission approved the "Missouri's 325 System," which will help focus the limited resources in an equitable way. The state-maintained highway system is divided into primary and supplementary routes. Primary routes include approximately 8,000 miles of the 34,000 mile system and are the roads that connect cities and provide for longer-distance travel across the state. Supplementary routes are the remaining miles used mostly for local travel. The Highway and Bridge Construction Schedule will focus on maintaining the primary system. The supplementary system will receive limited routine maintenance.

# Missouri Regional Planning Commissions and Metropolitan Planning Organizations



BUTLER

OZARK

MCDONALD

17

Prepared by Missouri Department of Transportation Transportation Planning www.modot.org

July 1, 2015



#### Missouri Department of Transportation Contact Information

#### **Northwest District**

Mr. Don Wichern, District Engineer 3602 North Belt Highway St. Joseph, MO 64506-1399

Tel.: 816-387-2350 Fax: 816-387-2359

#### **Kansas City District**

Mr. Dan Niec, District Engineer 600 Northeast Colbern Road Lee's Summit, MO 64086-4712

Tel.: 816-622-6500 Fax: 816-622-0699

#### **Central Office**

Ms. Roberta Broeker, Interim Director P.O. Box 270 Jefferson City, MO 65102-0270

Tel.: 1-888-ASK-MoDOT

Fax: 573-751-6555 www.modot.org

#### **Transportation Planning**

Ms. Machelle Watkins, Transportation Planning Director P.O. Box 270

Jefferson City, MO 65102-0270

Tel.: 573-526-1374 Fax: 573-526-8052

#### **Northeast District**

Ms. Paula Gough, District Engineer 1711 South Highway 61 Hannibal, MO 63401-6051

Tel.: 573-248-2490 Fax: 573-248-2467

#### **Central District**

Mr. David Silvester,
District Engineer
1511 Missouri Boulevard
P.O. Box 718

F.O. DOX /18

Jefferson City, MO 65102-0718

Tel.: 573-751-3322 Fax: 573-522-1059

### Southeast District

Mr. Mark Shelton, District Engineer 2675 North Main Street

St. Louis District

Mr. Greg Horn,

District Engineer

1590 Woodlake Drive

Tel.: 314-275-1500

Fax: 314-340-4119

Chesterfield, MO 63017-5712

P.O. Box 160

Sikeston, MO 63801-0160

Tel.: 573-472-5333 Fax: 573-472-5351

#### **Southwest District**

Ms. Becky Baltz, District Engineer

3025 East Kearney Street

P.O. Box 868

Springfield, MO 65801-0868

Tel.: 417-895-7600 Fax: 417-895-7711

# **Regional Planning Commissions and Metropolitan Planning Organizations Contact Information**

#### **Boonslick Regional Planning Commission**

Mr. Chuck Eichmeyer Interim Executive Director 111 Steinhagen P.O. Box 429

Warrenton, MO 63383-0429

Tel.: 636-456-3473 Fax: 636-456-2329

Email: chucke@boonslick.org

# **Columbia Area Transportation Study Organization**

Mr. Tim Teddy Director of Planning and Development City of Columbia 701 East Broadway, City Building P.O. Box 6015

Columbia, MO 65205-6015 Tel.: 573-874-7239

Fax: 573-874-7546

Email: ttteddy@gocolumbiamo.org

#### **Harry S Truman Coordinating Council**

Ms. Jill Cornett Executive Director 800 E. Pennell Carl Junction, MO 64834-9502

Tel.: 417-649-6400 Fax: 417-649-6409 Email: jcornett@hstcc.org

# **Bootheel Regional Planning and Economic Development Commission**

Mr. Stephen Duke Executive Director 105 E. North Main Dexter, MO 63841-1770 Tel.: 573-614-5178 Fax: 573-614-5182

Email: sduke@newwavecomm.net

# **East-West Gateway Council of Governments**

Mr. Jim Wild Interim Executive Director One Memorial Drive, Suite 1600 St. Louis, MO 63102-2451

Tel.: 314-421-4220 Fax: 314-421-6120

Email: Jim.Wild@ewgateway.org

# Joplin Area Transportation Study Organization

Mr. Troy Bolander Planning & Community Development Manager City of Joplin 602 South Main Street Joplin, MO 64801-2316 Tel.: 417-624-0820, ext. 510

Fax: 417-625-4738

Email: <a href="mailto:tbolande@joplinmo.org">tbolande@joplinmo.org</a>

# Capital Area Metropolitan Planning Organization

Ms. Janice McMillan
Director of Planning & Protective Services
City of Jefferson
320 East McCarty Street

Jefferson City, MO 65101-3198 Tel.: 573-634-6410

Fax: 573-634-6457

Email: jmcmillan@jeffcitymo.org

#### **Green Hills Regional Planning**

**Commission** Mr. Randy Ra

Mr. Randy Railsback Executive Director 1104 Main Street P.O. Box 28

Trenton, MO 64683-0028 Tel.: 660-359-5636 Fax: 660-359-3096

Email: randy@ghrpc.org

# **Kaysinger Basin Regional Planning Commission**

Mr. Austin Mount Executive Director 1701 North 2nd Street Clinton, MO 64735-1453 Tel.: 660-885-3393

Fax: 660-885-4166

Email: austin@kaysinger.com

# **Regional Planning Commissions and Metropolitan Planning Organizations Contact Information**

# Lake of the Ozarks Council of Local Governments

Ms. Linda Conner Executive Director P.O. Box 3553

Camdenton, MO 65020-3553

Tel.: 573-346-5692 Fax: 573-346-9686

Email: Linda.Conner@loclg.org

#### **Mid-America Regional Council**

Mr. David Warm Executive Director 600 Broadway, Suite 200 Kansas City, MO 64105-1659

Tel.: 816-474-4240 Fax: 816-421-7758 Email: dwarm@marc.org

# Northeast Missouri Regional Planning Commission

Mr. David Davison Executive Director 121 S. Cecil Street P.O. Box 248

Memphis, MO 63555-0248

Tel.: 660-465-7281 Fax: 660-465-7163

Email: davedavison@nemorpc.org

# Mark Twain Regional Council of Governments

Ms. Robin Simpson Executive Director 42494 Delaware Lane Perry, MO 63462-2129 Tel.: 573-565-2203 Fax: 573-565-2205

Email: simpsoncog@rallstech.com

# Mid-Missouri Regional Planning Commission

Mr. Edward Siegmund Executive Director 206 E. Broadway P.O. Box 140

Ashland, MO 65010-0140 Tel.: 573-657-9779 Fax: 573-657-2829

Email: edwardsiegmund@mmrpc.org

# Northwest Arkansas Regional Planning Commission

Mr. Jeff Hawkins Executive Director 1311 Clayton Street Springdale, AR 72762 Tel.: 479-751-7125 Fax: 479-751-7150

Email: jeff\_l\_hawkins@hotmail.com

#### **Meramec Regional Planning Commission**

Ms. Bonnie Prigge Executive Director 4 Industrial Drive

St. James, MO 65559-1689

Tel.: 573-265-2993 Fax: 573-265-3550

Email: BPrigge@meramecregion.org

#### **Mo-Kan Regional Council**

Mr. Tom Bliss Executive Director 224 N. 7th St.

St. Joseph, MO 64501-2309

Tel.: 816-233-3144 Fax: 816-233-8498 Email: tom@mo-kan.org

# Northwest Missouri Regional Council of Governments

Ms. Jackie Spainhower
Executive Director
114 West 3rd Street
Magnetilla, MO 64468, 23

Maryville, MO 64468-2237 Tel.: 660-582-5121

Fax: 660-582-7264

Email: jackie@nwmorcog.org

# **Regional Planning Commissions and Metropolitan Planning Organizations Contact Information**

#### Ozark Foothills Regional Planning Commission

Ms. Felicity Ray Executive Director 3019 Fair Street

Poplar Bluff, MO 63901-7044

Tel.: 573-785-6402 Fax: 573-686-5467 Email: felicity@ofrpc.org

# **South Central Ozark Council of Governments**

Mr. Johnny Murrell Executive Director 4407 County Road 2340

P.O. Box 100

Pomona, MO 65789-0100 Tel.: 417-256-4226

Fax: 417-256-6188

Email: jmurrell@scocog.org

# **Southwest Missouri Council of Governments**

Ms. Diane May Executive Director 901 S. National Avenue Springfield, MO 65897-0027

Tel.: 417-836-6900 Fax: 417-836-4146

Email: <u>dianemay@missouristate.edu</u>

#### **Ozarks Transportation Organization**

Mrs. Sara Fields Executive Director 205 Park Central East, Suite 205 Springfield, MO 65806-1308

Tel.: 417-865-3042 Fax: 417-862-6013

Email: sfields@ozarkstransportation.org

# Southeast Metropolitan Planning Organization

Ms. Molly Hood Executive Director 401 Independence

Cape Girardeau, MO 63703

Tel: 573-339-6327 Fax: 573-339-6303

Email: mhood@CityofCapeGirardeau.org

# St. Joseph Area Transportation Study Organization

Mr. Andy Clements
Asst. Director of Public Works &
Transportation
City of St. Joseph, City Hall
1100 Frederick Avenue
St. Joseph, MO 64501-2377

Tel.: 816-271-4653 Fax: 816-271-5355

Email: aclements@ci.st-joseph.mo.us

# **Pioneer Trails Regional Planning Commission**

Mr. Randy White Executive Director 802 S. Gordon St., Room 102

P.O. Box 123

Concordia, MO 64020-0123

Tel.: 660-463-7934 Fax: 660-463-7944

Email: randy@trailsrpc.org

# **Southeast Missouri Regional Planning and Economic Development Commission**

Mr. Chauncy Buchheit Executive Director 1 West St. Joseph Street

P.O. Box 366

Perryville, MO 63775-0366

Tel: 573-547-8357 Fax: 573-547-7283

Email: cbuchheit@semorpc.org

#### **Glossary of Acronyms**

AR-MO Northwest Arkansas Regional Planning Commission
CAMPO Capital Area Metropolitan Planning Organization
CATSO Columbia Area Transportation Study Organization

CE Construction Engineering

DED Department of Economic Development

DEMO Demonstration

**EWGCOG** East-West Gateway Council of Governments

FFY Federal Fiscal Year (ex. October 2000 - September 2001)

FHWA Federal Highway Administration FTA Federal Transit Administration ITS Intelligent Transportation System

JATSO Joplin Area Transportation Study Organization

LRTP Long-Range Transportation Plan
MARC Mid-America Regional Council
MPO Metropolitan Planning Organization

NHPP National Highway Performance Program OTO Ozarks Transportation Organization

PE Preliminary Engineering

R/W Right of Way

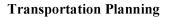
SEMPO Southeast Metropolitan Planning Organization SFY State Fiscal Year (ex. July 2000 - June 2001)

SJATSO St. Joseph Area Transportation Study Organization STIP Statewide Transportation Improvement Program

STP Surface Transportation Program


TEA-21 Transportation Efficiency Act for the Twenty-first Century

TIP Transportation Improvement Program
TMA Transportation Management Area



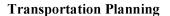


			YEAR PROJECT	
		Prior Prog.	7/2015- 6/2016	7/2016- 6/2020
County: Andrew Route: IS 29 Job No: 113109 Anticipated Federal Category: NHPP	Scoping for bridge improvements over Hopkins Creek 0.2 mile south of Rte. T, near Amazonia. Project involves bridges A1293 in the northbound and southbound lanes.  Fed State Local 2 1 0 Future Cost: 1,001 - 2,000	0	3	0
County: <b>Atchison</b> Route: <b>US 136</b> Anticipated Federal Category: <b>NHPP</b>	Scoping to replace bridge over East Fork Little Tarkio Creek 0.5 miles west of the Nodaway County line. Project involves bridge J0023.  Fed State Local 2 1 0 Future Cost: 301 - 1,000	0	3	0
County: Atchison Route: IS 29 Job No: 113110 Anticipated Federal Category: NHPP	Scoping for bridge improvements over the Nishnabotna River 1 mile south of the Iowa State Line. Involves bridges A2369 in the northbound and the southbound lanes.  Fed State Local 2 1 0 Future Cost: 1,001 - 2,000	0	3	0
County: Buchanan Route: US 36 Job No: 1P0862 Anticipated Federal Category: NHPP	Scoping for pavement improvements from Missouri River bridge to 0.75 mile east of Rte. AC in St. Joseph.  Fed State Local  2 0 0  Future Cost: 2,001 - 5,000	15	2	0
County: Carroll Route: MO 10 Job No: 1P3108 Anticipated Federal Category: NHPP	Scoping for pavement improvements from Ray County to Rte. 65 near Carrollton.  Fed State Local 2 0 0 Future Cost: 1,001 - 2,000	0	2	0
County: Carroll Route: US 24 Job No: 2P2211 Anticipated Federal Category: NHPP	Scoping for resurfacing and shoulder improvements from 1.9 miles east of Rte. 41, near Dewitt, to Rte. 5 in Keytesville.  Fed State Local 2 0 0 Future Cost: 2,001 - 5,000	26	2	0
County: Chariton Route: US 24 Job No: 2P2183 Anticipated Federal Category: NHPP	Scoping for bridge improvements to the overflow structure of the Middle Fork Chariton River, 1.5 miles east of Rte. 129 near Salisbury. Project involves bridge G0891.  Fed State Local 2 1 0 Future Cost: 2,001 - 5,000	25	3	0
County: Clinton Route: US 169 Job No: 1P3103 Anticipated Federal Category: NHPP	Scoping for bridge improvements over Castille Creek 1 mile southeast of Gower. Project involves bridge L0697.  Fed State Local 2 1 0 Future Cost: 2,001 - 5,000	0	3	0





		STATE FISCAL	YEAR PROJECT	
		Prior Prog.	7/2015- 6/2016	7/2016- 6/2020
County: <b>Dekalb</b> Route: <b>MO 31</b> Anticipated Federal Category: <b>S.T.P.</b>	Scoping for pavement improvements from Rte. 169 to Rte. 36 near Clarksdale.  Fed State Local 2 0 0 Future Cost: 2,001 - 5,000	0	2	0
County: <b>Dekalb</b> Route: <b>US 36</b> Anticipated Federal Category: <b>NHPP</b>	Scoping for at-grade median intersection improvements in DeKalb County between Rte. 31 and Cameron.  Fed State Local 2 1 0 Future Cost: 2,001 - 5,000	0	3	0
County: <b>Dekalb</b> Route: <b>US 36</b> Anticipated Federal Category: <b>NHPP</b>	Scoping for pavement improvements from east of Rte. 31 to Rte. 33 (north) near Osborn.  Fed State Local 2 0 0 Future Cost: 2,001 - 5,000	0	2	0
County: Gentry Route: US 169 Job No: 1P2208 Anticipated Federal Category: S.T.P.	Scoping for pavement improvements from Rte. 136, in Stanberry, to Rte. 31 in Dekalb County.  Fed State Local 2 0 0 Future Cost: 2,001 - 5,000	1	2	0
County: <b>Gentry</b> Route: <b>US 169</b> Job No: <b>1P3106</b> Anticipated Federal Category: <b>NHPP</b>	Scoping for bridge improvements over Middle Fork Grand River, 0.6 mile east of Rte. YY near Gentry. Project involves bridge A0729.  Fed State Local 2 1 0 Future Cost: 301 - 1,000	0	3	0
County: Holt Route: US 159 Job No: 1P3117 Anticipated Federal Category: NHPP	Scoping for pavement improvements from Rte. 59 to the Missouri River.  Fed State Local 2 1 0 Future Cost: 1,001 - 2,000	0	3	0
County: Holt Route: IS 29 Job No: 1I3111 Anticipated Federal Category: NHPP	Scoping for bridge improvements over Rte. 59 near Craig. Project involves bridges A1907 in the northbound and the southbound lanes.  Fed State Local 2 1 0 Future Cost: 1,001 - 2,000	0	3	0
County: <b>Holt</b> Route: <b>IS 29</b> Job No: <b>1I3112</b> Anticipated Federal Category: <b>NHPP</b>	Scoping for bridge improvements over the Tarkio River 3.4 miles north of Rte. 59 near Craig. Project involves bridges A2706 in the northbound and southbound lanes.  Fed State Local 2 1 0 Future Cost: 1,001 - 2,000	0	3	0





			YEAR PROJECT	
		(	(ENGINEERING)	
		Prior Prog.	7/2015- 6/2016	7/2016- 6/2020
County: Holt Route: IS 29 Job No: 1I3113	Scoping for bridge improvements over Little Tarkio Creek 1.7 miles south of Rte. 59 near Craig. Project involves bridges A1909 in the northbound and southbound lanes.		3	0
Anticipated Federal Category: NHPP	Fed State Local			
	2 1 0 Future Cost: 1,001 - 2,000			
County: Livingston Route: US 65 Job No: 1P3114	Scoping for bridge improvements over the Grand River 1.3 miles south of Rte. 36 near Chillicothe. Project	0	3	0
Anticipated Federal Category: NHPP	involves bridge A1249.  Fed State Local			
, and exputed a category. This	2 1 0			
	Future Cost: <b>2,001 - 5,000</b>			
County: Nodaway Route: US 136 Job No: 1P3107	Scoping for bridge improvements over Mozingo Creek 1 mile east of Rte. F near Maryville. Project involves bridge H0512.	0	3	0
Anticipated Federal Category: <b>NHPP</b>	Fed State Local			
	2 1 0 Future Cost: 301 - 1,000			
County: <b>Nodaway</b>	Scoping for pavement improvements from north of Rte. A (Nodaway Co.) to Rte. 48 (Andrew Co.)	0	2	0
Route: <b>US 71</b> Job No: <b>1P3102</b>	Fed State Local			
Anticipated Federal Category: NHPP	2 0 0 Future Cost: 2,001 - 5,000			
County: Putnam Route: US 136 Job No: 1P3067	Scoping to replace bridge over Locust Creek, 1 mile east of Rte. E near Unionville. Project involves bridge	0	3	0
Anticipated Federal Category: NHPP	J0406.  Fed State Local			
Anticipated rederal Category. Wifer	2 1 0			
	Future Cost: 1,001 - 2,000			
County: Putnam	Scoping to replace bridge over Elm Branch 1.1 miles east of Rte. 139. Project involves bridge J0400.	25	3	0
Route: <b>US 136</b> Job No: <b>2P2186</b>	Fed State Local  2 1 0			
Anticipated Federal Category: NHPP	Future Cost: <b>301 - 1,000</b>			
County: <b>Putnam</b>	Scoping to improve pavement condition from Rte. 136 at Unionville to Rte. 6 near Milan.	6	2	0
Route: <b>MO 5</b> Job No: <b>1P3073</b>	Fed State Local			
Anticipated Federal Category: <b>S.T.P.</b>	2 0 0 Future Cost: 2,001 - 5,000			
County: Sullivan Route: MO 6 Job No: 1P3077	Scoping to replace bridge over West Yellow Creek, 0.5 mile east of Rte. P near Milan. Project involves bridge L0796.	6	3	0
Anticipated Federal Category: NHPP	Fed State Local			
	2 1 0			
	Future Cost: <b>301 - 1,000</b>			



#### **Transportation Planning**

P.O. Box 270 Jefferson City, MO 65102

					STATE FISCAL	YEAR PROJECT (ENGINEERING)			
							Prior Prog.	7/2015- 6/2016	7/2016- 6/2020
County: Sullivan Route: MO 6 Job No: 2P0470	Scoping for bridge improvinvolves bridge 10379.	ements over	er West Locu	st Creek, 1.3 ı	niles west of Rte. Z near	Humphreys. Project	0	3	0
Anticipated Federal Category: <b>NHPP</b>		Fed <b>2</b>		State 1 F	Local <b>0</b> uture Cost: <b>2,001 - 5,000</b>				
	AC-State <b>0</b>	Fed <b>50</b>	State 17	Local <b>0</b>	District Eng	gineering Total:	104	67	0


6/10/15 Section 3 - 4 District Northwest Dollars In Thousands



#### **Transportation Planning**


# 2016 - 2020 Scoping and Design Projects

	_	2016	2017	2018	2019	2020
	State	17	0	0	0	0
	AC-State	0	0	0	0	0
	Local	0	0	0	0	0
	Sub-total State	17	0	0	0	0
Federal						
	Sub-total Federal	50	0	0	0	0
	Grand Total	67	0	0	0	0





		STATE FISCAL YEAR PROJECT BUDGET (ENGINEERING)		
		Prior Prog.	7/2015- 6/2016	7/2016- 6/2020
County: Audrain Route: MO 19 Job No: 2P3101	Scoping for pavement improvements from Rte. 54 south junction to 0.2 mile north of Rte. B near Montgomery City.	0	2	0
Anticipated Federal Category: <b>S.T.P.</b>	Fed         State         Local           2         0         0           Future Cost: 2,001 - 5,000			
County: Knox Route: MO 15 Job No: 2P3103	Scoping for pavement improvements from Rte. 6 north jct. at Edina (Knox Co.) to Rte. 168 at Shelbyville (Shelby Co.).	0	2	0
Anticipated Federal Category: <b>S.T.P.</b>	AC-State State Local 2 0 0 Future Cost: 2,001 - 5,000			
County: Knox Route: MO 6 Job No: 2P3105 Anticipated Federal Category: NHPP	Scoping for pavement improvements from Rte. 15 at Edina (Knox Co.) to Rte. DD near LaBelle (Lewis Co.).  AC-State State Local 0 0 Future Cost: 1,001 - 2,000	0	2	0
County: Lincoln Route: MO 47 Job No: 2P3014	Scoping for pavement and shoulder improvements from 0.3 mile west of Rtes. H and J in Troy to Rtes. A and D in Hawk Point.	12	2	0
Anticipated Federal Category: <b>S.T.P.</b>	AC-State State Local  2 0 0 Future Cost: 5,001 - 10,000			
County: Lincoln Route: US 61 Job No: 2P3097	Scoping for pavement improvements on southbound lanes from Rte. E to the St. Charles County line near Moscow Mills.	0	2	0
Anticipated Federal Category: NHPP	Fed         State         Local           2         0         0           Future Cost:         2,001 - 5,000			
County: Lincoln Route: US 61 Job No: 2P3098 Anticipated Federal Category: NHPP	Scoping for pavement improvements on northbound lanes from the St. Charles County line to Rte. V near Troy.  Fed State Local 2 0 0  Future Cost: 2,001 - 5,000	0	2	0
County: Lincoln Route: MO 79 Job No: 2P3085	0	5	0	
Anticipated Federal Category: <b>NHPP</b>	Fed         State         Local           4         1         0           Future Cost: 301 - 1,000			





		STATE FISCAL YEAR PROJECT BUDGETING (ENGINEERING)		
		Prior Prog.	7/2015- 6/2016	7/2016- 6/2020
County: Macon Route: US 36 Job No: 2P3099 Anticipated Federal Category: NHPP	Scoping for pavement improvements on eastbound lanes from 0.5 mile west of Rte. C to 0.1 mile east of Kellogg  Ave. near Macon.  Fed State Local  2 0 0  Future Cost: 1,001 - 2,000		2	0
County: <b>Macon</b> Route: <b>US 36</b> Job No: <b>2P3100</b> Anticipated Federal Category: <b>NHPP</b>	Scoping for pavement improvements on westbound lanes from 0.9 mile east of Rte. 36 to 1.7 miles west of Rte.  O near Bevier.  Fed State Local 2 0 0  Future Cost: 2,001 - 5,000	0	2	0
County: Macon Route: US 63 Job No: 2P3042 Anticipated Federal Category: NHPP	Scoping for interchange improvements at Rte. 36 in Macon.  AC-State State Local 0 0 Future Cost: 301 - 1,000	4	2	0
County: Marion Route: US 61 Job No: 3P2226 Anticipated Federal Category: NHPP	Scoping for pavement improvements from 0.4 mile north of Rte. 168 to just north of Warren Barrett Drive in Hannibal.  Fed State Local 2 0 0 Future Cost: 1,001 - 2,000	29	2	0
County: Montgomery Route: MO 19 Job No: 2P3090 Anticipated Federal Category: NHPP	Scoping for bridge improvements over I-70 near New Florence. Project involves bridge A0986.  Fed State Local 2 0 0  Future Cost: 1,001 - 2,000	0	2	0
County: <b>Pike</b> Route: <b>US 54</b> Anticipated Federal Category: <b>NHPP</b>	Environmental Assessment and location study for Champ Clark Bridge over Mississippi River at Louisiana.  Project involves bridge K0932. Potential Design/Build project.  Fed State Local 8 2 0  Future Cost: 0  Federal Oversight		10	0
County: Schuyler Route: US 63 Job No: 2P2194 Anticipated Federal Category: NHPP	Scoping for bridge improvements over North Fork Middle Fabius River 1.6 miles north of Rte. 136 near  Lancaster. Project involves bridge L0136.  Fed State Local 2 0 0  Future Cost: 301 - 1,000	16	2	0



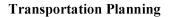
#### **Transportation Planning**

_								STATE FISCAL	YEAR PROJECT	
									7/2015-	7/2016-
		,						Prior Prog.	6/2016	6/2020
County: Scotland Scoping for bridge improvements over Wyaconda River 0.1 mile south of Rte. BB near Memphis. Project involves bridge H0857.							r Memphis. Project	0	2	0
Anticipated Federal Category: NHPP	· ·		Fed <b>2</b>		State <b>0</b>	Local <b>0</b>				
							Future Cost: <b>301 - 1,000</b>			
County: Shelby		Scoping for pavement im	provements	s from Rte. 16	8 at Shelbyv	ille to just north of Rte	e. 36 at Shelbina.	0	2	0
Route: MO 15 Job	No: <b>2P3104</b>			AC-Stat	e	State	Local			
Anticipated Federal Category: S.T.P.			2		0	0				
							Future Cost: <b>2,001 - 5,000</b>			
		AC-State <b>10</b>	Fed <b>30</b>	State 3	Local <b>0</b>	District E	ngineering Total:	326	43	0



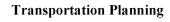
#### **Transportation Planning**

	_	2016	2017	2018	2019	2020
	State	3	0	0	0	0
	AC-State	10	0	0	0	0
	Local	0	0	0	0	0
	Sub-total State	13	0	0	0	0
Federal						
	Sub-total Federal	30	0	0	0	0
	Grand Total	43	0	0	0	0





		1	. YEAR PROJEC <sup>*</sup> (ENGINEERING	
		Prior Prog.	7/2015- 6/2016	7/2016- 6/2020
County: Johnson Route: MO 58 Job No: 4P1431 Anticipated Federal Category: NHPP	Scoping for bridge improvements over Briar Creek 2 miles south of Rte. 50. Project involves bridge K0384.  Fed State Local 2 0 0 Future Cost: 301 - 1,00	19 0	2	0
County: Lafayette Route: MO 13 Job No: 4P2333 Anticipated Federal Category: NHPP	Scoping for roadway improvements from I-70 in Higginsville to the Warrensburg north loop.  Fed State Local  8 2 0  Future Cost: 25,001 - 50,00	56	5	5
County: Lafayette Route: MO 131 Job No: 353041 Anticipated Federal Category: S.T.P.	Scoping for intersection improvements at Rte. 40 in Odessa.  Fed State Local 4 0 0 0 Future Cost: 1-30	188	2	2
County: Lafayette Route: IS 70 Job No: 3I3010 Anticipated Federal Category: NHPP	Scoping for bridge improvements at Rte. E. Project involves bridge A0077.  Fed State Local 8 2 0 Future Cost: 1,001 - 2,00	<b>-1</b>	5	5
County: Lafayette Route: IS 70 Job No: 313047 Anticipated Federal Category: NHPP	Scoping for pavement improvements from Johnson Drive in Odessa to Rte. 13 in Higginsville.  Fed State Local 8 2 0  Future Cost: 5,001 - 10,000	0	5	5
County: Pettis Route: US 50 Job No: 5P0626 Anticipated Federal Category: NHPP	Scoping for future corridor improvements from Sedalia to west of Syracuse.  Fed State Local 4 0 0  Future Cost: 25,001 - 50,00  Federal Oversigh	7	2	2
County: Saline Route: US 65 Job No: 3P3049 Anticipated Federal Category: NHPP	Scoping for intersection improvements at Fairground Rd. in Marshall.  Fed State Local  60 15 0  Future Cost: 301 - 1,00	0	75	0
County: Saline Route: IS 70 Job No: 313046 Anticipated Federal Category: NHPP	Scoping for pavement improvements from Rte. Y to the Blackwater River Bridge.  Fed State Local  8 2 0  Future Cost: 5,001 - 10,00	0	5	5





P.O. Box 270 Jefferson City, MO 65102

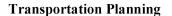
							STATE FISCAL YEAR PROJECT BUDGET (ENGINEERING)			
								Prior Prog.	7/2015- 6/2016	7/2016- 6/2020
County: Various Route: Various	Job No: <b>3P3030</b>	Scoping for bridge impro	vements at v		ary locations	•		35	2	2
Anticipated Federal Category: NHPP				Fed <b>4</b>		State 0	Local <b>0</b> Future Cost: <b>301 - 1.000</b>			
		AC-State	Fed <b>106</b>	State 23	Local <b>0</b>		ineering Total:	503	103	26

6/10/15 Section 3 - 11 District Kansas City Dollars In Thousands



#### **Transportation Planning**

	_	2016	2017	2018	2019	2020
	State	19	4	0	0	0
	AC-State	0	0	0	0	0
	Local	0	0	0	0	0
	Sub-total State	19	4	0	0	0
Federal						
	Sub-total Federal	84	22	0	0	0
	Grand Total	103	26	0	0	0






P.O. Box 270 Jefferson City, MO 65102

Д				YEAR PROJECT	
			Prior Prog.	7/2015- 6/2016	7/2016- 6/2020
County: <b>Cass</b> Route: <b>IS 49</b> Anticipated Federal Category: <b>NH</b>	Job No: <b>412291</b> <b>PP</b>	Scoping for capacity improvements from 155th Street to North Cass Parkway in Belton.  Fed State Local 8 2 0  Future Cost: 25,001 - 50,000  Federal Oversight	1	5	5
County: <b>Cass</b> Route: <b>IS 49</b> Anticipated Federal Category: <b>NH</b>	Job No: <b>4 3129</b> <b>PP</b>	Scoping for interchange improvements at Rte. 58 in Belton.  Fed State Local 40 10 0 Future Cost: 15,001 - 25,000	0	50	0
County: <b>Clay</b> Route: <b>MO 152</b> Anticipated Federal Category: <b>NH</b>	Job No: <b>453083</b> <b>PP</b>	Scoping for interchange improvements at I-35 in Liberty. Project involves bridge A0495.  Fed State Local 4 0 Future Cost: 10,001 - 15,000  Federal Oversight	1	2	2
County: <b>Clay</b> Route: <b>US 169</b> Anticipated Federal Category: <b>NH</b>	Job No: <b>453085</b> <b>PP</b>	Scoping for bridge improvements over the Missouri River. Project involves the Broadway Bridge A4649.  Fed State Local 2 0 0  Future Cost: 50,001 - 75,000  Federal Oversight	1	2	0
County: <b>Clay</b> Route: <b>US 169</b> Anticipated Federal Category: <b>NH</b>	Job No: <b>453088</b> <b>PP</b>	Scoping for operational corridor improvements from I-29 to 68th Street in Kansas City.  Fed State Local  4 0 0 0  Future Cost: 10,001 - 15,000	180	2	2
County: <b>Clay</b> Route: <b>IS 29</b> Anticipated Federal Category: <b>NH</b>	Job No: <b>4 3087</b> <b>PP</b>	Scoping for operational corridor improvements from Rte. 210 to I-635 in Kansas City.  Fed State Local  4 0 Future Cost: 25,001 - 50,000  Federal Oversight	1	2	2
County: <b>Clay</b> Route: <b>IS 29</b> Anticipated Federal Category: <b>NH</b> I	Job No: <b>4 3120</b> <b>PP</b>	Scoping for pavement improvements from Vivion Road to I-29/35 interchange in Kansas City.  Fed State Local  8 2 0  Future Cost: 2,001 - 5,000	0	5	5

6/10/15 Section 3 - 13 District Kansas City (TMA) Dollars In Thousands






P.O. Box 270 Jefferson City, MO 65102

			YEAR PROJEC	T BUDGETING
		Prior Prog.	7/2015- 6/2016	7/2016- 6/2020
County: Clay Route: MO 291 Job No: 4P3099 Anticipated Federal Category: NHPP	Scoping for corridor improvements from Ash to I-435 in Kansas City.  Fed State Local 4 0 0 Future Cost: 25,001 - 50,00	45	2	2
County: Clay Route: IS 35 Job No: 412006 Anticipated Federal Category: NHPP	Scoping to determine need for interchange south of Rte. 92 at 19th Street in Kearney.  Fed State Local 2 0 0  Future Cost: 10,001 - 15,000  Federal Oversight	7	2	0
County: Jackson Route: US 24 Job No: 4P3015 Anticipated Federal Category: NHPP	Scoping for bridge improvements at the Union Pacific Railroad, Drainage Ditch and Fire Prairie Creek near  Buckner. Project involves bridges J0806, J0807, J0810 and J0844.  Fed State Local 2 0 0  Future Cost: 2,001 - 5,00	24	2	0
County: Jackson Route: IS 29 Job No: 4I3127 Anticipated Federal Category: NHPP	Scoping for pavement improvements from Rte. 24 to I-70 in Kansas City.  Fed State Local 8 2 0  Future Cost: 5,001 - 10,00	0	5	5
County: Jackson Route: MO 291 Job No: 4P3128 Anticipated Federal Category: NHPP	Scoping for pavement improvements from I-470 to Rte. 50.  Fed State Local 8 2 0  Future Cost: 2,001 - 5,00	0	10	0
County: Jackson Route: IS 435 Job No: 412337 Anticipated Federal Category: NHPP	Scoping for corridor improvements from the Kansas State line to just west of I-49.  Fed State Local 2 0 Future Cost: 10,001 - 15,00	7	2	0
County: Jackson Route: IS 435 Job No: 4I3123 Anticipated Federal Category: NHPP	Scoping for pavement improvements from Rte. W, Bannister Road, to the Kansas State line.  Fed State Local  8 2 0  Future Cost: 5,001 - 10,00	0	5	5
County: Jackson Route: IS 435 Job No: 4l3126 Anticipated Federal Category: NHPP	Scoping for pavement improvements from Rte. 78 to Raytown Road in Kansas City.  Fed State Local 8 2 0  Future Cost: 5,001 - 10,000	0	5	5

6/10/15 Section 3 - 14 District Kansas City (TMA) Dollars In Thousands






P.O. Box 270 Jefferson City, MO 65102

							YEAR PROJECT ENGINEERING)	
						Prior Prog.	7/2015- 6/2016	7/2016- 6/2020
County: <b>Jackson</b>		Scoping for pavement improvements 1	from Raytown Road to	Rte. 291 in Lees Summ	it.	0	5	5
Route: <b>IS 470</b>	Job No: <b>4l3119</b>		Fed	State	Local			
Anticipated Federal Category: <b>NH</b>	IPP		8	2	0 Future Cost: <b>5,001 - 10,000</b>			
County: Jackson		Scoping for the conversion of the oute				865	100	10
Route: <b>OR 49</b> Anticipated Federal Category: <b>NH</b>	Job No: <b>4P2237</b>	Blue Ridge Boulevard and on the west Grandview.	outer road from Blue	Ridge Boulevard to 0.5	mile north of Rte. 150 in			
Anticipated rederat category. 1411		Grandview.	Fed	State	Local			
			88	22	0			
				1	Future Cost: <b>25,001 - 50,000</b>			
					Federal Oversight			
County: Jackson		Scoping for corridor Improvements fro	-			360	5	5
	Job No: <b>4P2336</b>		Fed <b>8</b>	State 2	Local 0			
Anticipated Federal Category: <b>NH</b>	IPP		0	<del>-</del>	Future Cost: <b>50,001 - 75,000</b>			
					Federal Oversight			
Country lealers						17	5	F
County: <b>Jackson</b> Route: <b>US 50</b>	Job No: <b>4P3009</b>	Scoping for bridge improvements at C A2482.	hipman Road in Lee's	Summit. Project involv	es bridges A3262 and	1/	5	5
Anticipated Federal Category: <b>NH</b>	IPP		Fed	State	Local			
			8	2	0			
					Future Cost: <b>1,001 - 2,000</b>			
County: <b>Jackson</b> Route: <b>US 50</b>	lob No: <b>4P3096B</b>	Scoping for interchange improvement			T 1	210	5	5
Anticipated Federal Category: State	•		Fed <b>0</b>	State 10	Local <b>0</b>			
Anticipated Federal Category. <b>Sta</b>	ite				Future Cost: <b>1,001 - 2,000</b>			
County: Jackson		Second tier environmental impact stat	ement from the dowr	town loop in Kansas Ci	ty to west of the I-435	2,480	5	0
Route: IS 70	Job No: <b>4l1486C</b>	interchange.						
Anticipated Federal Category: <b>NH</b>	IPP		Fed <b>4</b>	State 1	Local <b>0</b>			
			4	1	Future Cost: > 100,000			
					Federal Oversight			
					i ederat Oversignit			

6/10/15 Section 3 - 15 District Kansas City (TMA) Dollars In Thousands

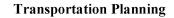




P.O. Box 270 Jefferson City, MO 65102

			YEAR PROJECT	
		Prior Prog.	7/2015- 6/2016	7/2016- 6/2020
County: <b>Jackson</b> Route: <b>IS 70</b> Anticipated Federal Category: <b>NHPP</b>	Scoping for interchange improvements at I-435 within the limits of Kansas City.  Fed State Local 9 1 0  Future Cost: 25,001 - 50,000  Federal Oversight	1,757	10	0
County: Jackson Route: IS 70 Job No: 41229 Anticipated Federal Category: NHPP	Scoping for capacity improvements from Rte. 7 in Blue Springs to Rte. F in Oak Grove.  Fed State Local 13 2 0  Future Cost: 50,001 - 75,000  Federal Oversight	85	5	10
County: Jackson Route: IS 70 Job No: 4I302 Anticipated Federal Category: NHPP	Scoping for bridge improvements on overhead structures at various locations.  Fed State Local  8 2 0  Future Cost: 15,001 - 25,000  Federal Oversight	40	5	5
County: <b>Jackson</b> Route: <b>IS 70</b> Job No: <b>4l312</b> Anticipated Federal Category: <b>NHPP</b>	Scoping for pavement improvements from Manchester Trafficway to Sterling Road in Kansas City.  Fed State Local  8 2 0  Future Cost: 5,001 - 10,000	0	5	5
County: <b>Jackson</b> Route: <b>IS 70</b> Job No: <b>4l312</b> Anticipated Federal Category: <b>NHPP</b>	Scoping for pavement improvements from the Kansas State line to Manchester Trafficway.  Fed State Local  8 2 0  Future Cost: 5,001 - 10,000	0	5	5
County: Platte Route: IS 29 Job No: 4I308 Anticipated Federal Category: NHPP	Scoping to improve interchange at Rte. 45 in Kansas City. Project involves bridge A1159.  Fed State Local 96 24 0  Future Cost: 1,001 - 2,000  Federal Oversight	45	100	20
County: <b>Platte</b> Route: <b>IS 435</b> Job No: <b>4l312</b> Anticipated Federal Category: <b>NHPP</b>	Scoping for pavement improvements from I-29 to Cookingham Drive in Kansas City.  2 Fed State Local 8 2 0  Future Cost: 5,001 - 10,000	0	5	5

6/10/15 Section 3 - 16 District Kansas City (TMA) Dollars In Thousands





P.O. Box 270 Jefferson City, MO 65102


								STATE FISCAL YEAR PROJECT BUDGET		
								(	ENGINEERING)	)
									7/2015-	7/2016-
								Prior Prog.	6/2016	6/2020
County: Various Scoping for bridge improvements at various locations in the urban Kansas City District.								45	5	5
Route: Various Jo	ob No: <b>4P3093</b>		Fed State Local							
Anticipated Federal Category: NHP	P			8		2	0			
Future Cost: <b>2,001 - 5,000</b>										
		AC-State	Fed	State	Local					
		0	386	98	0	District Engi	neering Total:	6,840	366	118

6/10/15 Section 3 - 17 District Kansas City (TMA) Dollars In Thousands



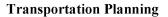
#### **Transportation Planning**

	_	2016	2017	2018	2019	2020
	State	73	25	0	0	0
	AC-State	0	0	0	0	0
	Local	0	0	0	0	0
	Sub-total State	73	25	0	0	0
Federal						
	Sub-total Federal	293	93	0	0	0
	Grand Total	366	118	0	0	0






			YEAR PROJECT ENGINEERING)	
		Prior Prog.	7/2015- 6/2016	7/2016- 6/2020
County: <b>Boone</b> Route: <b>MO 124</b> Job No: <b>553053</b> Anticipated Federal Category: <b>NHPP</b>	Scoping for bridge improvements over Grindstone Creek, 0.5 mile east of Hopper Road. Project involves bridge S0352.  Fed State Local 1 0 0 Future Cost: 301 - 1,000		1	0
County: <b>Boone</b> Route: <b>RP IS70W TO LP70W</b> Job No: <b>5I3107</b> Anticipated Federal Category: <b>NHPP</b>	Scoping for bridge improvements over I-70 in Columbia. Project involves bridge L0928.  Fed State Local 9 1 0 Future Cost: 2,001 - 5,000	0	10	0
County: <b>Boone</b> Route: <b>MO 740</b> Job No: <b>550636</b> Anticipated Federal Category: <b>S.T.P.</b>	Scoping for extension of corridor from Rte. 63 to I-70 at Lake of the Woods in Columbia.  Fed State Local 8 2 0  Future Cost: 50,001 - 75,000  Federal Oversight	1,578	10	0
County: Callaway Route: US 54 Job No: 5P3119 Anticipated Federal Category: NHPP	Scoping for preventative maintenance on bridges L0964, H0284, A2109, A2110, A2111, A2112, A2911, and A2913 near Fulton.  Fed State Local 16 4 0 Future Cost: 2,001 - 5,000	0	20	0
County: Callaway Route: OR 70 Job No: 5S3055 Anticipated Federal Category: NHPP	Scoping for bridge improvements over Whetstone Creek east of Rte. Z. Project involves bridge G0701.  Fed State Local  1 0 0  Future Cost: 301 - 1,000	32	1	0
County: Callaway Route: RT O Job No: 553058 Anticipated Federal Category: NHPP	Scoping for bridge improvements over Crows Fork Creek and Auxvasse Creek east of Fulton. Project involves bridges A1959 and A1960.  Fed State Local 1 0 0 0  Future Cost: 301 - 1,000	15	1	0
County: Camden Route: MO 5 Job No: 5P3126 Anticipated Federal Category: NHPP	Scoping for pavement improvements on the southbound and northbound lanes from 0.6 mile north of Pier  Thirty One Road to near Rte. 7 south junction.  Fed State Local 8 2 0  Future Cost: 1,001 - 2,000	0	10	0






		I .	YEAR PROJECT	
		Prior Prog.	7/2015- 6/2016	7/2016- 6/2020
County: Camden Route: US 54 Job No: 5P3125	Scoping for pavement improvements from Hickory County to 0.2 mile west of Sunny Slope Drive near Camdenton.	0	25	0
Anticipated Federal Category: NHPP	Fed       State       Local         20       5       0         Future Cost: 2,001 - 5,000			
County: Camden Route: RT J Job No: 550276 Anticipated Federal Category: NHPP	Scoping for bridge improvements over Niangua and Rainwater Branch 3.6 miles south of Rte. 7. Project involves bridges S-391 and S-392.  Fed State Local 1 0 0  Future Cost: 2,001 - 5,000	27	1	0
County: Camden Route: RT V Job No: 553051 Anticipated Federal Category: NHPP	Scoping for bridge improvements over Linn Creek in Linn Creek. Project involves bridge W0251.  Fed State Local  1 0 0  Future Cost: 301 - 1,000	20	1	0
County: Cole Route: US 50 Job No: 5P3056 Anticipated Federal Category: NHPP	Scoping for intersection improvements at Liberty Road in Jefferson City.  Fed State Local 6 2 0  Future Cost: 301 - 1,000	12	8	0
County: Cole Route: US 50 Job No: 5P3127 Anticipated Federal Category: NHPP	Scoping for pavement improvements on the eastbound and westbound lanes from the Moreau River at  Jefferson City to near the Osage River.  Fed State Local 16 4 0  Future Cost: 2,001 - 5,000	0	20	0
County: Cole Route: US 54 Job No: 5P3118 Anticipated Federal Category: NHPP	Scoping for pavement improvements on the eastbound and westbound lanes from near Stadium Boulevard in Jefferson City to the Missouri River.  Fed State Local 8 2 0 Future Cost: 301 - 1,000	0	10	0
County: Cole Route: US 54 Job No: 5P3121 Anticipated Federal Category: NHPP	Scoping for pavement improvements on the eastbound and westbound lanes from Rte. E. to near Stadium  Boulevard in Jefferson City.  Fed State Local 20 5 0  Future Cost: 2,001 - 5,000	0	25	0
County: Cole Route: US 54 Job No: 5P3128 Anticipated Federal Category: NHPP	Scoping for pavement improvements on the eastbound and westbound lanes from Miller County to Rte E.  Fed State Local 20 5 0  Future Cost: 2,001 - 5,000	0	25	0






			1	YEAR PROJECT ENGINEERING)	
			Prior Prog.	7/2015- 6/2016	7/2016- 6/2020
County: Cole		Scoping for safety improvements at the intersection of Rte. M and Rte. W in Wardsville.	35	5	0
Route: <b>RT B</b>	Job No: <b>552234</b>	Fed State Local			
Anticipated Federal Category:	Safety	4 1 0 Future Cost: 301 - 1,000			
County: Cooper Route: IS 70	Job No: <b>5l3000</b>	Scoping for partial repainting of bridge and replacement of expansion devices over the Missouri River. Project	49	2	0
Anticipated Federal Category:	•	involves bridge L0962.  Fed State Local			
/ which pated i ederal edeegory.	141111	2 0 0			
		Future Cost: <b>5,001 - 10,000</b>			
County: <b>Cooper</b>		Scoping for replacement of median drainage culverts in Cooper, Boone and Callaway Counties.	0	371	0
Route: IS 70	Job No: <b>5l3136</b>	Fed State Local			
Anticipated Federal Category:	NHPP	334 37 0			
		Future Cost: <b>2,001 - 5,000</b>			
County: Cooper		Scoping for bridge improvements over the Lamine River. Project involves bridge G0366.	20	1	0
Route: RT M	Job No: <b>553076</b>	Fed State Local  1 0 0			
Anticipated Federal Category:	NHPP	Future Cost: 1,001 - 2,000			
County: Crawford		Scoping for bridge improvements over Crooked Creek, 2 miles north of Rte. VV. Project involves bridge H0732.	16	1	1
Route: MO 19	Job No: <b>5S3040</b>	Fed State Local			
Anticipated Federal Category:	NHPP	2 0 0			
		Future Cost: <b>301 - 1,000</b>			
County: <b>Dent</b>		Scoping for bridge improvements over Dry Valley Creek. Project involves bridge J0216.	0	10	0
Route: MO 32	Job No: <b>5P3104</b>	Fed State Local			
Anticipated Federal Category:	NHPP	8 2 0 Future Cost: 301 - 1,000			
County: Gasconade			0	5	0
Route: MO 100	lob No: <b>5P3099</b>	Scoping for bridge improvements over Little Berger Creek. Project involves bridge K0160.  Fed State Local	"	5	U
Anticipated Federal Category:	,	4 1 0			
Anticipated rederat category.	Nilli	Future Cost: <b>301 - 1,000</b>			
County: Laclede		Scoping for pavement improvements from Rte. 5 in Laclede County to Rte. 17 in Texas County.	0	10	0
Route: MO 32	Job No: <b>5P3124</b>	Fed State Local			
Anticipated Federal Category:	S.T.P.	8 2 0			
		Future Cost: 1,001 - 2,000			






		1	YEAR PROJECT	
		Prior Prog.	7/2015- 6/2016	7/2016- 6/2020
County: Laclede Route: IS 44 Job No: 912167 Anticipated Federal Category: NHPP	Scoping for pavement improvements on the eastbound and westbound lanes from near the Laclede County line to 0.2 mile west of Sugar Tree Road.  Fed State Local 45 5 0  Future Cost: 10.001 - 15.000		50	0
County: Laclede Route: MO 5 Job No: 5P3123 Anticipated Federal Category: S.T.P.	Scoping for pavement improvements from Rte. 32 to Rte. C.  Fed State Local 4 1 0  Future Cost: 301 - 1,000	0	5	0
County: Maries Route: MO 42 Job No: 5P3106 Anticipated Federal Category: NHPP	Scoping for bridge improvements over Little Maries River. Project involves bridge A2531.  Fed State Local 4 1 0 Future Cost: 301 - 1,000	0	5	0
County: Maries Route: US 63 Job No: 5P3114 Anticipated Federal Category: NHPP	Scoping for pavement improvements from north of Rte. 28 south junction to Phelps County.  Fed State Local 8 2 0  Future Cost: 1,001 - 2,000	0	10	0
County: Maries Route: MO 68 Job No: 5P3122 Anticipated Federal Category: NHPP	Scoping for bridge improvements over Coppedge Creek and Lanes Creek Fork. Project involves bridges A3405 and A3406.  Fed State Local 4 1 0 Future Cost: 301 - 1,000	0	5	0
County: Miller Route: MO 52 Job No: 5P3102 Anticipated Federal Category: NHPP	Scoping for bridge improvements over Rte. 54 at Eldon. Project involves bridge A2810.  Fed State Local 4 1 0  Future Cost: 301 - 1,000	0	5	0
County: Miller Route: MO 52 Job No: 5P3108 Anticipated Federal Category: NHPP	Scoping for bridge painting over Rte. 54 at Eldon. Project involves bridge A2810.  Fed State Local 1 0 0 Future Cost: 1 - 300	0	1	0
County: Moniteau Route: US 50 Job No: 5P0629 Anticipated Federal Category: NHPP	Scoping for corridor improvements from west of Tipton to east of Tipton.  Fed State Local 162 41 0 Future Cost: 15,001 - 25,000 Federal Oversight	1	20	183






		I	YEAR PROJEC	
		Prior Prog.	7/2015- 6/2016	7/2016- 6/2020
County: Moniteau Route: US 50 Job No: 5P0630 Anticipated Federal Category: NHPP	Scoping for corridor improvements from east of Tipton to west of California.  Fed State Local 96 24 0  Future Cost: 15,001 - 25,00  Federal Oversigh		20	100
County: Morgan Route: MO 52 Job No: 5P3117 Anticipated Federal Category: S.T.P.	Scoping for pavement improvements from Rte. 5 west junction at Versailles to Aurora Street at Eldon.  Fed State Local 20 5 0  Future Cost: 2,001 - 5,00	0	25	0
County: Morgan Route: US 50 Job No: 5P0628 Anticipated Federal Category: NHPP	Scoping for corridor improvements from west of Syracuse to west of Tipton.  Fed State Local 130 33 0  Future Cost: 15,001 - 25,00  Federal Oversigh	_	20	143
County: Osage Route: US 50 Job No: 5P0639 Anticipated Federal Category: NHPP	Scoping for corridor improvements from County Road 604 west of Linn to Rte. 89 northeast of Linn.  Fed State Local 96 24 0  Future Cost: 25,001 - 50,00  Federal Oversigh	<b>-</b>	60	60
County: Osage Route: US 63 Job No: 5P0950E Anticipated Federal Category: NHPP	Scoping for corridor improvements from Rte. 50 to south of Westphalia.  Fed State Local 96 24 0 Future Cost: 25,001 - 50,00 Federal Oversigh	7	60	60
County: <b>Phelps</b> Route: <b>IS 44</b> Job No: <b>912230</b> Anticipated Federal Category: <b>NHPP</b>	Scoping for pavement improvements on eastbound lanes from Rte. 68 at St. James to 1.2 miles east of Rte. F.  Fed State Local  1 0 0  Future Cost: 2,001 - 5,00	13	1	0
County: Phelps Route: US 63 Job No: 5P3116 Anticipated Federal Category: NHPP	Scoping for pavement improvements from 0.8 mile north of I-44 to 0.7 mile south of Rte. CC at Rolla.  Fed State Local  16 4 0  Future Cost: 2,001 - 5,00	0	20	0





		I .	YEAR PROJECT	
		Prior Prog.	7/2015- 6/2016	7/2016- 6/2020
County: Phelps Route: US 63 Job No: 5P3129 Anticipated Federal Category: NHPP	Scoping for ADA improvements from 0.8 mile north of I-44 to 0.7 mile south of Rte. CC at Rolla.  Fed State Local 2 1 0 Future Cost: 1 - 300	0	3	0
County: <b>Phelps</b> Route: <b>MO 68</b> Job No: <b>5P3030</b> Anticipated Federal Category: <b>S.T.P.</b>	Scoping for ADA improvements from 0.3 mile west of I-44 to near West Johnson Street.  Fed State Local 4 1 0 Future Cost: 301 - 1,000	0	5	0
County: <b>Phelps</b> Route: <b>MO 68</b> Job No: <b>5P3120</b> Anticipated Federal Category: <b>NHPP</b>	Scoping for pavement improvements from 0.3 mile west of I-44 to Rte. 8 east junction.  Fed State Local 4 1 0 Future Cost: 301 - 1,000	0	5	0
County: Phelps Route: RT B Job No: 553041 Anticipated Federal Category: NHPP	Scoping for bridge improvements over the Bourbeuse River, near the Gasconade County line. Project involves bridge X0008.  Fed State Local 2 0 0 0 Future Cost: 1,001 - 2,000	14	1	1
County: Phelps Route: RT C Job No: 553038 Anticipated Federal Category: S.T.P.	Scoping for low water crossing improvements 5.4 miles north of I-44.  Fed State Local 36 9 0 Future Cost: 301 - 1,000	6	5	40
County: Phelps Route: RT C Job No: 553039 Anticipated Federal Category: S.T.P.	Scoping for culvert replacement 4.1 miles north of I-44.  Fed State Local 36 9 0 Future Cost: 301 - 1,000	5	5	40
County: <b>Pulaski</b> Route: <b>MO 7</b> Job No: <b>5P3100</b> Anticipated Federal Category: <b>NHPP</b>	Scoping for bridge improvements over the Gasconade River. Project involves bridge A0843.  Fed State Local 4 1 0  Future Cost: 1,001 - 2,000	0	5	0
County: <b>Pulaski</b> Route: <b>MO 7</b> Job No: <b>5P3109</b> Anticipated Federal Category: <b>NHPP</b>	Scoping for bridge painting over the Gasconade River. Project involves bridge A0843.  Fed State Local 4 1 0 Future Cost: 301 - 1,000	0	5	0






			YEAR PROJECT ENGINEERING)	
		Prior Prog.	7/2015- 6/2016	7/2016- 6/2020
County: <b>Pulaski</b> Route: <b>RT H</b> Job No: <b>5S3073</b> Anticipated Federal Category: <b>S.T.P.</b>	Scoping for capacity improvements at the intersection of Rte. H and Southside Road in Waynesville.  Fed State Local  2 0 0  Future Cost: 1 - 300	4	2	0
County: Various Route: Various Job No: 5P3044 Anticipated Federal Category: NHPP	Scoping for pavement improvements on various primary routes in the Central District.  Fed State Local 16 4 0 Future Cost: 15,001 - 25,000	4	20	0
County: Various Route: Various Job No: 5P3045 Anticipated Federal Category: NHPP	Scoping for pavement improvements on various primary routes in the Central District.  Fed State Local 8 2 0 Future Cost: 25,001 - 50,000	4	10	0
County: Various Route: Various Job No: 553081 Anticipated Federal Category: S.T.P.	Scoping for slide repairs in the northern portion of the Central District.  Fed State Local 8 2 0  Future Cost: 2,001 - 5,000	45	10	0
County: Various Route: Various Job No: 553082 Anticipated Federal Category: S.T.P.	Scoping for slide repairs in the southern portion of the Central District.  Fed State Local 8 2 0  Future Cost: 2,001 - 5,000	45	10	0
County: <b>Washington</b> Route: <b>MO 32</b> Job No: <b>5P3105</b> Anticipated Federal Category: <b>NHPP</b>	Scoping for bridge improvements over Cedar Creek. Project involves bridge J0987.  Fed State Local 8 2 0 Future Cost: 1,001 - 2,000	0	10	0
County: Washington Route: MO 8 Job No: 5P3115 Anticipated Federal Category: NHPP	Scoping for pavement improvements from Rte. AA to St. Francois County.  Fed State Local 16 4 0 Future Cost: 2,001 - 5,000	0	20	0
	AC-State Fed State Local 0 1,344 280 0 District Engineering Total:	4,334	996	628




#### **Transportation Planning**

	_	2016	2017	2018	2019	2020
	State	154	126	0	0	0
	AC-State	0	0	0	0	0
	Local	0	0	0	0	0
	Sub-total State	154	126	0	0	0
Federal						
	Sub-total Federal	842	502	0	0	0
	Grand Total	996	628	0	0	0






			YEAR PROJECT ENGINEERING)	BUDGETING
		Prior Prog.	7/2015- 6/2016	7/2016- 6/2020
County: <b>Franklin</b> Route: <b>IS 44</b> Job No: <b>6I2011B</b> Anticipated Federal Category: <b>NHPP</b>	Scoping for pavement improvements from Pin Oak Creek to Rte. 100 West.  Fed State Local 2 0 0 Future Cost: 25,001 - 50,000	65	2	0
County: <b>Franklin</b> Route: <b>IS 44</b> Job No: <b>6I2073</b> Anticipated Federal Category: <b>NHPP</b>	Scoping for interchange improvements from Pin Oak Creek/Rte. O to 2.8 miles west of Rte. 50. Project involves bridges L0865, L0866 and L0931.  Fed State Local 4 1 0  Future Cost: 25,001 - 50,000  Federal Oversight	298	5	0
County: <b>Franklin</b> Route: <b>IS 44</b> Job No: <b>6I3116</b> Anticipated Federal Category: <b>NHPP</b>	Scoping for bridge improvements on eastbound bridge over Rte. 50. Project involves bridge L0931.  Fed State Local 12 3 0 Future Cost: 2,001 - 5,000	0	10	5
County: <b>Franklin</b> Route: <b>US 50</b> Job No: <b>6P2350</b> Anticipated Federal Category: <b>S.T.P.</b>	Scoping for improvements at the Rte. AT intersection from Birch Creek to I-44.  Fed State Local 4 1 0 Future Cost: 10,001 - 15,000	50	5	0
County: <b>Jefferson</b> Route: <b>MO 21</b> Job No: <b>6P0876R</b> Anticipated Federal Category: <b>NHPP</b>	Scoping for drainage improvements between Old Rte. 21 and Klable Road.  Fed State Local 18 5 0 Future Cost: 1,001 - 2,000	123	23	0
County: <b>Jefferson</b> Route: <b>MO 21</b> Job No: <b>6P2345</b> Anticipated Federal Category: <b>Safety</b>	Scoping for intersection improvements at Rte. 110.  Fed State Local 4 1 0 Future Cost: 1,001 - 2,000	165	5	0
County: <b>Jefferson</b> Route: <b>RT V</b> Job No: <b>653089</b> Anticipated Federal Category: <b>S.T.P.</b>	Scoping for drainage improvements near Hardin Road.  Fed State Local 1 0 0 0 Future Cost: 301 - 1,000	90	1	0
County: <b>St. Charles</b> Route: <b>MO 370</b> Job No: <b>6P2325</b> Anticipated Federal Category: <b>S.T.P.</b>	Scoping for bridge improvements at Rte. 94. Project involves bridges A4999 and A5109.  Fed State Local 1 0 0  Future Cost: 301 - 1,000	53	1	0






		1	YEAR PROJECT	
		Prior Prog.	7/2015- 6/2016	7/2016- 6/2020
County: <b>St. Charles</b> Route: <b>US 67</b> Job No: <b>6P2433</b> Anticipated Federal Category: <b>NHPP</b>	Scoping for pavement improvements and relocate southbound Rte. 67 to the east from the Mississippi River to Lincoln Shields South Access.  Fed State Local 1 0 0 Future Cost: 1,001 - 2,000	341	1	0
County: <b>St. Charles</b> Route: <b>IS 70</b> Job No: <b>610624</b> Anticipated Federal Category: <b>NHPP</b>	Scoping for grading, paving, bridge, outer road, signals and signing for relocation of I-70 from 0.3 mile east of  Wentzville Parkway to Rte. Z. Project involves bridges A4320 and A4323.  Fed State Local 1 0 Future Cost: 15,001 - 25,000  Federal Oversight	1,256	1	0
County: <b>St. Charles</b> Route: <b>OR 70</b> Job No: <b>6I2240</b> Anticipated Federal Category: <b>S.T.P.</b>	Scoping for pavement improvements from Rte. 79 to Rte. 94. Six disconnected sections - south outer road from Rte. 94 to Zumbehl Road, south outer road from Zumbehl Road to Cave Springs, south outer road from Cave Springs to Rte. 370, south outer road west of Mid Rivers Mall Drive to end of state maintenance and north outer road from Zumbehl Road and Rte. 370 (two segments).  Fed  State  Local  1  0  Future Cost: 2,001 - 5,000	163	1	0
County: <b>St. Charles</b> Route: <b>IS 70</b> Job No: <b>6I2418</b> Anticipated Federal Category: <b>NHPP</b>	Scoping for interchange improvements at Rte. K. Future Cost Share project with O'Fallon. Maximum Cost Share funds \$3,878,533. Project involves bridge L0710.  Fed State Local 1 0 0 Future Cost: 5,001 - 10,000 Federal Oversight	91	1	0
County: <b>St. Charles</b> Route: <b>IS 70</b> Job No: <b>6I3038</b> Anticipated Federal Category: <b>S.T.P.</b>	Find the reversible lanes in St. Louis City. First tier ElS.  Fed State Local  2 0 Future Cost: 0  Federal Oversight	1,502	2	0
County: <b>St. Louis</b> Route: <b>MO 115</b> Job No: <b>6S3054</b> Anticipated Federal Category: <b>S.T.P.</b>	Scoping for pavement improvements from Keinlen Avenue to Rte. U and Hanley Road to I-70.  Fed State Local 1 0 0  Future Cost: 1,001 - 2,000	60	1	0





		1	YEAR PROJECT	
			ENGINEERING)	
		Prior Prog.	7/2015- 6/2016	7/2016- 6/2020
County: St. Louis	Scoping for pavement improvements from I-270 to San Carlos Lane.	11	1	0
Route: <b>MO 180</b> Job No: <b>653048</b>	Fed State Local			
Anticipated Federal Category: NHPP	1 0 0			
	Future Cost: <b>2,001 - 5,000</b>			
County: St. Louis	Scoping for pavement improvements from San Carlos Avenue to St. Louis City limits.	11	1	0
Route: <b>MO 180</b> Job No: <b>653049</b>	Fed State Local			
Anticipated Federal Category: <b>NHPP</b>	Future Cost: <b>2,001 - 5,000</b>			
County: St. Louis	Scoping for bridge improvements over Conway Road. Project involves bridge A1052.	339	1	0
Route: <b>IS 270</b> Job No: <b>6I2090</b>	Fed State Local			
Anticipated Federal Category: <b>NHPP</b>	1 0 0 Future Cost: 15,001 - 25,000			
	Federal Oversight			
County: St. Louis	Environmental study from I-70 to west of the Mississippi River. Potential Design/Build project.	2,504	2	0
Route: <b>IS 270</b> Job No: <b>6I3020</b>	Fed State Local			
Anticipated Federal Category: <b>S.T.P.</b>	2 0 0 Future Cost: 0			
	Federal Oversight			
	rederat Oversignt			
County: St. Louis	Scoping for bridge and interchange improvements at I-270 from Rte. 366 overpass to Mraz overpass. Design/	2,000	1	0
Route: <b>IS 44</b> Job No: <b>6I3029</b>	Build project. \$2,000,000 FY 2012 Interstate Maintenance Discretionary grant. Project involves bridges L0623			
Anticipated Federal Category: <b>Earmark</b>	and A2643.  Fed State Local			
	1 0 0			
	Future Cost: <b>50,001 - 75,000</b>			
	Federal Oversight			
County: St. Louis	Scoping for intersection improvements at I-64 outer road intersection with Woods Mill Rd. Project involves	60	1	0
Route: <b>OR 64</b> Job No: <b>6S3091</b>	bridge A4705.			
Anticipated Federal Category: <b>S.T.P.</b>	Fed State Local			
	1 0 0 Future Cost: 301 - 1,000			
County: St. Louis	Scoping for ITS system preservation, repair and upgrades at the Lindbergh Tunnel.	337	1	0
Route: <b>US 67</b> Job No: <b>6Q2039F</b>	Fed State Local			
Anticipated Federal Category: S.T.P.	1 0 0			
	Future Cost: 301 - 1,000			



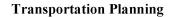


						STATE FISCAL	YEAR PROJECT	
						Prior Prog.	7/2015- 6/2016	7/2016- 6/2020
County: <b>St. Louis</b> Route: <b>RT AC</b> Job No: <b>6</b> Anticipated Federal Category: <b>S.T.P.</b>	S3057	coping for pavement improvements at Rte. 67 i Fed 1		State <b>0</b>	Local <b>0</b> Future Cost: <b>1 - 300</b>	11	1	0
County: <b>St. Louis City</b> Route: <b>IS 44</b> Job No: <b>6</b> Anticipated Federal Category: <b>NHPP</b>	ii3034	coping for pavement and bridge improvements ridges A2258, A2255, A2600, A2165, A2164, A2 Fed 1		323 and A2386. State 0	Local 0 -uture Cost: 50,001 - 75,000	210	1	0
County: <b>St. Louis City</b> Route: <b>IS 64</b> Job No: <b>6</b> Anticipated Federal Category: <b>NHPP</b>	il2222	coping for interchange improvements at 22nd S Fed 4	itreet. Project i	State 1	E23, A1528 and A0840.  Local 0 Future Cost: 15,001 - 25,000  Federal Oversight	1,607	5	0
County: <b>St. Louis City</b> Route: <b>IS 64</b> Job No: <b>6</b> Anticipated Federal Category: <b>NHPP</b>	il2223	coping for bridge improvements on the westbo .1520. Fed 1		np at 14th Street. P State 0	Local 0 Future Cost: 301 - 1,000 Federal Oversight	44	1	0
County: Various Route: Various Job No: 6 Anticipated Federal Category: State	i3018B	urveying to sell excess right of way parcels in St Fed <b>0</b>	. Louis District f	or 2015. State 1	Local <b>0</b> Future Cost: <b>0</b>	100	1	0
County: Various Route: Various Job No: 6 Anticipated Federal Category: S.T.P.	5P3024	Scoping for future project estimates on various routes in the St. Louis district.  Fed State Local  1 0 0  Future Cost: 301 - 1,000			102	1	0	
County: Various Route: Various Job No: 6 Anticipated Federal Category: S.T.P.	S3090	coping for drainage, erosion and slide repair th Fed 1	-	.Louis District. State 0	Local <b>0</b> Future Cost: <b>301 - 1,000</b>	50	1	0
		AC-State Fed State <b>0 70 13</b>	Local <b>0</b>	District I	Engineering Total:	11,643	78	5




#### **Transportation Planning**

	_	2016	2017	2018	2019	2020
	State	12	1	0	0	0
	AC-State	0	0	0	0	0
	Local	0	0	0	0	0
	Sub-total State	12	1	0	0	0
Federal						
	Sub-total Federal	66	4	0	0	0
	Grand Total	78	5	0	0	0






					YEAR PROJEC	T BUDGETING
				Prior Prog.	7/2015- 6/2016	7/2016- 6/2020
County: <b>Barton</b> Route: <b>IS 49</b> Anticipated Federal Category:	Job No: <b>NHPP</b>	713083	Scoping for pavement improvements from Rte. 160 to I-44.  Fed State Local 6 0 Future Cost 10,001 - 15	0000	2	4
County: <b>Bates</b> Route: <b>IS 49</b> Anticipated Federal Category:	Job No: <b>Bridge</b>	713050	Scoping for southbound bridge improvement over the Bates County Drainage Ditch. Project involves bridge A1143.  Fed State Local 6 0 0  Future Cost: 2,001 - 5		2	4
County: <b>Henry</b> Route: <b>MO 13</b> Anticipated Federal Category:	Job No: <b>NHPP</b>	4P1117	Scoping for corridor improvements from Johnson County to 1.7 miles north of Clinton. Right of way in SFY 1999 for hardship acquisition.  Fed State Local 6 0 0 Future Cost: 25,001 - 50 Federal Oversi		2	4
County: <b>Henry</b> Route: <b>MO 13</b> Anticipated Federal Category:	Job No: <b>NHPP</b>	7P3043	Scoping for passing lane improvements on various major routes throughout the Southwest District.  Fed State Local  4 0 0  Future Cost: 15,001 - 25  Federal Oversi	_	2	2
County: <b>Jasper</b> Route: <b>IS 44</b> Anticipated Federal Category:	Job No: <b>NHPP</b>	712216	Scoping for pavement improvements from 1.5 miles east of Rte. 37 to 0.5 mile west of County Road 1010.  Fed State Local 6 0 0  Future Cost: 2,001 - 5	106	2	4
County: <b>Jasper</b> Route: <b>LP 49</b> Anticipated Federal Category:	Job No: <b>NHPP</b>	7P0752	Scoping for roadway improvements from Rte. 171 (MacArthur Boulevard) to 13th Street in Webb City.  Fed State Local 6 0 0  Future Cost: 2,001 - 5	187	2	4
County: <b>Jasper</b> Route: <b>IS 49</b> Anticipated Federal Category:	•	7P0797M	Scoping for roadway improvements from Rte. V near Carthage to Rte. FF (32nd Street) in Joplin.  Fed State Local 6 0 0  Future Cost: 25,001 - 50  Federal Oversi		2	4






		1	YEAR PROJECT	
		Prior Prog.	7/2015- 6/2016	7/2016- 6/2020
County: Jasper Route: MO 66 Job No: 7S2185 Anticipated Federal Category: S.T.P.	Scoping for roadway improvements on Seventh Street from 0.5 mile west of Rte. P to 0.1 mile west of Bus. 71 in Joplin.  Fed State Local 6 0 0 Future Cost: 25,001 - 50,000 Federal Oversight	1	2	4
County: Jasper Route: RT HH Job No: 750746 Anticipated Federal Category: S.T.P.	Scoping for capacity improvements from Rte. 71 to Rte. 571.  Fed State Local  2 0 0  Future Cost: 2,001 - 5,000	4	2	0
County: Jasper Route: RT TT Job No: 7P2193B Anticipated Federal Category: S.T.P.	Scoping for pedestrian improvements and ADA accommodations on Newman Road from Loop 49 (Range Line Road) to Duquesne Road and on Loop 49 (Range Line Road) from 0.1 mile nort of Newman Road to Northpark  Lane. Project involves bridge L0832.  Fed State Local 6 0 0  Future Cost: 1 - 300	34	2	4
County: Jasper Route: Various Job No: 7P0847 Anticipated Federal Category: Earmark	Location and environmental study for new north/south corridor on west side of Joplin metropolitan area. FFY 2006 Appropriations Bill, Sec. 112. \$118,800 from two separate Earmarks, Demo ID MO181 and MO198.  Fed State Local 40 10 0 Future Cost: 1 - 300 Federal Oversight	1	25	25
County: Jasper Route: RT Z Job No: 752183 Anticipated Federal Category: S.T.P.	Scoping for pedestrian improvements and ADA accommodations from Harley Street to Karen Drive in Carl  Junction.  Fed State Local  6 0 0  Future Cost: 2,001 - 5,000	21	2	4
County: Lawrence Route: IS 44 Job No: 7I2217 Anticipated Federal Category: NHPP	Scoping for pavement improvements from 0.8 mile west of Rte. 97 to 0.4 mile east of Rte. 39.  Fed State Local  4 0 0  Future Cost: 2,001 - 5,000	212	2	2
County: Lawrence Route: IS 44 Job No: 7I2218 Anticipated Federal Category: NHPP	Scoping for pavement improvements from 0.4 mile east of Rte. 39 to 1.6 miles east of Rte. 96.  Fed State Local 6 0 0  Future Cost: 5,001 - 10,000	184	2	4





			YEAR PROJECT	
		Prior Prog.	7/2015- 6/2016	7/2016- 6/2020
County: Lawrence Route: BU 60 Job No: 753000 Anticipated Federal Category: NHPP	Scoping for bridge improvements over BNSF Railway. Project involves bridge H0787.  Fed State Local 6 0 0  Future Cost: 2,001 - 5,000	414	2	4
County: <b>Newton</b> Route: <b>MO 43</b> Anticipated Federal Category: <b>S.T.P.</b>	Scoping for roadway improvements on Hearnes Boulevard from Rte. FF (32nd Street) to I-44.  Fed State Local 6 0 0  Future Cost: 2,001 - 5,000	4	2	4
County: Newton Route: IS 44 Job No: 713084 Anticipated Federal Category: NHPP	Scoping for pavement improvements from Loop 49 to 1.5 miles east of Rte. 37.  Fed State Local 6 0 0  Future Cost: 5,001 - 10,000	0	2	4
County: Newton Route: LP 49 Job No: 753006 Anticipated Federal Category: S.T.P.	Scoping for intersection and outer road improvements on Range Line Road at 36th Street in Joplin.  Fed State Local  6 0 0  Future Cost: 2,001 - 5,000	6	2	4
County: Polk Route: MO 13 Job No: 7P3009 Anticipated Federal Category: S.T.P.	Scoping for outer road improvements at Rte. 32 interchange in Bolivar.  Fed State Local 6 0 0 Future Cost: 1,001 - 2,000	9	2	4
County: <b>Stone</b> Route: <b>MO 76</b> Anticipated Federal Category: <b>NHPP</b>	Scoping for capacity improvements from Rte. 13 in Branson West to Rte. 376 in Branson. Relates to project 8P0622H.  Fed State Local 60 15 0 Future Cost: 25,001 - 50,000 Federal Oversight	80	25	50
County: Various Route: Various Job No: 7P2193 Anticipated Federal Category: S.T.P.	Scoping for pedestrian improvements and ADA accommodations along various routes in the rural Southwest  District.  Fed State Local 6 0 0  Future Cost: 2,001 - 5,000	266	2	4
County: Various Route: Various Job No: 7P2226 Anticipated Federal Category: Safety	Scoping for safety improvements at various locations in the rural Southwest District.  Fed State Local 6 0 0 Future Cost: 301 - 1,000	106	2	4






							STATE FISCAL	YEAR PROJECT	
							Prior Prog.	7/2015- 6/2016	7/2016- 6/2020
County: Various	Scoping for bridge improv	ements at	various location	ons in the r	ural Southwest District.		106	2	4
Route: Various Job No: 7P2228			Fed		State	Local			
Anticipated Federal Category: NHPP			6		0	0			
						Future Cost: <b>1,001 - 2,000</b>			
County: Various	Scoping for bridge prevent	ive mainte	nance at vari	ous location	ns in the rural Southwes	t District.	56	2	4
Route: Various Job No: 7P2229			Fed		State	Local			
Anticipated Federal Category: NHPP			6		0	0			
						Future Cost: <b>301 - 1,000</b>			
County: Various	Scoping for pavement imp	rovements	on primary r	outes in the	rural Southwest Distric	at.	100	15	45
Route: Various Job No: 752227			Fed		State	Local			
Anticipated Federal Category: S.T.P.			48		12	0			
					Fı	uture Cost: <b>10,001 - 15,000</b>			
County: Webster	Scoping for railroad crossi	ng improve	ements on Ma	in Street ar	d Central Street in Sevi	mour and BNSF Railway.	4	2	0
Route: <b>RT K</b> Job No: <b>7P3062</b>	Rail crossing safety funds.								
Anticipated Federal Category: <b>S.T.P.</b>	g		Fed		State	Local			
			2		0	0			
						Future Cost: <b>2,001 - 5,000</b>			
	AC-State <b>0</b>	Fed <b>274</b>	State <b>37</b>	Local <b>0</b>	District E	ngineering Total:	4,212	111	200



#### **Transportation Planning**

		2016	2017	2018	2019	2020
	State	13	13	8	3	0
	AC-State	0	0	0	0	0
	Local	0	0	0	0	0
	Sub-total State	13	13	8	3	0
Federal						
	Sub-total Federal	98	94	70	12	0
	Grand Total	111	107	78	15	0






P.O. Box 270 Jefferson City, MO 65102

						STATE FISCAL YEAR PROJECT BUDGETIN		
					(	ENGINEERING)		
					Dries Dress	7/2015-	7/2016- 6/2020	
County: Christian					Prior Prog. 14	6/2016 2	4	
Route: MO 14 Job No: 8P3015	Scoping for intersection improvemen	its on Jackson Street at Fed	: <b>Rte. NN in Ozark.</b> State	Local	14		4	
Anticipated Federal Category: <b>S.T.P.</b>		6	0	1.0cai				
Anticipated rederal Category. <b>3.1.F.</b>		•	•	Future Cost: <b>1,001 - 2,000</b>				
County: Christian	Scoping for capacity improvements f	rom Valley Water Mill	Road in Springfield to	Rte Fin Ozark	2.054	2	4	
Route: <b>US 65</b> Job No: <b>8P0605</b>	scoping for capacity improvements in	Fed	State	Local	·			
Anticipated Federal Category: NHPP		6	0	0				
				Future Cost: <b>50,001 - 75,000</b>				
				Federal Oversight				
County: Christian	Scoping for capacity and safety impro	ovements from Main S	treet in Nixa to Pheasa	nt Road in Ozark. To be	76	2	4	
Route: RT CC Job No: 850736	scoped by Christian County.							
Anticipated Federal Category: S.T.P.	. ,	Fed	State	Local				
		6	0	0				
				Future Cost: <b>25,001 - 50,000</b>				
County: Greene	Scoping for interchange improvemer	its at Rte. 125 and out	er roads from Farm Ro	ad 213 to Farm Road 247.	296	2	4	
Route: US 60 Job No: 8P0683E		Fed	State	Local				
Anticipated Federal Category: NHPP		6	0	0				
				Future Cost: <b>25,001 - 50,000</b>				
				Federal Oversight				
County: Greene	Scoping for freeway improvements for	om Highland Springs I	Road to east of County	Road 213.	4	2	4	
Route: <b>US 60</b> Job No: <b>8P0683</b> G	i	Fed	State	Local				
Anticipated Federal Category: NHPP		6	0	0				
				Future Cost: 10,001 - 15,000				
				Federal Oversight				
County: Greene	Scoping for capacity improvements of	n James River Freeway	from Rte. 13 (Kansas I	Expressway) to Rte. 65.	4	2	4	
Route: <b>US 60</b> Job No: <b>8P3032</b>		Fed	State	Local				
Anticipated Federal Category: NHPP		6	0	0				
				Future Cost: <b>15,001 - 25,000</b>				
				Federal Oversight				
County: Various	Scoping for pedestrian improvement	s and ADA accommod	ations at various locati	ons in the Ozarks	75	25	50	
Route: Various Job No: 8P3007	Transportation Organization area.							
Anticipated Federal Category: <b>S.T.P.</b>	-	Fed	State	Local				
		60	15	0				
				Future Cost: <b>2,001 - 5,000</b>				

6/10/15 Section 3 - 37 District Southwest (TMA) Dollars In Thousands





P.O. Box 270 Jefferson City, MO 65102


_							STATE FISCAL		
							(	ENGINEERING	)
								7/2015-	7/2016-
							Prior Prog.	6/2016	6/2020
County: Various	Scoping for pavement in	nprovements	on primary r	outes in the	urban Southwest Distri	ict.	0	10	30
Route: Various Job No: 8P3051		Fed State Local							
Anticipated Federal Category: NHPP		32 8 0							
l salation and a salation of the salation of t					Fu	uture Cost: <b>10,001 - 15,000</b>			
County: Various	Scoping for bridge impre	ping for bridge improvements in the urban Southwest District.							30
Route: Various Job No: 8P3052			Fed		State	Local			
Anticipated Federal Category: NHPP			32		8	0			
The second secon					F	Future Cost: <b>5,001 - 10,000</b>			
County: Various	Scoping for safety impro	vements at v	arious locatio	ons in the urb	an Southwest District.		0	10	30
Route: Various Job No: 8P3053			Fed		State	Local			
Anticipated Federal Category: Safety			36		4	0			
						Future Cost: <b>2,001 - 5,000</b>			
	AC-State	Fed	State	Local	5:				
	0	196	35	0	District Er	ngineering Total:	2,523	67	164

6/10/15 Section 3 - 38 District Southwest (TMA) Dollars In Thousands



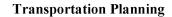
#### **Transportation Planning**

	_	2016	2017	2018	2019	2020
	State	10	10	10	5	0
	AC-State	0	0	0	0	0
	Local	0	0	0	0	0
	Sub-total State	10	10	10	5	0
Federal						
	Sub-total Federal	57	57	57	25	0
	Grand Total	67	67	67	30	0





		1	YEAR PROJEC	T BUDGETING
		Prior Prog.	7/2015- 6/2016	7/2016- 6/2020
County: Cape Girardeau Route: IS 55 Job No: 9I3123 Anticipated Federal Category: NHPP	Scoping for bridge improvements on southbound lane over Rte.74. Project involves bridge L0279.  Fed State Local  8 2 0  Future Cost: 1,001 - 2,000	0	5	5
County: Cape Girardeau Route: IS 55 Job No: 9I3125 Anticipated Federal Category: NHPP	Scoping for bridge improvements over Rte. 61.  Fed State Local  16 4 0  Future Cost: 10,001 - 15,000	0	10	10
County: Cape Girardeau  Route: US 61 Job No: 9P3122  Anticipated Federal Category: NHPP	Scoping for bridge improvements over I-55. Project involves bridge A0628.  Fed State Local  8 2 0  Future Cost: 301 - 1,000	0	5	5
County: Douglas Route: MO 5 Job No: 9P3118 Anticipated Federal Category: NHPP	Scoping for bridge improvements over Bryant Creek.  Fed State Local 8 2 0 Future Cost: 1,001 - 2,000	0	5	5
County: Howell Route: BU 63 Job No: 9P2252 Anticipated Federal Category: S.T.P.	Scoping for intersection improvements at Howell Avenue in West Plains.  Fed State Local  1 0 0  Future Cost: 301 - 1,000	11	1	0
County: Iron Route: MO 21 Job No: 9P0590 Anticipated Federal Category: S.T.P.	Scoping for roadway improvements from Rte. 49 south to Rte. 49 north.  Fed State Local  1 0 0  Future Cost: 2,001 - 5,000	51	1	0
County: Scott Route: IS 55 Job No: 9I3127 Anticipated Federal Category: NHPP	Scoping for bridge improvements at I-57 interchange. Fed State Local 16 4 0 Future Cost: 5,001 - 10,000	0	10	10
County: Shannon Route: MO 19 Job No: 9P0438 Anticipated Federal Category: NHPP	Environmental study over Sinking Creek 3 miles south of Rte. EE. Project involves bridge H0079.  Fed State Local 200 50 0  Future Cost: 2,001 - 5,000	244	100	150
County: Texas Route: MO 17 Job No: 9P3131 Anticipated Federal Category: NHPP	Scoping for bridge improvements over Big Creek. Project involves bridge J0617.  Fed State Local 8 2 0  Future Cost: 301 - 1,000	0	5	5





P.O. Box 270 Jefferson City, MO 65102

							STATE FISCAL	YEAR PROJEC	T BUDGETING
								(ENGINEERING	)
								7/2015-	7/2016-
							Prior Prog.	6/2016	6/2020
County: Wayne	Scoping for bridge impro	ovements ove	er Black River	. Project inv	olves bridge J0935.		0	10	10
Route: <b>MO 34</b> Job No: <b>9P3130</b>			Fed	•	State	Local			
Anticipated Federal Category: NHPP			16		4	0			
						Future Cost: <b>5,001 - 10,000</b>			
County: Wayne	Scoping for bridge impro	ovements ove	er McKenzie (	Creek. Proje	ct involves bridge H08	399.	0	5	5
Route: <b>MO 49</b> Job No: <b>9P3124</b>			Fed	,.	State	Local			
Anticipated Federal Category: NHPP			8		2	0			
Transpared Federal Sategory, Film						Future Cost: <b>301 - 1,000</b>			
County: Wayne	Scoping for bridge impro	ovements ove	er Hubble Cre	ek on the n	orthbound ramp of Rt	e. 67. Project involves	0	5	5
Route: RP MO34 TO US67N Job No: 9P3132	bridge A0255.								
Anticipated Federal Category: NHPP	24847.10200		Fed		State	Local			
			8		2	0			
						Future Cost: <b>1,001 - 2,000</b>			
	AC-State	Fed	State	Local					
	0	298	74	0	District E	ngineering Total:	306	162	210

6/10/15 Section 3 - 41 District Southeast Dollars In Thousands



#### **Transportation Planning**

	_	2016	2017	2018	2019	2020
	State	32	42	0	0	0
	AC-State	0	0	0	0	0
	Local	0	0	0	0	0
	Sub-total State	32	42	0	0	0
Federal						
	Sub-total Federal	130	168	0	0	0
	Grand Total	162	210	0	0	0





P.O. Box 270 Jefferson City, MO 65102

#### STATE FISCAL YEAR PROJECT BUDGETING (ENGINEERING)

DISTRICT	Prior Prog.	AC-State	Fed	State	Local	7/2015- 6/2016	7/2016- 6/2020
Northwest	104	0	50	17	0	67	0
Northeast	326	10	30	3	0	43	0
Kansas City (Non-TMA)	503	0	106	23	0	103	26
Kansas City (TMA)	6,840	0	386	98	0	366	118
Central	4,334	0	1,344	280	0	996	628
St. Louis	11,643	0	70	13	0	78	5
Southwest (Non-TMA)	4,212	0	274	37	0	111	200
Southwest (TMA)	2,523	0	196	35	0	67	164
Southeast	306	0	298	74	0	162	210
Summary	30,791	10	2,754	580	0	1,993	1,351



# 2016 - 2020 Scoping and Design Projects

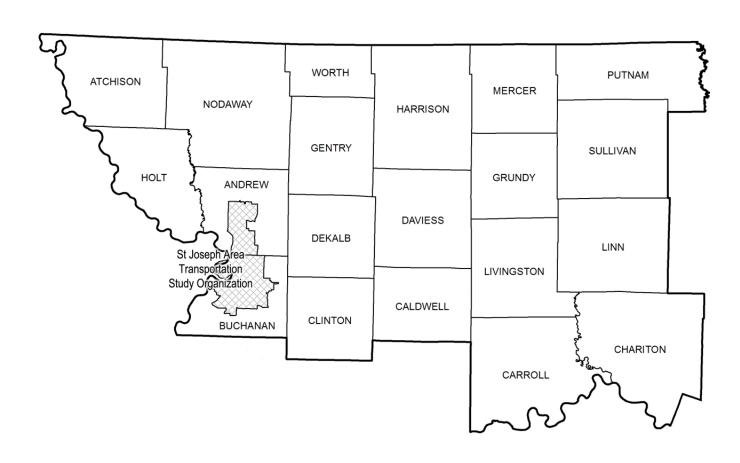
#### **Transportation Planning**

P.O. Box 270 Jefferson City, MO 65102

		2016	2017	2018	2019	2020
	State	333	221	18	8	0
	AC-State	10	0	0	0	0
	Local	0	0	0	0	0
	Sub-total State	343	221	18	8	0
Federal						
	Sub-total Federal	1,650	940	127	37	0
	Grand Total	1,993	1,161	145	45	0

Project Count: 208





**MoDOT's Northwest District** 



P.O. Box 270 Jefferson City, MO 65102

Construction contingency applied to construction cost in the year the project is awarded. Three percent project growth factor compounded annually is applied to right-of-way and construction costs in program years 2, 3, 4, and 5. STATE FISCAL YEAR PROJECT BUDGETING No inflation is applied to the Funding From Other Sources (FFOS) or Payments. 7/2015- 7/2016- 7/2017- 7/2018- 7/2019-Engineering includes PE costs, CE costs and R/W incidentals. 6/2016 Prior Prog. 6/2017 6/2018 6/2019 6/2020 County: Andrew Job Order Contracting for pavement repair from Rte. K in Andrew County to Platte 20 0 Engineering: IS 29 County. Includes I-229 in Andrew and Buchanan Counties. Route: Job No.: 013002C R/W: Length: 44.04 MPO: Y Construction: 250 0 0 Fund Cat: Statewide Interstate And Major Bridge AC-State: 243 State: 27 Local: FFOS: 0 0 0 Sec Cat: Preventive Maint Awd Date: Spring 16 Anticipated Fed Cat: NHPP Payments: 0 TIP#: Future Cost: Estimate Total 270 Andrew Replace bridge over the Platte River, 0.6 mile east of Rte. D near Whitesville. Project County: 229 115 0 0 0 Engineering: MO 48 Route: involves bridge K0084. 1S1051 R/W: Job No.: 0.20 MPO: N Length: Construction: 1,640 0 Fund Cat: Major Projects & Emerging Needs AC-State: 1,404 351 Local: State: FFOS: Rehab And Reconst Awd Date: Fall 15 Anticipated Fed Cat: NHPP Payments: 0 TIP #: Future Cost: Estimate Total: 1.987 County: Atchison Pavement and shoulder improvements from Tarkio to Rte. M. 113 0 115 4 0 Engineering: **US 136** Route: Job No.: 1P2224 R/W: 0 6.16 MPO: N Length: 1,669 0 Construction: Fund Cat: Taking Care Of System Fed: 1.430 357 State: Local: 0 0 FFOS: 0 NHPP Sec Cat: Rehab And Reconst Awd Date: Fall 16 Anticipated Fed Cat: Payments: 0 TIP#: Estimate Total 1,902 Future Cost: County: Atchison Job Order Contracting for pavement repair from the Iowa State line to Rte. K in Andrew 0 Engineering: 20 0 0 IS 29 County. Route: 0I3002B R/W· Job No.: Length: 63.96 MPO: N Construction: 250 Fund Cat: Statewide Interstate And Major Bridge 243 27 AC-State: State: Local: FFOS: 0 0 0 0 Anticipated Fed Cat: Sec Cat: **Preventive Maint** Awd Date: Spring 16 NHPP Payments: 0 TIP#: Future Cost: Estimate Total: Atchison Resurface driving lanes and shoulders from Iowa State line to Rte. 111 near Rock Port. County: 51 94 467 0 Engineering: Route: IS 29 0 0 1I3085 R/W: 0 Job No.: 16.53 MPO: N Length: Construction: 6,632 Fund Cat: Statewide Interstate And Major Bridge Fed: **6.520** State: 724 Local: FFOS: 0 0 0 Sec Cat: Preventive Maint Awd Date: 2018 Anticipated Fed Cat: NHPP Payments: TIP#: Future Cost: Estimate Total 7,249

Jun-10-2015 Section 4 - 1 District Northwest Dollars in Thousands

 $<sup>{}^*\</sup> Subject\ to\ the\ approval\ of\ the\ Transportation\ Improvement\ Plan\ by\ the\ governing\ Metropolitan\ Planning\ Organization.$ 



Buchanan

Fund Cat: Taking Care Of System

**MO 6** 

1S3096

0.92

Sec Cat: N- Ada Trans

County:

Route:

Job No.:

Length:

TIP #:

### 2016-2020 Highway and Bridge Construction Schedule

P.O. Box 270 Jefferson City, MO 65102

67

37

30

Engineering:

Construction:

R/W:

FFOS:

Payments:

86

0

1.010

759

0

0

0

0

0

Construction contingency applied to construction cost in the year the project is awarded. Three percent project growth factor compounded annually is applied to right-of-way and construction costs in program years 2, 3, 4, and 5. STATE FISCAL YEAR PROJECT BUDGETING No inflation is applied to the Funding From Other Sources (FFOS) or Payments. 7/2015- 7/2016- 7/2017- 7/2018- 7/2019-Engineering includes PE costs, CE costs and R/W incidentals. 6/2016 6/2017 6/2018 6/2019 Prior Prog. 6/2020 Repair earth slide and paved ditch 0.4 mile south of the Highland Avenue interchange in County: Buchanan 0 Engineering: IS 229 St. Joseph. \$112,000 District Operations funds. Route: Job No.: 113097 R/W: Length: 0.18 MPO: Y Construction: 111 0 0 Fund Cat: Taking Care Of System 108 State: Fed: 12 Local: FFOS: 111 0 0 0 Sec Cat: **Systems Operations** Awd Date: Summer 15 Anticipated Fed Cat: NHPP Payments: 0 TIP#: HRR201606 Future Cost: Estimate Total 129 Buchanan Bridge painting on Rte. 36 bridges over the Platte River (Buchanan County), I-29 bridges County: Engineering: 10 78 0 0 0 over Rock Creek (Atchison County) and over Rte. 59 (Holt County). Project involves Route: **US 36** 1I3087 bridges A0782, A0923, A2709, and A1393. R/W: Job No.: 0.49 MPO: Y Length: Construction: 1,067 0 State: 229 Fund Cat: Statewide Interstate And Major Bridge Fed: 916 Local: FFOS: Anticipated Fed Cat: Sec Cat: Rehab And Reconst Awd Date: Spring 16 NHPP Payments: O TIP #: BR201601 Future Cost: Estimate Total: 1,155 County: Buchanan High friction surface treatment on the westbound lanes between 10th Street and 16th 0 0 15 0 Engineering: Route: **US 36** Street in St. Joseph. \$164.900 Accelerated Innovative Deployment (AID) and \$12,000 AID Job No.: 1P3094 credit for testing. R/W: 0.36 MPO: Y Length: 206 0 Construction: Fund Cat: Safety Fed: 199 State: 22 Local: 0 0 0 FFOS: 177 Sec Cat: Awd Date: Anticipated Fed Cat: Safety Summer 15 Safety 0 Payments: 0 223 TIP#: HE201601 Future Cost: Estimate Total: County: Buchanan Pavement repair from I-29 to Rte. AC (Riverside Road) in St. Joseph. \$207,291 from 7 0 Engineering: 25 0 **MO 6** TEA-21 Demo ID #MO029. Route: 1S3092 R/W· Job No.: 0 Length: 1.42 MPO: Y Construction: 278 Fund Cat: Taking Care Of System 62 Local: Fed: 248 State: FFOS: 0 207 0 0 Sec Cat: **Preventive Maint** Awd Date: 2017 Anticipated Fed Cat: NHPP Payments: 0 TIP#: HRR201605 Future Cost: Estimate Total: Pedestrian improvements to sidewalks, ramps and signals from Woodbine Road to

2017

Future Cost:

**Enhancement Funds.** 

Awd Date:

MPO: Y

BP201604

Leonard Road, and from Heartland Road to Rte. AC (Riverside Road) in St. Joseph.

Fed:

Anticipated Fed Cat:

960

Project does not include I-29 overpass bridge. \$789,000 Statewide Transportation

Jun-10-2015 Section 4 - 2 **District Northwest Dollars in Thousands** 

Estimate Total:

State:

**240** Local:

S.T.P.

1,200

<sup>\*</sup> Subject to the approval of the Transportation Improvement Plan by the governing Metropolitan Planning Organization.



P.O. Box 270 Jefferson City, MO 65102

Construction contingency applied to construction cost in the year the project is awarded. Three percent project growth factor compounded annually is applied to right-of-way and construction costs in program years 2, 3, 4, and 5. STATE FISCAL YEAR PROJECT BUDGETING No inflation is applied to the Funding From Other Sources (FFOS) or Payments. 7/2015- 7/2016- 7/2017- 7/2018- 7/2019-Engineering includes PE costs, CE costs and R/W incidentals. Prior Prog. 6/2016 6/2017 6/2018 6/2019 6/2020 County: Buchanan Build overpass and ramps for new interchange 1 mile east of Rte. AC in St. Joseph. 15 10 0 Engineering: Route: Various \$3,980,000 Economic Development funds. Buchanan County Agri-Business Center Board Job No.: 1P3035 is responsible for design, inspection and acquiring Right of way. R/W: 0.50 Length: Construction: 3,980 0 0 Fund Cat: Major Projects & Emerging Needs Fed: 3,192 State: 798 Local: FFOS: 3,980 0 0 0 Awd Date: Summer 15 Anticipated Fed Cat: NHPP Federal Oversight **System Expansion** Payments: 0 BR201602 4,005 TIP #: Future Cost: Estimate Total Buchanan Pavement and sidewalk improvements at the intersection with Rte. 169 (Belt Highway) in County: Engineering: 86 93 0 0 0 Route: RT YY St. Joseph. \$480,000 Statewide Transportation Enhancement funds. 1S3027 R/W: Job No.: 68 0.22 MPO: Y Length: Construction: 788 0 0 Fund Cat: Taking Care Of System **191** Local: AC-State: 758 State: FFOS: 480 Sec Cat: Rehab And Reconst Awd Date: Spring 16 Anticipated Fed Cat: S.T.P. Payments: 0 0 TIP #: HE201602 Future Cost: Estimate Total: 1.035 County: Caldwell Replace bridge over Log Creek 0.5 mile south of Rte. HH south near Kingston. Project 66 0 222 0 0 Engineering: MO 13 Route: involves bridge J0340. 1P0434 Job No.: R/W: Length: 0.11 MPO: N 1,366 0 Construction: Fund Cat: Taking Care Of System Fed: **1,273** State: **319** Local: 0 0 0 FFOS: Sec Cat: Rehab And Reconst Awd Date: Winter 16 Anticipated Fed Cat: NHPP | Federal Oversight Payments: 0 0 TIP #: Future Cost: Estimate Total: County: Carroll Improvements to sidewalks and pedestrian ramps in Bogard. Right of way acquired under 11 Engineering: 1 1 1 RT W Route: project 1P2219. 1P2219C R/W· Job No.: Length: 0.49 MPO: N Construction: 95 Fund Cat: Taking Care Of System 85 20 Local: Fed: State: FFOS: 0 0 0 Sec Cat: Rehab And Reconst Awd Date: 2020 Anticipated Fed Cat: S.T.P. Payments: 0 TIP#: Future Cost: Estimate Total: County: Chariton Pavement and shoulder improvements from Rte. 5 in Keytesville to Randolph County 120 62 279 0 0 Engineering: **US 24** Route: 1P3005 Job No.: R/W: 0 0 13.16 MPO: N Length: Construction: 4.037 Fed: 3.503 State: 875 Local: Fund Cat: Taking Care Of System FFOS: 0 0 0 Rehab And Reconst Awd Date: Summer 16 Anticipated Fed Cat: NHPP Federal Oversight Sec Cat: 0 Payments: TIP#: Future Cost: Estimate Total 4,498

Jun-10-2015 Section 4 - 3 District Northwest Dollars in Thousands

<sup>\*</sup> Subject to the approval of the Transportation Improvement Plan by the governing Metropolitan Planning Organization.

Jefferson City, MO 65102



### 2016-2020 Highway and Bridge Construction Schedule

P.O. Box 270

Construction contingency applied to construction cost in the year the project is awarded. Three percent project growth factor compounded annually is applied to right-of-way and construction costs in program years 2, 3, 4, and 5. STATE FISCAL YEAR PROJECT BUDGETING No inflation is applied to the Funding From Other Sources (FFOS) or Payments. 7/2015- 7/2016- 7/2017- 7/2018- 7/2019-Engineering includes PE costs, CE costs and R/W incidentals. 6/2016 6/2019 Prior Prog. 6/2017 6/2018 6/2020 County: Clinton Thin pavement treatment and shoulder improvements from Rte. 116 in Plattsburg to Rte. Engineering: 13 18 79 0 RT C CC in Clay County. \$760,000 Open Container funds. Route: 1S3088 Job No.: R/W: Length: 8.63 MPO: Y Construction: 1,159 0 Fund Cat: Taking Care Of System Fed: **1.005** State: 251 Local: FFOS: 0 760 0 0 Sec Cat: Preventive Maint Awd Date: Summer 16 Anticipated Fed Cat: S.T.P. Payments: 0 TIP#: Future Cost: Estimate Total 1,275 Clinton Thin payement treatment from Rte. 169 to Rte. N near Gower. County: 10 36 0 0 0 Engineering: Route: RT VV 1L1600B R/W: Job No.: 0 8.01 MPO: N Length: 482 Construction: 0 0 Fund Cat: Taking Care Of System **414** State: 104 Fed: Local: FFOS: Anticipated Fed Cat: Low Type Resurfacing Awd Date: Summer 15 S.T.P. Payments: 0 TIP #: Future Cost: Estimate Total: County: **Daviess** Job Order Contracting for pavement repair from Rte. 6 in Daviess County near Winston 0 0 20 0 Engineering: IS 35 Route: to the Clay County line. Job No.: 0I3002E R/W: 32.19 MPO: N Length: 250 0 Construction: Fund Cat: Statewide Interstate And Major Bridge AC-State: 243 27 State: Local: 0 0 0 FFOS: 0 NHPP Sec Cat: **Preventive Maint** Awd Date: Anticipated Fed Cat: Spring 16 Payments: 0 270 TIP#: Future Cost: Estimate Total Dekalb County: Replace bridge decks in the eastbound and westbound lanes over I-35 in Cameron. 31 Engineering: 55 169 0 0 **US 36** Project involves bridge A1059. Route: Job No.: 1P0875 R/W· 0.64 Length: MPO: N Construction: 1,988 **442** Local: Fund Cat: Taking Care Of System Fed: 1,770 State: FFOS: 0 0 0 0 Fall 16 Anticipated Fed Cat: NHPP Federal Oversight Sec Cat: Rehab And Reconst Awd Date: Payments: 0 TIP#: Future Cost: Estimate Total: 2,243 Resurface roadway in the eastbound lane from east of Grindstone Creek to the Caldwell County: Dekalb 10 19 58 164 0 Engineering: **US 36** County line, and in the westbound lane from Rte. C to Caldwell County line near Route: 1P0918 R/W: 0 0 Job No.: Cameron. 4.47 MPO: N Length: Construction: 2,244 Fund Cat: Taking Care Of System Fed: 1.987 State: 498 Local: FFOS: 0 0 0 Federal Oversight Rehab And Reconst NHPP Sec Cat: Awd Date: **2018** Anticipated Fed Cat: 0 Payments: TIP#: Future Cost: Estimate Total 2.49

Jun-10-2015 Section 4 - 4 District Northwest Dollars in Thousands

 $<sup>{}^*\</sup> Subject\ to\ the\ approval\ of\ the\ Transportation\ Improvement\ Plan\ by\ the\ governing\ Metropolitan\ Planning\ Organization.$ 



P.O. Box 270 Jefferson City, MO 65102

Construction contingency applied to construction cost in the year the project is awarded. Three percent project growth factor compounded annually is applied to right-of-way and construction costs in program years 2, 3, 4, and 5. STATE FISCAL YEAR PROJECT BUDGETING No inflation is applied to the Funding From Other Sources (FFOS) or Payments. 7/2015- 7/2016- 7/2017- 7/2018- 7/2019-Engineering includes PE costs, CE costs and R/W incidentals. 6/2016 Prior Prog. 6/2017 6/2018 6/2019 6/2020 County: Dekalb Reconstruct the horizontal curve in the westbound lane 0.2 mile east of Rte. 33 near 10 43 72 231 Engineering: Route: **US 36** Job No.: 1P3086 R/W: Length: 0.41 MPO: N Construction: 0 3,137 0 Fund Cat: Safety Fed: **3,135** State: 348 Local: FFOS: 0 A 0 Federal Oversight Sec Cat: Safety Awd Date: 2018 Anticipated Fed Cat: Safety Payments: 0 Estimate Total: 3,493 TIP #: Future Cost: Dekalb Thin pavement treatment from Rte. K at Stewartsville to Rte. NN. County: 10 31 0 0 0 Engineering: Route: RT Y 1L1600C R/W: 0 Job No.: 7.22 MPO: N Length: Construction: 402 0 0 Fund Cat: Taking Care Of System 346 State: 87 Fed: Local: FFOS: Anticipated Fed Cat: Low Type Resurfacing Awd Date: Summer 15 S.T.P. Payments: 0 TIP #: Future Cost: Estimate Total: County: Gentry Resurface driving lanes and shoulders from 1.1 miles east of Rte. 169 to 0.5 mile west of 67 29 0 Engineering: US 136 Route: Rte. C in Albany. 1P3006 Job No.: R/W: 0 0 3.86 MPO: N Length: 893 0 0 Construction: Fund Cat: Taking Care Of System Fed: 793 200 State: Local: 0 0 0 FFOS: Awd Date: Anticipated Fed Cat: NHPP Sec Cat: Thin Lift Overlay 2018 Payments: 0 998 TIP#: Future Cost: Estimate Total County: Gentry Replace bridge deck over Linn Creek, 3 miles north of Rte. 136 near Gentry. Project 24 0 Engineering: 37 0 0 **US 169** involves bridge H0619. Route: 1P3064 R/W· Job No.: Length: 0.10 MPO: N Construction: 388 Fund Cat: Taking Care Of System 340 State: 85 Fed: Local: FFOS: 0 0 0 0 Sec Cat: Rehab And Reconst Awd Date: Summer 15 Anticipated Fed Cat: NHPP Payments: 0 TIP#: Future Cost: Estimate Total: Gentry Replace bridge deck over Weldon Branch, 0.5 mile south of Rte. J near Albany. Project County: 19 30 0 0 0 Engineering: Route: RT C involves bridge A2479. 1S3063 R/W: 0 Job No.: 0.10 MPO: N Length: Construction: 314 Fund Cat: Taking Care Of System Fed: 275 State: 69 Local: FFOS: 0 0 0 0 Anticipated Fed Cat: Sec Cat: Rehab And Reconst Awd Date: Summer 15 NHPP 0 Payments: TIP#: Future Cost: Estimate Total 363

Jun-10-2015 Section 4 - 5 District Northwest Dollars in Thousands

<sup>\*</sup> Subject to the approval of the Transportation Improvement Plan by the governing Metropolitan Planning Organization.



P.O. Box 270 Jefferson City, MO 65102

Construction contingency applied to construction cost in the year the project is awarded. Three percent project growth factor compounded annually is applied to right-of-way and construction costs in program years 2, 3, 4, and 5. STATE FISCAL YEAR PROJECT BUDGETING No inflation is applied to the Funding From Other Sources (FFOS) or Payments. 7/2015- 7/2016- 7/2017- 7/2018- 7/2019-Engineering includes PE costs, CE costs and R/W incidentals. Prior Prog. 6/2016 6/2017 6/2018 6/2019 6/2020 County: Gentry Replace bridge deck over Panther Creek, 1.3 miles north of Rte. J near Albany. Project Engineering: 27 30 0 0 RT C involves bridge A2478. Route: Job No.: 1S3068 R/W: Length: 0.09 MPO: N Construction: 398 0 0 Fund Cat: Taking Care Of System 342 State: 86 Local: Fed: FFOS: A 0 0 0 Sec Cat: Rehab And Reconst Awd Date: Summer 15 Anticipated Fed Cat: NHPP Payments: 0 TIP#: Future Cost: Estimate Total Harrison Job Order Contracting for payement repair from the Iowa State line to Rte. 6 in Daviess County: Engineering: 20 0 0 0 Route: IS 35 County near Winston. 0I3002D R/W: Job No.: 49.20 MPO: N Length: 250 Construction: 0 0 Fund Cat: Statewide Interstate And Major Bridge AC-State: 243 27 Local: State: FFOS: Sec Cat: Preventive Maint Awd Date: Spring 16 Anticipated Fed Cat: NHPP Payments: 0 TIP #: Future Cost: Estimate Total: County: Harrison Thin lift overlay from I-35 at the Iowa State line to Rte. M in Eagleville. 21 0 50 0 Engineering: US 69 Route: Job No.: 1L1600D R/W: 0 9.50 MPO: N Length: 726 0 Construction: Fund Cat: Taking Care Of System Fed: 622 State: 155 Local: 0 0 FFOS: 0 S.T.P. Sec Cat: Low Type Resurfacing Awd Date: Anticipated Fed Cat: Summer 16 Payments: 0 807 TIP#: Future Cost: Estimate Total County: Holt Pavement and shoulder improvements from Rte. 111 to I-29 at Mound City. \$910,000 60 81 0 Engineering: 0 0 MO 118 Federal Lands Access Program. Route: 1S3089 R/W· Job No.: Length: 6.54 MPO: N Construction: 1,491 Fund Cat: Taking Care Of System Fed: 1,258 State: 314 Local: FFOS: 910 0 0 0 Sec Cat: Thin Lift Overlay Awd Date: Summer 15 Anticipated Fed Cat: S.T.P. Payments: 0 0 TIP#: Future Cost: Estimate Total: 1,632 County: Holt Replace bridge deck and expansion joints over the Nodaway River in the southbound 25 100 267 0 Engineering: IS 29 lane, 0.8 mile south of Rte. 59 near Oregon. Project involves bridge A1287. Route: 1I3020 0 Job No.: R/W: 0 0 0.16 MPO: N Length: Construction: 3,819 Fed: **3.789** State: 422 Local: Fund Cat: Statewide Interstate And Major Bridge FFOS: 0 0 0 Federal Oversight NHPP Sec Cat: Rehab And Reconst Awd Date: **2018** Anticipated Fed Cat: 0 Payments: TIP#: Future Cost: Estimate Total 4,216

Jun-10-2015 Section 4 - 6 District Northwest Dollars in Thousands

<sup>\*</sup> Subject to the approval of the Transportation Improvement Plan by the governing Metropolitan Planning Organization.



P.O. Box 270 Jefferson City, MO 65102

Construction contingency applied to construction cost in the year the project is awarded. Three percent project growth factor compounded annually is applied to right-of-way and construction costs in program years 2, 3, 4, and 5. STATE FISCAL YEAR PROJECT BUDGETING No inflation is applied to the Funding From Other Sources (FFOS) or Payments. 7/2015- 7/2016- 7/2017- 7/2018- 7/2019-Engineering includes PE costs, CE costs and R/W incidentals. 6/2016 Prior Prog. 6/2017 6/2018 6/2019 6/2020 County: Holt Resurface driving lanes and shoulders from Rte. W to Rte. 118 at Mound City. 110 183 576 Engineering: IS 29 Route: Job No.: 113093 R/W: Length: 15.24 MPO: N Construction: 0 7,769 0 Fund Cat: Statewide Interstate And Major Bridge Fed: 7,775 State: **863** Local: FFOS: 0 A 0 Sec Cat: Preventive Maint Awd Date: 2018 Anticipated Fed Cat: NHPP Payments: 0 TIP#: Future Cost: Estimate Total 8,638 Holt County: Bridge improvements in the northbound and southbound lanes over Kimsey Creek and Engineering: 17 17 105 276 IS 29 Rte. E near Mound City. Project involves bridges A1770 and A1771. Route: 1I3099 R/W: Job No.: 0 0 0 0 0.32 MPO: N Length: Construction: 0 0 3,856 Fund Cat: Taking Care Of System Fed: **3.843** State: 428 Local: FFOS: 0 Rehab And Reconst Awd Date: 2019 Anticipated Fed Cat: **NHPP** Federal Oversight Sec Cat: Payments: 0 TIP#: Future Cost: Estimate Total 4,271 County: Holt Bridge painting in the northbound and southbound lanes over Davis Creek, near Mound 0 2 28 0 Engineering: IS 29 Route: City. Involves bridges A1767. Job No.: 1P3023B R/W: 0 0.04 MPO: N Length: 339 0 Construction: Fund Cat: Taking Care Of System Fed: **332** State: 37 Local: 0 0 FFOS: 0 Awd Date: Anticipated Fed Cat: NHPP Sec Cat: Preventive Maint 2017 Payments: 375 TIP#: Future Cost: Estimate Total Bridge improvements in northbound and southbound lanes over Davis Creek and County: Holt 0 Engineering: 10 97 0 IS 29 abandoned railroad near Mound City. Involves bridges A1767 and A1768. Route: 1P3023C R/W· 40 Job No.: Length: 0.07 MPO: N Construction: 1,413 Fund Cat: Taking Care Of System Fed: 1,404 State: 156 Local: FFOS: 0 0 Anticipated Fed Cat: Sec Cat: Preventive Maint Awd Date: Summer 16 NHPP Payments: 0 TIP#: Future Cost: Estimate Total: 1,568 Replace bridge over Big Muddy Creek 2.9 miles east of Rte. 65 near Princeton. Project County: Mercer 43 75 105 0 Engineering: **US 136** involves bridge H0953. Route: 1P3100 5 R/W: 0 0 Job No.: 0.10 MPO: N Length: Construction: 1,174 Fund Cat: Taking Care Of System Fed: 1.121 State: 281 Local: FFOS: 0 0 0 Federal Oversight Rehab And Reconst 2018 Anticipated Fed Cat: NHPP Sec Cat: Awd Date: Payments: TIP#: Future Cost: Estimate Total 1,402

Jun-10-2015 Section 4 - 7 District Northwest Dollars in Thousands

<sup>\*</sup> Subject to the approval of the Transportation Improvement Plan by the governing Metropolitan Planning Organization.



P.O. Box 270 Jefferson City, MO 65102

STATE FISCAL YEAR PROJECT BUDGETING

Construction contingency applied to construction cost in the year the project is awarded.

Three percent project growth factor compounded annually is applied to right-of-way and construction costs in program years 2, 3, 4, and 5. No inflation is applied to the Funding From Other Sources (FFOS) or Payments.

	is applied to the Funding gincludes PE costs, CE co			Payments.				Prior Prog.	7/2015- 6/2016	7/2016- 6/2017	7/2017- 6/2018	7/2018- 6/2019	7/2019- 6/2020
County: Route:		Replace bridge ove bridge P0670.	er Brushy Creek	, 5.7 miles south of Rte. B	near Mercer. Pr	roject involves	Engineering.	23	20	34	45	0	0
Job No.:	2S2179						R/W:	0	0	1	0	0	0
Length:	<b>0.20</b> MPO: 1						Construction:	0	0	0	707	0	(
Fund Cat:	Taking Care Of System			Fed: <b>647</b>		Local: (	FFOS:	0	0	0	0	0	
Sec Cat:	Rehab And Reconst	Awd Date:	2018	Anticipated Fed Cat:		NHPP	Paymants:	٥	0	0	0	0	(
TIP #:			Future Cost:	0	Estimate Total:		Payments:	U	U	U	<u> </u>		
County: Route: Job No.:		Replace bridge dec Rte. B near Bolcko		loud Creek in the northbo wes bridge H0719.	ound lanes, 1.7 m	iles north of	Engineering: R/W:	50	58	0	0	0	(
Length:	<b>0.20</b> MPO: 1	V							v	Ü			,
Fund Cat:	Taking Care Of System			Fed: <b>556</b>	State: 140	Local: (	Construction:	0	638	0	0	0	(
Sec Cat:	Rehab And Reconst	Awd Date:	Summer 15			NHPP	FFOS:	0	0	0	0	0	(
TIP #:	1101110	11,74 24.0.	Future Cost:	0	Estimate Total:		Payments:	0	0	0	0	0	(
County:	•	0 1		Creek,1.7 miles north of l	Rte. B near Bolck	kow. Project	Engineering:	1	1	12	0	0	
Route: Job No.:	US 71 1P3056B	involves bridge H0	719.				R/W:	0	0	0	0	0	0
Length:	<b>0.20</b> MPO: 1	N					Construction:	0	0	165	0	0	0
Fund Cat:	Taking Care Of System	l		Fed: <b>143</b>	State: 35	Local: (	FFOS:	0	0	0	0	0	
Sec Cat:	Preventive Maint	Awd Date:	2017	Anticipated Fed Cat:		NHPP	_	١					
TIP#:			Future Cost:	0	Estimate Total:	179	Payments:	0	0	0	0	0	(
County: Route:		Replace bridge dec Maryville. Project		Clear Creek, 3.2 miles no R0192.	orth of Rte. 71 no	orth of	Engineering:	13	19	0	0	0	0
Job No.:	1S3090	, s	9				R/W:	0	0	0	0	0	(
Length:	<b>0.10</b> MPO: 1						Construction:	0	200	0	0	0	0
Fund Cat:	Taking Care Of System			Fed: 175		Local:	FFOS:	0	0	0	0	0	
Sec Cat:	Rehab And Reconst	Awd Date:	Summer 15			NHPP	_	ا ا				v	
TIP#:			Future Cost:	0	Estimate Total:	232	Payments:	U	0	0	0	0	
County: Route:	RT FF	Bridge painting ov Maryville. Project		Clear Creek, 3.2 miles nort R0192.	th of Rte. 71 nort	th of	Engineering:	1	1	6	0	0	0
Job No.:	1S3090B						R/W:	0	0	0	0	0	0
Length:	<b>0.10</b> MPO: 1			P. 1 44	g	T 1 (	Construction:	0	0	69	0	0	(
Fund Cat: Sec Cat:	Taking Care Of System Preventive Maint	Awd Date:	2017	Fed: 61 Anticipated Fed Cat:		Local: ( NHPP	FFOS:	0	0	0	0	0	(
TIP#:			Future Cost:	0	Estimate Total:		Payments:	0	0	0	0	0	0

<sup>\*</sup> Subject to the approval of the Transportation Improvement Plan by the governing Metropolitan Planning Organization.

Jun-10-2015 Section 4 - 8 **District Northwest Dollars in Thousands** 



Sec Cat:

TIP#:

Rehab And Reconst

### 2016-2020 Highway and Bridge Construction Schedule

P.O. Box 270 Jefferson City, MO 65102

0

Construction contingency applied to construction cost in the year the project is awarded. Three percent project growth factor compounded annually is applied to right-of-way and construction costs in program years 2, 3, 4, and 5. STATE FISCAL YEAR PROJECT BUDGETING No inflation is applied to the Funding From Other Sources (FFOS) or Payments. 7/2015- 7/2016- 7/2017- 7/2018- 7/2019-Engineering includes PE costs, CE costs and R/W incidentals. Prior Prog. 6/2016 6/2017 6/2018 6/2019 6/2020 Replace bridge deck over Middle Fork of 102 River, 0.4 mile east of Rte. 148 near County: Nodaway 37 32 0 Engineering: RT JJ Hopkins. Project involves bridge L0737. Route: Job No.: 183057 R/W: Length: 0.10 MPO: N Construction: 328 0 0 Fund Cat: Taking Care Of System 288 Fed: State: 72 Local: FFOS: A 0 0 0 Sec Cat: Rehab And Reconst Awd Date: Summer 15 Anticipated Fed Cat: NHPP Payments: 0 TIP#: Future Cost: Estimate Total 397 Nodaway Bridge painting over Middle Fork 102 River, 0.4 mile east of Rte. 148 near Hopkins. County: 8 0 0 Engineering: Route: RT JJ Project involves bridge L0737. 1S3057B R/W: 0 Job No.: 0.10 MPO: N Length: Construction: 150 0 Fund Cat: Taking Care Of System Fed: 128 State: 31 Local: FFOS: 0 Preventive Maint Awd Date: 2017 Anticipated Fed Cat: NHPP Payments: 0 TIP #: Future Cost: Estimate Total: County: **Nodaway** Replace bridge deck over 102 River, 2.2 miles east of Rte. 71 near Arkoe. Project involves 40 0 0 64 0 Engineering: RT U Route: bridge R0089. Job No.: 1S0623 R/W: 0.50 MPO: N Length: 630 0 Construction: Fund Cat: Taking Care Of System Fed: 555 State: 139 Local: 0 0 0 FFOS: 0 NHPP Sec Cat: Rehab And Reconst Awd Date: Anticipated Fed Cat: Summer 15 Payments: 0 734 TIP#: Estimate Total: Future Cost: County: Nodaway Bridge painting over 102 River, 2.2 miles east of Rte. 71 near Arkoe. Project involves 9 0 Engineering: 0 RT U bridge R0089. Route: 1S0623B R/W· Job No.: Length: 0.12 MPO: N Construction: 144 Fund Cat: Taking Care Of System 123 31 Local: Fed: State: FFOS: 0 0 0 Sec Cat: **Preventive Maint** Awd Date: 2017 Anticipated Fed Cat: NHPP Payments: 0 TIP#: Future Cost: Estimate Total: Putnam Bridge improvements over Shoal Creek, 2.2 miles north of Rte. 129 near Unionville. County: 23 11 21 40 0 Engineering: Route: RT CC Project involves bridge N0074. 0 2S2180 R/W: 0 Job No.: 1 0.20 MPO: N Length: Construction: 390 Fund Cat: Taking Care Of System Fed: 371 State: 92 Local: FFOS: 0 0 0

2018

Future Cost:

Awd Date:

Anticipated Fed Cat:

Jun-10-2015 Section 4 - 9 District Northwest Dollars in Thousands

Estimate Total

NHPP

486

Payments:

 $<sup>{}^*\</sup> Subject\ to\ the\ approval\ of\ the\ Transportation\ Improvement\ Plan\ by\ the\ governing\ Metropolitan\ Planning\ Organization.$ 



P.O. Box 270 Jefferson City, MO 65102

Construction contingency applied to construction cost in the year the project is awarded. Three percent project growth factor compounded annually is applied to right-of-way and construction costs in program years 2, 3, 4, and 5.

STATE FISCAL YEAR PROJECT BUDGETING

No inflation is applied to the Funding From Other Sources (FFOS) or Payments. Engineering includes PE costs, CE costs and R/W incidentals.							Prior Prog.	7/2015- 6/2016	7/2016- 6/2017	7/2017- 6/2018	7/2018- 6/2019	7/2019- 6/2020	
County: Route:	Various Various	1 0	Enhancement projects at various primary route locations in the Northwest District. §221,000 from Statewide Transportation Enhancement funds.			Engineering:	0	0	0	0	0	0	
Job No.:	0P3011B						R/W:	0	0	0	0	0	0
Length:	<b>0.00</b> MPO:						Construction:	0	0	228	0	0	0
	Taking Care Of System		2017	Fed: 182		Local:	FFOS:	0	0	221	0	0	0
Sec Cat: TIP #:	N- Ada Trans	Awd Date:	<b>2017</b> Future Cost:	Anticipated Fed Cat:  0	Estimate Total:	S.T.P.	Payments:	0	0	0	0	0	0
	Various	Ich Oudou Contro		cable and guardrail repai			1						
County: Route: Job No.:	Various 1P3022	locations in the No	0 0		r at various majo	or route	Engineering: R/W:	$\begin{bmatrix} 1\\0 \end{bmatrix}$	1	28	0	0	0
Length:	<b>0.00</b> MPO:	Y					Construction:		0	361	0	0	0
•	Taking Care Of System	m		Fed: 312	State: 78	Local:							
Sec Cat:	Routine Maintenance	Awd Date:	2017	Anticipated Fed Cat:	:	S.T.P.	FFOS:	0	0	0	0	0	0
TIP#:			Future Cost:	0	Estimate Total:	39	Payments:	0	0	0	0	0	0
County:	Various			cable and guardrail repai	r at various majo	or route	Engineering:	0	5	0	0	0	0
Route: Job No.:	Various 1P3065	locations in the No	orthwest District	•			R/W:	0	0	0	0	0	0
Length:	<b>0.00</b> MPO:	Y					Construction:	0	316	0	0	0	0
Fund Cat:	Taking Care Of System	m		AC-State: 257	State: 64	Local:	FFOS:	0	0	0	0	0	
Sec Cat:	Routine Maintenance	Awd Date:	Spring 16	•		S.T.P.	_	١		-	_		ď
TIP#:			Future Cost:	0	Estimate Total:	32	Payments:	0	0	0	0	0	
County: Route:	Various Various	On-call work zone	enforcement at	various locations in the N	Northwest District	t.	Engineering:	0	0	0	0	0	0
	1P3098						R/W:	0	0	0	0	0	0
Length:	<b>0.00</b> MPO:	Y					Construction:	0	15	0	0	0	0
Fund Cat:	Safety			Fed: 13	State: 2	Local:	FFOS:	0	0	0	0	0	
Sec Cat:	Safety	Awd Date:	N/A	Anticipated Fed Cat:		Safety		Ů		-	v		
TIP#:			Future Cost:	0	Estimate Total:	1:	Payments:	0	0	0	0	0	0
County: Route:	Worth MO 246	Replace bridge ove bridge J0840.	er the Platte Riv	er 1 mile east of Rte. 46 n	ear Sheridan. Pr	oject involves	Engineering:	90	12	12	70	0	0
Job No.:	1S1049						R/W:	0	12	0	0	0	0
Length:	<b>0.10</b> MPO:						Construction:	0	0	0	1,047	0	0
	Taking Care Of System		****	Fed: 923		Local:	FFOS:	0	0	0	0	0	0
Sec Cat:	Rehab And Reconst	Awd Date:	2018	Anticipated Fed Cat:		NHPP		٥	0	0	0	0	Λ
TIP #:			Future Cost:	0	Estimate Total:	1,24	rayments:		<u> </u>	<u> </u>	U	U	U

<sup>\*</sup> Subject to the approval of the Transportation Improvement Plan by the governing Metropolitan Planning Organization.

Jun-10-2015 Section 4 - 10 **District Northwest Dollars in Thousands** 





P.O. Box 270 Jefferson City, MO 65102

Construction contingency applied to construction cost in the year the project is awarded. Three percent project growth factor compounded annually is applied to right-of-way and construction costs in program years 2, 3, 4, and 5. STATE FISCAL YEAR PROJECT BUDGETING No inflation is applied to the Funding From Other Sources (FFOS) or Payments. 7/2015- 7/2016- 7/2017- 7/2018- 7/2019-Engineering includes PE costs, CE costs and R/W incidentals. 6/2016 6/2017 6/2018 6/2019 Prior Prog. 6/2020 Worth Thin lift overlay from Rte. 169, at Grant City, to Rte. 69 near Eagleville. County: Engineering: 36 109 0 0 Route: MO 46 Job No.: 1L1600E R/W: 10 Length: 24.19 MPO: N Construction: 1,606 0 Fund Cat: Taking Care Of System Fed: **1,374** State: **342** Local: FFOS: 0 0 0 0 Sec Cat: Low Type Resurfacing Awd Date: Summer 16 Anticipated Fed Cat: S.T.P. Payments: 0 TIP #: Future Cost: Estimate Total 1,762 County: Worth Replace bridge over Middle Fork of the Grand River 0.2 mile west of Rte. A near 202 Engineering: 37 35 74 0 MO 46 Sheridan. Project involves bridge G0795. Route: 1S2227 R/W: Job No.: 11 0 0 0.20 MPO: N Length: Construction: 0 0 2,355 0 Fund Cat: Major Projects & Emerging Needs Fed: **2,010** State: 502 Local: FFOS: 0 0 NHPP Rehab And Reconst Awd Date: 2018 Anticipated Fed Cat: Payments: 0 0 TIP #: Future Cost: Estimate Total 2,714

**Dollars in Thousands** 

<sup>\*</sup> Subject to the approval of the Transportation Improvement Plan by the governing Metropolitan Planning Organization.

Jun-10-2015 Section 4 - 11 District Northwest





P.O. Box 270 Jefferson City, MO 65102

Construction contingency applied to construction cost in the year the project is awarded. Three percent project growth factor compounded annually is applied to right-of-way and construction costs in program years 2, 3, 4, and 5.

No inflation is applied to the Funding From Other Sources (FFOS) or Payments. Engineering includes PE costs, CE costs and R/W incidentals.

	STA	TE FISCA	L YEAR PI	ROJECT B	UDGETING	G
	Prior Prog.	7/2015- 6/2016	7/2016- 6/2017	7/2017- 6/2018	7/2018- 6/2019	7/2019- 6/2020
FFOS:	1	5,688	1,947	0	0_	0
Total R/W:	29	173	7	0	0	0
Total Construction:	0	15,760	15,342	30,167	3,856	95
Paybacks:	0	0	0	0	0	0
Sub-Total:	29	15,933	15,349	30,167	3,856	95
Total Engineering:	1,445	1,670	1,829	2,212	277	6
Grand Total:	1,474	17,603	17,178	32,379	4,133	101
		2016	2017	2018	2019	2020
	State	3,351	3,196	4,177	413	20
	AC-State	3,391	0	0	0	0
	Local	0	0	0	0	0
Su	b-total State	6,742	3,196	4,177	413	20
Federal						
Sub-t	otal Federal	10,861	13,982	28,202	3,720	81
G	rand Total	17,603	17,178	32,379	4,133	101

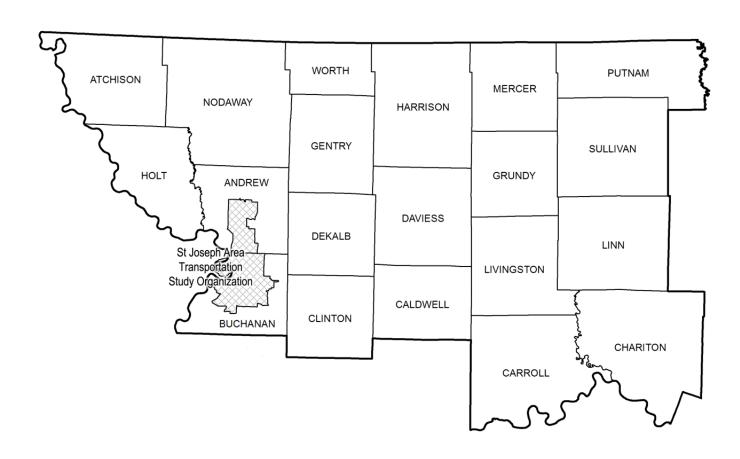
Project Count: 52

**Dollars in Thousands** 

<sup>\*</sup> Subject to the approval of the Transportation Improvement Plan by the governing Metropolitan Planning Organization.

Jun-10-2015 Section 4 - 1 District Northwest





**MoDOT's Northwest District** 

PAYMENT PROJECTS





P.O. Box 270 Jefferson City, MO 65102

Construction contingency applied to construction cost in the year the project is awarded. Three percent project growth factor compounded annually is applied to right-of-way and construction costs in program years 2, 3, 4, and 5. STATE FISCAL YEAR PROJECT BUDGETING No inflation is applied to the Funding From Other Sources (FFOS) or Payments. 7/2015- 7/2016- 7/2017- 7/2018- 7/2019-Engineering includes PE costs, CE costs and R/W incidentals. 6/2016 6/2017 6/2018 6/2019 Prior Prog. 6/2020 County: Buchanan Payback from the Economic Development program to Buchanan County Agri-Business Engineering: 0 0 Route: **US 36** Center Board in SFY 2020 for the design, engineering and Right way of project 1P3035. Job No.: 1P3035Z R/W: Length: 0.50 MPO: Y Construction: 0 0 Fund Cat: Major Projects & Emerging Needs 357 Fed: State: Local: FFOS: 0 0 0 357 Sec Cat: Regional Awd Date: N/A Anticipated Fed Cat: State 357 Payments: 0 TIP#: Future Cost: Estimate Total 357 County: Various Section 14 streambank protection project with the Corps of Engineers within the Engineering: 7 2 0 0 Northwest District. Corps of Engineers to design and administer project. Cost shown Route: Various 1S3079 represents MoDOT's share. Payment to Corp for design work in FY 2016. R/W: Job No.: 20 0.00MPO: N Length: Construction: 0 0 0 Fund Cat: Major Projects & Emerging Needs Fed: 264 State: 65 Local: FFOS: Rehab And Reconst Awd Date: N/A Anticipated Fed Cat: S.T.P. Payments: 40 260 TIP #: Future Cost: Estimate Total 335 County: Various Payback beginning in SFY 2008 for Safe and Sound bridge improvements in the 0 0 0 0 Engineering: Northwest District. Route: Various Job No.: 5B0800O R/W: 169 0.00 MPO: Y Length: 0 0 Construction: Fund Cat: Taking Care Of System Fed: State: 43,615 Local 169 0 0 0 FFOS: Sec Cat: Rehab And Reconst Awd Date: N/A Anticipated Fed Cat: State 8,723 Payments: 36,462 8,723 8,723 8,723 8,723 TIP#: **BR-33** Future Cost: > 100,000 Estimate Total: □ U 80,246

<sup>\*</sup> Subject to the approval of the Transportation Improvement Plan by the governing Metropolitan Planning Organization.

Jun-10-2015 Section 4 - 1 District Northwest





P.O. Box 270 Jefferson City, MO 65102

Construction contingency applied to construction cost in the year the project is awarded. Three percent project growth factor compounded annually is applied to right-of-way and construction costs in program years 2, 3, 4, and 5.

No inflation is applied to the Funding From Other Sources (FFOS) or Payments. Engineering includes PE costs, CE costs and R/W incidentals.

	STA	STATE FISCAL YEAR PROJECT BUDGETING								
	Prior Prog.	7/2015- 6/2016	7/2016- 6/2017	7/2017- 6/2018	7/2018- 6/2019	7/2019- 6/2020				
FFOS:	169	0	0	0	0	357				
Total R/W:	169	20	0	0	0	0				
Total Construction:	0	0	0	0	0	0				
Paybacks:	36,462	8,763	8,983	8,723	8,723	9,080				
Sub-Total:	36,631	8,783	8,983	8,723	8,723	9,080				
Total Engineering:	6	7	2	0	0	0				
Grand Total:	36,637	8,790	8,985	8,723	8,723	9,080				
	_	2016	2017	2018	2019	2020				
	State	8,736	8,775	8,723	8,723	9,080				
	AC-State	0	0	0	0	0				
	Local	0	0	0	0	0				
Su	b-total State	8,736	8,775	8,723	8,723	9,080				
Federal										
Sub-t	otal Federal	54	210	0	0	0				
G	rand Total	8,790	8,985	8,723	8,723	9,080				

Project Count: 3

<sup>\*</sup> Subject to the approval of the Transportation Improvement Plan by the governing Metropolitan Planning Organization.

Jun-10-2015 Section 4 - 1 District Northwest





P.O. Box 270 Jefferson City, MO 65102

STATE FISCAL VEAR PROJECT RUDGETING

Construction contingency applied to construction cost in the year the project is awarded. Three percent project growth factor compounded annually is applied to right-of-way and construction costs in program years 2, 3, 4, and 5.

No inflation is applied to the Funding From Other Sources (FFOS) or Payments. Engineering includes PE costs, CE costs and R/W incidentals.

Northwest

Total

	SIA	TE FISCA	LYEARPE	COJECT B	UDGETING	J
	Prior	7/2015-	7/2016-	7/2017-	7/2018-	7/2019-
	Prog.	6/2016	6/2017	6/2018	6/2019	6/2020
FFOS:	170	5,688	1,947	0	0	357
Total R/W:	198	193	7	0	0	0
Total Construction:	0	15,760	15,342	30,167	3,856	95
Paybacks:	36,462	8,763	8,983	8,723	8,723	9,080
Sub-Total:	36,660	24,716	24,332	38,890	12,579	9,175
Total Engineering:	1,451	1,677	1,831	2,212	277	6
Grand Total:	38,111	26,393	26,163	41,102	12,856	9,181
		2016	2017	2018	2019	2020
	State	12,087	11,971	12,900	9,136	9,100
	AC-State	3,391	0	0	0	0
	Local	0	0	0	0	0
Su	b-total State	15,478	11,971	12,900	9,136	9,100
Federal						
Sub-t	total Federal	10,915	14,192	28,202	3,720	81
G	Frand Total	26,393	26,163	41,102	12,856	9,181

Project Count: 55

**Dollars in Thousands** 

<sup>\*</sup> Subject to the approval of the Transportation Improvement Plan by the governing Metropolitan Planning Organization.

Jun-10-2015 Section 4 - 1 District Northwest





**MoDOT's Northeast District** 



TIP#:

### 2016-2020 Highway and Bridge Construction Schedule

P.O. Box 270 Jefferson City, MO 65102

Construction contingency applied to construction cost in the year the project is awarded. Three percent project growth factor compounded annually is applied to right-of-way and construction costs in program years 2, 3, 4, and 5. STATE FISCAL YEAR PROJECT BUDGETING No inflation is applied to the Funding From Other Sources (FFOS) or Payments. 7/2015- 7/2016- 7/2017- 7/2018- 7/2019-Engineering includes PE costs, CE costs and R/W incidentals. **Prior Prog** 6/2016 6/2017 6/2018 6/2019 6/2020 County: Adair Replace bridge over Mussell Fork drainage ditch 0.2 mile east of Sullivan County line. 163 92 0 Engineering: MO 11 Project involves bridge K0305. Route: Job No.: 2S0412B R/W: 11 Length: 0.06 MPO: N Construction: 912 0 0 Fund Cat: Taking Care Of System 200 Fed: State: Local: FFOS: 0 0 0 0 Sec Cat: Rehab And Reconst Awd Date: Winter 16 Anticipated Fed Cat: **NHPP** Payments: 0 TIP#: Future Cost: Estimate Total 1,178 Audrain Replace expansion joints on Rte. 15 over Rte. 54 in Audrain Co., Rte. 6 over Rte. 24, and County: Engineering: 17 0 0 0 Route: MO 15 Rte. 24 over South Fabius River in Marion Co. Project involves bridges A4709, A2139 and 2P3079 R/W: A2021. \$205,000 District Operations funds. Job No.: MPO: N 0.18 Length: Construction: 205 0 Fund Cat: Taking Care Of System 177 State: 45 Local: Fed: FFOS: 205 Sec Cat: Preventive Maint Awd Date: Fall 15 Anticipated Fed Cat: NHPP Payments: 0 0 TIP #: Future Cost: Estimate Total: 223 County: Audrain Replace bridge over Fish Branch 0.1 mile north of Rte. T near Mexico. Project involves 0 0 124 0 Engineering: MO 15 Route: bridge H0548. Job No.: 2P3087 R/W: 5 0.07 MPO: N Length: 853 0 0 Construction: Fund Cat: Taking Care Of System Fed: 784 198 State: Local: 0 0 0 FFOS: 0 NHPP Sec Cat: Rehab And Reconst Awd Date: Anticipated Fed Cat: Spring 16 0 Payments: 984 TIP#: Estimate Total: Future Cost: Audrain Pavement improvements from 0.1 mile west of Rte. E in Audrain County near Mexico to County: 5 Engineering: 1 113 MO 22 Rte. F in Boone County. Route: Job No.: 2P3095 R/W· 0 Length: 17.66 MPO: N Construction: 1,716 Fund Cat: Taking Care Of System Fed: 1.469 State: 367 Local: FFOS: 0 0 0 2019 Anticipated Fed Cat: Federal Oversight Sec Cat: Preventive Maint Awd Date: S.T.P. Payments: 0 0 TIP#: Future Cost: Estimate Total: Audrain Pavement improvements from 0.1 mile west of Rte. E in Audrain County near Mexico to County: 75 155 0 0 0 Engineering: Route: MO 22 Rte. F in Boone County. 3P2207 R/W: Job No.: 17.66 MPO: N Length: Construction: 2,185 Fund Cat: Taking Care Of System AC-State: 1.872 State: 468 Local: FFOS: 0 0 0 0 Sec Cat: Rehab And Reconst Awd Date: Winter 16 Anticipated Fed Cat: S.T.P. 0

Future Cost:

Estimate Total

Payments:

2.41

<sup>\*</sup> Subject to the approval of the Transportation Improvement Plan by the governing Metropolitan Planning Organization.



P.O. Box 270 Jefferson City, MO 65102

Construction contingency applied to construction cost in the year the project is awarded. Three percent project growth factor compounded annually is applied to right-of-way and construction costs in program years 2, 3, 4, and 5. STATE FISCAL YEAR PROJECT BUDGETING No inflation is applied to the Funding From Other Sources (FFOS) or Payments. 7/2015- 7/2016- 7/2017- 7/2018- 7/2019-Engineering includes PE costs, CE costs and R/W incidentals. 6/2016 6/2017 Prior Prog. 6/2018 6/2019 6/2020 County: Audrain Pedestrian improvements on north and south sides of road from Martin Luther King 0 Engineering: BU 54 Drive to Christy Street in Mexico. \$93,000 Statewide Transportation Enhancement funds. Route: Job No.: 2S3006D R/W: Length: 0.11 MPO: N Construction: 116 0 0 Fund Cat: Taking Care Of System 100 State: 25 Local: Fed: FFOS: 93 0 0 0 Sec Cat: N- Ada Trans Awd Date: Summer 15 Anticipated Fed Cat: NHPP Payments: 0 TIP#: Future Cost: Estimate Total 141 Audrain Pavement treatment from Rte. BB north junction to Rte. 19 in Wellsville. County: 9 0 0 0 Engineering: Route: RT AA 2L1601B R/W: Job No.: 6.16 MPO: N Length: Construction: 111 0 0 Fund Cat: Taking Care Of System 96 State: 24 Fed: Local: FFOS: Anticipated Fed Cat: Preventive Maint Awd Date: Summer 15 S.T.P. Payments: 0 TIP #: Future Cost: Estimate Total: County: Knox Replace bridge over North River 0.3 mile south of Rte. 156 near Novelty. Project involves 16 0 0 66 0 Engineering: MO 151 Route: bridge S0073. Job No.: 2S3073 R/W: 0.06 MPO: N Length: 454 0 0 Construction: Fund Cat: Major Projects & Emerging Needs Fed: State: 104 416 Local: 0 0 0 FFOS: 0 Anticipated Fed Cat: NHPP Sec Cat: Rehab And Reconst Awd Date: Winter 16 Payments: 0 537 TIP#: Future Cost: Estimate Total Bridge improvements over Middle Fabius River 1.9 miles south of Rte. Y near Labelle. County: Lewis 11 19 Engineering: 1 152 RT K Project involves bridge X0192. Route: Job No.: 3S2202 R/W· 10 0 0.05 Length: MPO: N Construction: 1,151 Fund Cat: Taking Care Of System Fed: 1.068 State: 266 Local: FFOS: 0 0 0 Federal Oversight Sec Cat: Rehab And Reconst Awd Date: 2019 Anticipated Fed Cat: NHPP Payments: 0 0 TIP#: Future Cost: Estimate Total: 1.345 Lincoln Replace bridge over Crooked Creek 1.5 miles south of Rte. C near Moscow Mills. Project County: 63 0 0 0 Engineering: Route: RT MM involves bridge R0208. 3S2184 R/W: 0 Job No.: 0.06 MPO: N Length: Construction: 485 Fund Cat: Taking Care Of System Fed: 438 State: 110 Local: FFOS: 0 0 0 0 Anticipated Fed Cat: Sec Cat: Rehab And Reconst Awd Date: Winter 16 NHPP 0 Payments: TIP#: Future Cost: Estimate Total 595

<sup>\*</sup> Subject to the approval of the Transportation Improvement Plan by the governing Metropolitan Planning Organization.



P.O. Box 270 Jefferson City, MO 65102

Construction contingency applied to construction cost in the year the project is awarded. Three percent project growth factor compounded annually is applied to right-of-way and construction costs in program years 2, 3, 4, and 5. STATE FISCAL YEAR PROJECT BUDGETING No inflation is applied to the Funding From Other Sources (FFOS) or Payments. 7/2015- 7/2016- 7/2017- 7/2018- 7/2019-Engineering includes PE costs, CE costs and R/W incidentals. 6/2016 6/2019 Prior Prog. 6/2017 6/2018 6/2020 County: Macon Replace bridge over East Fork Chariton River 2.3 miles east of Rte. 3 near La Plata. Engineering: 10 93 0 0 MO 156 Project involves bridge S0993. Route: Job No.: 2S0438 R/W: Length: 0.05 MPO: N Construction: 578 0 0 Fund Cat: Major Projects & Emerging Needs Fed: 539 State: **136** Local: FFOS: A 0 0 0 Sec Cat: Rehab And Reconst Awd Date: Winter 16 Anticipated Fed Cat: NHPP Payments: 0 TIP#: Future Cost: Estimate Total 685 Marion High friction surface treatment on southbound lanes from 0.2 mile south of west outer County: Engineering: 5 0 0 0 Route: US 61 road Rte. 61 to Rtes. W and 168 intersection in Hannibal. \$48,800 Accelerated Innovation 2L1600B Deployment (AID) and \$8,000 AID credit for testing. R/W: Job No.: 0.19 MPO: N Length: Construction: 61 0 0 State: Fund Cat: Safety Fed: 6 Local: FFOS: 57 Sec Cat: Safety Awd Date: Fall 15 Anticipated Fed Cat: Safety Payments: 0 0 TIP #: Future Cost: Estimate Total County: Marion Pavement treatment on eastbound and westbound lanes from 0.2 mile west of Rte. 61 to 0 Engineering: 2 41 0 IS 72 Route: the Mississippi River in Hannibal. Job No.: 213096 R/W: 0 3.69 MPO: N Length: 577 0 Construction: Fund Cat: Statewide Interstate And Major Bridge Fed: 558 62 Local: State: 0 0 0 FFOS: Fall 16 Anticipated Fed Cat: NHPP Sec Cat: **Preventive Maint** Awd Date: Payments: 0 620 TIP#: Future Cost: Estimate Total County: Montgomery Job Order Contracting for pavement repair from the Callaway County line to the St. 40 0 Engineering: 0 0 IS 70 **Charles County line.** Route: 0I3002J R/W· Job No.: Length: 38.60 MPO: N Construction: 500 Fund Cat: Statewide Interstate And Major Bridge 485 AC-State: State: 55 Local: FFOS: 0 0 0 0 Sec Cat: Preventive Maint Awd Date: Spring 16 Anticipated Fed Cat: NHPP Payments: 0 TIP#: Future Cost: Estimate Total: County: Montgomery Pavement improvements on eastbound lanes from the Callaway County line to 1.1 miles 90 0 0 0 Engineering: IS 70 west of Rte. 161 near Mineola. Route: 213055 0 Job No.: R/W: 4.48 MPO: N Length: Construction: 1,171 Fund Cat: Major Projects & Emerging Needs AC-State: 1.135 State: 126 Local: FFOS: 0 0 0 Fall 15 Anticipated Fed Cat: NHPP Federal Oversight Sec Cat: Rehab And Reconst Awd Date: 0 Payments: TIP#: Future Cost: Estimate Total 1,265

Jun-10-2015 Section 4 - 3 District Northeast Dollars in Thousands

<sup>\*</sup> Subject to the approval of the Transportation Improvement Plan by the governing Metropolitan Planning Organization.



P.O. Box 270 Jefferson City, MO 65102

Construction contingency applied to construction cost in the year the project is awarded. Three percent project growth factor compounded annually is applied to right-of-way and construction costs in program years 2, 3, 4, and 5. STATE FISCAL YEAR PROJECT BUDGETING No inflation is applied to the Funding From Other Sources (FFOS) or Payments. 7/2015- 7/2016- 7/2017- 7/2018- 7/2019-Engineering includes PE costs, CE costs and R/W incidentals. Prior Prog. 6/2016 6/2017 6/2018 6/2019 6/2020 County: Montgomery Job Order Contracting for guard cable repair on I-70 in Montgomery and Warren 20 0 Engineering: IS 70 Counties, Rte. T in Ralls County and Rte. 36 in Macon County. Route: Job No.: 213092 R/W: Length: 40.12 MPO: N Construction: 250 0 0 Fund Cat: Taking Care Of System AC-State: 216 State: 54 Local: FFOS: 0 0 0 Sec Cat: **Routine Maintenance** Awd Date: Spring 16 Anticipated Fed Cat: S.T.P. Payments: 0 TIP#: Future Cost: Estimate Total Pavement improvements on eastbound lanes from 1.1 miles west of Rte. 161 to 2 miles east County: Montgomery Engineering: 114 219 0 0 0 IS 70 Route: of Rte. F near New Florence. 312189 Job No.: R/W: 12.53 MPO: N Length: Construction: 3,169 Fund Cat: Statewide Interstate And Major Bridge AC-State: 3.049 State: 339 Local: FFOS: Awd Date: Fall 15 Anticipated Fed Cat: Federal Oversight Sec Cat: Rehab And Reconst Payments: 0 TIP#: Future Cost: Estimate Total 3,502 Bridge improvements over Loutre River 2.2 miles west of Rte. 161 near Danville. Project County: Montgomery 80 2 2 292 2 89 Engineering: IS 70 Route: involves bridge A0971. 312195 Job No.: R/W: 0 0.11 MPO: N Length: 0 4,750 Construction: Fund Cat: Statewide Interstate And Major Bridge Fed: **4,624** State: 513 Local: 0 0 0 FFOS: Sec Cat: Rehab And Reconst Awd Date: 2020 Anticipated Fed Cat: **NHPP** Federal Oversight Payments: 0 TIP #: Future Cost: Estimate Total: 5.217 County: Montgomery Pavement treatment from 0.2 mile east of Bluffton Road to Rte. 19 near McKittrick. Engineering: 1 1 20 MO 94 Route: 5S3049B R/W· Job No.: 0 Length: 9.94 MPO: N Construction: 279 Fund Cat: Taking Care Of System 242 60 Local: Fed: State: FFOS: 0 0 0 Sec Cat: Preventive Maint Awd Date: 2019 Anticipated Fed Cat: S.T.P. Payments: 0 TIP#: 302 Future Cost: Estimate Total: Montgomery Pavement treatment from Rte. AA to end of state maintenance near Wellsville. County: 5 0 0 0 Engineering: Route: RT PP 2L1601C R/W: Job No.: 2.68 MPO: N Length: Construction: 51 Fund Cat: Taking Care Of System Fed: 45 State: 11 Local: FFOS: 0 0 0 Anticipated Fed Cat: Sec Cat: Preventive Maint Awd Date: Summer 15 S.T.P. 0 Payments: TIP#: Future Cost: Estimate Total

Jun-10-2015 Section 4 - 4 District Northeast Dollars in Thousands

<sup>\*</sup> Subject to the approval of the Transportation Improvement Plan by the governing Metropolitan Planning Organization.



P.O. Box 270 Jefferson City, MO 65102

Construction contingency applied to construction cost in the year the project is awarded. Three percent project growth factor compounded annually is applied to right-of-way and construction costs in program years 2, 3, 4, and 5. STATE FISCAL YEAR PROJECT BUDGETING No inflation is applied to the Funding From Other Sources (FFOS) or Payments. 7/2015- 7/2016- 7/2017- 7/2018- 7/2019-Engineering includes PE costs, CE costs and R/W incidentals. 6/2016 6/2017 Prior Prog. 6/2018 6/2019 6/2020 Job Order Contracting for bridge repair on the Champ Clark Bridge over the Mississippi County: Pike Engineering: 12 0 **US 54** River at Louisiana. \$77,000 IDOT funds. Project involves bridge K0932. Route: Job No.: 2L1500N R/W: Length: 0.25 MPO: N Construction: 154 0 0 Fund Cat: Major Projects & Emerging Needs 77 State: 2 Local: FFOS: 77 0 0 0 Sec Cat: Preventive Maint Awd Date: Fall 15 Anticipated Fed Cat: NHPP Payments: 0 TIP#: Future Cost: Estimate Total 166 Pike Job Order Contracting for bridge repair on the Champ Clark Bridge over the Mississippi County: Engineering: 13 0 0 0 River at Louisiana, \$75,000 IDOT funds. Project involves bridge K0932. Route: **US 54** 2P3094 R/W: Job No.: 0.24 MPO: N Length: Construction: 150 0 0 Fund Cat: Major Projects & Emerging Needs State: 75 Fed: 86 2 Local: FFOS: 75 Anticipated Fed Cat: Preventive Maint Awd Date: Spring 16 NHPP Payments: 0 0 TIP #: Future Cost: Estimate Total County: Pike Replace bridge over Guinns Creek 0.6 mile south of Rte. H near Annada. Project involves 0 0 167 0 Engineering: MO 79 Route: bridge K0323. Job No.: 2P3080 R/W: 0 0.07 MPO: N Length: 851 0 0 Construction: Fund Cat: Taking Care Of System Fed: 815 State: 204 Local: 0 0 0 FFOS: 0 NHPP Sec Cat: Rehab And Reconst Awd Date: Anticipated Fed Cat: Spring 16 Payments: 0 1,021 TIP#: Estimate Total Future Cost: County: Pike Replace bridge over New Bryan Creek 1.4 miles south of Rte. H near Annada. Project 0 Engineering: 173 0 0 MO 79 involves bridge K0324. Route: 2P3081 R/W· Job No.: 1 Length: 0.07 MPO: N Construction: 879 Fund Cat: Taking Care Of System 843 Fed: State: **210** Local: FFOS: 0 0 Anticipated Fed Cat: Sec Cat: Rehab And Reconst Awd Date: Spring 16 **NHPP** Payments: 0 TIP#: Future Cost: Estimate Total: 1.055 County: Pike Bridge improvements over Noix Creek 1.1 miles north of Rte. D in Louisiana. Project 31 163 0 0 Engineering: MO 79 involves bridge K0487. Route: 2P3082 Job No.: R/W: 0 1 0.03 MPO: N Length: Construction: 1.222 Fund Cat: Taking Care Of System Fed: 1.135 State: 282 Local: FFOS: 0 0 0 Federal Oversight 2017 Anticipated Fed Cat: NHPP Sec Cat: Rehab And Reconst Awd Date: 0 Payments: TIP#: Future Cost: Estimate Total 1,419

Jun-10-2015 Section 4 - 5 District Northeast Dollars in Thousands

 $<sup>{}^*\</sup> Subject\ to\ the\ approval\ of\ the\ Transportation\ Improvement\ Plan\ by\ the\ governing\ Metropolitan\ Planning\ Organization.$ 



P.O. Box 270 Jefferson City, MO 65102

Construction contingency applied to construction cost in the year the project is awarded. Three percent project growth factor compounded annually is applied to right-of-way and construction costs in program years 2, 3, 4, and 5. STATE FISCAL YEAR PROJECT BUDGETING No inflation is applied to the Funding From Other Sources (FFOS) or Payments. 7/2015- 7/2016- 7/2017- 7/2018- 7/2019-Engineering includes PE costs, CE costs and R/W incidentals. 6/2016 Prior Prog. 6/2017 6/2018 6/2019 6/2020 County: Pike Bridge improvements over Ramsey Creek 2.4 miles north of Rte. H near Annada. Project Engineering: 10 38 117 Route: MO 79 involves bridge K0322. Job No.: 2P3083 R/W: 0.07 Length: MPO: N Construction: 0 1,032 0 Fund Cat: Taking Care Of System 960 State: 238 Local: Fed: FFOS: 0 0 0 **NHPP** Federal Oversight Rehab And Reconst Awd Date: 2018 Anticipated Fed Cat: Payments: TIP #: 1.198 Future Cost: Estimate Total Pike Bridge improvements over Fox Creek 1.9 miles south of Rte, W near Clarksville, Project County: Engineering: 5 21 63 0 MO 79 Route: involves bridge K0318. 2P3084 R/W: Job No.: 1 0 0.05 MPO: N Length: Construction: 0 555 0 Fund Cat: Taking Care Of System 517 **128** Local: Fed: State: FFOS: Rehab And Reconst Awd Date: 2018 Anticipated Fed Cat: NHPP Payments: 0 TIP #: Future Cost: Estimate Total: County: Pike Bridge improvements over Buffalo Creek 0.6 mile south of Rte. D near Louisiana. Project 0 20 73 0 Engineering: MO 79 Route: involves bridge K0313. Job No.: 2P3086 R/W: 0 0.04 MPO: N Length: 577 0 Construction: Fund Cat: Taking Care Of System Fed: 134 Local: State: 0 0 FFOS: 0 Anticipated Fed Cat: NHPP Sec Cat: Rehab And Reconst Awd Date: 2017 Payments: 0 TIP#: Future Cost: Estimate Total County: Pike Replace bridge over Big Calumet Creek 0.6 mile south of Rte. N near Clarksville. Project 139 0 Engineering: 117 0 0 MO 79 involves bridge K0317. Route: 3P2201 R/W· 10 Job No.: Length: 0.17 MPO: N Construction: 1,651 Fund Cat: Taking Care Of System 354 Fed: **1,414** State: Local: FFOS: 0 0 0 Sec Cat: Rehab And Reconst Awd Date: Summer 15 Anticipated Fed Cat: NHPP Payments: 0 TIP#: Future Cost: 1.91 Estimate Total: Ralls County: Pavement and intersection improvements on northbound and southbound lanes from 88 2 333 0 0 Engineering: US 61 Warren Barrett Drive in Hannibal to 0.5 mile south of Rte. 19 near New London. Route: 3P2206 Job No.: \$1,672,000 Open Container funds. R/W: 0 7.89 MPO: N Length: Construction: 4,981 Fund Cat: Taking Care Of System Fed: 4.255 State: 1.062 Local: FFOS: 0 1,672 0 Federal Oversight Sec Cat: Thin Lift Overlay NHPP Awd Date: **2017** Anticipated Fed Cat: 0 Payments: TIP#: Future Cost: Estimate Total 5,40

Jun-10-2015 Section 4 - 6 District Northeast Dollars in Thousands

<sup>\*</sup> Subject to the approval of the Transportation Improvement Plan by the governing Metropolitan Planning Organization.



2P2220B

Fund Cat: Taking Care Of System

Rehab And Reconst

MPO: N

Awd Date:

0.08

Job No.:

Length:

Sec Cat:

TIP#:

### 2016-2020 Highway and Bridge Construction Schedule

P.O. Box 270 Jefferson City, MO 65102

Construction contingency applied to construction cost in the year the project is awarded. Three percent project growth factor compounded annually is applied to right-of-way and construction costs in program years 2, 3, 4, and 5. STATE FISCAL YEAR PROJECT BUDGETING No inflation is applied to the Funding From Other Sources (FFOS) or Payments. 7/2015- 7/2016- 7/2017- 7/2018- 7/2019-Engineering includes PE costs, CE costs and R/W incidentals. 6/2016 Prior Prog. 6/2017 6/2018 6/2019 6/2020 County: Randolph Pavement and shoulder improvements from the Chariton County line to 1.5 miles west of Engineering: 125 14 **US 24** Rte. C near Huntsville. Route: Job No.: 2P3051 R/W: Length: 7.64 MPO: N Construction: 1,851 0 Fund Cat: Taking Care Of System Fed: **1.592** State: 398 Local: FFOS: 0 0 0 Sec Cat: Thin Lift Overlay Awd Date: Summer 16 Anticipated Fed Cat: NHPP Payments: 0 TIP#: Future Cost: Estimate Total 1,994 Randolph Pavement improvements on two disconnected sections on southbound lanes from 0.3 mile County: 41 265 0 0 0 Engineering: Route: **US 63** south of Rte. 24 at Moberly to the Boone County line. 2P2213 R/W: Job No.: 14.54 MPO: N Length: Construction: 3,793 0 Fund Cat: Taking Care Of System AC-State: 3,246 **812** Local: State: FFOS: Thin Lift Overlay Awd Date: Fall 15 Anticipated Fed Cat: NHPP Payments: 0 TIP #: Future Cost: Estimate Total: 4,099 County: Shelby Replace bridge over Black Creek 0.8 mile south of Rte. 168 near Shelbyville. Project 0 0 238 0 Engineering: MO 15 Route: involves bridge J0768. Job No.: 2P3088 R/W: 0.09 MPO: N Length: 1,424 0 0 Construction: Fund Cat: Taking Care Of System AC-State: 1,329 333 State: Local: 0 0 0 FFOS: 0 NHPP Sec Cat: Rehab And Reconst Awd Date: Anticipated Fed Cat: Spring 16 Payments: 0 TIP#: Estimate Total Future Cost: 1,664 County: Shelby Replace bridge deck over Salt River 3.5 miles north of Rte. 36 near Shelbina. Project 0 Engineering: 51 0 0 RT N involves bridge R0039. Route: 2P2220D R/W· Job No.: Length: 0.04 MPO: N Construction: 304 Fund Cat: Taking Care Of System 284 State: 71 Local: Fed: FFOS: 0 0 0 0 Anticipated Fed Cat: Sec Cat: Rehab And Reconst Awd Date: Winter 16 NHPP Payments: 0 TIP#: Future Cost: Estimate Total: Shelby Replace bridge deck over North River 2.8 miles north of Rte. 168 near Shelbyville. Project County: 58 0 0 0 Engineering: Route: RT W involves bridge R0599.

Winter 16

Future Cost:

Jun-10-2015 Section 4 - 7 District Northeast Dollars in Thousands

Estimate Total

State:

93

Local:

NHPP

465

Fed:

Anticipated Fed Cat:

368

R/W:

FFOS:

Payments:

Construction:

0

0

0

0

0

0

403

<sup>\*</sup> Subject to the approval of the Transportation Improvement Plan by the governing Metropolitan Planning Organization.



TIP#:

### 2016-2020 Highway and Bridge Construction Schedule

P.O. Box 270 Jefferson City, MO 65102

Construction contingency applied to construction cost in the year the project is awarded. Three percent project growth factor compounded annually is applied to right-of-way and construction costs in program years 2, 3, 4, and 5. No inflation is applied to the Funding From Other Sources (FFOS) or Payments.

STATE FISCAL YEAR PROJECT BUDGETING 7/2015- 7/2016- 7/2017- 7/2018- 7/2019-Engineering includes PE costs, CE costs and R/W incidentals. Prior Prog. 6/2016 6/2017 6/2018 6/2019 6/2020 County: Shelby Replace bridge deck over Tiger Fork North River 0.7 mile south of Rte. J near Bethel. 44 0 Engineering: RT W Project involves bridge P0040. Route: Job No.: 2P2220C R/W: Length: 0.02 MPO: N Construction: 213 0 0 Fund Cat: Taking Care Of System Fed: 205 State: 52 Local: FFOS: 0 0 0 0 Sec Cat: Rehab And Reconst Awd Date: Winter 16 Anticipated Fed Cat: NHPP Payments: 0 TIP#: Future Cost: Estimate Total 261 Various Enhancement projects at various primary locations in the Northeast District. \$236,000 County: 0 0 0 Engineering: Route: Various Statewide Transportation Enhancement funds. 0P3010C R/W: Job No.: 0.00MPO: N Length: Construction: 243 0 Fund Cat: Taking Care Of System 194 State: 49 Local: Fed: FFOS: 236 Sec Cat: N- Ada Trans Awd Date: 2017 Anticipated Fed Cat: S.T.P. Payments: 0 TIP #: Future Cost: Estimate Total: County: Various Enhancement projects at various primary locations in the Northeast District. \$507,000 0 0 0 Engineering: Route: Various Statewide Transportation Enhancement funds. Job No.: 0P3011C R/W: 0 0.00 MPO: N Length: 522 0 Construction: Fund Cat: Taking Care Of System Fed: 418 104 State: Local: 507 0 0 FFOS: Anticipated Fed Cat: S.T.P. Sec Cat: N- Ada Trans Awd Date: 2017 Payments: 0 522 TIP#: Future Cost: Estimate Total County: Various Pavement improvements on various primary routes in the Northeast District. Engineering: 127 0 0 Various Route: 2L1700 R/W· Job No.: 0 Length: 120.00 MPO: N Construction: 1,591 Fed: 1,376 343 Fund Cat: Taking Care Of System State: Local: FFOS: 0 0 0 Sec Cat: Low Type Resurfacing Awd Date: Fall 16 Anticipated Fed Cat: S.T.P. Payments: 0 TIP#: Future Cost: Estimate Total: 1,721 Various Pavement and bridge improvements on various primary routes in the Northeast District. County: 1 278 0 0 Engineering: Route: Various 2P3058 R/W: 0 Job No.: 30.00 MPO: N Length: Construction: 3.521 Fund Cat: Major Projects & Emerging Needs Fed: **3.040** State: 760 Local: FFOS: 0 0 0 Anticipated Fed Cat: Sec Cat: Rehab And Reconst Awd Date: 2017 S.T.P. 0 Payments:

Future Cost:

Jun-10-2015 Section 4 - 8 District Northeast **Dollars in Thousands** 

Estimate Total

3,802

<sup>\*</sup> Subject to the approval of the Transportation Improvement Plan by the governing Metropolitan Planning Organization.



Sec Cat:

TIP#:

Rehab And Reconst

### 2016-2020 Highway and Bridge Construction Schedule

P.O. Box 270 Jefferson City, MO 65102

Construction contingency applied to construction cost in the year the project is awarded. Three percent project growth factor compounded annually is applied to right-of-way and construction costs in program years 2, 3, 4, and 5. STATE FISCAL YEAR PROJECT BUDGETING No inflation is applied to the Funding From Other Sources (FFOS) or Payments. 7/2015- 7/2016- 7/2017- 7/2018- 7/2019-Engineering includes PE costs, CE costs and R/W incidentals. Prior Prog. 6/2016 6/2017 6/2018 6/2019 6/2020 County: Various Bridge improvements at various primary locations in the Northeast District. 2 120 448 Engineering: Route: Various Job No.: 2P3059 R/W: Length: 0.60 MPO: N Construction: 0 3,607 0 Fund Cat: Major Projects & Emerging Needs Fed: 3,342 State: 835 Local: FFOS: 0 A 0 **NHPP** Federal Oversight Rehab And Reconst Awd Date: 2018 Anticipated Fed Cat: Payments: 0 4.180 TIP #: Future Cost: Estimate Total Various Pedestrian improvements and ADA accommodations along various primary routes in the County: 43 0 0 Engineering: Route: Various Northeast District. 2P3061 R/W: 0 Job No.: 0.00MPO: N Length: Construction: 0 263 0 Fund Cat: Major Projects & Emerging Needs 245 State: 62 Local: Fed: FFOS: 0 Awd Date: Sec Cat: Regional 2017 Anticipated Fed Cat: S.T.P. Payments: 0 TIP #: Future Cost: Estimate Total: 309 County: Various Job Order Contracting for guardrail repair at various locations in the Northeast District. 0 0 11 0 Engineering: Route: Various Job No.: 2P3093 R/W: 0.00 MPO: N Length: 135 0 0 Construction: Fund Cat: Taking Care Of System AC-State: 117 29 State: Local: 0 0 0 FFOS: 0 S.T.P. Sec Cat: **Routine Maintenance** Awd Date: Anticipated Fed Cat: Spring 16 Payments: 0 0 TIP#: Estimate Total 146 Future Cost: County: Various Pavement improvements on various primary routes in the Northeast District. 2 Engineering: 20 371 0 Various Route: 2P3102 R/W· Job No.: 0 Length: 0.00 MPO: N Construction: 5,305 Fund Cat: Taking Care Of System Fed: 4,558 State: **1,140** Local: FFOS: 0 0 Sec Cat: Thin Lift Overlay Awd Date: 2018 Anticipated Fed Cat: S.T.P. Payments: 0 TIP#: Future Cost: Estimate Total: 5,698 Warren Replace bridge over Koch's Creek 0.3 mile south of Rte. N near Marthasville. Project County: 15 99 0 0 0 Engineering: Route: MO 94 involves bridge A2173. 2S2006 R/W: 0 Job No.: 0.03 MPO: N Length: Construction: 573 Fund Cat: Major Projects & Emerging Needs Fed: 537 State: 135 Local:

Winter 16

Future Cost:

Awd Date:

Estimate Total

NHPP

693

Anticipated Fed Cat:

FFOS:

Payments:

0

0

0

0

0

 $<sup>{}^*\</sup> Subject\ to\ the\ approval\ of\ the\ Transportation\ Improvement\ Plan\ by\ the\ governing\ Metropolitan\ Planning\ Organization.$ 





P.O. Box 270 Jefferson City, MO 65102

Construction contingency applied to construction cost in the year the project is awarded. Three percent project growth factor compounded annually is applied to right-of-way and construction costs in program years 2, 3, 4, and 5.

No inflation is applied to the Funding From	on Other Sources (FFOS) or Paymen
Engineering includes PE costs, CE costs and	d R/W incidentals.

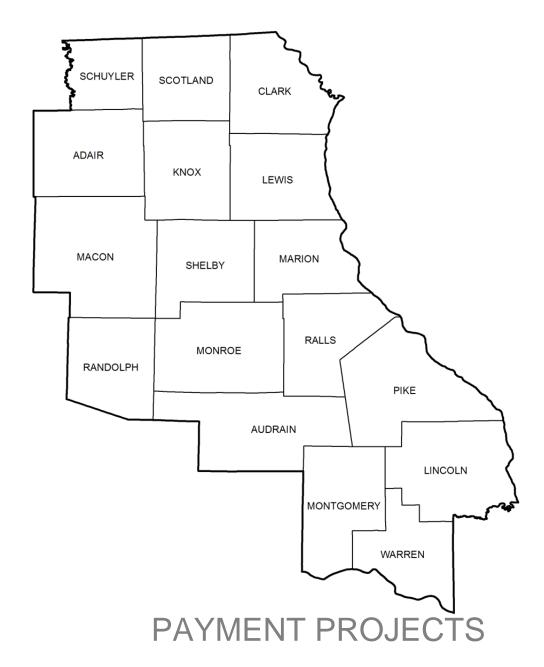
	STA	STATE FISCAL YEAR PROJECT BUDGETING								
	Prior Prog.	7/2015- 6/2016	7/2016- 6/2017	7/2017- 6/2018	7/2018- 6/2019	7/2019- 6/2020				
FFOS:	0	507	2,415	0	0	0				
Total R/W:	37	14	2	10	0	0				
Total Construction:	0	21,631	15,348	10,499	3,146	4,750				
Paybacks:	0	0	0	0	0	0				
Sub-Total:	37	21,645	15,350	10,509	3,146	4,750				
Total Engineering:	851	2,351	1,387	1,026	374	292				
Grand Total:	888	23,996	16,737	11,535	3,520	5,042				
	_	2016	2017	2018	2019	2020				
	State	4,214	3,282	2,306	695	504				
	AC-State	11,449	0	0	0	0				
	Local	152	0	0	0	0				
Sul	b-total State	15,815	3,282	2,306	695	504				
Federal										
Sub-t	otal Federal	8,181	13,455	9,229	2,825	4,538				
G	rand Total	23,996	16,737	11,535	3,520	5,042				

Project Count: 45

**Dollars in Thousands** 

<sup>\*</sup> Subject to the approval of the Transportation Improvement Plan by the governing Metropolitan Planning Organization. Jun-10-2015 Section 4 - 1 **District Northeast** 





**MoDOT's Northeast District** 



TIP#:

### 2016-2020 Highway and Bridge Construction Schedule

P.O. Box 270 Jefferson City, MO 65102

0

500

Construction contingency applied to construction cost in the year the project is awarded. Three percent project growth factor compounded annually is applied to right-of-way and construction costs in program years 2, 3, 4, and 5. STATE FISCAL YEAR PROJECT BUDGETING No inflation is applied to the Funding From Other Sources (FFOS) or Payments. 7/2015- 7/2016- 7/2017- 7/2018- 7/2019-Engineering includes PE costs, CE costs and R/W incidentals. 6/2016 6/2017 Prior Prog. 6/2018 6/2019 6/2020 County: Marion Payment to IDOT in SFY 2016 for deck sealing on Quincy Bayview Bridge. Cost Engineering: 0 **US 24** represents Missouri's share. IDOT will award project in SFY 2014. Project involves Route: Job No.: 2P3000 bridge A4274. R/W: Length: 0.46 MPO: N Construction: 0 0 Fund Cat: Statewide Interstate And Major Bridge 41 State: 10 Local: FFOS: 0 0 0 Sec Cat: Preventive Maint Awd Date: N/A Anticipated Fed Cat: NHPP 50 Payments: 0 TIP#: Future Cost: Estimate Total Marion Payment to IDOT in SFY 2017 for preventive maintenance on Quincy Memorial Bridge. County: Engineering: 2 0 0 Cost represents Missouri's share. Project involves bridge L0099. Route: **US 24** 2P3001 R/W: Job No.: 0.43 MPO: N Length: Construction: 0 Fund Cat: Statewide Interstate And Major Bridge Fed: 802 State: **200** Local: FFOS: Sec Cat: Preventive Maint Awd Date: N/A Anticipated Fed Cat: NHPP Payments: 1,000 TIP #: Future Cost: Estimate Total: 1,002 County: Marion Payment to IDOT in SFY 2016 for bridge improvements on Quincy Bayview Bridge. Cost 0 0 0 Engineering: **US 24** represents Missouri's share. Project involves bridge A4274. Route: 2P3002 Job No.: R/W: 0.46 MPO: N Length: 0 0 Construction: Fund Cat: Statewide Interstate And Major Bridge Fed: 121 State: 30 Local: 0 0 0 FFOS: NHPP Sec Cat: **Preventive Maint** Awd Date: N/A Anticipated Fed Cat: 150 Payments: 0 152 TIP#: Future Cost: Estimate Total County: Marion Payment to IDOT in SFY 2016 for deck sealing on Quincy Bayview Bridge, Cost 0 Engineering: 2 0 0 **US 24** represents Missouri's share. Project involves bridge A4274. Route: 2P3003 R/W· Job No.: Length: 0.46 MPO: N Construction: Fund Cat: Statewide Interstate And Major Bridge 42 State: 10 Local: Fed: FFOS: 0 0 0 Sec Cat: Preventive Maint Awd Date: N/A Anticipated Fed Cat: NHPP 50 Payments: 0 TIP#: Future Cost: Estimate Total: Marion Payment to IDOT in SFY 2018 for expansion joint replacement on Quincy Bayview County: 0 1 0 Engineering: Bridge. Cost represents Missouri's share. IDOT will award project in SFY 2015. Project Route: **US 24** 2P3021 R/W: Job No.: involves bridge A4274. 0.46 MPO: N Length: Construction: Fund Cat: Statewide Interstate And Major Bridge Fed: 401 State: 100 Local: FFOS: 0 0 0 Sec Cat: Rehab And Reconst Awd Date: N/A Anticipated Fed Cat: NHPP

Future Cost:

Estimate Total

Payments:

503

 $<sup>{}^*\</sup> Subject\ to\ the\ approval\ of\ the\ Transportation\ Improvement\ Plan\ by\ the\ governing\ Metropolitan\ Planning\ Organization.$ 





P.O. Box 270 Jefferson City, MO 65102

Construction contingency applied to construction cost in the year the project is awarded. Three percent project growth factor compounded annually is applied to right-of-way and construction costs in program years 2, 3, 4, and 5. STATE FISCAL YEAR PROJECT BUDGETING No inflation is applied to the Funding From Other Sources (FFOS) or Payments. 7/2015- 7/2016- 7/2017- 7/2018- 7/2019-Engineering includes PE costs, CE costs and R/W incidentals. 6/2016 6/2017 6/2018 6/2019 6/2020 Prior Prog. County: Various On-call work zone enforcement at various locations in the Northeast District. Engineering: 0 0 Route: Various Job No.: 2P3091 R/W: Length: 0.00MPO: N Construction: 0 0 Fund Cat: Safety 22 State: Fed: 3 Local: FFOS: 0 0 0 Safety Sec Cat: Safety Awd Date: N/A Anticipated Fed Cat: 25 Payments: 0 TIP #: Future Cost: Estimate Total County: Various Payback beginning in SFY 2008 for Safe and Sound bridges in the Northeast District. Engineering: 0 0 0 0 Various Route: Job No.: 5B0800Q R/W: 96 0.00 Length: MPO: N Construction: 0 0 Fund Cat: Taking Care Of System Fed: State: 25,665 Local Rehab And Reconst Awd Date: N/A Anticipated Fed Cat: FFOS: 96 50,001 -TIP #: Future Cost: Estimate Total: 5,133 5,133 5,133 Payments: 20,795 5,133 5,133 75,000

<sup>\*</sup> Subject to the approval of the Transportation Improvement Plan by the governing Metropolitan Planning Organization.

Jun-10-2015 Section 4 - 2 District Northeast





P.O. Box 270 Jefferson City, MO 65102

Construction contingency applied to construction cost in the year the project is awarded. Three percent project growth factor compounded annually is applied to right-of-way and construction costs in program years 2, 3, 4, and 5.

No inflation is applied to the Funding From Other Sources (FFOS) or Payments.

Engineering includes PE costs, CE costs and R/W incidentals.

	STA	STATE FISCAL YEAR PROJECT BUDGETING								
	Prior Prog.	7/2015- 6/2016	7/2016- 6/2017	7/2017- 6/2018	7/2018- 6/2019	7/2019- 6/2020				
FFOS:	96	0	0	0	0	0				
Total R/W:	96	0	0	0	0	0				
Total Construction:	0	0	0	0	0	0				
Paybacks:	20,795	5,408	6,133	5,633	5,133	5,133				
Sub-Total:	20,891	5,408	6,133	5,633	5,133	5,133				
Total Engineering:	5	4	2	1	0	0				
Grand Total:	20,896	5,412	6,135	5,634	5,133	5,133				
	_	2016	2017	2018	2019	2020				
	State	5,186	5,333	5,233	5,133	5,133				
	AC-State	0	0	0	0	0				
	Local	0	0	0	0	0				
Su	b-total State	5,186	5,333	5,233	5,133	5,133				
Federal										
Sub-t	otal Federal	226	802	401	0	0				
G	rand Total	5,412	6,135	5,634	5,133	5,133				

Project Count: 7

<sup>\*</sup> Subject to the approval of the Transportation Improvement Plan by the governing Metropolitan Planning Organization.

Jun-10-2015 Section 4 - 1 District Northeast





P.O. Box 270 Jefferson City, MO 65102

Construction contingency applied to construction cost in the year the project is awarded. Three percent project growth factor compounded annually is applied to right-of-way and construction costs in program years 2, 3, 4, and 5.

No inflation is applied to the Funding From Other Sources (FFOS) or Payments.

Engineering includes PE costs, CE costs and R/W incidentals.

Northeast

Total

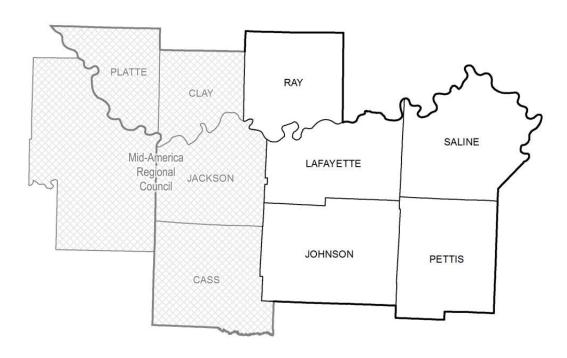
	STA	STATE FISCAL YEAR PROJECT BUDGETING								
	Prior	7/2015-	7/2016-	7/2017-	7/2018-	7/2019-				
	Prog.	6/2016	6/2017	6/2018	6/2019	6/2020				
FFOS:	96	507	2,415	0	0	0				
Total R/W:	133	14	2	10	0	0				
Total Construction:	0	21,631	15,348	10,499	3,146	4,750				
Paybacks:	20,795	5,408	6,133	5,633	5,133	5,133				
Sub-Total:	20,928	27,053	21,483	16,142	8,279	9,883				
Total Engineering:	856	2,355	1,389	1,027	374	292				
Grand Total:	21,784	29,408	22,872	17,169	8,653	10,175				
	_	2016	2017	2018	2019	2020				
	State	9,400	8,615	7,539	5,828	5,637				
	AC-State	11,449	0	0	0	0				
	Local	152	0	0	0	0				
Sul	b-total State	21,001	8,615	7,539	5,828	5,637				
Federal										
Sub-t	otal Federal	8,407	14,257	9,630	2,825	4,538				
G	rand Total	29,408	22,872	17,169	8,653	10,175				

Project Count: 52

**Dollars in Thousands** 

<sup>\*</sup> Subject to the approval of the Transportation Improvement Plan by the governing Metropolitan Planning Organization. Jun-10-2015 Section 4 - 1 **District Northeast** 





# **MoDOT's Kansas City District**

(Note: The following MoDOT projects are located outside the Kansas City Metropolitan Planning area boundary.)





P.O. Box 270 Jefferson City, MO 65102

Construction contingency applied to construction cost in the year the project is awarded. Three percent project growth factor compounded annually is applied to right-of-way and construction costs in program years 2, 3, 4, and 5. STATE FISCAL YEAR PROJECT BUDGETING No inflation is applied to the Funding From Other Sources (FFOS) or Payments. 7/2015- 7/2016- 7/2017- 7/2018- 7/2019-Engineering includes PE costs, CE costs and R/W incidentals. **Prior Prog** 6/2016 6/2017 6/2018 6/2019 6/2020 County: Johnson Bridge improvements at Blackwater River. Project involves bridge N0581. 200 306 0 Engineering: MO 23 Route: Job No.: 3P3037B R/W: 10 Length: 0.34 MPO: N Construction: 1,120 0 0 0 Fund Cat: Taking Care Of System 287 Fed: 1.149 State: Local: FFOS: 0 0 0 0 Sec Cat: Rehab And Reconst Awd Date: Spring 16 Anticipated Fed Cat: **NHPP** Payments: 0 TIP#: Future Cost: Estimate Total 1,636 Johnson Bridge improvements on Rte. 23 over Big Walnut Creek, Rte. 131 over Blackwater River County: 30 284 0 0 Engineering: Route: MO 23 and Pin Oak Creek, Rte. DD over Bear Creek, and Rte. OO over Walnut Creek. Project 3P3037D involves bridges A1983, A1788, A1789, A0748, and N0866. R/W: 1 0 Job No.: 0.27 MPO: N Length: Construction: 0 1,267 0 Fund Cat: Taking Care Of System Fed: 1,266 **316** Local: State: FFOS: 0 Low Type Resurfacing Awd Date: Fall 16 Anticipated Fed Cat: NHPP 0 Payments: TIP #: Future Cost: Estimate Total: 1.582 Johnson Drainage improvements, including culvert replacement, west of Shawnee Campground County: 0 0 30 0 Engineering: RT DD Road. \$326,000 District Operation Funds. Route: Job No.: 3S3048 R/W: 0 0.09 Length: MPO: N 326 0 0 Construction: Fund Cat: Taking Care Of System Fed: 285 71 Local: State: 0 0 0 FFOS: 326 S.T.P. Sec Cat: Preventive Maint Awd Date: Fall 15 Anticipated Fed Cat: Payments: 0 0 0 356 TIP#: Estimate Total: Future Cost: County: **Johnson** Payment to Johnson County for construction of a shared use pedestrian facility along Rte. 8 0 Engineering: 0 0 RT DD DD from Pembrooke Drive to SE 591 Road. \$285,563 Cost Share and \$311,121 District Route: 4S3102Z Transportation Enhancement funds. To be let by Johnson County as STP-6300 (406). Job No.: R/W: Length: 3.58 MPO: N Construction: 694 Fund Cat: Major Projects & Emerging Needs 562 State: 140 Local: 597 0 0 0 FFOS: Anticipated Fed Cat: Sec Cat: **Enhancements** Awd Date: Let by Others S.T.P. Payments: 0 0 0 0 TIP#: 705 Future Cost: Estimate Total: Johnson Bridge improvements at Post Oak Creek. Project involves bridge P0807. County: 11 40 0 0 0 Engineering: Route: RT F 3S3031 R/W: 0 Job No.: 0.20 MPO: N Length: Construction: 275 0 Fund Cat: Taking Care Of System Fed: 252 State: 63 Local: FFOS: 0 0 0 0 Anticipated Fed Cat: Sec Cat: Rehab And Reconst Awd Date: Winter 16 NHPP 0 0 0 Payments: TIP#: Future Cost: Estimate Total 326

Jun-10-2015 Section 4 - 1 District Kansas City Dollars in Thousands

 $<sup>{\</sup>rm *Subject\ to\ the\ approval\ of\ the\ Transportation\ Improvement\ Plan\ by\ the\ governing\ Metropolitan\ Planning\ Organization.}$ 



Pettis

**US 65** 

8.63

Saline

313008

IS 70

0.10

3P3037C

Fund Cat: Taking Care Of System

Low Type Resurfacing

MPO: N

MPO: N

Fund Cat: Statewide Interstate And Major Bridge

**Preventive Maint** 

Awd Date:

Awd Date:

County:

Job No.:

Length:

Sec Cat:

County:

Job No.:

Length:

Sec Cat:

TIP#:

Route:

TIP#:

Route:

#### 2016-2020 Highway and Bridge Construction Schedule

P.O. Box 270 Jefferson City, MO 65102

0

0

0

0

0

0

0

0

0

0

0

0

0

0

0

0

0

0

0

537

4,307

102

10

351

3,788

460

0

62

0

Engineering:

Construction:

R/W:

FFOS:

R/W:

FFOS:

Payments:

Payments:

Engineering:

Construction:

Three percent project growth factor compounded annually is applied to right-of-way and construction costs in program years 2, 3, 4, and 5. STATE FISCAL YEAR PROJECT BUDGETING No inflation is applied to the Funding From Other Sources (FFOS) or Payments. 7/2015- 7/2016- 7/2017- 7/2018- 7/2019-Engineering includes PE costs, CE costs and R/W incidentals. 6/2016 Prior Prog. 6/2017 6/2018 6/2019 6/2020 County: Lafavette Job Order Contracting for pavement repair in Lafayette and Saline Counties. 28 0 Engineering: IS 70 Route: Job No.: 0I3002H R/W: 57.53 MPO: N Length: Construction: 250 0 0 0 Fund Cat: Statewide Interstate And Major Bridge AC-State: 250 State: 28 Local: FFOS: 0 0 0 0 Sec Cat: Preventive Maint Awd Date: Spring 16 Anticipated Fed Cat: **NHPP** Payments: 0 0 TIP#: Future Cost: Estimate Total 278 Lafavette Pavement improvements from the Jackson County line to east of Johnson Drive near County: 2 297 0 0 Engineering: IS 70 Route: Odessa. 3I3042 R/W: 0 0 Job No.: 9.52 MPO: N Length: Construction: 3.314 0 Fund Cat: Statewide Interstate And Major Bridge Fed: **3,252 361** Local: State: FFOS: 0 Fall 16 **Preventive Maint** Awd Date: Anticipated Fed Cat: NHPP 0 Payments: TIP #: Future Cost: Estimate Total: 3,613 County: Lafayette Pavement improvements from Rte. 13 in Higginsville to east of Rte. Y near Emma. 49 0 0 421 0 Engineering: IS 70 Route: Job No.: 4I2001 R/W: 13.47 MPO: N Length: 4,501 0 0 0 Construction: Fund Cat: Statewide Interstate And Major Bridge **492** Local: Fed: **4.430** State: 0 0 FFOS: 0 0 Fall 15 **NHPP** Sec Cat: Preventive Maint Awd Date: Anticipated Fed Cat: Payments: 0 0 4.971 TIP#: Future Cost: Estimate Total:

**828** Local:

**491** Local:

NHPP

4.251

4,906

Federal Oversight

Estimate Total:

Estimate Total:

State:

 ${\rm *\ Subject\ to\ the\ approval\ of\ the\ Transportation\ Improvement\ Plan\ by\ the\ governing\ Metropolitan\ Planning\ Organization.}$ 

Fall 16

Future Cost:

Pavement improvements on Rte. 65 from Rte. 765 north junction to Rte. B, on Rte. 50

Bridge improvements over Davis Creek. Project involves bridges G0517 and A0213.

Fall 15 Anticipated Fed Cat:

from Rte. MM to Rte. 65, on Rte. 765 from Rte. 65 to south Prospect Avenue. \$460,000

Fed: **3,311** State:

Fed: **4.415** 

Anticipated Fed Cat:

**NHPP** 

Jun-10-2015 Section 4 - 2 District Kansas City

Statewide Transportation Enhancement funds.

Future Cost:





Sec Cat:

County:

Job No.:

Length:

Sec Cat:

TIP#:

County:

Job No.:

Length:

Sec Cat:

TIP#:

Route:

Route:

TIP#:

**Routine Maintenance** 

MPO: N

MPO: N

Various

Various

Various

Various

Fund Cat: Taking Care Of System

**Routine Maintenance** 

412367

0.00

Fund Cat: Taking Care Of System

**Routine Maintenance** 

3I3021

0.00

Awd Date:

Awd Date:

Awd Date:

rural Kansas City District.

rural Kansas City District.

#### 2016-2020 Highway and Bridge Construction Schedule

Anticipated Fed Cat:

Anticipated Fed Cat:

Job Order Contracting for guard cable and guardrail repair at various locations in the

Job Order Contracting for guard cable and guardrail repair at various locations in the

Three percent project growth factor compounded annually is applied to right-of-way and construction costs in program years 2, 3, 4, and 5.

P.O. Box 270 Jefferson City, MO 65102

STATE FISCAL YEAR PROJECT BUDGETING

0

2

0

0

0

0

0

0

34

0

0

0

0

0

0

338

2

0

32

0

0

307

12

No inflation is applied to the Funding From Other Sources (FFOS) or Payments. 7/2015- 7/2016-7/2017- 7/2018- 7/2019-Engineering includes PE costs, CE costs and R/W incidentals. Prior Prog. 6/2016 6/2017 6/2018 6/2019 6/2020 County: Saline Bridge improvements at Rte. 65. Project involves bridge A0203. 12 10 80 237 Engineering: Route: IS 70 Job No.: 313009 R/W: Length: 0.64 MPO: N Construction: 0 2,553 0 Fund Cat: Statewide Interstate And Major Bridge Fed: 2.592 State: 288 Local: FFOS: 0 0 0 0 **NHPP** Federal Oversight **Preventive Maint** Awd Date: 2018 Anticipated Fed Cat: Payments: 0 0 Future Cost: 2,892 TIP #: Estimate Total: Saline Bridge improvements on Rte. YY over Crooked Creek and the west fork of Finney Creek, County: 110 433 0 0 0 Engineering: Route: RT YY Rte. O over Thrailkill Creek and Rte. AA over Flat Creek. Project involves bridges 3S3003 N0045, N0046, P0721 and P0153. 5 R/W: Job No.: 0 0.75 MPO: N Length: Construction: 1,659 0 0 Fund Cat: Taking Care Of System Fed: **1,677 420** Local: State: FFOS: 0 Rehab And Reconst Awd Date: Spring 16 Anticipated Fed Cat: NHPP 0 Payments: TIP #: Future Cost: Estimate Total: 2,207 Various Job Order Contracting for guard cable and guardrail repair at various locations in the County: 34 0 2 0 Engineering: Various Route: rural Kansas City District. Job No.: 3I3004 R/W: 0 0.00 Length: MPO: N 323 0 Construction: Fund Cat: Taking Care Of System Fed: 288 71 Local: State: 0 FFOS: 0 0

Estimate Total:

Estimate Total:

Estimate Total

67

State:

State:

302

272

Fed:

AC-State:

Anticipated Fed Cat:

S.T.P.

74 Local:

S.T.P.

Local:

S.T.P.

351

359

Payments:

Engineering:

Construction:

R/W:

FFOS:

R/W:

FFOS:

Payments:

Payments:

Engineering:

Construction:

\* Subject to the approval of the Transportation Improvement Plan by the governing Metropolitan Planning Organization.

Jun-10-2015 Section 4 - 3 District Kansas City

2017

2018

Spring 16

Future Cost:

Future Cost:

Future Cost:

0

0

0

0

0

0

0

0





P.O. Box 270 Jefferson City, MO 65102

Construction contingency applied to construction cost in the year the project is awarded. Three percent project growth factor compounded annually is applied to right-of-way and construction costs in program years 2, 3, 4, and 5.

No inflation is applied to the Funding From Other Sources (FFOS) or Payments. Engineering includes PE costs, CE costs and R/W incidentals.

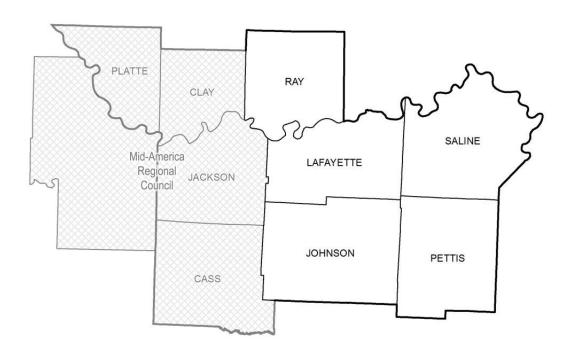
	STA	TE FISCAI	L YEAR PI	ROJECT B	UDGETING	Ğ.
	Prior	7/2015-	7/2016-	7/2017-	7/2018-	7/2019-
	Prog.	6/2016	6/2017	6/2018	6/2019	6/2020
FFOS:	0	1,383	0	0	0	0
Total R/W:	10	16	0	0	0	0
Total Construction:	0	12,920	9,211	2,891	0	0
Paybacks:	0	0	0	0	0	0
Sub-Total:	10	12,936	9,211	2,891	0	0
Total Engineering:	499	1,757	1,234	271	0	0
Grand Total:	509	14,693	10,445	3,162	0	0
	_	2016	2017	2018	2019	2020
	State	2,409	1,235	353	0	0
	AC-State	522	0	0	0	0
	Local	0	0	0	0	0
Su	b-total State	2,931	1,235	353	0	0
Federal						
Sub-t	otal Federal	11,762	9,210	2,809	0	0
G	rand Total	14,693	10,445	3,162	0	0

Project Count: 15

<sup>\*</sup> Subject to the approval of the Transportation Improvement Plan by the governing Metropolitan Planning Organization.

Jun-10-2015 Section 4 - 1 District Kansas City





# **MoDOT's Kansas City District**

# PAYMENT PROJECTS

(Note: The following MoDOT projects are located outside the Kansas City Metropolitan Planning area boundary.)





P.O. Box 270 Jefferson City, MO 65102

Construction contingency applied to construction cost in the year the project is awarded. Three percent project growth factor compounded annually is applied to right-of-way and construction costs in program years 2, 3, 4, and 5. STATE FISCAL YEAR PROJECT BUDGETING No inflation is applied to the Funding From Other Sources (FFOS) or Payments. 7/2015- 7/2016- 7/2017- 7/2018- 7/2019-Engineering includes PE costs, CE costs and R/W incidentals. 6/2016 Prior Prog. 6/2017 6/2018 6/2019 6/2020 County: Various On-call work zone enforcement at various locations in the rural Kansas City District. 0 Engineering: Various Route: Job No.: 313022 R/W: Length: 0.00 MPO: N Construction: 0 0 0 Fund Cat: Safety 10 State: Fed: 1 Local: FFOS: 0 0 0 Sec Cat: Safety Awd Date: N/A Anticipated Fed Cat: Safety Payments: 11 0 0 TIP#: Future Cost: Estimate Total Various On-call work zone enforcement at various locations in the rural Kansas City District. County: 0 0 0 0 Engineering: Route: Various 3I3023 R/W: Job No.: 0.00 MPO: N Length: Construction: 0 0 0 0 10 State: Fund Cat: Safety Fed: 1 Local: FFOS: 0 Sec Cat: Safety Awd Date: N/A Anticipated Fed Cat: Safety 11 0 Payments: TIP #: Future Cost: Estimate Total: County: Various On-call work zone enforcement at various locations in the rural Kansas City District. 0 0 0 Engineering: Various Route: Job No.: 3I3024 R/W: 0.00 Length: MPO: N 0 0 0 Construction: Fund Cat: Safety Fed: 10 State: 1 Local: 0 0 0 FFOS: Sec Cat: Awd Date: N/A Anticipated Fed Cat: Safety Safety 11 Payments: 0 0 TIP#: Future Cost: Estimate Total: Various Payback beginning in SFY 2011 for Safe and Sound bridges for rural Kansas City County: 0 0 Engineering: 0 0 Route: Various District. 5B0800R Job No.: 150 R/W: 0.00 MPO: N Length: Construction: Taking Care Of System Fed: State: 28,020 Fund Cat: Sec Cat: Rehab And Reconst Awd Date: N/A Anticipated Fed Cat: State FFOS: 150 0 0 0 0 50,001 -TIP#: Future Cost: Estimate Total: Payments: 26,670 5,604 5,604 5,604 5,604 5,604 75,000

<sup>\*</sup> Subject to the approval of the Transportation Improvement Plan by the governing Metropolitan Planning Organization.

Jun-10-2015 Section 4 - 1 District Kansas City





P.O. Box 270 Jefferson City, MO 65102

STATE FISCAL YEAR PROJECT BUDGETING

Construction contingency applied to construction cost in the year the project is awarded. Three percent project growth factor compounded annually is applied to right-of-way and construction costs in program years 2, 3, 4, and 5.

No inflation is applied to the Funding From Other Sources (FFOS) or Payments. Engineering includes PE costs, CE costs and R/W incidentals.

						_
	Prior Prog.	7/2015- 6/2016	7/2016- 6/2017	7/2017- 6/2018	7/2018- 6/2019	7/2019- 6/2020
FFOS:	150	0	0	0	0	0
Total R/W:	150	0	0	0	0	0
Total Construction:	0	0	0	0	0	0
Paybacks:	26,670	5,615	5,615	5,615	5,604	5,604
Sub-Total:	26,820	5,615	5,615	5,615	5,604	5,604
Total Engineering:	0	0	0	0	0	0
Grand Total:	26,820	5,615	5,615	5,615	5,604	5,604
		2016	2017	2018	2019	2020
	State	5,605	5,605	5,605	5,604	5,604
	AC-State	0	0	0	0	0
	Local	0	0	0	0	0
Su	b-total State	5,605	5,605	5,605	5,604	5,604
Federal	1					
Sub-	total Federal	10	10	10	0	0
(	Frand Total	5,615	5,615	5,615	5,604	5,604

Project Count: 4

<sup>\*</sup> Subject to the approval of the Transportation Improvement Plan by the governing Metropolitan Planning Organization.

Jun-10-2015 Section 4 - 1 District Kansas City





P.O. Box 270 Jefferson City, MO 65102

STATE FISCAL YEAR PROJECT BUDGETING

Construction contingency applied to construction cost in the year the project is awarded. Three percent project growth factor compounded annually is applied to right-of-way and construction costs in program years 2, 3, 4, and 5.

No inflation is applied to the Funding From Other Sources (FFOS) or Payments. Engineering includes PE costs, CE costs and R/W incidentals.

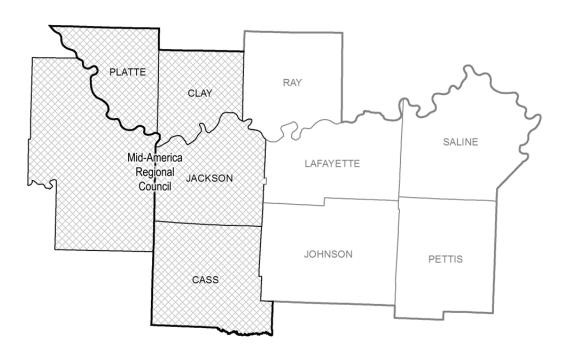
**Kansas City** NON TMA **Total** 

Prior 7/2015-7/2016-7/2017-7/2018-7/2019-Prog. 6/2016 6/2017 6/2018 6/2019 6/2020 150 1,383 FFOS: 160 Total R/W: 16 0 0 0 **Total Construction:** 12,920 9,211 2,891 Paybacks: 26,670 5,615 5,615 5,615 5,604 5,604 Sub-Total: 26,830 18,551 14,826 8,506 5,604 5,604 Total Engineering: 499 1,757 1,234 271 27,329 **Grand Total:** 20,308 16,060 8,777 5,604 5,604 2016 2017 2018 2019 2020 8,014 6,840 5,958 5,604 5,604 State 522 AC-State 0 Local Sub-total State 8,536 5,958 5,604 6,840 5,604 Federal Sub-total Federal 11,772 9,220 2,819 **Grand Total** 20,308 16,060 8,777 5,604 5,604

Project Count: 19

<sup>\*</sup> Subject to the approval of the Transportation Improvement Plan by the governing Metropolitan Planning Organization. Jun-10-2015 Section 4 - 1 **District Kansas City** 





# **MoDOT's Kansas City District**

TMA: Mid-America Regional Council

(Note: The following MoDOT projects are located inside the Kansas City Metropolitan Planning area boundary.)





P.O. Box 270 Jefferson City, MO 65102

Construction contingency applied to construction cost in the year the project is awarded. Three percent project growth factor compounded annually is applied to right-of-way and construction costs in program years 2, 3, 4, and 5.

STATE FISCAL YEAR PROJECT BUDGETING

					iction costs in program years 2	, 5, 4, and 5.	STATE	ISCAL I	EAK I K	JJECT D	ODGETT	.10
				Payments.			Prior Prog.	7/2015- 6/2016	7/2016- 6/2017	7/2017- 6/2018	7/2018- 6/2019	7/2019- 6/2020
County: Route:	Major Projects & Emerging Needs			Engineering:	210	272	516	0	0	0		
Job No.:	4P3002					R/W:	0	491	0	0	0	0
Length:						Construction:	0	0	4,118	0	0	(
	• •	O		,		FFOS:	0	491	3,998	0	0	
Sec Cat:	-	Awd Date:	1						- ,	0	0	
TIP#:				<u> </u>		Payments:	0	0	0	0	0	
County: Route:		vement improve	ements from Rte	e. 7 to the Bates County lin	е.	Engineering:	0	19	20	344	0	(
Job No.:	4I3112					R/W:	0	0	0	0	0	(
Length:	9.98 MPO: Y					Construction:	0	0	0	3,773	0	
Fund Cat:	Statewide Interstate And I	Major Bridge		Fed: <b>3,741</b>	State: 415 Local: 0	FFOS:	0	0	0	0	0	
Sec Cat:	<b>Preventive Maint</b>	Awd Date:		Anticipated Fed Cat:	·				_	v		Ì
TIP#:			Future Cost:	0	Estimate Total: 4,156	Payments:	0	0	0	0	0	(
County:				ith Grand River and Tenn	essee Creek. Project involves	Engineering:	195	100	144	751	0	(
Route: Job No.:	4P2360	iages A2069, A2	2041 and A2042.			R/W:	0	0	0	0	0	(
Length:	<b>0.22</b> MPO: Y					Construction:		0	0	8,132	0	(
Fund Cat:	Taking Care Of System			Fed: <b>8,214</b>	State: 913 Local: 0		<u> </u>					
Sec Cat:	Rehab And Reconst	Awd Date:	2018 Anticipa	ated Fed Cat: NHP	P Federal Oversight	FFOS:	0	0	0	0	0	(
TIP#:	790056		Future Cost:	0	Estimate Total: 9,322	Payments:	0	0	0	0	0	(
County:		vement and side	ewalk improvem	ents from Rte. D to Clint	Drive in Belton.	Engineering:	100	50	259	0	0	(
Route: Job No.:	4P3081E					R/W:	0	0	1	0	0	(
Length:	5.01 MPO: Y					Construction:		0	1,621	0	0	
Fund Cat:	Taking Care Of System			Fed: <b>1,545</b>	State: 386 Local: 0		<u> </u>					
Sec Cat:	Low Type Resurfacing	Awd Date:	Fall 16	Anticipated Fed Cat:	S.T.P.	FFOS:	0	0	0	0	0	(
TIP#:	790087		Future Cost:	0	Estimate Total: 2,031	Payments:	0	0	0	0	0	(
County:						Engineering:	576	486	0	0	0	(
Route: Job No.:					and \$145,000 Statewide	R/W:	72	0	0	0	0	(
Length:		•				Construction:		3,280	0	0	0	4
Fund Cat:	Major Projects & Emergin	ng Needs		Fed: <b>3,013</b>	State: <b>257</b> Local: <b>496</b>		<u> </u>					
Sec Cat:	System Expansion	Awd Date:	Fall 15 Antic	eipated Fed Cat: S.T	.P. Federal Oversight	FFOS:	72	2,623	0	0	0	(
TIP#:	780004		Future Cost:	0	Estimate Total: 4,414	Payments:	0	0	0	0	0	(
						•						

<sup>\*</sup> Subject to the approval of the Transportation Improvement Plan by the governing Metropolitan Planning Organization.

Jun-10-2015 Section 4 - 1 **District Kansas City TMA Dollars in Thousands** 





P.O. Box 270 Jefferson City, MO 65102

STATE FISCAL YEAR PROJECT BUDGETING

Construction contingency applied to construction cost in the year the project is awarded. Three percent project growth factor compounded annually is applied to right-of-way and construction costs in program years 2, 3, 4, and 5.

					ii uction costs in	program ye	ars 2	, 5, 4, and 5.	STATE	ISCAL I	EAK FK(	JJECT B	UDGETT	.VG
				ments.					Prior Prog.	7/2015- 6/2016	7/2016- 6/2017	7/2017- 6/2018	7/2018- 6/2019	7/2019- 6/2020
County: Route:	RT B	MPO: Y king Care Of System			oridge A140	3.	Engineering:	2	49	0	0	0	(	
Job No.:	4S3072							R/W:	0	0	0	0	0	(
Length:	<b>0.10</b> MPO:	Y						Construction:	0	380	0	0	0	(
Fund Cat:	Taking Care Of System	1		Fed: 34	3 State: 86	Local:	0	FFOS:	0	0	0	0	0	
Sec Cat:	Rehab And Reconst	Awd Date:	Winter 16	Anticipated Fed	Cat:	NHPP			Ĭ		_	ŭ	_	,
TIP#:	790080		Future Cost:	0	Estimate Tota	al:	431	Payments:	0	0	0	0	0	(
County: Route:		0 1		over the Kansas City	y Southern railro	oad. Project		Engineering:	10	97	0	0	0	(
Job No.:	4S3067							R/W:	0	1	0	0	0	(
Length:	<b>0.10</b> MPO:	Y						Construction:	0	740	0	0	0	(
Fund Cat:	Taking Care Of Systen						0	FFOS:	0	0	0	0	0	
Sec Cat:	Rehab And Reconst	Awd Date:				NHPP						0		
TIP#:	790081		Future Cost:	0	Estimate Tota	al:	848	Payments:	0	0	0	0	0	
County: Route:			ents over Mineral C	reek, south of Rte. Y	, in Cleveland. P	roject invol	ves	Engineering:	5	26	0	0	0	(
Job No.:	4S3070	bilage Loi73.						R/W:	0	0	0	0	0	(
Length:	<b>0.02</b> MPO:	Y						Construction:	0	197	0	0	0	(
Fund Cat:	<b>Taking Care Of System</b>	1		Fed: <b>17</b>	9 State: 44	Local:	0	FFOS:	0	0	0	0	0	
Sec Cat:	Rehab And Reconst	Awd Date:	Winter 16	Anticipated Fed	Cat:	NHPP			Ĭ			-	_	,
TIP#:	790081		Future Cost:	0	Estimate Tota	al:	228	Payments:	0	0	0	0	0	
County: Route:	Cass RT M	Bridge improveme	ents over Camp Bra	nch, north of Rte. 2.	Project involves	bridge R05	19.	Engineering:	6	55	0	0	0	(
Job No.:	4S3069							R/W:	0	0	0	0	0	(
Length:								Construction:	0	429	0	0	0	(
Fund Cat:	Taking Care Of Systen						0	FFOS:	0	0	0	0	0	
Sec Cat:		Awd Date:									0	0	0	
TIP#:				-			490	Payments:	0	0	0	0		
County: Route:				k on Rte. YY, east of	Rte. Y in Peculia	ar. Project		Engineering:	5	83	0	0	0	(
Job No.:	4S3071							R/W:	0	0	0	0	0	(
Length:								Construction:	0	643	0	0	0	(
Fund Cat:	•						0	FFOS:	0	0	0	0	0	
Sec Cat:	Rehab And Reconst	Awd Date:				NHPP				0	0	0	0	Ì
TIP #:	790085		Future Cost:	0	Estimate Tota	al:	731	Payments:	Մ	U	U	U	U	,

<sup>\*</sup> Subject to the approval of the Transportation Improvement Plan by the governing Metropolitan Planning Organization.

Jun-10-2015 Section 4 - 2 **District Kansas City TMA Dollars in Thousands** 

Jefferson City, MO 65102

STATE FISCAL YEAR PROJECT BUDGETING



# 2016-2020 Highway and Bridge Construction Schedule

P.O. Box 270

Construction contingency applied to construction cost in the year the project is awarded.

Three percent project growth factor compounded annually is applied to right-of-way and construction costs in program years 2, 3, 4, and 5.

	is applied to the Funding includes PE costs, CE co	g From Other Sou					·	, , ,	Prior Prog.	7/2015- 6/2016	7/2016- 6/2017	7/2017- 6/2018	7/2018- 6/2019	7/2019- 6/2020
County: Route:	Clay MO 10	Pavement and side	walk improveme	ents from Rte. 69 to Rte. Y	in Excels	sior Springs.		Engineering:	30	192	351	0	0	1
Job No.:	4P3081B							R/W:	0	100	0	0	0	
Length:	2.98 MPO: Y							Construction:	0	0	2,569	0	0	
	Taking Care Of System			Fed: <b>2,570</b>	State:	642 Local	: 0	FFOS:	0	0	0	0	0	
Sec Cat:	Low Type Resurfacing	Awd Date:		Anticipated Fed Cat:	F .: .	NHPP	2 2 4 2	Payments:		0	0	0	0	
TIP#:	590208		Future Cost:	0	Estimate		3,242	rayments.	U	0	<u> </u>			
County: Route:	•	Pavement and inte Smithville to NW (	•	ements at various intersec	tions from	n Rte. W in		Engineering:	0	57	0	0	0	
Job No.:	4P3079D	Simulatine to 1444	Jookingham Diri	re in ixansas city.				R/W:	0	40	0	0	0	
Length:	<b>0.49</b> MPO: Y	Y						Construction:	0	749	0	0	0	
Fund Cat:	Safety			Fed: <b>761</b>	State:	85 Local	: 0	FFOS:	0	0	0	0	0	
Sec Cat:	Urban Safety	Awd Date:	Winter 16	Anticipated Fed Ca	ıt:	Safet	٠ I		Ĭ		-	_	-	
TIP#:			Future Cost:	0	Estimate	Total:	846	Payments:	0	0	0	0	0	
County:		Pavement improve	ements from I-35	to Rte. 210 in North Kan	sas City.			Engineering:	0	4	72	0	0	
Route: Job No.:	IS 29 4I3111							R/W:	0	0	0	0	0	
Length:	1.55 MPO: Y	Y						Construction:		0	850	0	0	
Fund Cat:	Statewide Interstate An	nd Major Bridge		Fed: <b>833</b>	State:	93 Local	: 0		- v					
Sec Cat:	<b>Preventive Maint</b>	Awd Date:	Fall 16	Anticipated Fed Cat:		NHPP		FFOS:	0	0	0	0	0	
TIP#:			Future Cost:	0	Estimate	Total:	926	Payments:	0	0	0	0	0	
County:			rsection improve	ements at various intersec	tions fron	n I-435 to Ce	dar	Engineering:	0	143	0	0	0	
Route: Job No.:	MO 291 4P3079C	Ave.						R/W:	0	0	0	0	0	
Length:	<b>0.80</b> MPO: '	Y						Construction:		1,053	0	0	0	
Fund Cat:	Safety			Fed: <b>1,077</b>	State:	119 Local	: 0		ď					
Sec Cat:	Urban Safety	Awd Date:	Winter 16	Anticipated Fed Ca	ıt:	Safet	y	FFOS:	0	0	0	0	0	
TIP#:			Future Cost:	0	Estimate	Total:	1,196	Payments:	0	0	0	0	0	
County:				th of Rte. 33 (north end of				Engineering:	50	120	0	0	0	
Route: Job No.:		A5084) to Orchard funds.	l Drive in Liberty	y. \$21,000 Statewide Tran	ısportatioı	n Enhancem	ent	R/W:	0	0	0	0	0	
Length:	1.61 MPO: Y	Y						Construction:	0	1,219	0	0	0	
Fund Cat:	Taking Care Of System	ı		AC-State: 1,071	State:	268 Local	: 0							
Sec Cat:	Low Type Resurfacing	Awd Date:	Fall 15	Anticipated Fed Cat:		NHPP		FFOS:	0	21	0	0	0	
TIP#:	590209		Future Cost:	0	Estimate	Total:	1,389	Payments:	0	0	0	0	0	

<sup>\*</sup> Subject to the approval of the Transportation Improvement Plan by the governing Metropolitan Planning Organization.

Jun-10-2015 Section 4 - 3 **District Kansas City TMA Dollars in Thousands** 

Jefferson City, MO 65102

STATE FISCAL YEAR PROJECT BUDGETING



# 2016-2020 Highway and Bridge Construction Schedule

P.O. Box 270

Construction contingency applied to construction cost in the year the project is awarded.

Three percent project growth factor compounded annually is applied to right of way and construction costs in program year.

Three percent project growth factor compounded annually is applied to right-of-way and construction costs in program years 2, 3, 4, and 5.

	is applied to the Funding gincludes PE costs, CE co		` /	ayments.	<b>1</b> 10 11	•	, , , ,	Prior Prog.	7/2015- 6/2016	7/2016- 6/2017	7/2017- 6/2018	7/2018- 6/2019	7/2019- 6/2020
County: Route:	Clay I IS 35	ridge improvem	ents at Rte. 69 in I	Liberty. Project involves	twin bridges A0677.		Engineering:	135	33	322	0	0	0
Job No.:	4I3026						R/W:	0	0	0	0	0	0
Length:	<b>0.04</b> MPO: Y	<b>r</b>					Construction:	0	0	3,325	0	0	0
Fund Cat:	e v			Fed: 3,312		: 0	FFOS:	0	0	0	0	0	
Sec Cat: TIP #:	Rehab And Reconst 590188	Awd Date:	2017 Future Cost:	Anticipated Fed Cat:  0	NHPP Estimate Total:	3,815	Payments:	ا	0	0	0	0	0
		Darramant immuor		ing River Bridge to Rte.		3,015	,	ı "					
County: Route:	•	nterchange.	ements from Fish	ing Kiver bridge to Kie.	09/Fleasant vaney		Engineering:	108	65	485	0	0	0
Job No.:	4I3036	_					R/W:	0	0	0	0	0	0
Length: Fund Cat:	10.91 MPO: Y			Fed: <b>5,698</b>	State: 634 Local:		Construction:	0	0	5,782	0	0	0
Sec Cat:	Statewide Interstate And Rehab And Reconst	Awd Date:	2017 Anticipat	ŕ		. 0	FFOS:	0	0	0	0	0	0
TIP #:	590204	Awd Date.	Future Cost:	0	Estimate Total:	6,440	Payments:	0	0	0	0	0	0
County:	Clay (	Operational impr		nterchange at Rte. 210. P			Engineering:	220	525	1,984	0	0	
Route:	•	1945, A1946 and	1 A2004. \$300,000	Martin Marietta, Kansa	as City, LLC.	ĺ		0		1,704	0	-	0
Job No.: Length:	3.27 MPO: Y	7					R/W:	ľ	0		U	0	U
Fund Cat:				Fed: <b>15,552</b>	State: 1,728 Local:	: 0	Construction:	0	0	14,771	0	0	0
Sec Cat:	System Expansion	Awd Date:	Summer 16 A	nticipated Fed Cat: N	NHPP Federal Oversigh	nt	FFOS:	0	0	300	0	0	0
TIP#:	590189		Future Cost:	0	Estimate Total:	17,500	Payments:	0	0	0	0	0	0
County:		avement improv	ements from Rte.	69 to Parvin Road in Ka	nsas City.		Engineering:	55	272	0	0	0	0
Route: Job No.:	IS 435 4I3038						R/W:	0	0	0	0	0	0
Length:	2.34 MPO: Y	7					Construction:	ا	2,357	0	0	0	0
Fund Cat:	Statewide Interstate And	d Major Bridge		AC-State: 2,366	State: 263 Local:	: 0	FFOS:	0	0	0	0	0	
Sec Cat:	Rehab And Reconst	Awd Date:	Fall 15	Anticipated Fed Cat:	NHPP			Ĭ		-	-		
TIP#:	590205		Future Cost:	0	Estimate Total:	2,684	Payments:	0	0	0	0	0	
County: Route:	Clay I IS 435	'avement improv	ements from Parv	in Road to north of the M	Missouri River.		Engineering:	20	3	84	0	0	0
Job No.:	4I3038B						R/W:	0	0	0	0	0	0
Length:	<b>0.50</b> MPO: Y	<i>r</i>					Construction:	0	0	824	0	0	0
Fund Cat:	•			Fed: <b>820</b>			FFOS:	0	0	0	0	0	
Sec Cat:	Thin Lift Overlay	Awd Date:	Summer 16	Anticipated Fed C				ا ا	,	0	<b>n</b>	n	0
TIP #:	590213		Future Cost:	0	Estimate Total:	931	Payments:	<u> </u>	U	U	U	U	U

<sup>\*</sup> Subject to the approval of the Transportation Improvement Plan by the governing Metropolitan Planning Organization.

Jun-10-2015 Section 4 - 4 District Kansas City TMA Dollars in Thousands





County:

Job No.:

Length:

Sec Cat:

TIP#:

County:

Job No.:

Length:

Sec Cat:

TIP#:

Route:

Route:

Jackson

**US 24** 

4P3081

Jackson

**US 24** 

7.08

4S3052

Fund Cat: Taking Care Of System

Thin Lift Overlay

Fund Cat: Taking Care Of System

Low Type Resurfacing

990214

690441

MPO: Y

MPO: Y

5.43

#### 2016-2020 Highway and Bridge Construction Schedule

P.O. Box 270 Jefferson City, MO 65102

100

140

50

0

420

10

4,002

430

0

223

2,714

140

0

0

0

0

0

0

0

0

0

0

0

0

0

0

0

0

0

0

Engineering:

Construction:

R/W:

FFOS:

R/W:

FFOS:

Payments:

Payments:

Engineering:

Construction:

Three percent project growth factor compounded annually is applied to right-of-way and construction costs in program years 2, 3, 4, and 5. STATE FISCAL YEAR PROJECT BUDGETING No inflation is applied to the Funding From Other Sources (FFOS) or Payments. 7/2015- 7/2016- 7/2017- 7/2018- 7/2019-Engineering includes PE costs, CE costs and R/W incidentals. 6/2016 Prior Prog. 6/2017 6/2018 6/2019 6/2020 County: Clav Pavement improvements from Rte. 33 in Kearney to Rte. 69 in Excelsior Springs. 126 0 Engineering: MO 92 Route: Job No.: 4P3081F R/W: Length: 7.12 MPO: Y Construction: 1,736 0 0 Fund Cat: Taking Care Of System Fed: **1.498** State: 374 Local: FFOS: O 0 0 0 Low Type Resurfacing Awd Date: Summer 16 Anticipated Fed Cat: NHPP Payments: 0 0 TIP#: 590212 Future Cost: Estimate Total 1,880 Clav Pavement improvements, shoulder additions and edge line rumbles from Rte. 92 to Rte. County: 15 57 246 0 0 Engineering: Route: RT C CC. \$1.489.000 Open Container funds. 4P3051B R/W: 0 21 Job No.: 7.16 MPO: Y Length: Construction: 1,767 0 Fed: 1,881 **210** Local: Fund Cat: Safety State: FFOS: 1,489 Sec Cat: Safety Awd Date: Fall 16 Anticipated Fed Cat: Safety 0 Payments: TIP#: 590211 Future Cost: Estimate Total: 2,106 Jackson Interchange and ramp improvements on Broadway at I-35 / I-70 in Kansas City. Includes County: 0 49 0 0 Engineering: **US 169** railroad bridge removal over I-35 / I-70. Project involves bridge L0491. Route: Job No.: 4P3095H R/W: 0 0.28 MPO: Y Length: 311 0 0 Construction: Fund Cat: Major Projects & Emerging Needs 288 72 Local: Fed: State: 0 0 0 FFOS: 0 **Systems Operations** NHPP Sec Cat: Awd Date: Anticipated Fed Cat: Summer 15 0 0 368 Payments: TIP#: 690449 Future Cost: Estimate Total:

 $* \ Subject \ to \ the \ approval \ of \ the \ Transportation \ Improvement \ Plan \ by \ the \ governing \ Metropolitan \ Planning \ Organization.$ 

Future Cost:

Fall 16

Future Cost:

Transportation Enhancement funds.

Awd Date:

Awd Date:

Pavement improvements from Rte. 291 to Rte. 7 in Independence. \$140,000 Statewide

Fed: **2,390** 

Anticipated Fed Cat:

AC-State: 3,546

Pavement and sidewalk improvements from Ewing Avenue to the Rte. 291 outer road in

Independence. \$430,000 Statewide Transportation Enhancement funds.

**Fall 15** Anticipated Fed Cat:

Jun-10-2015 Section 4 - 5 District Kansas City TMA Dollars in Thousands

Estimate Total

State:

597

Local:

**NHPP** 

886 Local:

Federal Oversight

3.087

4,572

State:

Estimate Total:



P.O. Box 270 Jefferson City, MO 65102

STATE FISCAL YEAR PROJECT BUDGETING

Construction contingency applied to construction cost in the year the project is awarded.

Three percent project growth factor compounded annually is applied to right-of-way and construction costs in program years 2, 3, 4, and 5.

				right-or-way and constit	action costs in	program year	, 2, 0, 1, una 0.	DIMIL	I ISCAL I	LIII III	JULCI D	CDGLIII	10
	is applied to the Funding includes PE costs, CE	0		nyments.				Prior Prog.	7/2015- 6/2016	7/2016- 6/2017	7/2017- 6/2018	7/2018- 6/2019	7/2019- 6/2020
County:	Jackson			to the Kansas state line.			Engineering:	0	28	328	0/2010	0/2017	0/2020
Route: Job No.:	IS 35 4I3109						R/W:	0	0	0	0	0	
Length:	<b>2.78</b> MPO:	Y					Construction:		0	3,120	0	0	
Fund Cat:	Statewide Interstate A	and Major Bridge		Fed: <b>3,128</b>	State: 348	B Local:	0						
Sec Cat:	<b>Preventive Maint</b>	Awd Date:	Fall 16	Anticipated Fed Cat:		NHPP	FFOS:	0	0	0	0	0	
TIP#:			Future Cost:	0	Estimate Tota	al: 3,4	Payments:	0	0	0	0	0	
County: Route:	Jackson IS 435	0 1		et, Rte. 24 and Rte. 78. \$2 98, A1750 and A1682.	220,000 Open (	Container	Engineering:	100	448	0	0	0	
Job No.:	4I3022B	Tunius I Tojece III.	orves struges rates	o, 111700 unu 11100 <b>2</b> 1			R/W:	0	0	0	0	0	
Length:	<b>0.35</b> MPO:						Construction:	0	3,459	0	0	0	
Fund Cat:	Taking Care Of System		a 4.	Fed: <b>3,516</b>		Local:	FFOS:	0	220	0	0	0	
Sec Cat:	Rehab And Reconst	Awd Date:	Summer 15 Ar	nticipated Fed Cat: N	HPP Federal		_		0	0	0	0	
TIP#:	690443		Future Cost:		Estimate Tota		)7 Tayments.	V		-		•	
County: Route:	Jackson IS 435	Bridge improvem A1685, A1686 and		treet to Rte. 24. Project in	nvolves bridge	es A1683,	Engineering:	10	96	0	0	0	
Job No.:	4I3028B						R/W:	0	1	0	0	0	
Length:	<b>0.47</b> MPO:						Construction:	0	1,072	0	0	0	
Fund Cat:	Taking Care Of System			Fed: <b>1,053</b>		6 Local:	o FFOS:	0	0	0	0	0	
Sec Cat: TIP #:	Rehab And Reconst 690448	Awd Date:	Summer 15 Future Cost:	Anticipated Fed C	Cat: Estimate Tota	NHPP	Payments:		0	0	0	0	
		D 41				al: <b>1,1</b>	11	Ĭ					
County: Route:	Jackson IS 435	Pavement improv	ements from Miss	ouri River bridge to Rte.	24.		Engineering:	83	186	0	0	0	
Job No.:	4I3038C						R/W:	0	0	0	0	0	
Length:	<b>2.85</b> MPO:			T 1 4 ==0	g		Construction:	0	1,789	0	0	0	
Fund Cat:	Statewide Interstate A Rehab And Reconst	ů c	Cummon 15	Fed: <b>1,778</b> Anticipated Fed C		7 Local: NHPP	FFOS:	0	0	0	0	0	
Sec Cat: TIP #:	690447	Awd Date:	Summer 15 Future Cost:	Anticipated Fed C	Estimate Tota		Payments:	0	0	0	0	0	
County:	Jackson	Payament improv		24 to Rte. 78 in Kansas (					12	112	0	0	
Route:	IS 435	i avement improv	cinches from Rec.	24 to Mic. 70 iii ixalisas C	ny.		Engineering:	0	13	112	0	0	
Job No.:	4I3108	*7					R/W:	0	0	0	0	0	
Length:	1.74 MPO:			E. J. 1000	C+-+ 120	) I1.	Construction:	0	0	1,084	0	0	
Fund Cat: Sec Cat:	Statewide Interstate A Preventive Maint	Awd Date:	Fall 16	Fed: <b>1,089</b> Anticipated Fed Cat:	State: <b>120</b>	) Local: NHPP	FFOS:	0	0	0	0	0	
TIP #:	1 10 venuve manit	Awu Date.	Future Cost:	Anticipated Fed Cat.	Estimate Tota		Payments:	0	0	0	0	0	
- 11 // .			Tatare Cost.	<u> </u>	250000000000000000000000000000000000000	192	· · · · · · · · · · · · · · · · · · ·						

<sup>\*</sup> Subject to the approval of the Transportation Improvement Plan by the governing Metropolitan Planning Organization.

Jun-10-2015 Section 4 - 6 District Kansas City TMA Dollars in Thousands

STATE FISCAL YEAR PROJECT BUDGETING



# 2016-2020 Highway and Bridge Construction Schedule

P.O. Box 270 Jefferson City, MO 65102

Construction contingency applied to construction cost in the year the project is awarded. Three percent project growth factor compounded annually is applied to right-of-way and construction costs in program years 2, 3, 4, and 5.

	is applied to the Funding I includes PE costs, CE cost		,	Payments.	r . g	,	, , , ,	Prior Prog.	7/2015- 6/2016	7/2016- 6/2017	7/2017- 6/2018	7/2018- 6/2019	7/2019- 6/2020
County: Route:	IS 435	vement improv	ements from the	bridge over Raytown Roa	d to Rte. W, Bannister 1	Road.	Engineering:	0	45	50	543	0	(
	4I3115						R/W:	0	0	0	0	0	
U	7.87 MPO: Y	M. 1 D. 11		F 1 5 252	Cr. 4 <b>505</b> I 1		Construction:	0	0	0	5,310	0	
	Statewide Interstate And	•	2010 4 .: :	Fed: <b>5,353</b>	State: 595 Local:	<u>'</u>	FFOS:	0	0	0	0	0	
Sec Cat: TIP #:	Preventive Maint	Awd Date:	2018 Anticipa  Future Cost:	ated Fed Cat: NHP	P Federal Oversight Estimate Total:	5,948	Payments:	0	0	0	0	0	
	T. 1			-		3,940	· ·	ŭ l					
County: Route:	Jackson Pa IS 470	ivement improv	ements from 3 1r	rails Crossing to Raytown	Koad.		Engineering:	0	14	205	0	0	
Job No.:	4I3110						R/W:	0	0	0	0	0	
Length:	<b>3.47</b> MPO: <b>Y</b>						Construction:	0	0	2,173	0	0	
Fund Cat:	Statewide Interstate And	•		Fed: <b>2,153</b>	State: 239 Local:	0	FFOS:	0	0	0	0	0	
Sec Cat:	Preventive Maint	Awd Date:	Fall 16	Anticipated Fed Cat:	NHPP			ا م	0	0	0	0	
TIP#:			Future Cost:	0	Estimate Total:	2,392	Payments:	U	0	- 0	- 0	0	
County: Route:	Jackson Pa IS 49	vement improv	ements from Blue	e Ridge Boulevard to 163r	d Street.		Engineering:	0	20	20	406	0	
Job No.:	4I3114						R/W:	0	0	0	0	0	
Length:	<b>9.15</b> MPO: <b>Y</b>						Construction:	0	0	0	3,962	0	
Fund Cat:	Statewide Interstate And	Major Bridge		Fed: <b>3,967</b>	State: 441 Local:	0	FFOS:	0	0	0	0	0	
Sec Cat:	<b>Preventive Maint</b>	Awd Date:	2018	Anticipated Fed Cat:	NHPP			U .			ŭ		
TIP#:			Future Cost:	0	Estimate Total:	4,408	Payments:	0	0	0	0	0	
County: Route:		_	oridge improveme ect involves bridg	ents at 155th Street over I	-49 in Grandview, Belto	n and	Engineering:	395	40	45	595	0	
Job No.:	4P2256	ansas City. I Toj	tet involves bridg	gc A0477.			R/W:	36	0	0	0	0	
Length:	<b>1.51</b> MPO: <b>Y</b>						Construction:	0	0	0	7,846	0	
Fund Cat:	Major Projects & Emergi	ing Needs		Fed: <b>6,821</b>	State: <b>1,705</b> Local:	0	FFOS:	0	0	0	0	0	
Sec Cat:	System Expansion	Awd Date:	2018 Anticipa	ated Fed Cat: NHP	P Federal Oversight			ď					
TIP#:	690405		Future Cost:	0	Estimate Total:	8,957	Payments:	0	0	0	0	0	
County:				291 South junction in Lee			Engineering:	59	113	2,150	0	0	
Route: Job No.:	US 50 br 4P2292	Tage A1483. \$6,8	SUU,UUU MARC-S	STP Urban funds and \$8,0	oo,ooo irom Lee's Sumi	mt.	R/W:	0	0	827	0	0	
Length:	1.13 MPO: Y						Construction:	۵	0	12,962	0	0	
Fund Cat:	Major Projects & Emergi	ing Needs		Fed: <b>8,847</b>	State: 618 Local:	6,587							
Sec Cat:	Rehab And Reconst	Awd Date:	Fall 16 Antici	ipated Fed Cat: NH	PP Federal Oversight		FFOS:	0	0	13,387	0	0	
TIP#:			Future Cost:	0	Estimate Total:	16,111	Payments:	0	0	0	0	0	

<sup>\*</sup> Subject to the approval of the Transportation Improvement Plan by the governing Metropolitan Planning Organization.

Jun-10-2015 Section 4 - 7 **District Kansas City TMA Dollars in Thousands** 

STATE FISCAL YEAR PROJECT BUDGETING



# 2016-2020 Highway and Bridge Construction Schedule

P.O. Box 270 Jefferson City, MO 65102

Construction contingency applied to construction cost in the year the project is awarded.

Three percent project growth factor compounded annually is applied to right-of-way and construction costs in program years 2, 3, 4, and 5.

No inflation is applied to the Funding From Other Sources (FFOS) or Payments.		7/2015-	7/2016-	7/2017-	7/2018-	7/2019-
Engineering includes PE costs, CE costs and R/W incidentals.	Prior Prog.	6/2016	6/2017	6/2018	6/2019	6/2020
County: Jackson Route: US 50 Intersection and pavement improvements at Rte. F, Hutt Road and Lover's Lane in Lone Engineering:	0	90	0	0	0	-
Job No.: <b>4P3079B</b>	0	0	0	0	0	(
Length: <b>0.69</b> MPO: Y	0	572	0	0	0	
Fund Cat: Safety Fed: 596 State: 66 Local: 0 Sec Cat: Urban Safety Awd Date: Winter 16 Anticipated Fed Cat: Safety FFOS:	0	0	0	0	0	
Sec Cat: Urban Safety Awd Date: Winter 16 Anticipated Fed Cat: Safety  TIP #: Future Cost: 0 Estimate Total: 662 Payments:	0	0	0	0	0	
	0	4	106	0	0	
Route: IS 670 Pavement improvements from the east end of River Bluffs Bridge to Troost Avenue Engineering:	\ \ \ \ \ \ \ \ \ \ \ \ \ \ \ \ \ \ \	4	106	U	U	
Job No.: <b>4I3116</b>	0	0	0	0	0	
Length: 1.41 MPO: Y Construction:	0	0	1,220	0	0	
Fund Cat: Statewide Interstate And Major Bridge Fed: 1,197 State: 133 Local: 0 FFOS:	0	0	0	0	0	
Sec Cat: Preventive Maint Awd Date: Fall 16 Anticipated Fed Cat: NHPP  TIP #: Future Cost: 0 Festimate Total: 1 330 Payments:	0	0	0	0	0	
The state cost. The state cost.	<u> </u>			•		
County: Jackson Pavement improvements from west of Sterling to the Rte. 291 northbound exit.  Engineering:	0	5	10	296	0	
Job No.: 4I3113 R/W:	0	0	0	0	0	
Length: 4.82 MPO: Y	0	0	0	3,573	0	
Fund Cat: Statewide Interstate And Major Bridge Fed: 3,495 State: 389 Local: 0			0	0	0	
Sec Cat: Preventive Maint Awd Date: 2018 Anticipated Fed Cat: NHPP	0	0	U	U		
TIP #: Future Cost: 0 Estimate Total: 3,884 Payments:	0	0	0	0	0	
County: Jackson Pavement improvements from I-670 to Swope Parkway in Kansas City.  Engineering:  US 71	29	1	1	1	1	12
Job No.: 4P2332C R/W:	0	0	0	0	0	
Length: 3.76 MPO: Y	0	0	0	0	0	1,83
Fund Cat: Taking Care Of System Fed: 1,575 State: 392 Local: 0						
Sec Cat: Thin Lift Overlay Awd Date: 2020 Anticipated Fed Cat: NHPP Federal Oversight FFOS:	0	0	0	0	0	
TIP #: Future Cost: 0 Estimate Total: 1,996 Payments:	0	0	0	0	0	
County: Jackson Bridge replacement at Main Street over I-49 in Grandview. \$222,000 Statewide Engineering:	115	727	0	0	0	
Route: CST MAIN ST Transportation Enhancement funds. Project involves bridge L0950.  Job No.: 4P3004 R/W:	0	0	0	0	0	
Length: 0.06 MPO: Y	0	2,860	0	0	0	
Fund Cat: Taking Care Of System Fed: 2,870 State: 717 Local: 0						
Sec Cat: Rehab And Reconst Awd Date: Spring 16 Anticipated Fed Cat: NHPP Federal Oversight	0	222	0	0	0	
TIP #: 690415 Future Cost: 0 Estimate Total: 3,702 Payments:	0	0	0	0	0	

<sup>\*</sup> Subject to the approval of the Transportation Improvement Plan by the governing Metropolitan Planning Organization.

Jun-10-2015 Section 4 - 8 District Kansas City TMA Dollars in Thousands

7/2015- 7/2016- 7/2017- 7/2018- 7/2019-



#### 2016-2020 Highway and Bridge Construction Schedule

P.O. Box 270 Jefferson City, MO 65102

Construction contingency applied to construction cost in the year the project is awarded. Three percent project growth factor compounded annually is applied to right-of-way and construction costs in program years 2, 3, 4, and 5. No inflation is applied to the Funding From Other Sources (FFOS) or Payments.

STATE FISCAL YEAR PROJECT BUDGETING

	RT W   4P3081D   AP3081D   AP3081							Prior Prog.	6/2016	6/2017	6/2018	6/2019	6/2020	
County: Route: Job No.:	Jackson RT W 4P3081D				ansas State line. \$	51,349,00	0	Engineering:	12 14	356 0	0	0	0	0
Length:		Y							0	3,867	0	0	0	0
Fund Cat:	Taking Care Of System	m		AC-State: 3,379	State: <b>844</b>	Local:	0	Construction:						
Sec Cat:	Low Type Resurfacing	Awd Date:	Winter 16	Anticipated Fed C	at:	NHPP		FFOS:	0	1,349	0	0	0	0
TIP#:	690445		Future Cost:	0	Estimate Total	:	4,249	Payments:	0	0	0	0	0	0
County: Route:		Pavement improv	rements from Rte. 27.	3 north of Platte City	to I-435 in Kans	as City.		Engineering:	16 0	446	0	0	0	0
Job No.: Length:		v						R/W:	Ĭ	0		U	v	U
-				Fed: <b>4,495</b>	State: <b>499</b>	Local:	0	Construction:	0	4,548	0	0	0	0
Sec Cat:			Fall 15 Anticipate	ŕ			-	FFOS:	0	0	0	0	0	0
TIP#:	490136		_		Estimate Total	:	5,010	Payments:	0	0	0	0	0	0
County:	Platte	Pavement improv	rements from Todd C	reek to Vivion Road				Engineering:	0	36	808	0	0	0
Route: Job No.:	4I3105							R/W:	0	0	0	0	0	0
Length:	<b>11.40</b> MPO:	Y						Construction:	0	0	8,380	0	0	0
Fund Cat:	Statewide Interstate A	and Major Bridge		Fed: <b>8,301</b>	State: 923	Local:	0	FFOS:	0	0	0	0	0	0
Sec Cat:	<b>Preventive Maint</b>	Awd Date:	_	ed Fed Cat: NI					Ĭ					0
TIP#:			Future Cost:	0	Estimate Total	:	9,224	Payments:	0	0	0	0	0	0
County: Route:	Platte IS 435	•		idge improvements o	ver the Missouri	River. P	roject	Engineering:	0	0	0	0	0	0
Job No.:	4I3032	(01, 05 011age 11	<b>-</b>					R/W:	0	0	0	0	0	0
Length:								Construction:	0	1,900	0	0	0	0
				,			0	FFOS:	0	0	0	0	0	0
Sec Cat:		Awd Date:	·	_					0	0	0	0	0	0
TIP#:							1,900	Payments:	U	0	0		- 0	
County: Route:			, 0					Engineering:	438	500	1,272	0	0	0
Job No.:	4U1108C	,		• .	, ,			R/W:	1,145	0	0	0	0	0
Length:								Construction:	0	0	9,602	0	0	0
		0 0		,				FFOS:	1,145	0	9,262	0	0	0
Sec Cat:		Awd Date:		_				Payments:	0	0	0	0	0	0
TIP #:	490135		Future Cost:	U	Estimate Total	:	12,957	i ayments.	l v	<u> </u>				U

<sup>\*</sup> Subject to the approval of the Transportation Improvement Plan by the governing Metropolitan Planning Organization.

Jun-10-2015 Section 4 - 9 **District Kansas City TMA Dollars in Thousands** 

STATE FISCAL YEAR PROJECT BUDGETING



# 2016-2020 Highway and Bridge Construction Schedule

P.O. Box 270 Jefferson City, MO 65102

Construction contingency applied to construction cost in the year the project is awarded.

Three percent project growth factor compounded annually is applied to right-of-way and construction costs in program years 2, 3, 4, and 5. No inflation is applied to the Funding From Other Sources (FFOS) or Payments.

	is applied to the Fundi g includes PE costs, CE			ayments.					Prior Prog.	7/2015- 6/2016	7/2016- 6/2017	7/2017- 6/2018	7/2018- 6/2019	7/2019- 6/2020
County: Route:	Platte IS 635	I-29 southbound I	-635. \$76,800 Acc	oth lanes of the off ramp elerated Innovation Dep				Engineering:	1	8	0	0	0	0
Job No.:	4I3107	AID credit for test	ting.					R/W:	0	0	0	0	0	O
Length:	<b>0.22</b> MPO:	Y		E. J. 02	Chata	11 T 1	. 0	Construction:	0	96	0	0	0	0
Fund Cat: Sec Cat:	Safety	Awd Date:	Summer 15	Fed: 93 Anticipated Fed		11 Local Safet		FFOS:	0	89	0	0	0	0
TIP #:	490145	nwa Bate.	Future Cost:	0	Estimate		.y 105	Payments:	0	0	0	0	0	0
County:	Platte	Intersection impro	ovements at Kentu	ıcky Avenue in Platte Ci	ity. \$51,563	Platte City	funds.	Engineering:	13	28	0	0	0	0
Route: Job No.:	MO 92 4P3095I							R/W:	0	0	0	0	0	0
Length:	<b>0.16</b> MPO:	<b>Y</b>						Construction:	0	388	0	0	0	0
Fund Cat:	Major Projects & Em	0 0		Fed: 333	State:	31 Local				52	0	0	0	
Sec Cat:	Systems Operations	Awd Date:	Fall 15	Anticipated Fed Cat:	E.C.	NHPP		Payments:	ا	0	0	0	0	0
TIP #:	490144		Future Cost:	0	Estimate		429	Tayments.		-		-	-	
County: Route:	Various Various	Job Order Contra Kansas City Distr		repair at various interst	ate location	s in the urba	ın	Engineering:	0	80	0	0	0	0
Job No.:	0I3002F							R/W:	0	0	0	0	0	0
Length:	<b>0.00</b> MPO:							Construction:	0	1,000	0	0	0	0
	Statewide Interstate A	•		AC-State: 972		108 Local		FFOS:	0	0	0	0	0	0
Sec Cat: TIP #:	Preventive Maint	Awd Date:	Spring 16 Future Cost:	Anticipated Fed Ca	at: Estimate	NHPI Total:	1,080	Payments:	0	0	0	0	0	0
County:	Various	Job Order Contra		repair at various inters				Engineering:		80	0	0	0	
Route:	Various	Kansas City Distr	0	<b>P</b>					ا			ŭ		
Job No.: Length:	<b>0I3002G</b> <b>0.00</b> MPO:	v						R/W:	0	0	0	0	0	U
Fund Cat:	Statewide Interstate A			AC-State: 972	State:	108 Local	. 0	Construction:	0	1,000	0	0	0	0
Sec Cat:	Preventive Maint	Awd Date:	Spring 16	Anticipated Fed Ca		NHPI		FFOS:	0	0	0	0	0	0
TIP#:			Future Cost:	0	Estimate	Total:	1,080	Payments:	0	0	0	0	0	0
County:	Various			able and guardrail repai	r at various	s locations in	the	Engineering:	53	195	0	0	0	0
Route: Job No.:	Various 4I2366	urban Kansas Cit	y District.					R/W:	0	0	0	0	0	0
Length:	<b>0.00</b> MPO:	<b>Y</b>						Construction:	0	2,217	0	0	0	0
Fund Cat:	Taking Care Of Syste	m		AC-State: 1,930	State:	482 Local	: 0	FFOS:		0	0	0	0	
Sec Cat:	<b>Routine Maintenance</b>	Awd Date:	Spring 16	Anticipated Fed Ca		S.T.I		_						ĵ
TIP#:	990206		Future Cost:	0	Estimate	Total:	2,465	Payments:	0	0	0	0	0	0

<sup>\*</sup> Subject to the approval of the Transportation Improvement Plan by the governing Metropolitan Planning Organization.

Jun-10-2015 Section 4 - 10 **District Kansas City TMA Dollars in Thousands** 



P.O. Box 270 Jefferson City, MO 65102

STATE FISCAL YEAR PROJECT BUDGETING

Construction contingency applied to construction cost in the year the project is awarded.

Three percent project growth factor compounded annually is applied to right-of-way and construction costs in program years 2, 3, 4, and 5.

	is applied to the Funding includes PE costs, CE	ng From Other Sou				1 0	·	, , ,	Prior Prog.	7/2015- 6/2016	7/2016- 6/2017	7/2017- 6/2018	7/2018- 6/2019	7/2019- 6/2020
County: Route:	Various Various	Job Order Contra urban Kansas Cit	0 0	cable and guardrail repair	at various	locations i	n the	Engineering:	0	10	197	0	0	0
Job No.:	4I3011							R/W:	0	0	0	0	0	0
Length:	<b>0.00</b> MPO:							Construction:	0	0	2,422	0	0	0
Fund Cat: Sec Cat:	Taking Care Of System Routine Maintenance	m Awd Date:	2017	Fed: <b>2,104</b> Anticipated Fed Cat:	State:	525 Loca S.T.P		FFOS:	0	0	0	0	0	-
TIP #:	990206	Awd Date:	Future Cost:	O	Estimate T		2,629	Payments:	0	0	0	0	0	(
County:	Various	Job Order Contra		repairs at various location				Engineering:	0	0	0	0	122	
Route: Job No.:	Various 4I3019	District.	8 8	•			·	R/W:		0	0	0	0	Ì
Length:	<b>0.00</b> MPO:	Y							Ĭ			0	-	
Fund Cat:	Taking Care Of System			AC-State: 1,584	State:	177 Loca	ıl: <b>0</b>	Construction:	0	0	0	0		
Sec Cat:	Rehab And Reconst	Awd Date:	2019	Anticipated Fed Cat:		NHPF	,	FFOS:	0	0	0	0	0	(
TIP#:	990207		Future Cost:	0	Estimate T	Γotal:	1,761	Payments:	0	0	0	0	0	(
County:	Various			cable and guardrail repair	at various	locations i	n the	Engineering:	0	1	1	220	0	- 1
Route: Job No.:	Various 4I3042	urban Kansas Cit	y District.					R/W:	0	0	0	0	0	
Length:	<b>0.00</b> MPO:	Y						Construction:	0	0	0	2,644	0	
Fund Cat:	Taking Care Of System	m		Fed: <b>2,293</b>	State:	573 Loca	ıl: <b>0</b>	FFOS:	0	0	0	0	0	
Sec Cat:	<b>Routine Maintenance</b>	Awd Date:	2018	Anticipated Fed Cat:		S.T.P			Ĭ		-			
TIP #:	990208		Future Cost:	0	Estimate T		2,866	Payments:	0	0	0	0	0	
County: Route:	Various Various	Job Order Contra Kansas City Distr	0	epair at various primary r	oute locatio	ons in the t	ırban	Engineering:	0	21	0	0	0	(
Job No.:	4I3056							R/W:	0	0	0	0	0	
Length:	<b>0.00</b> MPO:							Construction:	0	250	0	0	0	(
Fund Cat:	Taking Care Of System		0 1 1/	Fed: 0		271 Loca		FFOS:	0	0	0	0	0	
Sec Cat: TIP #:	Routine Maintenance	Awd Date:	Spring 16 Future Cost:	Anticipated Fed Ca	it: Estimate T	Sta Fotal:	ate 271	Payments:	0	0	0	0	0	
County:	Various	Ich Order Centre		repairs at various primary										
Route: Job No.:	Various 4P3057	Kansas City Distr	0	repairs at various prilliary	, route loca	uons III (II	C UI DAII	Engineering: R/W:	0	120	0	0	0	(
Length:	<b>0.00</b> MPO:	Y									-	Ü	v	
-	Taking Care Of System			Fed: <b>1,296</b>	State: 3	324 Loca	ıl: <b>0</b>	Construction:	0	1,500	0	0	0	
Sec Cat:	Preventive Maint	Awd Date:	Spring 16	· · · · · · · · · · · · · · · · · · ·		NHI		FFOS:	0	0	0	0	0	(
TIP#:	990218		Future Cost:	0	Estimate T	Γotal:	1,620	Payments:	0	0	0	0	0	

<sup>\*</sup> Subject to the approval of the Transportation Improvement Plan by the governing Metropolitan Planning Organization.

STATE FISCAL YEAR PROJECT BUDGETING



# 2016-2020 Highway and Bridge Construction Schedule

P.O. Box 270 Jefferson City, MO 65102

Construction contingency applied to construction cost in the year the project is awarded.

Three percent project growth factor compounded annually is applied to right-of-way and construction costs in program years 2, 3, 4, and 5.

	is applied to the Funding includes PE costs, CE c			Payments.					Prior Prog.	7/2015- 6/2016	7/2016- 6/2017	7/2017- 6/2018	7/2018- 6/2019	7/2019- 6/2020
County: Route:	Various	Job Order Contra the urban Kansas		pavement repair at vario	us primai	ry route locat	ions in	Engineering:	0	40	0	0	0	
Job No.:	4P3058							R/W:	0	0	0	0	0	
Length:	<b>0.00</b> MPO:				_			Construction:	0	500	0	0	0	
Fund Cat: Sec Cat:	Taking Care Of System Thin Lift Overlay	n Awd Date:	Spring 16	AC-State: 432 Anticipated Fed Cat	State:	108 Local		FFOS:	0	0	0	0	0	
TIP #:	990219	Awd Date.	Future Cost:	0	 Estimate		540	Payments:	0	0	0	0	0	
County:	Various	Job Order Contra	cting for concre	te pavement repair at vari	ous prima	ary route loca	tions in	Engineering:	0	40	0	0	0	
Route: Job No.:		the urban Kansas	0		•	•		R/W:		0	0	0	0	
Length:	<b>0.00</b> MPO:	Y							Ĭ		Ü	0	0	
Fund Cat:	Taking Care Of System			AC-State: 432	State:	108 Local	: 0	Construction:	0	500	0	0		
Sec Cat:	Low Type Resurfacing	Awd Date:	Spring 16	Anticipated Fed Cat	:	NHPI	?	FFOS:	0	0	0	0	0	
TIP#:	990220		Future Cost:	0	Estimate	e Total:	540	Payments:	0	0	0	0	0	
County:				t pavement repair at vario	us major	route location	ns in	Engineering:	0	1	40	0	0	
Route: Job No.:	Various 4P3060	the urban Kansas	City District.					R/W:	0	0	0	0	0	
Length:	<b>0.00</b> MPO:	Y						Construction:	0	0	515	0	0	
Fund Cat:	Taking Care Of System	a		Fed: <b>445</b>	State:	111 Local	: 0	FFOS:	0	0	0	0	0	
Sec Cat:	Low Type Resurfacing	Awd Date:	2017	Anticipated Fed Cat:		NHPP				0	0	0	0	
TIP #:	990221		Future Cost:	0	Estimate		556	Payments:	U	U			- 0	
County: Route:		Job Order Contra the urban Kansas	0	te pavement repair at vari	ous majoi	r route locatio	ons in	Engineering:	0	1	40	0	0	
Job No.:	4P3061		·					R/W:	0	0	0	0	0	
Length:	<b>0.00</b> MPO:							Construction:	0	0	515	0	0	
Fund Cat:	Taking Care Of System Low Type Resurfacing		2017	Fed: 445	State:	111 Local NHPP	: 0	FFOS:	0	0	0	0	0	
Sec Cat: TIP #:	990222	Awd Date:	2017 Future Cost:	Anticipated Fed Cat:	Estimate		556	Payments:	0	0	0	0	0	
County:		Job Order Contra		repairs at various location				Engineering:	0	10	120	0	0	
Route: Job No.:		District.	g -v- vuge				,	R/W:	0	0	0	0	0	
Length:	<b>0.00</b> MPO:	Y						Construction:	0	0	1,545	0	0	
Fund Cat:	Taking Care Of System	a		Fed: 1,340	State:	335 Local	: 0	FFOS:	0	0	0	0	0	
Sec Cat:	<b>Preventive Maint</b>	Awd Date:	2017	Anticipated Fed Cat:		NHPP		_	Ĭ	_	Ü	U		
TIP#:	990223		Future Cost:	0	Estimate	e Total:	1,675	Payments:	0	0	0	0	0	

<sup>\*</sup> Subject to the approval of the Transportation Improvement Plan by the governing Metropolitan Planning Organization.

Jun-10-2015 Section 4 - 12 **District Kansas City TMA Dollars in Thousands** 

271

0

0

0

0

0

0

STATE FISCAL YEAR PROJECT BUDGETING



0.00

Fund Cat: Taking Care Of System

**Routine Maintenance** 

Length:

Sec Cat:

TIP#:

MPO: Y

Awd Date:

#### 2016-2020 Highway and Bridge Construction Schedule

P.O. Box 270 Jefferson City, MO 65102

Construction contingency applied to construction cost in the year the project is awarded. Three percent project growth factor compounded annually is applied to right-of-way and construction costs in program years 2, 3, 4, and 5.

No inflation is applied to the Funding From Other Sources (FFOS) or Payments.

7/2015- 7/2016- 7/2017- 7/2018- 7/2019-Engineering includes PE costs, CE costs and R/W incidentals. 6/2016 Prior Prog. 6/2017 6/2018 6/2019 6/2020 County: Various Job Order Contracting for asphalt pavement repair at various major route locations in 40 Engineering: Various the urban Kansas City District. Route: Job No.: 4P3063 R/W: Length: 0.00 MPO: Y Construction: 0 530 0 Fund Cat: Taking Care Of System 458 State: 114 Local: Fed: FFOS: 0 0 0 0 Low Type Resurfacing Awd Date: 2018 Anticipated Fed Cat: **NHPP** 990224 Payments: 0 0 TIP#: Future Cost: Estimate Total Various Job Order Contracting for concrete pavement repair at various major route locations in County: 2 2 40 0 Engineering: Route: Various the urban Kansas City District. 4P3064 R/W: 0 0 0 Job No.: 0.00 MPO: Y Length: Construction: 0 0 530 0 Fund Cat: Taking Care Of System 114 Local: Fed: State: FFOS: 0 Low Type Resurfacing Awd Date: 2018 Anticipated Fed Cat: NHPP Payments: TIP #: 990225 Future Cost: Estimate Total: Various Job Order Contracting for bridge repairs at various locations in the urban Kansas City County: 120 10 10 0 Engineering: Route: Various District. Job No.: 4P3065 R/W: 0 0 0 0 0.00 MPO: Y Length: 1,591 0 0 Construction: Fund Cat: Taking Care Of System Fed: 1.385 **346** Local: State: FFOS: 0 0 0 Anticipated Fed Cat: NHPP Sec Cat: **Preventive Maint** Awd Date: 2018 Payments: 0 0 TIP#: 990226 Future Cost: 1,731 Estimate Total: County: Various Job Order Contracting for fence repair at various primary system locations in the urban 2 0 Engineering: 21 0 Various Kansas City District. Route: 4P3117 Job No.: R/W: 0 0.00 MPO: Y Length: Construction: 263 Fund Cat: Taking Care Of System State: 286 Fed: Local: 0 0 0 0 FFOS: Anticipated Fed Cat: Sec Cat: **Routine Maintenance** Awd Date: Summer 16 State 0 Payments: 0 0 TIP#: Future Cost: Estimate Total: Various Job Order Contracting for fence repair at various primary route locations in the urban County: 2 2 21 0 Engineering: Route: Various Kansas City District. 4P3118 R/W: 0 0 Job No.:

2018

Future Cost:

Jun-10-2015 Section 4 - 13 **District Kansas City TMA Dollars in Thousands** 

Estimate Total

State:

296

Local:

State

296

Fed:

Anticipated Fed Cat:

Construction:

FFOS:

Payments:

<sup>\*</sup> Subject to the approval of the Transportation Improvement Plan by the governing Metropolitan Planning Organization.





P.O. Box 270 Jefferson City, MO 65102

Construction contingency applied to construction cost in the year the project is awarded. Three percent project growth factor compounded annually is applied to right-of-way and construction costs in program years 2, 3, 4, and 5.

No inflation is applied to the Funding From Other Sources (FFOS) or Payments. Engineering includes PE costs, CE costs and R/W incidentals.

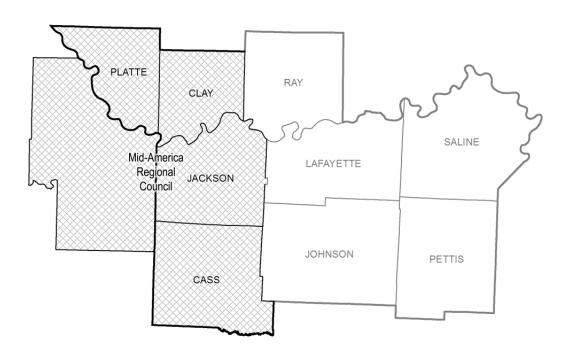
	STA	TE FISCA	L YEAR PE	ROJECT B	UDGETIN	G
	Prior Prog.	7/2015- 6/2016	7/2016- 6/2017	7/2017- 6/2018	7/2018- 6/2019	7/2019- 6/2020
FFOS:	1,217	5,497	28,576	0	0	0
Total R/W:	1,267	643	850	0	0	0
Total Construction:	0	42,878	83,878	38,162	1,639	1,837
Paybacks:	0	0	0	0	0	0
Sub-Total:	1,267	43,521	84,728	38,162	1,639	1,837
Total Engineering:	3,322	7,056	10,373	3,377	123	126
Grand Total:	4,589	50,577	95,101	41,539	1,762	1,963
	_	2016	2017	2018	2019	2020
	State	7,532	9,779	5,832	177	392
	AC-State	15,100	0	0	1,584	0
	Local	548	10,051	0	0	0
Su	b-total State	23,180	19,830	5,832	1,761	392
Federal						
Sub-t	otal Federal	27,397	75,271	35,707	1	1,571
G	Frand Total	50,577	95,101	41,539	1,762	1,963

Project Count: 65

<sup>\*</sup> Subject to the approval of the Transportation Improvement Plan by the governing Metropolitan Planning Organization.

Jun-10-2015 Section 4 - 1 District Kansas City





# **MoDOT's Kansas City District**

TMA: Mid-America Regional Council

# PAYMENT PROJECTS

(Note: The following MoDOT projects are located inside the Kansas City Metropolitan Planning area boundary.)





P.O. Box 270 Jefferson City, MO 65102

STATE FISCAL YEAR PROJECT BUDGETING

Construction contingency applied to construction cost in the year the project is awarded. Three percent project growth factor compounded annually is applied to right-of-way and construction costs in program years 2, 3, 4, and 5.

No inflation is applied to the Funding From Other Sources (FFOS) or Payments

	is applied to the Fundi g includes PE costs, CE			Payments.					Prior Prog.	7/2015- 6/2016	7/2016- 6/2017	7/2017- 6/2018	7/2018- 6/2019	
County: Route: Job No.:	Cass RT C 4P3095E	Payment to Peculia let by Peculiar (W		improvements from wes	t Broadway	Street to I-	49. To be	Engineering:	0	0	0	0	0	0
Length:	<b>0.41</b> MPO:	v									U	U	U	U
	Major Projects & Em			Fed:	0 State:	<b>70</b> Loc	al: 0	Construction:	0	0	0	0	0	0
Sec Cat:	Systems Operations	Awd Date:	N/A	Anticipated Fed Cat:	o state.	Sta		FFOS:	0	0	0	0	0	0
TIP#:	•		Future Cost:	0	Estimate	e Total:	70	Payments:	0	70	0	0	0	0
County:	Jackson	Payback to Kansas	City in SFY 20	19 for the replacement	of Wyandot	te and Cent	ral	Engineering:	3	0	0	0	0	0
Route: Job No.:	IS 670 4P2316	bridges. Project in	volves bridges A	A1121 and BH002.				R/W:	0	0	0	0	0	0
Length:	<b>0.08</b> MPO:	$\mathbf{Y}$						Construction:	0	0	0	0	0	0
Fund Cat:					0 State:			FFOS:	0	0	0	0	0	
Sec Cat:	Rehab And Reconst	Awd Date:	N/A	Anticipated Fed Cat:		Sta		_		0	0	0	7,500	-
TIP #:	690407		Future Cost:	0	Estimate		7,503		U	0	U	0	7,500	
County: Route:	Various Various	Motorist Assist operansferred to the		ff in the urban Kansas ( ons budget.	City District	. These fund	ds will be	Engineering:	0	0	0	0	0	0
Job No.:	4I3010							R/W:	0	0	0	0	0	0
Length:	<b>0.00</b> MPO:							Construction:	0	0	0	0	0	0
Fund Cat:	0	0 0	27/4	Fed: <b>1,3</b> 0	State:	327 Loc		FFOS:	0	0	0	0	0	0
Sec Cat: TIP #:	Systems Operations 990228	Awd Date:	N/A Future Cost:	Anticipated Fed Cat:	Estimate	S.T.P	'. 1,635	Payments:	ا	0	1,635	0	0	0
County:	Various	On call work gone		various locations in the				,	ا م					
Route:	Various	On-can work zone	emorcement at	various locations in the	ui ban Kan	sas City Dis	u ict.	Engineering:	0	0	0	0	0	0
Job No.:	4I3043							R/W:	0	0	0	0	0	0
Length:	<b>0.00</b> MPO:	Y		F- 1. 14	C+-+	16 1	-1. <b>0</b>	Construction:	0	0	0	0	0	0
Fund Cat: Sec Cat:	Safety Urban Safety	Awd Date:	N/A	Fed: 14 Anticipated Fed Cat:	State:	16 Loc Safety		FFOS:	0	0	0	0	0	0
TIP #:	990230	Tiwa Bute.	Future Cost:	0	Estimate	•	162	Payments:	0	162	0	0	0	0
County:	Various	On-call work zone	enforcement at	various locations in the	urban Kan	sas City Dis	trict.	Engineering:	0	0	0	0	0	0
Route: Job No.:	Various 4I3044							R/W:	0	0	0	0	0	0
Length:	<b>0.00</b> MPO:	<b>Y</b>						Construction:	0	0	0	0	0	0
Fund Cat:	Safety			Fed: 14	State:	16 Loc		FFOS:		0	0	0	0	
Sec Cat:	Urban Safety	Awd Date:	N/A	Anticipated Fed Cat:		Safet			ľ					Û
TIP#:	990231		Future Cost:	0	Estimate	e Total:	162	Payments:	0	0	162	0	0	0

<sup>\*</sup> Subject to the approval of the Transportation Improvement Plan by the governing Metropolitan Planning Organization.

Jun-10-2015 Section 4 - 1 **District Kansas City TMA Dollars in Thousands** 





P.O. Box 270 Jefferson City, MO 65102

Construction contingency applied to construction cost in the year the project is awarded. Three percent project growth factor compounded annually is applied to right-of-way and construction costs in program years 2, 3, 4, and 5.

Construction contingency applied to construction cost in the y Three percent project growth factor compounded annually is	applied to right-of-way and constru	uction costs in program years 2	2, 3, 4, and 5.	STATE F	ISCAL Y	EAR PRO	JECT B	UDGETIN	i <b>G</b>
No inflation is applied to the Funding From Other Sources (F Engineering includes PE costs, CE costs and R/W incidentals.				Prior Prog.	7/2015- 6/2016	7/2016- 6/2017	7/2017- 6/2018		7/2019- 6/2020
County: Various On-call work zone enforce Route: Various	ement at various locations in the ur	rban Kansas City District.	Engineering:	0	0	0	0	0	0
Job No.: 4I3045			R/W:	0	0	0	0	0	0
Length: 0.00 MPO: Y			Construction:	0	0	0	0	0	0
Fund Cat: Safety	Fed: 146	State: 16 Local: 0	FFOS:	0	0	0	0	0	0
Sec Cat: Urban Safety Awd Date: TIP #: 990232 Fut	N/A Anticipated Fed Cat: ure Cost: 0	Safety Estimate Total: 162	Payments:	0	0	0	162	0	0
	s and staff in the urban Kansas Cit		<u> </u>	0	0	0	0	0	
Route: Various transferred to the distric		J =	Engineering.		-	0	0	0	0
Job No.: 4Q2350 Length: 0.00 MPO: Y			R/W:		0	Ü	U	Ů	0
Fund Cat: Major Projects & Emerging Needs	Fed: <b>1,308</b>	State: 327 Local: 0	Construction:	0	0	0	0	0	0
Sec Cat: Systems Operations Awd Date:	N/A Anticipated Fed Cat:	S.T.P.	FFOS:	0	0	0	0	0	0
TIP #: 990234 Fut	ure Cost: 0	Estimate Total: 1,635	Payments:	0	1,635	0	0	0	0
•	and equipment for the KC Scout Int	2	Engineering:	0	0	0	0	0	0
ž i	ation Management Center (TMC) by soperations budget. \$1.705 million f	8 .	R/W:	0	0	0	0	0	0
Length: 0.00 MPO: Y			Construction:	0	0	0	0	0	0
Fund Cat: Major Projects & Emerging Needs	Fed: <b>2,400</b>	State: 0 Local: 1,705		0	1,705	0	0	0	
Sec Cat: Systems Operations Awd Date:	N/A Anticipated Fed Cat:	S.T.P.			*	0	0	0	0
	are Cost: 0	Estimate Total: 4,105	Payments:	۷	4,105			<u> </u>	
	and equipment for the KC Scout Intation Management Center (TMC) by		Engineering:	0	0	0	0	0	0
	operations budget. \$1.705 million f	from KDOT.	R/W:	0	0	0	0	0	0
Length: 0.00 MPO: Y	F 1 2 400	G	Construction:	0	0	0	0	0	0
Fund Cat: Major Projects & Emerging Needs Sec Cat: Systems Operations Awd Date:	Fed: <b>2,400 N/A</b> Anticipated Fed Cat:	State: 0 Local: 1,705 S.T.P.	FFOS:	0	0	1,705	0	0	0
• •	ure Cost: 0	Estimate Total: 4,105	Payments:	0	0	4,105	0	0	0
	and equipment for the KC Scout Int		Engineering:	0	0	0	0	0	0
	ation Management Center (TMC) by soperations budget. \$1.705 million f		R/W:	0	0	0	0	0	0
Length: 0.00 MPO: Y	•		Construction:		0	0	0	0	0
Fund Cat: Major Projects & Emerging Needs	Fed: <b>2,400</b>	State: 0 Local: 1,705		0	0	0		0	
Sec Cat: Systems Operations Awd Date:	N/A Anticipated Fed Cat:	S.T.P.		Ĭ		-	1,705	_	0
TIP #: 990235 Fut	are Cost: 0	Estimate Total: 4,105	Payments:	0	0	0	4,105	0	0

<sup>\*</sup> Subject to the approval of the Transportation Improvement Plan by the governing Metropolitan Planning Organization.

Jun-10-2015 Section 4 - 2 **District Kansas City TMA Dollars in Thousands** 





P.O. Box 270 Jefferson City, MO 65102

Construction contingency applied to construction cost in the year the project is awarded. Three percent project growth factor compounded annually is applied to right-of-way and construction costs in program years 2, 3, 4, and 5. STATE FISCAL YEAR PROJECT BUDGETING No inflation is applied to the Funding From Other Sources (FFOS) or Payments. 7/2015- 7/2016- 7/2017- 7/2018- 7/2019-Engineering includes PE costs, CE costs and R/W incidentals. 6/2016 6/2017 6/2019 6/2020 Prior Prog. 6/2018 Motorist Assist operations and staff in the urban Kansas City District. These funds will be County: Various Engineering: 0 0 0 Various transferred to the district operations budget. Route: Job No.: 4Q3041 R/W: Length: 0.00 MPO: Y Construction: 0 0 0 0 Fund Cat: Major Projects & Emerging Needs Fed: 1.308 State: 327 Local: FFOS: 0 0 0 0 **Systems Operations** Awd Date: N/A Anticipated Fed Cat: S.T.P. 990236 Payments: 0 1,635 0 TIP#: Future Cost: Estimate Total 1,635 Various Payback beginning in SFY 2008 for Safe and Sound bridges for urban Kansas City County: Engineering: 0 0 0 0 Various Route: Job No.: 5B0800S R/W: 61 Length: 0.00 MPO: Y Construction: 0 0 0 0 Fund Cat: Taking Care Of System Fed: State: 18,795 Local Rehab And Reconst Awd Date: N/A Anticipated Fed Cat: FFOS: 61 25,001 -TIP#: 990107 Future Cost: Estimate Total: 3,759 Payments: 18,983 3,759 3,759 3,759 3,759 50,000

TMA

<sup>\*</sup> Subject to the approval of the Transportation Improvement Plan by the governing Metropolitan Planning Organization.

Jun-10-2015 Section 4 - 3 District Kansas City





P.O. Box 270 Jefferson City, MO 65102

Construction contingency applied to construction cost in the year the project is awarded. Three percent project growth factor compounded annually is applied to right-of-way and construction costs in program years 2, 3, 4, and 5.

No inflation is applied to the Funding From Other Sources (FFOS) or Payments. Engineering includes PE costs, CE costs and R/W incidentals.

	STA	TE FISCA	L YEAR PI	ROJECT B	UDGETING	G
	Prior	7/2015-	7/2016-	7/2017-	7/2018-	7/2019-
	Prog.	6/2016	6/2017	6/2018	6/2019	6/2020
FFOS:	61	1,705	1,705	1,705	0	0
Total R/W:	61	0	0	0	0	0
Total Construction:	0	0	0	0	0	0
Paybacks:	18,983	9,731	9,661	9,661	11,259	3,759
Sub-Total:	19,044	9,731	9,661	9,661	11,259	3,759
Total Engineering:	3	0	0	0	0	0
Grand Total:	19,047	9,731	9,661	9,661	11,259	3,759
	_	2016	2017	2018	2019	2020
	State	4,172	4,102	4,102	11,259	3,759
	AC-State	0	0	0	0	0
	Local	1,705	1,705	1,705	0	0
Sui	b-total State	5,877	5,807	5,807	11,259	3,759
Federal						
Sub-t	otal Federal	3,854	3,854	3,854	0	0
G	rand Total	9,731	9,661	9,661	11,259	3,759

Project Count: 12

<sup>\*</sup> Subject to the approval of the Transportation Improvement Plan by the governing Metropolitan Planning Organization.

Jun-10-2015 Section 4 - 1 District Kansas City





P.O. Box 270 Jefferson City, MO 65102

STATE FISCAL YEAR PROJECT BUDGETING

Construction contingency applied to construction cost in the year the project is awarded. Three percent project growth factor compounded annually is applied to right-of-way and construction costs in program years 2, 3, 4, and 5.

No inflation is applied to the Funding From Other Sources (FFOS) or Payments.

Engineering includes PE costs, CE costs and R/W incidentals.

Kansas City TMA Total

	Prior	7/2015-	7/2016-	7/2017-	7/2018-	7/2019-
	Prog.	6/2016	6/2017	6/2018	6/2019	6/2020
FFOS:	1,278	7,202	30,281	1,705	0	0
Total R/W:	1,328	643	850	0	0	0
Total Construction:	0	42,878	83,878	38,162	1,639	1,837
Paybacks:	18,983	9,731	9,661	9,661	11,259	3,759
Sub-Total:	20,311	53,252	94,389	47,823	12,898	5,596
Total Engineering:	3,325	7,056	10,373	3,377	123	126
Grand Total:	23,636	60,308	104,762	51,200	13,021	5,722
	_	2016	2017	2018	2019	2020
	State	11,704	13,881	9,934	11,436	4,151
	AC-State	15,100	0	0	1,584	0
	Local	2,253	11,756	1,705	0	0
Su	b-total State	29,057	25,637	11,639	13,020	4,151
Federal						
Sub-t	total Federal	31,251	79,125	39,561	1	1,571
(	Frand Total	60,308	104,762	51,200	13,021	5,722

Project Count: 77

<sup>\*</sup> Subject to the approval of the Transportation Improvement Plan by the governing Metropolitan Planning Organization.

Jun-10-2015 Section 4 - 1 District Kansas City





**MoDOT's Central District** 



P.O. Box 270 Jefferson City, MO 65102

STATE FISCAL YEAR PROJECT BUDGETING

Construction contingency applied to construction cost in the year the project is awarded. Three percent project growth factor compounded annually is applied to right-of-way and construction costs in program years 2, 3, 4, and 5.

	is applied to the Fundi includes PE costs, CE			yments.			•	, - , ,	Prior Prog.	7/2015- 6/2016	7/2016- 6/2017	7/2017- 6/2018	7/2018- 6/2019	7/2019- 6/2020
County:	Boone			WW to Rte. 763. Project	includes por	tions of Rt	es.	Engineering:	22	409	0/2017	0/2010	0/2017	0/2020
Route: Job No.:	US 63 5P3010B	AC, WW, 63 Con	nector, PP and 763	3.	_			R/W:		0	0	0	0	
Length:	<b>10.27</b> MPO:	Y								v		Ů	0	
_	Taking Care Of Syste			AC-State: <b>4,668</b>	State: 1,16	66 Local:	0	Construction:		5,425	0	0	0	
Sec Cat:	Thin Lift Overlay	Awd Date:	Winter 16	Anticipated Fed Ca	t:	NHPP		FFOS:	0	0	0	0	0	0
TIP#:	2015-1		Future Cost:	0	Estimate To	otal:	5,856	Payments:	0	0	0	0	0	0
County:	Boone			reek. \$131,000 Boone Cou				Engineering:	28	146	0	0	0	0
Route: Job No.:	OR 63 5S3089	G0739.	ne County off-syste	tem bridge (BRO) funds.	Project invol	ives briage		R/W:	0	10	0	0	0	0
Length:	<b>0.05</b> MPO:	Y						Construction:	0	654	0	0	0	0
Fund Cat:	Taking Care Of Syste	m		Fed: <b>647</b>	State: 16	63 Local:		FFOS:	0	654	0	0	0	
Sec Cat:	Rehab And Reconst	Awd Date:	Winter 16	Anticipated Fed Ca		NHPP			ا	0				0
TIP #:	2015-2		Future Cost:	0	Estimate To		838	Payments:	V	U	0	0	0	
County: Route:	Boone OR 63	Bridge improvem	ents over Bonne Fo	emme Creek. Project inv	olves bridge	G0740.		Engineering:	31	146	0	0	0	0
Job No.:	5S3090							R/W:	0	10	0	0	0	0
Length:	<b>0.06</b> MPO:							Construction:	0	661	0	0	0	0
Fund Cat:	,			Fed: <b>654</b>		63 Local:		FFOS:	0	0	0	0	0	
Sec Cat: TIP #:	Rehab And Reconst 2015-3	Awd Date:	Winter 16 Future Cost:	Anticipated Fed Ca  0	t: Estimate To	NHPP	848	Payments:	ا	0	0	0	0	0
		D						,	ŭ					
County: Route:	Boone IS 70			ind and westbound lanes lge over Cedar Creek.	from the Lai	ke of the vi	ooas	Engineering:	103	172	0	0	0	0
Job No.:	512176							R/W:	0	0	0	0	0	0
Length:	5.72 MPO:			E. J. 2 104	S4-4 24	45 T 1.	0	Construction:	0	2,267	0	0	0	0
Fund Cat: Sec Cat:	Statewide Interstate A Rehab And Reconst	Awd Date:	Fall 15	Fed: <b>2,194</b> Anticipated Fed Cat:	State: 24	45 Local: NHPP	U	FFOS:	0	0	0	0	0	0
TIP #:	2010-22	71wd Bate.	Future Cost:	0	Estimate To		2,542	Payments:	0	0	0	0	0	0
County:	Boone	Pavement improv	ements on the east	tbound and westbound la	nes from the	Missouri l	River	Engineering:	50	20	452	0	0	
Route: Job No.:	IS 70 5I3001	to near the St. Ch	arles Road interch	ange in Columbia.				R/W:	0	0	0	0	0	0
Length:	16.00 MPO:	Y							ı "	ŭ		v	Û	U
	Statewide Interstate A			Fed: <b>6,214</b>	State: 69	90 Local:	0	Construction:	0	0	6,432	0	0	
Sec Cat:	Preventive Maint	Awd Date:	Fall 16 Anticip	pated Fed Cat: NHI	PP Federal	Oversight		FFOS:	0	0	0	0	0	0
TIP#:	2015-5		Future Cost:	0	Estimate To	otal:	6,954	Payments:	0	0	0	0	0	0

<sup>\*</sup> Subject to the approval of the Transportation Improvement Plan by the governing Metropolitan Planning Organization.

Jun-10-2015 Section 4 - 1 **District Central Dollars in Thousands** 



Fund Cat: Taking Care Of System

Sec Cat:

TIP#:

Thin Lift Overlay

#### 2016-2020 Highway and Bridge Construction Schedule

P.O. Box 270 Jefferson City, MO 65102

0

0

0

0

0

0

0

Construction contingency applied to construction cost in the year the project is awarded. Three percent project growth factor compounded annually is applied to right-of-way and construction costs in program years 2, 3, 4, and 5. STATE FISCAL YEAR PROJECT BUDGETING No inflation is applied to the Funding From Other Sources (FFOS) or Payments. 7/2015- 7/2016- 7/2017- 7/2018- 7/2019-Engineering includes PE costs, CE costs and R/W incidentals. 6/2016 Prior Prog. 6/2017 6/2018 6/2019 6/2020 County: Boone Bridge painting from 0.1 mile north of Perche Creek to 0.5 mile north of the Columbia 34 0 Engineering: RT E city limits. Project involves bridges A0557 over Perche Creek and A0558 over Rocky Fork Route: Job No.: 5S2182B Creek. R/W: Length: 0.47 MPO: Y Construction: 262 0 0 0 Fund Cat: Taking Care Of System 237 59 State: Local: FFOS: 0 0 0 0 Sec Cat: **Preventive Maint** Awd Date: Fall 15 Anticipated Fed Cat: **NHPP** Payments: 0 0 TIP#: Future Cost: Estimate Total 298 **Boone** Payment to Columbia for payement improvements from 0.1 mile east of the Rte. 63 County: 0 0 0 0 Engineering: Route: RT PP Connector to 0.2 mile west of Ballenger Lane. City to let as 32-08-13. 5P3010F Job No.: R/W: 1.02 MPO: Y Length: Construction: 366 0 0 Fund Cat: Taking Care Of System **366** Local: Fed: State: FFOS: Thin Lift Overlay Awd Date: Let by Others Anticipated Fed Cat: State Payments: TIP #: Future Cost: Estimate Total: 366 County: Callaway Bridge maintenance in the westbound lanes over the Missouri River in Jefferson City. 85 0 877 0 0 Engineering: **US 54** Route: Project involves bridge L0550. 5P2189 Job No.: R/W: 0 O 0.59 MPO: Y Length: 8,524 0 0 Construction: Fed: **7,521** State: 1,880 Local: Fund Cat: Statewide Interstate And Major Bridge 0 0 0 FFOS: 0 Sec Cat: Rehab And Reconst Awd Date: Fall 15 Anticipated Fed Cat: NHPP Federal Oversight Payments: 0 0 TIP#: 2013-24 Future Cost: Estimate Total: 9,486 County: Callaway Scour mitigation at the Missouri River in Jefferson City, Project involves bridge L0550. 30 0 Engineering: 167 0 0 **US 54** Route: 5P2189B Job No.: R/W: Length: 0.07 MPO: Y Construction: 2,000 Fund Cat: Statewide Interstate And Major Bridge Fed: 1,734 433 State: Local: FFOS: 0 0 0 0 Anticipated Fed Cat: Sec Cat: Rehab And Reconst Awd Date: Summer 15 **NHPP** 0 Payments: 0 2013-23 TIP#: Future Cost: Estimate Total: 2.19 Callaway Pavement improvements on the eastbound lanes near Kingdom City from Bus. 54 north County: 25 128 0 0 0 Engineering: Route: US 54 iunction to east of County Road 147. 5P3011 R/W: 0 Job No.: 6.20 MPO: N Length: Construction: 1,691 0

Fall 15

Future Cost:

Awd Date:

Jun-10-2015 Section 4 - 2 District Central Dollars in Thousands

Estimate Total:

State:

363

Local:

NHPP

1.844

FFOS:

Payments:

Fed: 1.456

Anticipated Fed Cat:

<sup>\*</sup> Subject to the approval of the Transportation Improvement Plan by the governing Metropolitan Planning Organization.

STATE FISCAL YEAR PROJECT BUDGETING



# 2016-2020 Highway and Bridge Construction Schedule

P.O. Box 270 Jefferson City, MO 65102

Construction contingency applied to construction cost in the year the project is awarded.

Three percent project growth factor compounded annually is applied to right-of-way and construction costs in program years 2, 3, 4, and 5.

In on the first of the funding from Other Sources (FFOS) or Payments.

	is applied to the Funding includes PE costs, CE o	0							Prior Prog.	7/2015- 6/2016	7/2016- 6/2017	7/2017- 6/2018	7/2018- 6/2019	7/2019- 6/2020
County: Route:	Callaway US 54	Road 147 to north	of Bus. 54. \$120	estbound lanes near Kingd ,400 Accelerated Innovati				Engineering:	20	184	0	0	0	(
	5P3012	\$12,000 AID credi	t for testing.					R/W:	0	0	0	0	0	(
0	6.12 MPO:			E 1 2000	g	504 Y	1 0	Construction:	0	2,438	0	0	0	
Fund Cat: Sec Cat:	Taking Care Of System Thin Lift Overlay	n Awd Date:	Fall 15	Fed: <b>2,098</b> Anticipated Fed Cat:	State:	524 Loc NHP		FFOS:	0	132	0	0	0	
TIP #:	Tilli Liit Overlay	Awd Date:	Future Cost:	O	Estimate		2,642	Payments:	0	0	0	0	0	
County:	Callaway	Pavement improv		stbound and westbound la					49	749	0	0	0	
Route:	US 54	Jefferson City to I			nes mom	neur Reces		Engineering:	49			U		
	5P3074B							R/W:	0	0	0	0	0	
Length:	24.57 MPO:			E 1 0.541	G	2.126	1 0	Construction:	0	9,928	0	0	0	
Fund Cat:	Taking Care Of System		E-U 15	Fed: <b>8,541</b>	State:	2,136 Loc NHP		FFOS:	0	0	0	0	0	
Sec Cat: TIP #:	Thin Lift Overlay 2015-05	Awd Date:	Fall 15 Future Cost:	Anticipated Fed Cat:	Estimate		10,726	Payments:	0	0	0	0	0	
	Callaway	Duidas impusyons		bound lanes over the Katy									-	
County: Route:	US 63	54. Project involve			y 1 raii, 3	mues north	of Kie.	Engineering:	0	138	0	0	0	
Job No.:	5L3075C							R/W:	0	0	0	0	0	
Length:	<b>0.10</b> MPO:							Construction:	0	1,063	0	0	0	
Fund Cat:	•			Fed: <b>960</b>	State:	<b>241</b> Loc		FFOS:	0	0	0	0	0	
Sec Cat:	Low Type Resurfacing	Awd Date:	Spring 16	Anticipated Fed Car		NHI				0	0	0	0	
TIP#:			Future Cost:	0	Estimate		1,201	Payments:	U	0		0		
County: Route:	Callaway IS 70	Pavement improve Montgomery Cou		stbound and westbound la	nes from	east of Rte.	54 to	Engineering:	0	362	0	0	0	
Job No.:	5I3001B	monigomery cou						R/W:	0	0	0	0	0	
Length:	<b>16.62</b> MPO:	N						Construction:	0	4,799	0	0	0	
Fund Cat:	Statewide Interstate A	nd Major Bridge		Fed: <b>4,645</b>	State:	<b>516</b> Loc	al: <b>0</b>	FFOS:	0	0	0	0	0	
Sec Cat:	<b>Preventive Maint</b>	Awd Date:	Fall 15	Anticipated Fed Cat:		NHP	P	rros:	U U		_			
TIP#:			Future Cost:	0	Estimate	e Total:	5,161	Payments:	0	0	0	0	0	
County: Route:	Callaway IS 70	Pavement improvement to east of R		ound and westbound lanes	from the	bridge over	Cedar	Engineering:	0	5	5	5	71	35
Job No.:	5I3137							R/W:	0	0	0	0	0	
Ü	<b>11.50</b> MPO:							Construction:	0	0	0	0	0	6,73
Fund Cat:	Taking Care Of System			AC-State: <b>6,459</b>	State:	719 Loc		FFOS:	0	0	0	0	0	
Sec Cat:	Preventive Maint	Awd Date:	2020	Anticipated Fed Cat:	<b>5</b> 2	NHPI		_	ا م	0	0	0	0	
TIP #:			Future Cost:	0	Estimate	e Total:	7,178	Payments:	ı "	U	U	U	U	

<sup>\*</sup> Subject to the approval of the Transportation Improvement Plan by the governing Metropolitan Planning Organization.

Jun-10-2015 Section 4 - 3 District Central Dollars in Thousands



P.O. Box 270 Jefferson City, MO 65102

Construction contingency applied to construction cost in the year the project is awarded. Three percent project growth factor compounded annually is applied to right-of-way and construction costs in program years 2, 3, 4, and 5.

STATE FISCAL YEAR PROJECT BUDGETING

				right-or-way and constit	action costs in p	bro8- m 1 c	-	, , , , , , , , , , , , , , , , , , , ,	DIMIL	ISCAL I	Dille I Itt	JULICI D	CDGLIL	10
	is applied to the Funding includes PE costs, CE of	0		ayments.					Duion Duog	7/2015-		7/2017-		7/2019-
	Callaway			nts from east of Rte. 54 in	n Collowov Co	unty to 0.2	mile	- · ·	Prior Prog.	6/2016	6/2017	6/2018	6/2019	6/2020
County: Route:	MO 94	east of Bluffton R	•		n Canaway Co	unty to 0.2	ше	Engineering:	29	523	0	0	0	(
Job No.:	5S3049		g					R/W:	5	0	0	0	0	(
Length:	<b>33.81</b> MPO:	Y						Construction:	0	4,702	0	0	0	,
Fund Cat:	Taking Care Of System	m		AC-State: <b>4,180</b>	State: 1,045	Local:	0	FFOS:	0	0	0	0	0	
Sec Cat:	Thin Lift Overlay	Awd Date:	Fall 15	Anticipated Fed Cat:		S.T.P.		FFOS:	ا	U	U	U	U	,
TIP#:	2013-22		Future Cost:	0	Estimate Tota	մ։ 5	,259	Payments:	0	0	0	0	0	
County:	Camden			tbound and westbound la	nes from Bus.	5 in		Engineering:	20	202	0	0	0	
Route: Job No.:	US 54 5P3010D	Camdenton to eas	t of Rte. Y.					R/W:		0	0	0	0	
Length:	7.32 MPO:	N							ľ		v		v	
Fund Cat:	Taking Care Of System			AC-State: 2,728	State: <b>681</b>	Local:	0	Construction:	0	3,207	0	0	0	
Sec Cat:	Thin Lift Overlay	Awd Date:	Winter 16	Anticipated Fed Ca		NHPP	ď	FFOS:	0	0	0	0	0	
TIP #:	Thin Ent Overlay	Awa Bate.	Future Cost:	0	Estimate Tota		,429	Payments:	0	0	0	0	0	
County:	Camden	Bridge pointing of		miles west of Richland. P			_	•						
Route:	RT A	bridge painting at	i boei Cieek, 3.5 i	illies west of Richard. F	roject involves	bridge A20	90.	Engineering:	2	5	0	0	0	
Job No.:	5S2200B							R/W:	0	0	0	0	0	
Length:	<b>0.09</b> MPO:	N						Construction:	0	50	0	0	0	
Fund Cat:	Taking Care Of System	m		Fed: <b>44</b>	State: 11	Local:	0	FFOS:	0	0	0	0	0	
Sec Cat:	<b>Preventive Maint</b>	Awd Date:	Fall 15	Anticipated Fed Cat:		NHPP					_	Ü	-	
TIP #:			Future Cost:	0	Estimate Tota	ıl:	57	Payments:	0	0	0	0	0	
County:	Cole			tbound and westbound la	nes from east o	of Truman		Engineering:	13	72	0	0	0	1
Route: Job No.:	US 50 5P3007	Boulevard to west	of Dix Road in Je	efferson City.				R/W:	0	0	0	0	0	
Length:	<b>2.47</b> MPO:	Y						Constructions		1 144	0	0	0	
Fund Cat:	Taking Care Of System	m		AC-State: 972	State: 244	Local:	0	Construction:	0	1,144		U		
Sec Cat:	Thin Lift Overlay	Awd Date:	Fall 15	Anticipated Fed Cat:		NHPP		FFOS:	0	0	0	0	0	
TIP#:	2013-03		Future Cost:	0	Estimate Tota	ıl: <b>1</b>	,229	Payments:	0	0	0	0	0	
County:	Cole	Pavement improv	ements from west	of Dix Road to east of Cl	ark Avenue in	Jefferson (	City.	Engineering:	14	101	0	0	0	
Route:	US 50	-										0	0	
Job No.:	5P3014	<b>X</b> 7						R/W:	0	0	0	0	0	
Length:	3.96 MPO:			AC C: . 14FF	C4-4-1 200	T 1		Construction:	0	1,342	0	0	0	
	8		Fall 15	AC-State: 1,155	State: <b>288</b>	Local: NHPP	U	FFOS:	0	0	0	0	0	
Sec Cat: TIP #:	Preventive Maint 2013-04	Awd Date:	Future Cost:	Anticipated Fed Cat:	Estimata Tata		457	Payments:		0	0	0	0	
11P#:	2013-04		ruture Cost:	U	Estimate Tota	u: <b>1</b>	,457	i ayıncınıs.	<u> </u>	0	U	U	U	

<sup>\*</sup> Subject to the approval of the Transportation Improvement Plan by the governing Metropolitan Planning Organization.

Jun-10-2015 Section 4 - 4 **District Central Dollars in Thousands** 



Sec Cat:

County:

Route: Job No.:

Length:

Sec Cat:

TIP#:

County:

Job No.:

Length:

Sec Cat:

TIP#:

Route:

TIP#:

Rehab And Reconst

Cooper

5L1600E

Cooper

IS 70 0I3002I

78.03

Fund Cat: Taking Care Of System

Low Type Resurfacing

**US 40** 

4.15

2013-05

MPO: N

MPO: Y

Fund Cat: Statewide Interstate And Major Bridge

**Preventive Maint** 

Awd Date:

Awd Date:

Awd Date:

#### 2016-2020 Highway and Bridge Construction Schedule

Three percent project growth factor compounded annually is applied to right-of-way and construction costs in program years 2, 3, 4, and 5.

2019 Anticipated Fed Cat:

Pavement improvements in Cooper County from Rte. 87 south intersection to I-70, and in

AC-State:

AC-State:

Anticipated Fed Cat:

Anticipated Fed Cat:

Howard County, from Rte. 5 north intersection to Missouri River Bridge at Booneville.

Job Order Contracting for pavement repair in Cooper, Boone and Callaway Counties.

Future Cost:

Winter 16

Spring 16

Future Cost:

Future Cost:

P.O. Box 270 Jefferson City, MO 65102

STATE FISCAL YEAR PROJECT BUDGETING

0

0

0

0

0

0

0

0

45

885

0

0

5

250

0

FFOS:

R/W:

FFOS:

R/W:

FFOS:

Payments:

Payments:

Engineering:

Construction:

Payments:

Engineering:

Construction:

0

0

0

0

0

0

0

0

0

0

0

0

0

0

0

0

No inflation is applied to the Funding From Other Sources (FFOS) or Payments. 7/2015- 7/2016- 7/2017- 7/2018- 7/2019-Engineering includes PE costs, CE costs and R/W incidentals. Prior Prog. 6/2016 6/2017 6/2018 6/2019 6/2020 County: Cole Pavement improvements from Stoneridge Parkway to near Rte. 50 in Jefferson City. 65 0 Engineering: **BU 50** Route: Job No.: 5S3005 R/W: Length: 2.44 MPO: Y Construction: 859 0 0 0 Fund Cat: Taking Care Of System 185 AC-State: 739 State: Local: FFOS: 0 0 0 0 Sec Cat: Thin Lift Overlay Awd Date: Fall 15 Anticipated Fed Cat: **NHPP** Payments: 0 0 TIP#: 2013-06 Future Cost: Estimate Total Cole ADA improvements from Stoneridge Parkway to near Rte. 50 in Jefferson City. County: 40 174 0 0 0 Engineering: Route: BU 50 5S3005B R/W: 169 Job No.: 2.40 MPO: Y Length: Construction: 712 0 0 Fund Cat: Taking Care Of System 844 **211** Local: AC-State: State: FFOS: 0 N- Ada Trans Anticipated Fed Cat: Awd Date: Spring 16 S.T.P. 0 0 Payments: TIP#: 2013-20 Future Cost: Estimate Total: 1.095 County: Cole Bridge improvements at Dix Road over Rte. 50 in Jefferson City. Project involves bridge 19 5 3 5 68 Engineering: CST DIX RD Route: A1187. 5P3015 Job No.: R/W: 0 0 0.06 MPO: Y Length: 1,004 0 Construction: Fund Cat: Taking Care Of System 218 Local: Fed: 867 State:

Federal Oversight

186

Local:

**NHPP** 

26 Local:

NHPP

255

1.104

Estimate Total:

Estimate Total:

State:

State:

**NHPP** 

744

229

Jun-10-2015 Section 4 - 5 District Central Dollars in Thousands

Estimate Total

 $<sup>{\</sup>bf *Subject\ to\ the\ approval\ of\ the\ Transportation\ Improvement\ Plan\ by\ the\ governing\ Metropolitan\ Planning\ Organization.}$ 

STATE FISCAL YEAR PROJECT BUDGETING



# 2016-2020 Highway and Bridge Construction Schedule

P.O. Box 270 Jefferson City, MO 65102

Construction contingency applied to construction cost in the year the project is awarded. Three percent project growth factor compounded annually is applied to right-of-way and construction costs in program years 2, 3, 4, and 5.

	is applied to the Funding includes PE costs, CE			iyments.				, , ,	Prior Prog.	7/2015- 6/2016	7/2016- 6/2017	7/2017- 6/2018	7/2018- 6/2019	
County: Route:	Cooper IS 70	Pavement improve Boonville.	ements on the west	stbound lanes from east of	f Rte. 87 to e	east of Rte. I	3 in	Engineering:	40	63	0	0	0	
	513026							R/W:	0	0	0	0	0	
0	2.88 MPO:			A.C. C	G	00 7 1		Construction:	0	834	0	0	0	
Fund Cat: Sec Cat:	Statewide Interstate A Preventive Maint	And Major Bridge Awd Date:	Winter 16	AC-State: 807 Anticipated Fed Cat		90 Local: NHPP	U	FFOS:	0	0	0	0	0	
TIP #:	r revenuve wrami	Awd Date.	Future Cost:	0	Estimate To		937	Payments:	0	0	0	0	0	
County:	Cooper	Bridge improveme		und and westbound lanes						317	0	0	0	
Route:	IS 70	Project involves b		and and westpound lanes	over the La	imme idiver	'	Engineering:	l "			U		
	5I3132							R/W:	0	0	0	0	0	
Length:	<b>0.20</b> MPO:			A.C. St	C O	<b>55</b> T 1	0	Construction:	0	2,452	0	0	0	
Fund Cat:	Taking Care Of System		Spring 16	AC-State: 2,492		77 Local: NHPP	U	FFOS:	0	0	0	0	0	
Sec Cat: TIP #:	Rehab And Reconst	Awd Date:	Spring 16 Future Cost:	Anticipated Fed Cat  0	: Estimate To		2,769	Payments:	0	0	0	0	0	
County:	Cooper	Bridge impreveme		anch, 0.4 mile north of R				·		105				
Route:	RT A	involves bridge G		anch, 0.4 mile north of K	ic. DD, iii Ot	tter ville. I T	уссі	Engineering:	61	125	0	0	0	
	5S2201							R/W:	1	0	0	0	0	
Length:	<b>0.10</b> MPO:							Construction:	0	569	0	0	0	
Fund Cat:	Taking Care Of System		D 1145	Fed: 555	State: 1.	39 Local:	0	FFOS:	0	0	0	0	0	
Sec Cat: TIP #:	Rehab And Reconst	Awd Date:	Fall 15 Future Cost:	Anticipated Fed Cat:	Estimate To	NHPP	756	Payments:	0	0	0	0	0	
	G	D 11. 1						·		-				
County: Route:	Cooper RT AA	A2488.	ents over Smiley C	Creek 4 miles north of Tip	non. Project	t involves br	age	Engineering:	52	159	0	0	0	
Job No.:	582224							R/W:	1	0	0	0	0	
Length:	<b>0.05</b> MPO:							Construction:	0	704	0	0	0	
Fund Cat:	Taking Care Of System			Fed: <b>690</b>	State: 1'	73 Local:	0	FFOS:	0	0	0	0	0	
Sec Cat:	Rehab And Reconst	Awd Date:	Fall 15	Anticipated Fed Cat:		NHPP			ا م	0	0	0	0	
TIP#:			Future Cost:	0	Estimate To		916	Payments:	U	U	0		0	
County: Route:	Cooper Various	ADA improvemen Statewide Transpo		nary routes in Howard ar ment funds.	nd Cooper C	Counties. \$18	88,000	Engineering:	8	25	0	0	0	
Job No.:	5S3008C 0.00 MPO:	N						R/W:	"	50	0	0	0	
Length: Fund Cat:	Taking Care Of System			Fed: <b>200</b>	State:	50 Local:	Λ	Construction:	0	175	0	0	0	
Sec Cat:	N- Ada Trans	Mwd Date:	Spring 16	Anticipated Fed Cat		S.T.P.	U	FFOS:	40	140	0	0	0	
TIP #:		11ma Date.	Future Cost:	0	Estimate To		258	Payments:	0	0	0	0	0	

<sup>\*</sup> Subject to the approval of the Transportation Improvement Plan by the governing Metropolitan Planning Organization.

Jun-10-2015 Section 4 - 6 **District Central Dollars in Thousands** 



TIP#:

#### 2016-2020 Highway and Bridge Construction Schedule

P.O. Box 270 Jefferson City, MO 65102

0

0

Construction contingency applied to construction cost in the year the project is awarded. Three percent project growth factor compounded annually is applied to right-of-way and construction costs in program years 2, 3, 4, and 5.

STATE FISCAL YEAR PROJECT BUDGETING No inflation is applied to the Funding From Other Sources (FFOS) or Payments. 7/2015- 7/2016- 7/2017- 7/2018- 7/2019-Engineering includes PE costs, CE costs and R/W incidentals. Prior Prog. 6/2016 6/2017 6/2018 6/2019 6/2020 County: Cooper Bridge improvements over Heaths Creek, 1.9 miles south of I-70. Project involves bridge 22 60 0 Engineering: RTZRoute: Job No.: 583052 R/W: Length: 0.08 MPO: N Construction: 461 0 0 0 Fund Cat: Taking Care Of System 104 417 State: Fed: Local: FFOS: 0 0 0 0 Sec Cat: Rehab And Reconst Awd Date: Winter 16 Anticipated Fed Cat: **NHPP** Payments: 0 0 TIP#: Future Cost: Estimate Total Cooper Bridge painting over Heaths Creek, 1.9 miles south of I-70. Project involves bridge N0047. County: 2 13 0 0 Engineering: Route: RT Z 5S3052B R/W: 0 0 Job No.: 0.04 MPO: N Length: Construction: 0 126 0 Fund Cat: Taking Care Of System 113 State: 28 Local: Fed: FFOS: 0 **Preventive Maint** Awd Date: 2017 Anticipated Fed Cat: NHPP 0 Payments: TIP #: Future Cost: Estimate Total: 141 Crawford Pavement improvements on the eastbound lane from 3.5 miles east of the County: 0 150 0 0 Engineering: IS 44 Route: Phelps/Crawford County line to 0.5 mile west of Rte. H. Job No.: 5L1600B R/W: 0 0 9.17 MPO: N Length: 584 0 0 0 Construction: Fund Cat: Taking Care Of System Fed: 74 Local: 660 State: 0 0 FFOS: 0 0 NHPP Sec Cat: Low Type Resurfacing Awd Date: Fall 15 Anticipated Fed Cat: 0 0 734 Payments: TIP#: Estimate Total: Future Cost: County: Crawford Pavement improvements on eastbound lanes from east of Rte. C in Bourbon to Franklin 20 **79** 0 Engineering: 0 0 **IS 44** County line in Sullivan. Route: 912229 Job No.: R/W: 5.15 MPO: N Length: Construction: 1.258 Fund Cat: Statewide Interstate And Major Bridge AC-State: 1,203 State: 134 Local: 0 0 0 0 FFOS: Anticipated Fed Cat: Sec Cat: **Preventive Maint** Awd Date: Fall 15 **NHPP** Payments: 0 0 0 TIP#: Future Cost: Estimate Total: 1.357 Crawford Pavement improvements from 0.2 mile east of Rte. 19 south junction at Steelville to Rte. County: 28 279 0 0 Engineering: Route: MO8 AA in Washington County. 0 5P3133 R/W: 0 Job No.: 25.62 MPO: N Length: Construction: 3,583 0 Fund Cat: Taking Care Of System Fed: **3.111** State: 779 Local: FFOS: 0 0 0 Anticipated Fed Cat: Sec Cat: Thin Lift Overlay Awd Date: Fall 16 NHPP

Future Cost:

Jun-10-2015 Section 4 - 7 **District Central Dollars in Thousands** 

Estimate Total:

Payments:

3.890

<sup>\*</sup> Subject to the approval of the Transportation Improvement Plan by the governing Metropolitan Planning Organization.



P.O. Box 270 Jefferson City, MO 65102

Construction contingency applied to construction cost in the year the project is awarded. Three percent project growth factor compounded annually is applied to right-of-way and construction costs in program years 2, 3, 4, and 5. STATE FISCAL YEAR PROJECT BUDGETING No inflation is applied to the Funding From Other Sources (FFOS) or Payments. 7/2015- 7/2016- 7/2017- 7/2018- 7/2019-Engineering includes PE costs, CE costs and R/W incidentals. 6/2016 Prior Prog. 6/2017 6/2018 6/2019 6/2020 County: Crawford Pavement improvements from 1 mile east of the Meramec River to 0.2 mile east of Rte. 19 39 Engineering: MO8 south junction at Steelville. Includes pavement improvements on Rte. 19 at Steelville from Route: Job No.: 5P3135 Rte. 8 to near Mill Springs Drive. R/W: Length: 9.93 MPO: N Construction: 684 0 0 Fund Cat: Taking Care Of System 584 145 Local: Fed: State: FFOS: 0 0 0 0 Sec Cat: Thin Lift Overlay Awd Date: Fall 16 Anticipated Fed Cat: **NHPP** Payments: 0 0 TIP#: Future Cost: Estimate Total 729 Dent ADA improvements in Salem from north of 11th Street to south of 10th Street. \$76,000 County: 22 0 0 0 Engineering: Route: MO 19 Statewide Transportation Enhancement funds. 5S3008B R/W: 20 Job No.: 0.08 MPO: N Length: Construction: 75 0 0 Fund Cat: Major Projects & Emerging Needs 24 Local: Fed: State: FFOS: 76 Sec Cat: Regional Awd Date: Fall 15 Anticipated Fed Cat: S.T.P. 0 0 Payments: TIP #: Future Cost: Estimate Total: Gasconade Pavement and signal improvements from Rte. 28 (Lincoln Avenue) in Owensville to Rte. County: 0 63 0 0 Engineering: MO 19 CC in Crawford County, Includes improvements on Rte. 28 from near First Street to near Route: Job No.: 5L1600D Krausetown Road in Owensville. R/W: 10.78 Length: MPO: N 0 1,019 0 Construction: Fund Cat: Taking Care Of System AC-State: 865 State: 217 Local: 0 0 0 FFOS: 0 Sec Cat: Low Type Resurfacing Awd Date: Anticipated Fed Cat: S.T.P. Winter 16 Payments: 0 0 TIP#: Estimate Total: 1.082 Future Cost: County: Gasconade Bridge improvements over Crider Creek, 1.6 miles south of Rte. Y. Project involves 17 0 Engineering: 200 0 0 RT A bridge X0984. Route: 5S3048 Job No.: R/W: 2 Length: 0.09 MPO: N Construction: 694 Fund Cat: Taking Care Of System Fed: 717 State: 179 Local: FFOS: 0 0 0 0 Sec Cat: Rehab And Reconst Awd Date: Fall 15 Anticipated Fed Cat: **NHPP** Payments: 0 0 TIP#: Future Cost: Estimate Total: Gasconade Bridge improvements over Third Creek, 6.8 miles south of Rte. 50. Project involves bridge County: 15 10 47 0 0 Engineering: Route: RT P R0407. 5S3047 R/W: 0 0 Job No.: 0.06 MPO: N Length: Construction: 391 0 Fund Cat: Taking Care Of System Fed: 358 State: 90 Local: FFOS: 0 0 0 Sec Cat: Rehab And Reconst Awd Date: Summer 16 Anticipated Fed Cat: NHPP 0 0 0 Payments: TIP#: Future Cost: Estimate Total 463

Jun-10-2015 Section 4 - 8 District Central Dollars in Thousands

<sup>\*</sup> Subject to the approval of the Transportation Improvement Plan by the governing Metropolitan Planning Organization.



TIP #:

### 2016-2020 Highway and Bridge Construction Schedule

P.O. Box 270 Jefferson City, MO 65102

0

Payments:

0

0

0

Construction contingency applied to construction cost in the year the project is awarded. Three percent project growth factor compounded annually is applied to right-of-way and construction costs in program years 2, 3, 4, and 5. STATE FISCAL YEAR PROJECT BUDGETING No inflation is applied to the Funding From Other Sources (FFOS) or Payments. 7/2015- 7/2016- 7/2017- 7/2018- 7/2019-Engineering includes PE costs, CE costs and R/W incidentals. 6/2016 Prior Prog. 6/2017 6/2018 6/2019 6/2020 County: Howard Bridge painting over Moniteau Creek 0.1 mile north of Rte. CC near Fayette. Project 11 0 Engineering: RT A involves bridge X0469. Route: Job No.: 2S2206B R/W: Length: 0.11 MPO: N Construction: 72 0 0 0 Fund Cat: Taking Care Of System 67 State: 16 Local: Fed: FFOS: 0 0 0 0 Sec Cat: Preventive Maint Awd Date: Fall 15 Anticipated Fed Cat: **NHPP** Payments: 0 0 TIP#: Future Cost: Estimate Total Laclede Job Order Contracting for asphalt pavement repair in Laclede, Pulaski, Phelps and County: 27 0 0 0 Engineering: Route: IS 44 Crawford Counties. 0I3002Q R/W: 0 Job No.: 111.12 MPO: N Length: Construction: 350 0 0 Fund Cat: Statewide Interstate And Major Bridge AC-State: 339 38 Local: State: FFOS: 0 Sec Cat: Preventive Maint Awd Date: Spring 16 Anticipated Fed Cat: NHPP 0 Payments: TIP #: Future Cost: Estimate Total: 377 County: Laclede Job Order Contracting for concrete pavement repair in Laclede, Pulaski, Phelps and 0 16 0 0 Engineering: IS 44 Route: Crawford Counties. Job No.: 0I3002R R/W: 0 0 112.01 MPO: N Length: 150 0 0 Construction: Fund Cat: Statewide Interstate And Major Bridge 150 AC-State: State: 16 Local: 0 0 0 FFOS: 0 **NHPP** Sec Cat: Preventive Maint Awd Date: Anticipated Fed Cat: Spring 16 Payments: 0 0 TIP#: Future Cost: Estimate Total: 166 Pavement improvements in the eastbound and westbound lanes from 0.6 mile west of Rte. County: Laclede 0 Engineering: 56 0 0 IS 44 F to 0.6 mile west of Rte. 133. Route: 513004 Job No.: R/W: Length: 10.54 MPO: N Construction: 693 Fund Cat: Statewide Interstate And Major Bridge 75 Fed: 674 State: Local: FFOS: 0 0 0 0 Sec Cat: Preventive Maint Awd Date: Fall 15 Anticipated Fed Cat: **NHPP** Payments: 0 0 TIP#: Future Cost: Estimate Total: Payment to the City of Lebanon for ADA improvements from Rte. 64 to 6th Street. Laclede County: 181 0 0 0 0 Engineering: Includes ADA improvements on Rte. 64 from Bennett Street to Rte. 5. \$256,000 Statewide MO<sub>5</sub> Route: Transportation Enhancement funds. City to let as STP-3800(805). R/W: 404 0 Job No.: 5P3069 Construction: 97 0.20 Length: MPO: N 19 Local: Fund Cat: Taking Care Of System 78 State: FFOS: 78 0 0 178 0 Sec Cat: N- Ada Trans Awd Date: Let by Others Anticipated Fed Cat: S.T.P.

Future Cost:

Jun-10-2015 Section 4 - 9 District Central Dollars in Thousands

Estimate Total:

<sup>\*</sup> Subject to the approval of the Transportation Improvement Plan by the governing Metropolitan Planning Organization.





P.O. Box 270 Jefferson City, MO 65102

Construction contingency applied to construction cost in the year the project is awarded. Three percent project growth factor compounded annually is applied to right-of-way and construction costs in program years 2, 3, 4, and 5.

STATE FISCAL YEAR PROJECT BUDGETING

No inflation is applied to the Funding From Other Sources (FFOS) or Payments.  Engineering includes PE costs, CE costs and R/W incidentals.  County: Laclede Payment to the City of Lebanon for ADA improvements from 6th Street to Vance Road. Route: MO 5 \$518,000 Statewide Transportation Enhancement funds and \$7,000 District Enhancement Job No. 5P3069B funds. City to let as STP-3800(806).  Length: 0.00 MPO: N Fund Cat: Taking Care Of System AC-State: 420 State: 105 Local: 0 Sec Cat: N-Ada Trans Awd Date: Let by Others Anticipated Fed Cat: S.T.P. TIP #: Future Cost: 0 Estimate Total: 525 Payments: 0 0 0 0  Length: 0.00 MPO: N R/W: 0 0 0 0  Construction: 0 525 0  FFOS: 0 525 0  TO 5	7/2017- 7/2018- 6/2018 6/2019  0 0  0 0  0 0  0 0  0 0  0 0  0 0	019 6/20 0 0 0 0 0 0 0 0 0 0 0 0 0 0 0 0 0 0 0
Route   MO 5   \$518,000 Statewide Transportation Enhancement funds and \$7,000 District Enhancement   R/W: 0 0 0 0	0 0 0 0 0 0 0 0 0 0 0 0 0 0 0 0 0 0 0	0 0 0 0 0 0 0 0
Length:   0.00   MPO: N	0 0 0 0 0 0 0 0 0 0 0 0 0 0 0 0	0 0 0 0 0 0 0 0 0 0 0 0
Fund Cat   Taking Care Of System   AC-State:   420   State:   105   Local:   0   FFOS:   0   525   0	0 0 0 0 0 0 0 0 0 0 0 0 0 0	0 0 0 0 0 0
Sec Cat:   N- Ada Trans	0 0 0 0 0 0 0 0 0 0 0 0 0 0 0 0	0 0 0 0 0 0 0 0 0 0
Sec Cat: N-Ada Trans	0 0 0 0 0 0 0 0 0 0 0 0 0 0 0 0	0 0 0 0 0 0 0 0 0 0
County:   Maries   Pavement improvements from Rte. 63 in Maries County to 0.2 mile west of Rte. 50 in MO 28   Gasconade County.	0 0 0 0 0 0 0 0 0 0 0	0 0 0 0 0 0 0
Route	0 0 0 0 0 0 0 0 0 0	0 0 0 0 0 0 0
Dig No.:   SL1600C	0 0 0 0 0 0 0 0 0 0	0 0 0 0 0
Fund Cat: Taking Care Of System  Sec Cat: Low Type Resurfacing Awd Date: Winter 16 Anticipated Fed Cat: S.T.P.  TIP #:  Future Cost: 0 Estimate Total: 689 Payments: 0 0 0  County: Miller Bridge improvements on the eastbound lanes over Little Gravois Creek. Project involves Route: US 54 bridge A1675.  Job No.: 5L3075D  Length: 0.04 MPO: N  Fund Cat: Taking Care Of System  Sec Cat: Low Type Resurfacing Awd Date: Winter 16 Anticipated Fed Cat: NHPP  TIP #:  Future Cost: 0 Estimate Total: 677 Payments: 0 0 0  Construction: 0 645 0  0 0 0  0 0 0  0 0 0  0 0 0  0 0 0  0 0 0  0 0 0  0 0 0  0 0 0  0 0 0  0 0 0  0 0 0  0 0 0  0 0 0  0 0 0  0 0 0 0  0 0 0 0  0 0 0 0  0 0 0 0  0 0 0 0  0 0 0 0  0 0 0 0  0 0 0 0 0  0 0 0 0  0 0 0 0 0  0 0 0 0 0  0 0 0 0 0  0 0 0 0 0  0 0 0 0 0  0 0 0 0 0  0 0 0 0 0  0 0 0 0 0  0 0 0 0 0  0 0 0 0 0  0 0 0 0 0  0 0 0 0 0  0 0 0 0 0  0 0 0 0 0  0 0 0 0 0 0  0 0 0 0 0 0  0 0 0 0 0 0  0 0 0 0 0 0  0 0 0 0 0 0  0 0 0 0 0 0 0  0 0 0 0 0 0  0 0 0 0 0 0 0  0 0 0 0 0 0 0  0 0 0 0 0 0 0 0  0 0 0 0 0 0 0 0  0 0 0 0 0 0 0 0  0 0 0 0 0 0 0 0  0 0 0 0 0 0 0 0 0  0 0 0 0 0 0 0 0 0  0 0 0 0 0 0 0 0 0  0 0 0 0 0 0 0 0 0 0  0 0 0 0 0 0 0 0 0 0 0 0  0 0 0 0 0 0 0 0 0 0 0 0 0 0  0	0 0 0 0 0 0 0 0	0 0 0
Sec Cat:         Low Type Resurfacing         Awd Date:         Winter 16         Anticipated Fed Cat:         S.T.P.         FFOS:         0         0         0           TIP #:         Future Cost:         0         Estimate Total:         689         Payments:         0         0         0           County:         Miller US 54         Bridge improvements on the eastbound lanes over Little Gravois Creek. Project involves bridge A1675.         Engineering:         0         88         0           Job No.:         513075D         R/W:         0	0 0	0 0
Sec Cat: Low Type Resurfacing Awd Date: Winter 16 Anticipated Fed Cat: S.T.P.  TIP #: Future Cost: 0 Estimate Total: 689 Payments: 0 0 0 0  County: Miller Bridge improvements on the eastbound lanes over Little Gravois Creek. Project involves Route: US 54 bridge A1675.  Job No.: 5L3075D  Length: 0.04 MPO: N  Fund Cat: Taking Care Of System  Sec Cat: Low Type Resurfacing Awd Date: Winter 16 Anticipated Fed Cat: NHPP  TIP #: Future Cost: 0 Estimate Total: 677 Payments: 0 0 0 0	0 0	0 0
County: Miller Bridge improvements on the eastbound lanes over Little Gravois Creek. Project involves Route: US 54 bridge A1675.  Job No.: 5L3075D  Length: 0.04 MPO: N  Fund Cat: Taking Care Of System  Sec Cat: Low Type Resurfacing Awd Date: Winter 16 Anticipated Fed Cat: NHPP  TIP #: Future Cost: 0 Estimate Total: 677 Payments: 0 0 88 0  Engineering: 0 88 0  Construction: 0 589 0  FFOS: 0 0 0  O 0 0  O 0 0 0  O 0 0 0  O 0 0 0  O 0 0 0  O 0 0 0  O 0 0 0 0	0 0	0
Route:         US 54         bridge A1675.           Job No.:         5L3075D           Length:         0.04         MPO: N           Fund Cat:         Taking Care Of System         AC-State:         542         State:         135         Local:         0         589         0           Sec Cat:         Low Type Resurfacing         Awd Date:         Winter 16         Anticipated Fed Cat:         NHPP         FFOS:         0         0         0           TIP #:         Future Cost:         0         Estimate Total:         677         Payments:         0         0         0	0 0	0
Did No.:   SL3075D		•
Fund Cat: Taking Care Of System  Sec Cat: Low Type Resurfacing  Awd Date: Winter 16  Future Cost: 0  Estimate Total: 677  Payments: 0  O  O  O  O  O  O  O  O  O  O  O  O  O	0 0	0
Fund Cat: Taking Care Of System  Sec Cat: Low Type Resurfacing Awd Date: Winter 16 Anticipated Fed Cat: NHPP  TIP #: Future Cost: 0 Estimate Total: 677 Payments: 0 0 0		
Sec Cat: Low Type Resurfacing Awd Date: Winter 16 Anticipated Fed Cat: NHPP  TIP #: Future Cost: 0 Estimate Total: 677 Payments: 0 0 0	0 0	0
Control Mills Control	0 0	U
County: Miller Pavement improvements on the eastbound and westbound lanes from Rte. 242 to the Cole Engineering: 0 409 0	0 0	0
Route: US 54 County line.	0 0	0
Job No.: 5P3131 R/W: 0 1 0	0 0	0
Length: 22.10 MPO: N Construction: 0 6,485 0	0 0	0
Fund Cat: Taking Care Of System AC-State: 5,516 State: 1,379 Local: 0		
Sec Cat: Thin Lift Overlay Awd Date: Winter 16 Anticipated Fed Cat: NHPP FFOS: 0 0	0 0	U
TIP #: Future Cost: 0 Estimate Total: 6,895 Payments: 0 0	0 0	0
County: Miller Bridge improvements over Moreau Creek. Project involves bridge A0957. Engineering: 30 78 0	0 0	0
Route: MO 87 Job No.: 5S3003  R/W: 0 1 0	0 0	0
Length: 0.14 MPO: N Construction: 0 516 0	0 0	0
Fund Cat: Taking Care Of System Fed: 477 State: 118 Local: 0		
Sec Cat: Rehab And Reconst Awd Date: Fall 15 Anticipated Fed Cat: NHPP FFOS: 0 0	0 0	0
TIP #: Future Cost: 0 Estimate Total: 625 Payments: 0 0		

<sup>\*</sup> Subject to the approval of the Transportation Improvement Plan by the governing Metropolitan Planning Organization.

Jun-10-2015 Section 4 - 10 **District Central Dollars in Thousands** 



# 2016-2020 Highway and Bridge Construction Schedule

P.O. Box 270 Jefferson City, MO 65102

Construction contingency applied to construction cost in the year the project is awarded.

Three percent project growth factor compounded annually is applied to right-of-way and construction costs in program years 2, 3, 4, and 5.

	n is applied to the Funding From Other Sources (FFOS) or Payments. g includes PE costs, CE costs and R/W incidentals.						Prior Prog.	7/2015- 6/2016	7/2016- 6/2017	7/2017- 6/2018	7/2018- 6/2019	7/2019- 6/2020
County: Route:	Moniteau Bridge improvements over Splice Creek, 2.5 miles not bridge R0568.	rth of Rte	e. 87. Projec	t involves		Engineering:	7	55	0	0	0	
Job No.:	5S3050 0.03 MPO: N					R/W:	0	0	0	0	U	
Length: Fund Cat:		385	State: 90	6 Local:	0	Construction:	0	426	0	0	0	
Sec Cat:	Rehab And Reconst Awd Date: Winter 16 Anticipated			NHPP	U	FFOS:	0	0	0	0	0	
TIP #:	Future Cost: 0		Estimate Tot		488	Payments:	0	0	0	0	0	
County:	Morgan ADA improvements in Morgan, Moniteau and Miller	Counties	s. \$277,000 S	Statewide		Engineering:	8	51	0	0	0	
Route: Job No.:	MO 52 Transportation Enhancement funds. 5S3008D					R/W:	ا ا	50	0	0	0	
Length:	0.56 MPO: N						ľ		v	0	0	
Fund Cat:		310	State: 7'	7 Local:	0	Construction:	0	286	0	0	0	
Sec Cat:	N- Ada Trans Awd Date: Winter 16 Anticipated			S.T.P.		FFOS:	40	229	0	0	0	
TIP#:	Future Cost: 0		Estimate Tot		395	Payments:	0	0	0	0	0	
County:	Morgan Bridge improvements over Indian Creek, 1 mile south	h of Barn	ett. Project i	involves br	idge	Engineering:	8	52	0	0	0	
Route: Job No.:	RT AA Y0529. 583030					R/W:		17	0	0	0	
Length:	0.10 MPO: N								-	0	0	
Fund Cat:		331	State: 82	2 Local:	0	Construction:	Ů	344	0		0	
Sec Cat:	Rehab And Reconst Awd Date: Spring 16 Anticipated	Fed Cat:		NHPP		FFOS:	0	0	0	0	0	
TIP#:	Future Cost: 0	J	Estimate Tot	tal:	421	Payments:	0	0	0	0	0	
County:	Morgan Bridge improvements over Haw Creek, 0.4 mile east of	of the Pet	ttis/Morgan	County lin	е.	Engineering:	64	56	0	0	0	
Route: Job No.:	RT M Project involves bridge A1865. 5S0861					R/W:	0	1	0	0	0	
Length:	<b>0.10</b> MPO: N					Construction:	ا	376	0	0	0	
Fund Cat:	Taking Care Of System Fed:	347	State: 80	6 Local:	0		٥					
Sec Cat:	Rehab And Reconst Awd Date: Spring 16 Anticipated	Fed Cat:		NHPP		FFOS:	0	0	0	0	0	
TIP#:	Future Cost: 0	]	Estimate Tot	tal:	497	Payments:	0	0	0	0	0	
County:	Morgan Bridge painting over Haw Creek, 0.4 mile east of the I RT M involves bridge A1865.	Pettis/Mo	organ Count	ty line. Proj	ject	Engineering:	0	1	3	0	0	
Route: Job No.:	RT M involves bridge A1865. 5S0861B					R/W:	0	0	0	0	0	
Length:	0.03 MPO: N					Construction:	0	0	29	0	0	
Fund Cat:	Taking Care Of System Fed:	27	State:	6 Local:	0	FFOS:	, , , , , , , , , , , , , , , , , , ,	0	0	0	0	
Sec Cat:	Rehab And Reconst Awd Date: 2017 Anticipated Fed Ca	at:		NHPP			"	U		U	U	
TIP#:	Future Cost: 0	I	Estimate Tot	tal:	33	Payments:	0	0	0	0	0	

<sup>\*</sup> Subject to the approval of the Transportation Improvement Plan by the governing Metropolitan Planning Organization.

Jun-10-2015 Section 4 - 11 **District Central Dollars in Thousands** 



TIP#:

### 2016-2020 Highway and Bridge Construction Schedule

P.O. Box 270 Jefferson City, MO 65102

0

0

0

Construction contingency applied to construction cost in the year the project is awarded. Three percent project growth factor compounded annually is applied to right-of-way and construction costs in program years 2, 3, 4, and 5. STATE FISCAL YEAR PROJECT BUDGETING No inflation is applied to the Funding From Other Sources (FFOS) or Payments. 7/2015- 7/2016- 7/2017- 7/2018- 7/2019-Engineering includes PE costs, CE costs and R/W incidentals. 6/2016 Prior Prog. 6/2017 6/2018 6/2019 6/2020 County: Osage Pavement improvements in Linn from 0.2 mile east of Rte. 100 to 0.3 mile east of Rte. 89. 50 0 Engineering: US 50 \$54,042 City of Linn for parking areas and shoulders. Route: Job No.: 5P3005 R/W: 20 Length: 1.95 MPO: N Construction: 827 0 0 0 Fund Cat: Taking Care Of System **121** Local: 54 702 State: FFOS: 54 0 0 0 Sec Cat: Thin Lift Overlay Awd Date: Summer 15 Anticipated Fed Cat: **NHPP** Payments: 0 0 TIP#: Future Cost: Estimate Total Osage Pavement improvements from east of Rte. 89 in Linn to Franklin County line. Includes County: 30 436 0 0 0 Engineering: Route: US 50 part of Rte. 28 near Rosebud. 5P3074C R/W: 0 Job No.: 32.76 MPO: N Length: Construction: 6.148 0 0 Fund Cat: Taking Care Of System Fed: **5,267** State: 1,317 Local: FFOS: 0 Thin Lift Overlay Awd Date: Summer 15 Anticipated Fed Cat: NHPP 0 Payments: TIP #: Future Cost: Estimate Total: 6.614 Osage Bridge painting over Third Creek 4 miles north of Belle. Project involves bridge R0259. County: 0 0 5 0 Engineering: RT Y Route: Job No.: 5S3001B R/W: 0 0.14 MPO: N Length: 51 0 0 0 Construction: Fund Cat: Taking Care Of System Fed: 45 11 Local: State: 0 0 FFOS: 0 0 **NHPP** Sec Cat: Preventive Maint Awd Date: Fall 15 Anticipated Fed Cat: Payments: 0 0 TIP#: Estimate Total: Future Cost: County: **Phelps** Slide repairs on the eastbound lanes near the Vichy Road overpass at Rolla. 0 Engineering: 80 0 0 IS 44 Route: 5I3134 Job No.: R/W: 10 Length: 0.10 MPO: N Construction: 337 Fund Cat: Taking Care Of System 384 AC-State: State: 43 Local: 0 0 0 0 FFOS: Anticipated Fed Cat: Sec Cat: **Systems Operations** Awd Date: Spring 16 **NHPP** Payments: 0 0 0 0 TIP#: Future Cost: Estimate Total: Phelps Pavement improvements on the eastbound and westbound lanes from 1 mile east of Rte. D County: 1.964 749 0 0 0 Engineering: Route: IS 44 to 1.2 miles east of Rte. F in Crawford County. 910576 R/W: 0 Job No.: 31.05 MPO: N Length: Construction: 9.013 0 Fund Cat: Statewide Interstate And Major Bridge Fed: **8.786** 976 State: Local: FFOS: 0 0 0 0 Sec Cat: **Preventive Maint** Awd Date: Fall 15 Anticipated Fed Cat: NHPP

Future Cost:

Jun-10-2015 Section 4 - 12 District Central Dollars in Thousands

Estimate Total:

Payments:

11,726

<sup>\*</sup> Subject to the approval of the Transportation Improvement Plan by the governing Metropolitan Planning Organization.



Sec Cat:

TIP#:

Regional

### 2016-2020 Highway and Bridge Construction Schedule

P.O. Box 270 Jefferson City, MO 65102

Construction contingency applied to construction cost in the year the project is awarded. Three percent project growth factor compounded annually is applied to right-of-way and construction costs in program years 2, 3, 4, and 5.

STATE FISCAL YEAR PROJECT BUDGETING No inflation is applied to the Funding From Other Sources (FFOS) or Payments. 7/2015- 7/2016- 7/2017- 7/2018- 7/2019-Engineering includes PE costs, CE costs and R/W incidentals. 6/2016 Prior Prog. 6/2017 6/2018 6/2019 6/2020 County: Phelps Pavement improvements from 0.7 mile south of Rte. CC in Phelps County to Rte. CC in 22 330 Engineering: 14 **US 63** Route: Texas County. Job No.: 5P3054 R/W: Length: 24.98 MPO: N Construction: 5,932 0 0 Fund Cat: Taking Care Of System Fed: 5.021 State: 1.255 Local: FFOS: 0 0 0 0 Sec Cat: Thin Lift Overlay Awd Date: Fall 16 Anticipated Fed Cat: **NHPP** Payments: 0 0 TIP#: Future Cost: Estimate Total 6,298 **Phelps** Pavement and shoulder improvements from west of Rte. 68 to west of Crawford County. County: 29 117 0 0 0 Engineering: **MO8** Route: 5P3009 R/W: 50 Job No.: 2.51 MPO: N Length: Construction: 1,471 0 0 0 Fund Cat: Major Projects & Emerging Needs Fed: **1,311 327** Local: State: FFOS: 0 Regional Awd Date: Fall 15 Anticipated Fed Cat: NHPP 0 Payments: TIP #: Future Cost: Estimate Total: 1.667 **Phelps** Pavement improvements near St. James from 0.2 mile west of Crawford County line to 1 County: 15 0 0 37 0 Engineering: **MO** 8 Route: mile east of Meramec River in Crawford County. Job No.: 9P2205D R/W: 0 0 2.04 MPO: N Length: 523 0 0 0 Construction: Fund Cat: Taking Care Of System Fed: 448 112 Local: State: 0 0 0 FFOS: 0 **NHPP** Sec Cat: Thin Lift Overlay Awd Date: Fall 15 Anticipated Fed Cat: 0 0 575 Payments: TIP#: Estimate Total: Future Cost: County: Pulaski Pavement improvements from south of Rte. T to I-44 at Wavnesville. 0 Engineering: 40 0 0 MO 17 Route: 5L1600F Job No.: R/W: 3.05 MPO: N Length: Construction: 555 Fund Cat: Taking Care Of System AC-State: 476 State: 119 Local: FFOS: 0 0 0 0 Sec Cat: Low Type Resurfacing Awd Date: Fall 15 Anticipated Fed Cat: S.T.P. Payments: 0 0 0 0 TIP#: Future Cost: Estimate Total: Pulaski Intersection and capacity improvements from west of Rte. H to west of Rte. T in County: 151 215 0 0 0 Engineering: Waynesville, \$714,294 Cost Share and \$1,020,420 Waynesville. Route: MO 17 5P3029 R/W: 264 0 Job No.: 0.66 MPO: N Length: Construction: 1,670 0 Fund Cat: Major Projects & Emerging Needs AC-State: 1.508 State: 377 Local:

Fall 15

Future Cost:

Awd Date:

Jun-10-2015 Section 4 - 13 **District Central Dollars in Thousands** 

Estimate Total:

S.T.P.

2,300

Anticipated Fed Cat:

FFOS:

Payments:

280

1,455

0

0

0

0

0

0

0

<sup>\*</sup> Subject to the approval of the Transportation Improvement Plan by the governing Metropolitan Planning Organization.



P.O. Box 270 Jefferson City, MO 65102

Construction contingency applied to construction cost in the year the project is awarded. Three percent project growth factor compounded annually is applied to right-of-way and construction costs in program years 2, 3, 4, and 5.

STATE FISCAL YEAR PROJECT BUDGETING

No inflation is applied to the Funding From Other Sources (FFOS) or Payments. Engineering includes PE costs, CE costs and R/W incidentals.		Prior Prog.	7/2015- 6/2016	7/2016- 6/2017	7/2017- 6/2018	7/2018- 6/2019	7/2019- 6/2020
County: Various Enhancement projects at various primary locations in the Central District. \$1,469,000  Route: Various Statewide Transportation Enhancement funds.	Engineering:	5	0	0	0	0	0
Job No.: <b>0P3011F</b>	R/W:	0	0	0	0	0	0
Length: 0.00 MPO: N	Construction:	0	0	1,385	0	0	0
Fund Cat: Taking Care Of System Fed: 1,108 State: 277 Local: 0	FFOS:	0	0	1,345	0	0	0
Sec Cat: N- Ada Trans Awd Date: 2017 Anticipated Fed Cat: S.T.P.  TIP #: Future Cost: 0 Estimate Total: 1,390	Payments:	0	0	0	0	0	0
County: Various Pavement and bridge improvements on various primary routes in the Central District.	,	·					
Route: Various	Engineering:	4	50	516	0	0	0
Job No.: 5L1700	R/W:	0	0	0	0	0	0
Length: 0.00 MPO: N Fund Cat: Taking Care Of System Fed: 6,633 State: 1,658 Local: 0	Construction:	0	0	7,725	0	0	0
Sec Cat: Low Type Resurfacing Awd Date: 2017 Anticipated Fed Cat: S.T.P. Federal Oversight	FFOS:	0	0	0	0	0	0
TIP #: Future Cost: 0 Estimate Total: 8,295	Payments:	0	0	0	0	0	0
County: Various Job Order Contracting for guard cable and guardrail repair on various routes in the	Engineering:	3	37	0	0	0	0
Route: Various southern portion of the Central District.  Job No.: 5P3004	R/W:	0	0	0	0	0	0
Length: 0.00 MPO: N		Ĭ		Ü	0	v	0
Fund Cat: Taking Care Of System AC-State: 438 State: 109 Local: 0	Construction:	0	510	0	0	0	
Sec Cat: Routine Maintenance Awd Date: Spring 16 Anticipated Fed Cat: S.T.P.	FFOS:	0	0	0	0	0	0
TIP #: Future Cost: 0 Estimate Total: 550	Payments:	0	0	0	0	0	0
County: Various Job Order Contracting for guard cable and guardrail repair on various routes in the	Engineering:	0	36	0	0	0	0
Route: Various northern portion of the Central District.  Job No.: 5P3101	R/W:	0	0	0	0	0	0
Length: 0.00 MPO: Y	Construction:	0	510	0	0	0	0
Fund Cat: Taking Care Of System AC-State: 437 State: 109 Local: 0	FFOS:	0	0	0	0	0	
Sec Cat: Routine Maintenance Awd Date: Spring 16 Anticipated Fed Cat: S.T.P.		Ĭ					U
TIP #: Future Cost: 0 Estimate Total: 546	Payments:	0	0	0	0	0	0
County: Various Pavement and bridge improvements on various primary routes in the Central District.  Route: Various	Engineering:	2	10	378	0	0	0
Job No.: 5S3042	R/W:	0	0	0	0	0	0
Length: 0.00 MPO: N	Construction:	0	0	4,924	0	0	0
Fund Cat: Taking Care Of System Fed: 4,249 State: 1,063 Local: 0	FFOS:	0	0	0	0	0	
Sec Cat: Low Type Resurfacing Awd Date: 2017 Anticipated Fed Cat: S.T.P.		Ĭ		Ü	Ū		Ü
TIP #: Future Cost: 0 Estimate Total: 5,314	Payments:	0	0	0	0	0	0

<sup>\*</sup> Subject to the approval of the Transportation Improvement Plan by the governing Metropolitan Planning Organization.

Jun-10-2015 Section 4 - 14 **District Central Dollars in Thousands** 





P.O. Box 270 Jefferson City, MO 65102

Construction contingency applied to construction cost in the year the project is awarded. Three percent project growth factor compounded annually is applied to right-of-way and construction costs in program years 2, 3, 4, and 5. STATE FISCAL YEAR PROJECT BUDGETING No inflation is applied to the Funding From Other Sources (FFOS) or Payments. 7/2015- 7/2016- 7/2017- 7/2018- 7/2019-Engineering includes PE costs, CE costs and R/W incidentals. 6/2016 6/2017 6/2019 6/2020 Prior Prog. 6/2018 County: Various Pavement and bridge improvements on various primary routes in the Central District. Engineering: 67 886 Various Route: Job No.: 5S3043 R/W: Length: 0.00 MPO: N Construction: 0 0 10,609 0 Fund Cat: Taking Care Of System Fed: **9.251** State: 2,312 Local: FFOS: 0 0 0 0 S.T.P. Low Type Resurfacing Awd Date: 2018 Anticipated Fed Cat: 0 Payments: 0 0 TIP#: Future Cost: Estimate Total 11,565 Various Pavement and bridge improvements on various primary routes in the Central District. County: 1 1 33 443 Engineering: Various Route: 5S3043B R/W: 0 Job No.: 0 0 0 0.00 MPO: N Length: Construction: 0 0 5,464 Fund Cat: Taking Care Of System Fed: **4,753** State: **1,189** Local: FFOS: 0 0 Sec Cat: Low Type Resurfacing Awd Date: 2019 Anticipated Fed Cat: S.T.P. Payments: 0 TIP #: Future Cost: Estimate Total: 5,942

**Dollars in Thousands** 

<sup>\*</sup> Subject to the approval of the Transportation Improvement Plan by the governing Metropolitan Planning Organization.

Jun-10-2015 Section 4 - 15 District Central





P.O. Box 270 Jefferson City, MO 65102

Construction contingency applied to construction cost in the year the project is awarded. Three percent project growth factor compounded annually is applied to right-of-way and construction costs in program years 2, 3, 4, and 5.

No inflation is applied to the Funding From Other Sources (FFOS) or Payments. Engineering includes PE costs, CE costs and R/W incidentals.

	STA	TE FISCA	L YEAR PI	ROJECT B	UDGETING	G
	Prior	7/2015-	7/2016-	7/2017-	7/2018-	7/2019-
	Prog.	6/2016	6/2017	6/2018	6/2019	6/2020
FFOS:	538	3,343	1,345	0	0	0
Total R/W:	696	391	0	0	0	0
Total Construction:	0	95,223	31,211	10,609	6,468	6,734
Paybacks:	0	0	0	0	0	0
Sub-Total:	696	95,614	31,211	10,609	6,468	6,734
Total Engineering:	3,374	8,863	2,135	929	582	358
Grand Total:	4,070	104,477	33,346	11,538	7,050	7,092
	_	2016	2017	2018	2019	2020
	State	18,622	5,980	2,308	1,404	709
	AC-State	32,701	4	4	64	6,383
	Local	54	0	0	0	0
Su	b-total State	51,377	5,984	2,312	1,468	7,092
Federal						
Sub-t	otal Federal	53,100	27,362	9,226	5,582	0
G	rand Total	104,477	33,346	11,538	7,050	7,092

Project Count: 72

**Dollars in Thousands** 

<sup>\*</sup> Subject to the approval of the Transportation Improvement Plan by the governing Metropolitan Planning Organization.

Jun-10-2015 Section 4 - 1 District Central





**MoDOT's Central District** 

PAYMENT PROJECTS





P.O. Box 270 Jefferson City, MO 65102

Construction contingency applied to construction cost in the year the project is awarded. Three percent project growth factor compounded annually is applied to right-of-way and construction costs in program years 2, 3, 4, and 5. STATE FISCAL YEAR PROJECT BUDGETING No inflation is applied to the Funding From Other Sources (FFOS) or Payments. 7/2015- 7/2016- 7/2017- 7/2018- 7/2019-Engineering includes PE costs, CE costs and R/W incidentals. 6/2016 6/2017 6/2019 Prior Prog. 6/2018 6/2020 Payment to Columbia for intersection and ADA improvements at the intersection of Old County: Boone Engineering: 0 MO 740 Rte. 63 in Columbia. \$496,050 Cost Share funds. City to let as C00213. Route: Job No.: 5S3092 R/W: Length: 0.38 MPO: Y Construction: 0 0 0 Fund Cat: Major Projects & Emerging Needs 709 Fed: State: Local: FFOS: 496 0 0 0 **Systems Operations** Awd Date: N/A Anticipated Fed Cat: State 702 Payments: 0 0 TIP#: Future Cost: Estimate Total 717 Various Payback beginning in SFY 2008 for Safe and Sound bridges in the Central District. County: 0 0 0 0 Engineering: Various Route: Job No.: 5B0800T 107 R/W: Length: 0.00 MPO: Y Construction: 0 0 0 Fund Cat: Taking Care Of System Fed: State: 21,380 Local Sec Cat: Rehab And Reconst Awd Date: N/A Anticipated Fed Cat: FFOS: 107 0 50,001 -TIP#: Future Cost: Estimate Total: 44,653 Payments: 23,166 4,276 4,276 4,276 4,276 4,276 75,000 County: Various On-call work zone enforcement at various locations in the Central District. 0 0 0 0 Engineering: Route: Various Job No.: 5P3103 R/W: 0.00 MPO: Y Length: 0 0 Construction: Fund Cat: Safety Fed: 18 State: 2 Local: 0 0 0 0 FFOS: Anticipated Fed Cat: Sec Cat: Awd Date: N/A Safety Safety 20 Payments: 0 0 Future Cost: Estimate Total: TIP #:

<sup>\*</sup> Subject to the approval of the Transportation Improvement Plan by the governing Metropolitan Planning Organization.

Jun-10-2015 Section 4 - 1 District Central





P.O. Box 270 Jefferson City, MO 65102

Construction contingency applied to construction cost in the year the project is awarded. Three percent project growth factor compounded annually is applied to right-of-way and construction costs in program years 2, 3, 4, and 5.

No inflation is applied to the Funding From Other Sources (FFOS) or Payments. Engineering includes PE costs, CE costs and R/W incidentals.

STA	TE FISCAI	L YEAR PE	ROJECT BU	UDGETING	Ġ.
Prior Prog.	7/2015- 6/2016	7/2016- 6/2017	7/2017- 6/2018	7/2018- 6/2019	7/2019- 6/2020
107	496	0	0	0	0
107	0	0	0	0	0
0	0	0	0	0	0
23,166	4,998	4,276	4,276	4,276	4,276
23,273	4,998	4,276	4,276	4,276	4,276
8	7	0	0	0	0
23,281	5,005	4,276	4,276	4,276	4,276
_	2016	2017	2018	2019	2020
State	4,987	4,276	4,276	4,276	4,276
AC-State	0	0	0	0	0
Local	0	0	0	0	0
o-total State	4,987	4,276	4,276	4,276	4,276
otal Federal	18	0	0	0	0
rand Total	5,005	4,276	4,276	4,276	4,276
	Prior Prog. 107 0 23,166 23,273 8 23,281 State AC-State Local	Prior 7/2015- Prog. 6/2016  107 496  107 0 0 0 23,166 4,998 23,273 4,998 8 7 23,281 5,005  State 4,987  AC-State 0 Local 0 0-total State 4,987  otal Federal 18	Prior Prog.         7/2015- 6/2016         7/2016-6/2017           107         496         0           107         0         0           0         0         0           23,166         4,998         4,276           23,273         4,998         4,276           8         7         0           23,281         5,005         4,276           State         4,987         4,276           AC-State         0         0           Local         0         0           0-total State         4,987         4,276           otal Federal         18         0	Prior Prog.         7/2015- 6/2016 6/2017 6/2018           107         496         0         0           107         0         0         0         0           0         0         0         0         0         0           23,166         4,998         4,276	Prog.         6/2016         6/2017         6/2018         6/2019           107         496         0         0         0           107         0         0         0         0           0         0         0         0         0           23,166         4,998         4,276         4,276         4,276           23,273         4,998         4,276         4,276         4,276           8         7         0         0         0         0           23,281         5,005         4,276         4,276         4,276           AC-State         4,987         4,276         4,276         4,276           AC-State         0         0         0         0           0-total State         4,987         4,276         4,276         4,276

Project Count: 3

Jun-10-2015 Section 4 - 1 District Central Dollars in Thousands

<sup>\*</sup> Subject to the approval of the Transportation Improvement Plan by the governing Metropolitan Planning Organization.





P.O. Box 270 Jefferson City, MO 65102

STATE FISCAL YEAR PROJECT BUDGETING

Construction contingency applied to construction cost in the year the project is awarded. Three percent project growth factor compounded annually is applied to right-of-way and construction costs in program years 2, 3, 4, and 5.

No inflation is applied to the Funding From Other Sources (FFOS) or Payments. Engineering includes PE costs, CE costs and R/W incidentals.

includes I E costs, CE costs and R/ W incluental

**Central** Total

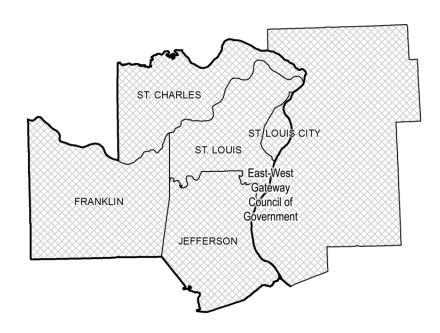
	Prior	7/2015-	7/2016-	7/2017-	7/2018-	7/2019-
	Prog.	6/2016	6/2017	6/2018	6/2019	6/2020
FFOS:	645	3,839	1,345	0	0	0
Total R/W:	803	391	0	0	0	0
Total Construction:	0	95,223	31,211	10,609	6,468	6,734
Paybacks:	23,166	4,998	4,276	4,276	4,276	4,276
Sub-Total:	23,969	100,612	35,487	14,885	10,744	11,010
Total Engineering:	3,382	8,870	2,135	929	582	358
<b>Grand Total:</b>	27,351	109,482	37,622	15,814	11,326	11,368
	_	2016	2017	2018	2019	2020
	State	23,609	10,256	6,584	5,680	4,985
	AC-State	32,701	4	4	64	6,383
	Local	54	0	0	0	0
Sul	b-total State	56,364	10,260	6,588	5,744	11,368
Federal						
Sub-t	otal Federal	53,118	27,362	9,226	5,582	0
G	rand Total	109,482	37,622	15,814	11,326	11,368

Project Count: 75

Jun-10-2015 Section 4 - 1 District Central Dollars in Thousands

<sup>\*</sup> Subject to the approval of the Transportation Improvement Plan by the governing Metropolitan Planning Organization.





### **MoDOT's St Louis District**

**TMA: East-West Gateway Council of Governments** 

(Note: The following MoDOT projects are located inside the St Louis Metropolitan Planning area boundary.)



P.O. Box 270 Jefferson City, MO 65102

Construction contingency applied to construction cost in the year the project is awarded. Three percent project growth factor compounded annually is applied to right-of-way and construction costs in program years 2, 3, 4, and 5.

STATE FISCAL YEAR PROJECT BUDGETING

-		-		right-of-way and constitu	, 5, 4, and 5.	STATE	ISCAL I	EARTING	DECID	UDGETT	.1G		
	is applied to the Funding gincludes PE costs, CE co			ayments.				Prior Prog.	7/2015- 6/2016	7/2016- 6/2017	7/2017- 6/2018	7/2018- 6/2019	7/2019- 6/2020
County: Route:	MO 185	Pavement, should of the Meramec R		provements from west of	Vine Street in Sullivan to	west	Engineering:	82	78	0	0	0	
Job No.:	6S3020						R/W:	0	0	0	0	0	(
Length:	<b>2.24</b> MPO: `	Y					Construction:	0	1,060	0	0	0	
Fund Cat:	•			Fed: 1,024	State: 114 Local:	0	FFOS:	0	0	0	0	0	
Sec Cat:	Safety	Awd Date:	Fall 15	Anticipated Fed Cat:	Safety			0	0	0	0	0	
TIP #:			Future Cost:	0		1,220	Payments:	V	<u> </u>	0	<u> </u>	- 0	'
County: Route:				O	m road to Third Street in on, \$250,000 Franklin Co		Engineering:	3,135	3,484	0	0	0	
		. ,	,	ect involves bridge K0969	, · , , , , , , , , , , , , , , , , , ,	unty	R/W:	476	0	0	0	0	
Length:	<b>0.87</b> MPO:	Y					Construction:	0	50,195	0	0	0	
Fund Cat:	Statewide Interstate An	nd Major Bridge		Fed: <b>42,943</b>	State: <b>9,936</b> Local:	800	FFOS:	0	10,800	0	0	0	
Sec Cat:	Rehab And Reconst	Awd Date:	Spring 16 Ant	icipated Fed Cat: NI	HPP Federal Oversight			1			Ů		,
TIP#:	6063A-12		Future Cost:	0	Estimate Total: 5	7,290	Payments:	0	0	0	0	0	
County:		Demolition of buil	ding at Washingt	ion bridge.			Engineering:	0	7	0	0	0	
Route: Job No.:	MO 47 6P2321B						R/W:	0	0	0	0	0	
Length:	<b>0.04</b> MPO:	Y					Construction:	0	25	0	0	0	
Fund Cat:	Major Projects & Emer	rging Needs (State	wide)	Fed: <b>26</b>	State: 6 Local:	0		<u> </u>					
Sec Cat:	Rehab And Reconst	Awd Date:	Fall 15	Anticipated Fed Cat:	NHPP		FFOS:	0	0	0	0	0	
TIP#:			Future Cost:	0	Estimate Total:	32	Payments:	0	0	0	0	0	
County:		Bridge improveme	ents at St. John's	Creek. Project involves b	ridge N0854.		Engineering:	79	47	0	0	0	
Route: Job No.:	RT AJ 6S2378						R/W:	0	0	0	0	0	
Length:	<b>0.12</b> MPO:	Y					Construction:	0	610	0	0	0	
Fund Cat:	Taking Care Of System	1		Fed: <b>526</b>	State: 131 Local:	0		<u> </u>					
Sec Cat:	Rehab And Reconst	Awd Date:	Fall 15	Anticipated Fed Cat:	NHPP		FFOS:	0	0	0	0	0	
TIP#:	5530-11		Future Cost:	0	Estimate Total:	736	Payments:	0	0	0	0	0	
County:		Pavement improve	ements from Rte.	A to Rte. 50.			Engineering:	11	14	0	0	0	
Route: Job No.:	RT BB 6S3010						R/W:	0	0	0	0	0	
Length:	<b>3.07</b> MPO:	Y					Construction:	0	128	0	0	0	
Fund Cat:	Taking Care Of System	1		AC-State: 113	State: 29 Local:	0							
Sec Cat:	Thin Lift Overlay	Awd Date:	Winter 16	Anticipated Fed Ca	at: S.T.P.		FFOS:	0	0	0	0	0	(
TIP#:	5729-15		Future Cost:	0	Estimate Total:	153	Payments:	0	0	0	0	0	(

<sup>\*</sup> Subject to the approval of the Transportation Improvement Plan by the governing Metropolitan Planning Organization.

Jun-10-2015 Section 4 - 1 **District St. Louis TMA Dollars in Thousands** 



TIP#:

5699-13

### 2016-2020 Highway and Bridge Construction Schedule

P.O. Box 270 Jefferson City, MO 65102

0

Construction contingency applied to construction cost in the year the project is awarded. Three percent project growth factor compounded annually is applied to right-of-way and construction costs in program years 2, 3, 4, and 5.

STATE FISCAL YEAR PROJECT BUDGETING No inflation is applied to the Funding From Other Sources (FFOS) or Payments. 7/2015- 7/2016- 7/2017- 7/2018- 7/2019-Engineering includes PE costs, CE costs and R/W incidentals. **Prior Prog** 6/2016 6/2017 6/2018 6/2019 6/2020 County: Franklin Bridge improvements over St. John's Creek and Whiskey Creek. Project involves bridges 147 0 Engineering: 116 RT YY N0141 and N0142. Route: Job No.: 6S2320 R/W: 75 Length: 0.91 MPO: Y Construction: 1,590 0 0 Fund Cat: Taking Care Of System Fed: 1.365 State: **341** Local: FFOS: 0 0 0 Sec Cat: Rehab And Reconst Awd Date: Fall 15 Anticipated Fed Cat: NHPP Payments: 0 TIP#: 5305C-11 Future Cost: Estimate Total 1,928 Franklin Pavement improvements from Rte. A to Rte. 185. County: 80 102 0 0 0 Engineering: Route: RT YY 6S3010I R/W: Job No.: 7.63 MPO: Y Length: Construction: 1,201 0 Fund Cat: Taking Care Of System Fed: 1,043 260 Local: State: FFOS: Thin Lift Overlay Awd Date: Fall 15 Anticipated Fed Cat: S.T.P. Payments: 0 TIP #: Future Cost: Estimate Total: 1.383 County: Jefferson Pavement improvements from Rte. B to Rte. H. 90 0 0 77 0 Engineering: MO 21 Route: Job No.: 6P3004 R/W: 6.12 MPO: Y Length: 1,052 0 0 Construction: Fund Cat: Taking Care Of System AC-State: 904 State: 225 Local: 0 0 0 FFOS: 0 NHPP Sec Cat: **Preventive Maint** Awd Date: Anticipated Fed Cat: Spring 16 Payments: 0 0 TIP#: 5698-13 Estimate Total: 1.219 Future Cost: Jefferson Bridge improvements on eastbound and westbound lanes over Saline Creek. Includes County: 195 Engineering: 10 10 10 95 MO 30 culvert improvement on Gravois Road. Project involves bridges A2380 and G0885. Route: Job No.: 6S1908 R/W· 28 0 0 Length: 0.20 MPO: Y Construction: 2,695 Fund Cat: Taking Care Of System Fed: 2.278 State: 570 Local: FFOS: 0 0 0 2019 Anticipated Fed Cat: Federal Oversight Sec Cat: Rehab And Reconst Awd Date: NHPP Payments: 0 0 TIP#: 4405G-09 Future Cost: Estimate Total: 3.043 Jefferson Capacity improvements to northbound I-55 from the northbound on-ramp at Rte, Z to 0.8 County: 170 216 0 0 0 Engineering: Route: IS 55 mile north of Rte. Z. Project involves bridge A1036. 6I1010J R/W: 47 Job No.: 0.52 MPO: Y Length: Construction: 2,680 Fund Cat: Major Projects & Emerging Needs AC-State: **2.355** State: 588 Local: FFOS: 0 0 0 Sec Cat: System Expansion Awd Date: Winter 16 Anticipated Fed Cat: NHPP

Future Cost:

Jun-10-2015 Section 4 - 2 District St. Louis TMA **Dollars in Thousands** 

Estimate Total

Payments:

3,113

<sup>\*</sup> Subject to the approval of the Transportation Improvement Plan by the governing Metropolitan Planning Organization.



P.O. Box 270 Jefferson City, MO 65102

Construction contingency applied to construction cost in the year the project is awarded. Three percent project growth factor compounded annually is applied to right-of-way and construction costs in program years 2, 3, 4, and 5. STATE FISCAL YEAR PROJECT BUDGETING No inflation is applied to the Funding From Other Sources (FFOS) or Payments. 7/2015- 7/2016- 7/2017- 7/2018- 7/2019-Engineering includes PE costs, CE costs and R/W incidentals. Prior Prog. 6/2016 6/2017 6/2018 6/2019 6/2020 County: Jefferson Pavement improvements from Rte. Z to the St. Genevieve County Line. 100 100 676 Engineering: Route: IS 55 Job No.: 613110 R/W: Length: 16.20 MPO: Y Construction: 0 7,352 0 Fund Cat: Statewide Interstate And Major Bridge Fed: 7.405 State: 823 Local: FFOS: 0 A 0 **NHPP** Federal Oversight Rehab And Reconst Awd Date: 2018 Anticipated Fed Cat: Payments: 0 TIP #: 8,228 Future Cost: Estimate Total: Jefferson Pavement improvements from south of Church Road to St. Louis County line. County: 350 96 0 0 0 Engineering: Route: US 61 6S3050 R/W: 0 Job No.: 2.36 MPO: Y Length: Construction: 1,254 0 0 Fund Cat: Taking Care Of System AC-State: 1,080 State: 270 Local: FFOS: 0 Sec Cat: Preventive Maint Awd Date: Winter 16 Anticipated Fed Cat: S.T.P. Payments: 0 TIP #: Future Cost: Estimate Total: 1,700 County: Jefferson Pavement improvements from Rte. M to south of Church Road. 385 0 78 0 Engineering: US 61 Route: Job No.: 6S3123 R/W: 100 0 6.65 MPO: Y Length: 5,494 0 Construction: Fund Cat: Taking Care Of System Fed: 4.845 State: 1.212 Local: 0 0 0 FFOS: 0 S.T.P. Sec Cat: Thin Lift Overlay Awd Date: Fall 16 Anticipated Fed Cat: Payments: 0 0 TIP#: Future Cost: Estimate Total: 6.057 St. Charles New interchange at Rte. P and Peine Road and safety improvements at median crossovers County: 959 0 Engineering: 681 0 0 US 61 from north of Peine Road to north of Rte. A in Wentzville. \$4,331,337 Cost Share, Route: Job No.: 6P3071 \$2,795,199 Wentzville and \$3,500,000 St. Charles County. Involves bridge H0149. R/W· 788 Length: 2.52 MPO: Y Construction: 10,085 Fund Cat: Major Projects & Emerging Needs AC-State: 6.707 State: 294 Local: 4.553 FFOS: 788 8,884 0 0 0 **Spring 16** Anticipated Fed Cat: **S.T.P.** Federal Oversight Sec Cat: **Systems Operations** Awd Date: Payments: 0 TIP#: 6434-14 12,513 Future Cost: Estimate Total: St. Charles Pavement improvements from Warren County line to Wentzville Parkway. County: 10 198 0 0 0 Engineering: Route: IS 70 613041 R/W: Job No.: 4.88 MPO: Y Length: Construction: 2,516 Fund Cat: Statewide Interstate And Major Bridge AC-State: **2.442** State: 272 Local: FFOS: 0 0 0 0 Anticipated Fed Cat: Sec Cat: Rehab And Reconst Awd Date: Winter 16 NHPP 0 Payments: TIP#: 5956-14 Future Cost: Estimate Total 2.724

Jun-10-2015 Section 4 - 3 District St. Louis TMA Dollars in Thousands

<sup>\*</sup> Subject to the approval of the Transportation Improvement Plan by the governing Metropolitan Planning Organization.



P.O. Box 270 Jefferson City, MO 65102

Construction contingency applied to construction cost in the year the project is awarded. Three percent project growth factor compounded annually is applied to right-of-way and construction costs in program years 2, 3, 4, and 5. STATE FISCAL YEAR PROJECT BUDGETING No inflation is applied to the Funding From Other Sources (FFOS) or Payments. 7/2015- 7/2016- 7/2017- 7/2018- 7/2019-Engineering includes PE costs, CE costs and R/W incidentals. Prior Prog. 6/2016 6/2017 6/2018 6/2019 6/2020 County: St. Charles Pavement improvements from Rte. 94 in St. Charles County to east of I-270 (McKelvey 30 40 192 Engineering: Route: IS 70 Road) in St. Louis County. Job No.: 613109 R/W: 4.72 Length: MPO: Y Construction: 0 4,046 0 Fund Cat: Statewide Interstate And Major Bridge Fed: 3.877 State: 431 Local: FFOS: 0 A 0 Federal Oversight Rehab And Reconst Awd Date: 2018 Anticipated Fed Cat: NHPP Payments: 0 TIP #: 4,308 Future Cost: Estimate Total St. Charles Bridge rehabilitation at 10 locations in St. Charles County. Project involves bridges County: **78** 102 0 0 0 Engineering: A5448, L0206, L0709, A6054, A6055, A5758, A5940, A6342, A6343 and A6015. Route: IS 70 6P3027 R/W: 0 Job No.: 0.42 MPO: Y Length: Construction: 763 0 0 Fund Cat: Taking Care Of System 692 State: 173 Local: Fed: FFOS: Awd Date: Sec Cat: Rehab And Reconst Spring 16 Anticipated Fed Cat: NHPP Payments: 0 TIP #: 5548J-14 Future Cost: Estimate Total: 943 St. Charles Bridge improvements at Fairgrounds Road over I-70 in St Charles. Project involves County: 77 0 0 98 0 Engineering: CST bridge A3440. Route: FAIRGROUNDS RD R/W: Job No.: 612326 1,209 0 0 Construction: Length: 0.10 MPO: Y Fund Cat: Taking Care Of System Fed: 1.045 State: 262 Local: 0 0 0 FFOS: NHPP Federal Oversight Sec Cat: Rehab And Reconst Awd Date: Winter 16 Anticipated Fed Cat: Payments: 0 0 TIP #: 5305I-11 Future Cost: Estimate Total County: St. Charles Construct left turn lane and shoulder additions from Eagle Hill Lane to Weiss Road for 203 0 Engineering: 242 0 0 RT N project STP-5410(622). \$1,630,000 STP funds, \$830,000 City of Cottleville funds. Route: 6S2101 R/W· Job No.: Length: 1.08 MPO: Y Construction: 3,460 Fed: 2,848 830 Fund Cat: Safety State: 24 Local: FFOS: 0 0 0 2,460 Sec Cat: Safety Awd Date: Fall 15 Anticipated Fed Cat: Safety Payments: 0 TIP#: 4424D-12 Future Cost: Estimate Total: 3,905 St. Charles Job Order Contracting for guardrail repair at various locations in St. Charles County. County: 25 0 0 0 Engineering: Route: Various 6P3118 R/W: 0 Job No.: 0.00 MPO: Y Length: Construction: 298 Fund Cat: Taking Care Of System AC-State: 258 State: 65 Local: FFOS: 0 0 0 0 **Routine Maintenance** Sec Cat: Awd Date: Spring 16 Anticipated Fed Cat: S.T.P. 0 Payments: TIP#: Future Cost: Estimate Total 323

<sup>\*</sup> Subject to the approval of the Transportation Improvement Plan by the governing Metropolitan Planning Organization.



Fund Cat: Taking Care Of System

St. Louis

Fund Cat: Taking Care Of System

Rehab And Reconst

IS 270

6I1896

0.20

**Preventive Maint** 

5386C-12

4208B-06

MPO: Y

Sec Cat:

TIP#:

County:

Job No.:

Length:

Sec Cat:

TIP#:

Route:

### 2016-2020 Highway and Bridge Construction Schedule

P.O. Box 270 Jefferson City, MO 65102

Construction contingency applied to construction cost in the year the project is awarded. Three percent project growth factor compounded annually is applied to right-of-way and construction costs in program years 2, 3, 4, and 5. STATE FISCAL YEAR PROJECT BUDGETING No inflation is applied to the Funding From Other Sources (FFOS) or Payments. 7/2015- 7/2016- 7/2017- 7/2018- 7/2019-Engineering includes PE costs, CE costs and R/W incidentals. Prior Prog. 6/2016 6/2017 6/2018 6/2019 6/2020 County: St. Charles Pavement improvements from Rte. 61 to Rte. T. 20 54 0 Engineering: RT W Route: Job No.: 6S3010D R/W: Length: 5.86 MPO: Y Construction: 640 0 0 Fund Cat: Taking Care Of System 555 139 AC-State: State: Local: FFOS: 0 0 0 Sec Cat: Thin Lift Overlay Awd Date: Fall 15 Anticipated Fed Cat: S.T.P. Payments: 0 TIP#: 5729D-14 Future Cost: Estimate Total 714 St. Louis Pavement improvements from Riverport Drive north to Riverport Drive south. County: 60 196 0 0 0 Engineering: MO 141 Route: 6P3061 R/W: Job No.: 0.50 MPO: Y Length: Construction: 1,604 0 Fund Cat: Taking Care Of System **360** Local: AC-State: 1,440 State: FFOS: Thin Lift Overlay Awd Date: Fall 15 Anticipated Fed Cat: NHPP Payments: 0 TIP #: 5966-14 Future Cost: Estimate Total 1.860 County: St. Louis Pavement improvements from Rte. 370 to Rider Trail South. Project involves bridges 100 799 0 0 0 Engineering: MO 141 Route: A8123 and A8124. Job No.: 6P3062 R/W: 2.22 MPO: Y Length: 6,107 0 0 Construction: Fund Cat: Taking Care Of System Fed: 5.525 State: 1.381 Local: 0 0 0 FFOS: 0 Sec Cat: Thin Lift Overlay NHPP Awd Date: Fall 15 Anticipated Fed Cat: Payments: 0 TIP#: 5967-14 Estimate Total 7,006 Future Cost: County: St. Louis Pavement improvements from Franru Lane to north of I-255. 50 47 0 Engineering: 0 0 MO 231 Route: 6S2431 R/W· Job No.: Length: 0.97 MPO: Y Construction: 543

Future Cost:

Winter 16

**2020** Anticipated Fed Cat:

Future Cost:

Awd Date:

Design/Build project.

Awd Date:

Jun-10-2015 Section 4 - 5 District St. Louis TMA Dollars in Thousands

Estimate Total

472

State:

State:

Estimate Total:

118

Local:

NHPP

868 Local:

9,48

Federal Oversight

FFOS:

R/W:

FFOS:

Payments:

Payments:

Engineering:

Construction:

0

2

792

0

0

2

0

0

0

0

2

0

0

0

0

2

0

493

8,194

AC-State:

Bridge replacement at the Rte. N interchange. Project involves bridge L0745. Potential

Anticipated Fed Cat:

Fed: 7.827

NHPP

 $<sup>{}^{\</sup>star} \ Subject \ to \ the \ approval \ of \ the \ Transportation \ Improvement \ Plan \ by \ the \ governing \ Metropolitan \ Planning \ Organization.$ 



# 2016-2020 Highway and Bridge Construction Schedule

P.O. Box 270 Jefferson City, MO 65102

Construction contingency applied to construction cost in the year the project is awarded.

Three percent project growth factor compounded annually is applied to right-of-way and construction costs in program years 2, 3, 4, and 5.

No inflation is applied to the Funding From Other Sources (FFOS) or Payments

No inflation is applied to the Funding From Other Sources (FFOS) or Payments.  Engineering includes PE costs, CE costs and R/W incidentals.		Prior Prog.	7/2015- 6/2016	7/2016- 6/2017	7/2017- 6/2018	7/2018- 6/2019	
County: St. Louis Route: IS 270  Bridge replacement at the Rte. AC interchange. Project involves bridge A0223. Potential Design/Build project.	Engineering:	452	2	2	2	2	470
Job No.: 612233	R/W:	0	0	0	0	0	0
Length: 0.10 MPO: Y	Construction:	0	0	0	0	0	7,684
Fund Cat: Taking Care Of System Fed: 7,347 State: 815 Local:	FFOS:	0	0	0	0	0	0
Sec Cat: Rehab And Reconst Awd Date: 2020 Anticipated Fed Cat: NHPP Federal Oversight	Payments:	ا	0	0	0	0	0
TIP #: 4919C-11 Future Cost: 0 Estimate Total: 8,61	4 Fayments.	U		U	- 0	0	
County: St. Louis Repair and clean out culvert at Bellefontaine Road interchange. Project involves bridge J0513.	Engineering:	20	44	0	0	0	0
Job No.: 613064	R/W:	0	0	0	0	0	U
Length: 0.09 MPO: Y Fund Cat: Taking Care Of System Fed: 393 State: 44 Local:	Construction:	0	393	0	0	0	0
Fund Cat: Taking Care Of System Fed: 393 State: 44 Local: Sec Cat: Rehab And Reconst Awd Date: Fall 15 Anticipated Fed Cat: NHPP	FFOS:	0	0	0	0	0	0
TIP #: 5960-14 Future Cost: 0 Estimate Total: 45	Payments:	0	0	0	0	0	0
County: St. Louis Bridge deck rehabilitation at Bellefontaine Road interchange. Project involves bridge	Engineering:	60	131	0	0	0	0
Route: <b>IS 270 A0241.</b> Job No.: <b>613065</b>	R/W:	0	0	0	0	0	0
Length: 0.04 MPO: Y	Construction:	0	1,146	0	0	0	0
Fund Cat: Taking Care Of System Fed: 1,149 State: 128 Local:	0 FFOS:		0	0	0	0	
Sec Cat: Rehab And Reconst Awd Date: Fall 15 Anticipated Fed Cat: NHPP		Ĭ		-	ŭ	_	U
TIP #: 5548H-14 Future Cost: 0 Estimate Total: 1,33	Payments:	0	0	0	0	0	0
County: St. Louis Pavement improvements from I-44 to I-55. Route: IS 270	Engineering:	0	515	526	0	0	0
Job No.: 6I3113	R/W:	0	0	0	0	0	0
Length: 5.93 MPO: Y	Construction:	0	0	7,917	0	0	0
Fund Cat: Statewide Interstate And Major Bridge Fed: 8,061 State: 897 Local:	0 FFOS:	0	0	0	0	0	
Sec Cat: Rehab And Reconst Awd Date: 2017 Anticipated Fed Cat: NHPP Federal Oversight	_	Ĭ			ŭ	_	·
TIP #: Future Cost: 0 Estimate Total: 8,95	Payments:	0	0	0	0	0	
County: St. Louis Pavement improvements from St. Louis City limits to the Jefferson County line.  Route: MO 30	Engineering:	260	373	0	0	0	0
Route: MO 30 Job No.: 6S1870	R/W:	0	0	0	0	0	0
Length: 10.01 MPO: Y	Construction:	0	4,851	0	0	0	0
Fund Cat: Taking Care Of System AC-State: 4,179 State: 1,045 Local:	0 FFOS:	0	0	0	0	0	
Sec Cat: Preventive Maint Awd Date: Winter 16 Anticipated Fed Cat: NHPP		Ĭ					
TIP #: 5386G-13 Future Cost: 0 Estimate Total: 5,48	4 Payments:	0	0	0	0	0	0

<sup>\*</sup> Subject to the approval of the Transportation Improvement Plan by the governing Metropolitan Planning Organization.

Jun-10-2015 Section 4 - 6 District St. Louis TMA Dollars in Thousands



# 2016-2020 Highway and Bridge Construction Schedule

P.O. Box 270 Jefferson City, MO 65102

Construction contingency applied to construction cost in the year the project is awarded.

Three percent project growth factor compounded annually is applied to right-of-way and construction costs in program years 2, 3, 4, and 5.

	is applied to the Funding From Other Sources (FFOS) or Payments. includes PE costs, CE costs and R/W incidentals.		Prior Prog.	7/2015- 6/2016	7/2016- 6/2017	7/2017- 6/2018	7/2018- 6/2019	7/2019- 6/2020
County:	St. Louis Signal, lighting and ADA facilities improvements at Fee Fee Road.  MO 340	Engineering:	22	44	0	0	0	0
Route: Job No.:	6S3059	R/W:	1	0	0	0	0	(
Length:	<b>0.20</b> MPO: Y	Construction:	0	513	0	0	0	(
Fund Cat:	Taking Care Of System AC-State: 445 State: 112 Local: 0	FFOS:	0	0	0	0	0	
Sec Cat:	Systems Operations Awd Date: Spring 16 Anticipated Fed Cat: NHPP		۱		-			
TIP #:	5981-14 Future Cost: 0 Estimate Total: 580	Payments:	0	0	0	0	0	
_	St. Louis Interchange improvements at I-44/Rte. 141, intersection improvements at Vance Rd./Rte. 141 and pavement improvements along Rte. 141 from north of Vance Rd. to south of I-44.	Engineering:	1,550	1,416	0	0	0	(
Route:	Design/Build project. \$2,550,000 Congestion Mitigation & Air Quality Improvement	R/W:	0	1,000	0	0	0	(
Job No.: Length:	612423 Program funds.  1.34 MPO: Y	Construction:	0	21,534	0	0	0	
Fund Cat:	Major Projects & Emerging Needs Fed: 19,160 State: 4,790 Local: 0	FFOS:	0	2,550	0	0	0	
Sec Cat:	Systems Operations Awd Date: Fall 15 Anticipated Fed Cat: NHPP Federal Oversight		۱	,	-	v		Ì
TIP#:	6385-14 Future Cost: 0 Estimate Total: 25,500	Payments:	٧	0	0	0	0	
County: Route:	St. Louis Pavement and bridge improvement from Murdoch to River Des Peres at BNSF railroad. IS 44 Project involves bridges A1739 and A1733.	Engineering:	199	1,097	0	0	0	(
	6I3034D	R/W:	57	0	0	0	0	(
Length:	1.14 MPO: Y	Construction:	0	15,967	0	0	0	(
Fund Cat:	Taking Care Of System AC-State: 15,357 State: 1,707 Local: 0	FFOS:	0	0	0	0	0	
Sec Cat:	Rehab And Reconst         Awd Date:         Spring 16         Anticipated Fed Cat:         NHPP         Federal Oversight				-	ŭ		Š
TIP #:	Future Cost: 0 Estimate Total: 17,320	Payments:	0	0	0	0	0	(
County: Route:	St. Louis Pavement improvements from Rte. 141 to Rte. 109. IS 44	Engineering:	0	237	239	0	0	(
	613114	R/W:	0	0	0	0	0	(
Length:	7.95 MPO: Y	Construction:	0	0	3,671	0	0	
Fund Cat:	Statewide Interstate And Major Bridge Fed: 3,732 State: 415 Local: 0	FFOS:	0	0	0	0	0	
Sec Cat:	Rehab And Reconst         Awd Date:         Fall 16         Anticipated Fed Cat:         NHPP         Federal Oversight		ا		-	ŭ		,
TIP#:	Future Cost: 0 Estimate Total: 4,147	Payments:	0	0	0	0	0	(
County: Route:	St. Louis Removal of the remainder of the bridge over the Meramec River. Project involves bridge OR 44 J0421.	Engineering:	3	10	32	0	0	(
	6P2306B	R/W:	0	0	0	0	0	(
Length:	0.10 MPO: Y	Construction:	0	0	335	0	0	
Fund Cat:	Statewide Interstate And Major Bridge Fed: 302 State: 75 Local: 0	FFOS:	0	0	0	0	0	
Sec Cat:	Rehab And Reconst   Awd Date:   2017   Anticipated Fed Cat:   NHPP		ď			v	v	,
TIP #:	5713-13 Future Cost: 0 Estimate Total: 380	Payments:	0	0	0	0	0	(

<sup>\*</sup> Subject to the approval of the Transportation Improvement Plan by the governing Metropolitan Planning Organization.

Jun-10-2015 Section 4 - 7 District St. Louis TMA Dollars in Thousands



# 2016-2020 Highway and Bridge Construction Schedule

P.O. Box 270 Jefferson City, MO 65102

Construction contingency applied to construction cost in the year the project is awarded.

Three percent project growth factor compounded annually is applied to right-of-way and construction costs in program years 2, 3, 4, and 5.

No inflation is applied to the Funding From Other Sources (FFOS) or Payments. Engineering includes PE costs, CE costs and R/W incidentals.		Prior Prog.	7/2015- 6/2016	7/2016- 6/2017	7/2017- 6/2018	7/2018- 6/2019	7/2019- 6/2020
County: St. Louis Pavement improvements on Antire Road near Eureka. Route: OR 44	Engineering:	102	38	0	0	0	0
Job No.: 6P2313	R/W:	0	0	0	0	0	0
Length: 0.82 MPO: Y	Construction:	0	513	0	0	0	(
Fund Cat: Taking Care Of System AC-State: 440 State: 111 Local: 0 Sec Cat: Low Type Resurfacing Awd Date: Winter 16 Anticipated Fed Cat: S.T.P.	FFOS:	0	0	0	0	0	
TIP #: 5306E-11 Future Cost: 0 Estimate Total: 653	Payments:	0	0	0	0	0	(
County: St. Louis Bridge improvements at the I-170 interchange, includes bridges on I-170 over Rte. 115.	Engineering:	410	529	0	0	0	
Route: IS 70 Project involves bridges A2999, A3000, A3001, A3002, A3003, A3004, A3005, A3006, A300 No.: 612104 A3007, A3008 and A3009.	R/W:	0	0	0	0	0	(
Length: 1.28 MPO: Y	Construction:	0	5,814	0	0	0	(
Fund Cat: Taking Care Of System AC-State: 5,709 State: 634 Local: 0	FFOS:	0	0	0	0	0	
Sec Cat: Rehab And Reconst Awd Date: Winter 16 Anticipated Fed Cat: NHPP Federal Oversight	Payments:	ا م	0	0	0	0	
TIP #: 4414G-12 Future Cost: 0 Estimate Total: 6,753  County: St. Louis Replace damaged overhead sign truss on eastbound I-70 at Rte. 141.	, and the second	v					
Route: IS 70	Engineering:	0	34	0	0	0	(
Job No.: 613115	R/W:	0	0	0	0	0	0
Length: 0.04 MPO: Y Fund Cat: Taking Care Of System Fed: 219 State: 24 Local: 0	Construction:	0	209	0	0	0	(
See Cat: Systems Operations Awd Date: Fall 15 Anticipated Fed Cat: NHPP	FFOS:	0	0	0	0	0	(
TIP #: Future Cost: 0 Estimate Total: 243	Payments:	0	0	0	0	0	0
County: St. Louis Bridge improvements at Big Bend Boulevard over I-270. Project involves bridge A0964.	Engineering:	102	1	173	0	0	(
Route: CST BIG BEND BLVD	R/W:	0	0	0	0	0	(
Job No.: <b>612316</b> Length: <b>0.08</b> MPO: <b>Y</b>	Construction:	0	0	2,294	0	0	(
Fund Cat: Taking Care Of System Fed: 2,221 State: 247 Local: 0	FFOS:	0	0	0	0	0	
Sec Cat: Rehab And Reconst Awd Date: 2017 Anticipated Fed Cat: NHPP  TIP #: 5305B-11 Future Cost: 0 Estimate Total: 2,570	Payments:	0	0	0	0	0	(
County: St. Louis Pavement improvements from west of Rte. 67 to I-170.	, i	30	254	0	0	0	
Route: RT D	Engineering:			•	0		
Job No.: <b>6S3006</b> Length: <b>3.26</b> MPO: <b>Y</b>	R/W:	0	0	0	Û	0	(
Fund Cat: Taking Care Of System AC-State: 1,570 State: 391 Local: 0	Construction:	0	1,707	0	0	0	(
Sec Cat: Preventive Maint Awd Date: Winter 16 Anticipated Fed Cat: NHPP	FFOS:	0	0	0	0	0	0
TIP #: 5386E-13 Future Cost: 0 Estimate Total: 1,991	Payments:	0	0	0	0	0	0

<sup>\*</sup> Subject to the approval of the Transportation Improvement Plan by the governing Metropolitan Planning Organization.

Jun-10-2015 Section 4 - 8 **District St. Louis TMA Dollars in Thousands** 



County:

St. Louis City

### 2016-2020 Highway and Bridge Construction Schedule

Signal, lighting and ADA facilities improvements at Morganford Road and Kingshighway

Three percent project growth factor compounded annually is applied to right-of-way and construction costs in program years 2, 3, 4, and 5.

P.O. Box 270 Jefferson City, MO 65102

STATE FISCAL YEAR PROJECT BUDGETING

No inflation is applied to the Funding From Other Sources (FFOS) or Payments. 7/2015- 7/2016- 7/2017- 7/2018- 7/2019-Engineering includes PE costs, CE costs and R/W incidentals. 6/2016 6/2018 6/2019 **Prior Prog** 6/2017 6/2020 Signal, lighting and ADA facilities improvements on Rte. N at Evans Lane and Albert County: St. Louis Engineering: 205 40 102 0 0 Route: RT N Powell; Rte. AC at Rte. U, Pohlman Road and Old Halls Ferry Road; Rte. 67 at Old 180. Job No.: 6S2179 R/W: Length: 0.40 MPO: Y Construction: 1,460 0 Fund Cat: Taking Care Of System Fed: 1.282 State: **320** Local: FFOS: 0 0 0 0 Sec Cat: **Systems Operations** Awd Date: 2017 Anticipated Fed Cat: S.T.P. 4421G-10 Payments: 0 TIP#: Future Cost: Estimate Total 1,807 County: St. Louis Create Bus Rapid Transit (BRT) and High Occupancy Vehicle (HOV) lanes at various 50 Engineering: 80 0 0 0 Route: Various locations in St. Louis County. 6I2415B R/W: Job No.: 0.00 Length: MPO: Y Construction: 1,020 0 Fund Cat: Major Projects & Emerging Needs AC-State: 880 State: **220** Local: FFOS: 0 Awd Date: Anticipated Fed Cat: **Systems Operations** Spring 16 S.T.P. Payments: TIP #: 5517B-13 Future Cost: Estimate Total: 1,150

Route: Job No.:	MO 30 6P2289	Boulevard.	•		umoru nouu umu mii	g. g,	R/W:	5	0	0	0	0	(
Length:	<b>0.16</b> MPO:	Y					Construction:	0	982	0	0	0	(
Fund Cat: Sec Cat:	Safety Safety	Awd Date:	Winter 16	Fed: 95. Anticipated Fed 0		ocal: 0	FFOS:	0	0	0	0	0	
TIP #:	4761H-12	Awd Date.	Future Cost:	0	Estimate Total:	1,200	Payments:	0	0	0	0	0	1
County: Route:	St. Louis City MO 30	Signal, lighting ar Boulevard.	nd ADA facilities imp	provements at Arsen	al Avenue and Chipp	ewa	Engineering:	106	55	0	0	0	(
Job No.:	6P2290	Bouleval u.					R/W:	5	0	0	0	0	(
Length:	<b>0.20</b> MPO:	Y					Construction:	0	663	0	0	0	
Fund Cat: Sec Cat:	Safety Safety	Awd Date:	Winter 16	Fed: 640 Anticipated Fed 0		ocal: 0 ofety	FFOS:	0	0	0	0	0	
TIP #:	4761I-12	Tiva Bate.	Future Cost:	0	Estimate Total:	829	Payments:	0	0	0	0	0	
County: Route:	St. Louis City MO 30	Pavement improv	ements from St. Lou	uis City limits to I-55.			Engineering:	251	409	0	0	0	,
Job No.:	6P2365						R/W:	0	0	0	0	0	-
Length:	<b>5.69</b> MPO:						Construction:	0	5,820	0	0	0	
Fund Cat:	•			AC-State: 4,983			FFOS:	0	0	0	0	0	
Sec Cat: TIP #:	Preventive Maint 5381-13	Awd Date:	Spring 16 Antici	pated Fed Cat:	NHPP Federal Over Estimate Total:	6,480		0	0	0	0	0	

Engineering:

136

77

0

0

0

Jun-10-2015 Section 4 - 9 District St. Louis TMA Dollars in Thousands

<sup>\*</sup> Subject to the approval of the Transportation Improvement Plan by the governing Metropolitan Planning Organization.



P.O. Box 270 Jefferson City, MO 65102

Construction contingency applied to construction cost in the year the project is awarded. Three percent project growth factor compounded annually is applied to right-of-way and construction costs in program years 2, 3, 4, and 5. STATE FISCAL YEAR PROJECT BUDGETING No inflation is applied to the Funding From Other Sources (FFOS) or Payments. 7/2015- 7/2016- 7/2017- 7/2018- 7/2019-Engineering includes PE costs, CE costs and R/W incidentals. **Prior Prog** 6/2016 6/2017 6/2018 6/2019 6/2020 Replace signals and upgrade signal detection at various intersections from I-55 to Grand St. Louis City County: Engineering: 121 141 0 Boulevard, \$1,265,256 Congestion Mitigation and Air Quality Improvement Program Route: MO 30 funds. R/W: 6P3078 Job No.: Construction: 1,802 0 0 MPO: Y 2.04 Length: Fund Cat: Taking Care Of System Fed: 1.555 388 Local: State: FFOS: 1,265 0 0 0 Sec Cat: **Systems Operations** Awd Date: Anticipated Fed Cat: C.M.A.Q. Spring 16 Payments: 0 TIP# 6394-15 Future Cost: Estimate Total 2.069 St. Louis City Bridge improvements at the 3rd Street Viaduct. Project involves bridges L0361, A3162, County: 215 5 200 1,999 0 Engineering: **IS 44** A3351, A3352 and A3353. Route: 612332 R/W: 0 0 Job No.: 1.27 MPO: Y Length: Construction: 21,626 0 Fund Cat: Taking Care Of System State: 2.384 Local: Fed: 21.446 FFOS: Rehab And Reconst Awd Date: 2018 Anticipated Fed Cat: **NHPP** Federal Oversight Sec Cat: Payments: 0 TIP#: 5305J-11 Future Cost: Estimate Total 24,045 County: St. Louis City Bridge improvements at Grand Avenue over I-44. Project involves bridge A2279. 530 830 0 0 0 Engineering: IS 44 Route: 613030 Job No.: R/W: 0 0.24 MPO: Y Length: 8,824 0 0 Construction: Fund Cat: Taking Care Of System AC-State: 8,690 State: **965** Local: 0 0 0 FFOS: Sec Cat: Rehab And Reconst Awd Date: Spring 16 Anticipated Fed Cat: NHPP Federal Oversight Payments: 0 0 5953-14 TIP #: Future Cost: Estimate Total: St. Louis City Bridge rehabilitation at the I-44/I-55 interchange. Project involves bridges A1542, A1536, County: 265 0 Engineering: 388 0 0 **IS 44** A1092, A1535 and A1093. Route: Job No.: 613031 R/W· 0.38 Length: MPO: Y Construction: 4,202 State: 459 Local: Fund Cat: Taking Care Of System AC-State: **4.131** FFOS: 0 0 0 Fall 15 Anticipated Fed Cat: NHPP Federal Oversight Sec Cat: Rehab And Reconst Awd Date: Payments: 0 TIP#: 5548F-14 Future Cost: Estimate Total: St. Louis City Pavement improvements from 4500 Broadway to Lindbergh Boulevard. Project involves County: 125 377 0 0 0 Engineering: Route: IS 55 bridge A0531. 613017 R/W: 5 Job No.: 7.42 MPO: Y Length: Construction: 4.976 Fund Cat: Statewide Interstate And Major Bridge AC-State: 4.821 State: 537 Local: FFOS: 0 0 0 Sec Cat: Rehab And Reconst Awd Date: Winter 16 Anticipated Fed Cat: NHPP 0 Payments: TIP#: 5744-13 Future Cost: Estimate Total 5,483

Jun-10-2015 Section 4 - 10 District St. Louis TMA Dollars in Thousands

<sup>\*</sup> Subject to the approval of the Transportation Improvement Plan by the governing Metropolitan Planning Organization.



P.O. Box 270 Jefferson City, MO 65102

Construction contingency applied to construction cost in the year the project is awarded. Three percent project growth factor compounded annually is applied to right-of-way and construction costs in program years 2, 3, 4, and 5. STATE FISCAL YEAR PROJECT BUDGETING No inflation is applied to the Funding From Other Sources (FFOS) or Payments. 7/2015- 7/2016- 7/2017- 7/2018- 7/2019-Engineering includes PE costs, CE costs and R/W incidentals. 6/2018 6/2019 Prior Prog. 6/2016 6/2017 6/2020 County: St. Louis City Bridge maintenance on the Poplar Street Bridge over the Mississippi River. \$2,965,000 of 15 378 0 Engineering: Route: IS 55 IDOT funds for construction. Project involves bridge A1500. Job No.: 613025 R/W: 0.21 Length: MPO: Y Construction: 5,930 0 0 Fund Cat: Taking Care Of System AC-State: 3,305 State: 38 Local: 2,965 FFOS: 2,965 0 0 0 Federal Oversight **Systems Operations** Awd Date: Winter 16 Anticipated Fed Cat: Payments: 0 6.323 TIP #: Future Cost: Estimate Total: St. Louis City Bridge improvements on the eastbound Poplar Street Bridge over the Mississippi River. County: Engineering: 15 775 0 0 0 IS 55 \$7,700,000 IDOT funds for construction. Project involves bridge A1500. Route: 613026 R/W: Job No.: 0.21 MPO: Y Length: Construction: 15,400 0 Fund Cat: Statewide Interstate And Major Bridge AC-State: 8.397 State: 78 Local: 7,700 FFOS: 7,700 Awd Date: Winter 16 Anticipated Fed Cat: NHPP Federal Oversight Sec Cat: Rehab And Reconst Payments: 0 TIP#: Future Cost: Estimate Total 16,190 County: St. Louis City Bridge, ramp and capacity improvements from 4th Street to Illinois on the eastbound 0 0 2,925 2,088 0 Engineering: IS 64 Poplar Street Bridge and approaches, \$8,000,000 IDOT funds for construction. Project Route: 6I2377C involves bridges A1500, A1501 and A1503. Job No.: R/W: 1,000 0.91 MPO: Y Length: 30,847 0 Construction: State: 209 Local: 8,000 Fund Cat: Major Projects & Emerging Needs AC-State: 24,726 0 0 0 FFOS: 8,000 Sec Cat: **System Expansion** Awd Date: Winter 16 Anticipated Fed Cat: NHPP Federal Oversight Payments: 0 TIP #: Future Cost: Estimate Total: 36,860 County: St. Louis City Pavement improvements east of Sarah Street to 21st Street. Engineering: 5 28 100 0 IS 64 Route: 6I3111 R/W· 37 Job No.: Length: 2.09 MPO: Y Construction: 0 1,390 Fund Cat: Statewide Interstate And Major Bridge Fed: 1,403 157 State: Local: FFOS: 0 0 Sec Cat: Preventive Maint Awd Date: 2018 Anticipated Fed Cat: NHPP Payments: 0 TIP#: Future Cost: Estimate Total: 1,560 St. Louis City Pavement improvements along the reversible lanes from east of Union to Broadway. County: 40 162 0 0 Engineering: Route: **RV 70** 0 613112 R/W: 0 Job No.: 5.34 MPO: Y Length: Construction: 2,117 Fund Cat: Statewide Interstate And Major Bridge Fed: **2.087** State: 232 Local: FFOS: 0 0 0 Sec Cat: Rehab And Reconst Awd Date: Fall 16 Anticipated Fed Cat: NHPP 0 Payments: TIP#: Future Cost: Estimate Total 2.319

<sup>\*</sup> Subject to the approval of the Transportation Improvement Plan by the governing Metropolitan Planning Organization.



P.O. Box 270 Jefferson City, MO 65102

STATE FISCAL YEAR PROJECT BUDGETING

Construction contingency applied to construction cost in the year the project is awarded.

Three percent project growth factor compounded annually is applied to right-of-way and construction costs in program years 2, 3, 4, and 5. No inflation is applied to the Funding From Other Sources (FFOS) or Payments.

	is applied to the Funding From Other Sources (FFOS) or Payments. includes PE costs, CE costs and R/W incidentals.	The state of the state and R/W incidentals.  The state and R/W incidentals.  The state and R/W incidentals.  The state and Major Bridge  Maint  Awd Date:  Dob Order Contracting for asphalt pavement repair at various interstate locations in Franklin and Jefferson Counties.  MPO: Y  The state and Major Bridge  Maint  Awd Date:  2016  Anticipated Fed Cat:  NHPP  State:  AC-State:  119  State:  14  Local:  NHPP  Future Cost:  0  Estimate Total:  2,007   Comparison of the St. Louis District.  MPO: Y  Interstate And Major Bridge  Maint  Awd Date:  2016  Anticipated Fed Cat:  NHPP  Future Cost:  0  Estimate Total:  643  Job Order Contracting for asphalt pavement repair at various interstate locations in Franklin and Jefferson Counties.  MPO: Y  Interstate And Major Bridge  Maint  Awd Date:  2016  Anticipated Fed Cat:  NHPP  Future Cost:  0  Estimate Total:  643  Job Order Contracting for asphalt pavement repair at various interstate locations in St. Charles and St. Louis Counties and St. Louis City.  MPO: Y  Interstate And Major Bridge  Fed:  771  State:  86  Local:  NHPP  Future Cost:  O  Estimate Total:  857			7/2015- 6/2016	7/2016- 6/2017	7/2017- 6/2018	7/2018- 6/2019	7/2019- 6/2020
County: Route:	IS 64 St. Clair IDOT funds for construction. Project involves Illinois		Engineering:	5	133	0	0	0	0
Job No.:	County, IL 612377D		R/W:	0	0	0	0	0	0
Length:			Construction:	0	1,869	0	0	0	0
Fund Cat:	, , , , , , , , , , , , , , , , , , , ,		9 FFOS:	0	1,869	0	0	0	0
Sec Cat: TIP #:	•		Payments:	0	0	0	0	0	0
County:	9 1 1	nt various primary route locations i	n Engineering:	0	43	0	0	0	0
Route: Job No.:	Various the St. Louis District. 013002K		R/W:	0	0	0	0	0	0
Length:	<b>0.00</b> MPO: Y		Construction:	0	600	0	0	0	(
Fund Cat:			0 FFOS:	0	0	0	0	0	
Sec Cat: TIP #:			ъ.	ا	0	0	0	0	0
			1	, v					
County: Route:		various interstate locations in	Engineering:	0	43	0	0	0	0
Job No.:	0I3002L		R/W:	0	0	0	0	0	0
U			Construction:	0	600	0	0	0	0
Fund Cat:	•		FFOS:	0	0	0	0	0	
Sec Cat: TIP #:	1		3 Payments:	0	0	0	0	0	(
County:			Engineering:	0	57	0	0	0	
Route: Job No.:	Various Charles and St. Louis Counties and St. Louis City. 013002M		R/W:	ا م	0	0	0	0	
Length:				ا	_	Ů	0	0	
Fund Cat:		771 State: <b>86</b> Local:	Construction:	0	800	0	0	0	
Sec Cat:	Preventive Maint Awd Date: 2016 Anticipated Fed Car	t: NHPP	FFOS:	0	0	0	0	0	0
TIP#:	Future Cost: 0	Estimate Total: 85	Payments:	0	0	0	0	0	0
County:	Various Enhancement projects at various primary locations in Various Statewide Transportation Enhancement funds.	the St. Louis District. \$1,850,000	Engineering:	0	0	0	0	0	0
Route: Job No.:	OP3011G Statewide Transportation Ennancement funds.		R/W:	0	0	0	0	0	0
Length:	<b>0.00</b> MPO: <b>Y</b>		Construction:	0	1,850	0	0	0	0
Fund Cat:	Major Projects & Emerging Needs Fed:	<b>'</b>	0 FFOS:	0	1,850	0	0	0	
Sec Cat:	Enhancements Awd Date: 2016 Anticipated Fed Ca		_	ا م	0	0	0	0	0
TIP #:	Future Cost: 0	Estimate Total: 1,85	u rayments.				U		

<sup>\*</sup> Subject to the approval of the Transportation Improvement Plan by the governing Metropolitan Planning Organization.

Jun-10-2015 Section 4 - 12 **District St. Louis TMA Dollars in Thousands** 



TIP#:

5728-15

### 2016-2020 Highway and Bridge Construction Schedule

P.O. Box 270 Jefferson City, MO 65102

Construction contingency applied to construction cost in the year the project is awarded.

Three percent project growth factor compounded annually is applied to right-of-way and construction costs in program years 2, 3, 4, and 5.

No inflation is applied to the Funding From Other Sources (FFOS) or Payments. 7/2015- 7/2016- 7/2017- 7/2018- 7/2019-Engineering includes PE costs, CE costs and R/W incidentals. Prior Prog. 6/2016 6/2017 6/2018 6/2019 6/2020 County: Various Engineering services contract to create traffic diversion plans from various interstates to Engineering: 0 Various various routes in the St Louis District. \$464,000 Congestion Mitigation and Air Quality Route: Job No.: 613087 funds. \$50,000 St. Charles County funds. R/W: Length: 0.00 MPO: Y Construction: 581 0 0 50 Fund Cat: Taking Care Of System State: 66 Local: FFOS: 514 0 0 0 Sec Cat: **Systems Operations** Awd Date: Anticipated Fed Cat: C.M.A.Q. Payments: 0 TIP#: Future Cost: Estimate Total Various Installation of flashing yellow arrows to existing traffic signals on Rtes. 100, 367, I-44, County: 35 37 0 0 Engineering: I-55, I-64, I-70, I-170, and I-270, \$341,541 Congestion Mitigation and Air Quality Route: Various 613122 R/W: Job No.: Improvement Program funds. 0 0 0.00MPO: Y Length: Construction: 0 366 0 Fund Cat: Taking Care Of System State: 87 Local: Fed: 351 FFOS: 313 Anticipated Fed Cat: **Systems Operations** Awd Date: Summer 16 C.M.A.O. Payments: 0 TIP #: 6471-15 Future Cost: Estimate Total Various Job Order Contracting for asphalt pavement improvements (non-interstate) at various County: 0 0 89 0 Engineering: Route: Various primary route locations in the St. Louis District. Job No.: 6P2421 R/W: 0.00 MPO: Y Length: 1,250 0 Construction: Fund Cat: Taking Care Of System AC-State: 1.071 State: 268 Local: 0 0 0 FFOS: S.T.P. Sec Cat: **Preventive Maint** Awd Date: Anticipated Fed Cat: Spring 16 Payments: 0 TIP#: 5547-14 Future Cost: 1.344 Estimate Total County: Various Job Order Contracting for concrete pavement improvements (non-interstate) at various 0 Engineering: 54 0 0 Various primary route locations in the St. Louis District. Route: R/W· Job No.: 6P2421B Length: 0.00 MPO: Y Construction: 750 Fund Cat: Taking Care Of System 643 AC-State: State: 161 Local: FFOS: 0 0 0 0 Sec Cat: **Preventive Maint** Awd Date: Spring 16 Anticipated Fed Cat: S.T.P. Payments: 0 TIP#: 5547B-14 Future Cost: Estimate Total: Various Job Order Contracting for bridge repairs at various primary route locations in the St. County: 143 0 0 0 Engineering: Route: Various Louis District. 6P3013 R/W: Job No.: 0.00MPO: Y Length: Construction: 2,000 Fund Cat: Taking Care Of System AC-State: 1.714 State: 429 Local: FFOS: 0 0 0 Anticipated Fed Cat: Sec Cat: Preventive Maint Awd Date: Winter 16 S.T.P. 0

Future Cost:

Jun-10-2015 Section 4 - 13 District St. Louis TMA **Dollars in Thousands** 

Estimate Total

Payments:

2,150

<sup>\*</sup> Subject to the approval of the Transportation Improvement Plan by the governing Metropolitan Planning Organization.



County:

Job No.: Length:

Sec Cat:

TIP#:

County:

Job No.:

Length:

Sec Cat:

TIP#:

Route:

Route:

Various

Various

6P3095

Various

Various

6P3096

Fund Cat: Taking Care Of System

0.00

Fund Cat: Taking Care Of System

**Routine Maintenance** 

**Routine Maintenance** 

0.00

District.

Awd Date:

Awd Date:

MPO: Y

MPO: Y

### 2016-2020 Highway and Bridge Construction Schedule

P.O. Box 270 Jefferson City, MO 65102

0

0

0

0

0

0

0

0

0

0

0

0

0

41

558

0

31

0

404

0

Three percent project growth factor compounded annually is applied to right-of-way and construction costs in program years 2, 3, 4, and 5. STATE FISCAL YEAR PROJECT BUDGETING No inflation is applied to the Funding From Other Sources (FFOS) or Payments. 7/2015- 7/2016- 7/2017- 7/2018- 7/2019-Engineering includes PE costs, CE costs and R/W incidentals. 6/2016 Prior Prog. 6/2017 6/2018 6/2019 6/2020 County: Various Bridge improvements at various primary locations in the St Louis District. 0 Engineering: Various Route: Job No.: 6P3066 R/W: Length: 0.00 MPO: Y Construction: 0 0 6,136 Fund Cat: Taking Care Of System Fed: 4,909 State: 1.227 Local: FFOS: 0 A 0 Sec Cat: Rehab And Reconst Awd Date: 2019 Anticipated Fed Cat: NHPP Payments: 0 TIP#: Future Cost: Estimate Total 6,136 Various Pavement improvements at various locations. County: 0 0 0 Engineering: Route: Various 6P3067 R/W: 0 Job No.: 0.00 MPO: Y Length: Construction: 0 7,382 Fund Cat: Taking Care Of System Fed: **5,906** State: 1,476 Local: FFOS: 0 Rehab And Reconst Awd Date: 2019 Anticipated Fed Cat: NHPP Payments: 0 TIP #: Future Cost: Estimate Total 7,382 County: Various Job Order Contracting for guardrail repair at various locations in St. Louis City and St. 0 0 68 0 Engineering: Various Route: Louis County. Job No.: 6P3094 R/W: 0.00 MPO: Y Length: 954 0 0 Construction: Fund Cat: Taking Care Of System AC-State: 817 State: 205 Local: 0 0 0 FFOS: 0 S.T.P. Sec Cat: **Routine Maintenance** Awd Date: Anticipated Fed Cat: Spring 16 Payments: 0 TIP#: Estimate Total: 1,024 Future Cost:

Engineering:

Construction:

R/W·

FFOS:

R/W:

FFOS:

Payments:

Payments:

Engineering:

Construction:

 ${}^{\star} \ Subject \ to \ the \ approval \ of \ the \ Transportation \ Improvement \ Plan \ by \ the \ governing \ Metropolitan \ Planning \ Organization.$ 

Future Cost:

Spring 16

Spring 16

Future Cost:

Job Order Contracting for guard cable repair at various locations in the St. Louis

Job Order Contracting for fence repair at various locations in the St. Louis District.

AC-State:

Anticipated Fed Cat:

Fed:

Anticipated Fed Cat:

478

State:

State:

Estimate Total:

Jun-10-2015 Section 4 - 14 District St. Louis TMA Dollars in Thousands

Estimate Total

121

435

Local:

S.T.P.

Local:

State

601

437

Jefferson City, MO 65102



### 2016-2020 Highway and Bridge Construction Schedule

P.O. Box 270

Construction contingency applied to construction cost in the year the project is awarded. Three percent project growth factor compounded annually is applied to right-of-way and construction costs in program years 2, 3, 4, and 5.

STATE FISCAL YEAR PROJECT BUDGETING

No inflation is applied to the Funding From Other Sources (FFOS) or Payments. 7/2015- 7/2016- 7/2017- 7/2018- 7/2019-Engineering includes PE costs, CE costs and R/W incidentals. Prior Prog. 6/2016 6/2017 6/2018 6/2019 6/2020 County: Various Job Order Contracting for guardrail repair at various locations in Franklin and Jefferson Engineering: 37 0 Various Route: Job No.: 6P3117 R/W: Length: 0.00 MPO: Y Construction: 463 0 0 Fund Cat: Taking Care Of System 100 AC-State: 400 State: Local: FFOS: 0 0 0 0 Sec Cat: **Routine Maintenance** Awd Date: Spring 16 Anticipated Fed Cat: S.T.P. Payments: 0 TIP#: Estimate Total 500 Future Cost: Various On-call work zone enforcement at various locations in the St. Louis District. County: 0 0 0 Engineering: Route: Various 6P3319 R/W: Job No.: 0 0.00 MPO: Y Length: Construction: 103 0 93 State: 10 Local: Fund Cat: Safety Fed: FFOS: 0 Sec Cat: Urban Safety Awd Date: 2017 Anticipated Fed Cat: Safety Payments: 0 TIP #: Future Cost: Estimate Total: County: Various Engineering services contract for system integration of central traffic signal control 0 0 0 Engineering: Route: Various system at various signalized intersections throughout the St. Louis District, \$345,454 Job No.: 6Q3088B Congestion Mitigation and Air Quality Improvement Program funds. R/W: 0.00 MPO: Y Length: 432 0 Construction: Fund Cat: Taking Care Of System State: 86 Local: 347 0 0 0 FFOS: 345 C.M.A.Q. Sec Cat: **Systems Operations** Awd Date: N/A Anticipated Fed Cat: Payments: 0 0 TIP#: Future Cost: Estimate Total: County: Various Engineering services contract for signal optimization on Rtes. 100, 115, 367, AC, N, U, and 0 0 Engineering: 0 0 Various B in St. Louis City and County. \$428,000 Congestion Mitigation and Air Quality Route: 6S3120 Improvement Program funds. R/W· Job No.: Length: 0.00 MPO: Y Construction: 535 Fund Cat: Taking Care Of System 107 Local: Fed: 428 State: FFOS: 428 0 0 0 Sec Cat: **Systems Operations** Awd Date: 2016 Anticipated Fed Cat: C.M.A.Q. Payments: 0 0 TIP#: 6472B-16 Future Cost: Estimate Total: Various Engineering services contract for signal optimization on Rtes. 30, 100, 267, and County: 0 0 0 0 Engineering: Route: Various interchanges along I-64 in St. Louis City and County and Rte. 50 in Franklin County. 6S3121 R/W: Job No.: \$420,000 Congestion Mitigation and Air Quality Improvement Program funds. 0.00Length: MPO: Y Construction: 525 Fund Cat: Taking Care Of System State: **105** Local: FFOS: 0 0 420 0 **Systems Operations** Anticipated Fed Cat: Sec Cat: Awd Date: 2016 C.M.A.O. 0 Payments: TIP#: 6472A-16 Future Cost: Estimate Total 525

Jun-10-2015 Section 4 - 15 District St. Louis TMA **Dollars in Thousands** 

<sup>\*</sup> Subject to the approval of the Transportation Improvement Plan by the governing Metropolitan Planning Organization.





P.O. Box 270 Jefferson City, MO 65102

Construction contingency applied to construction cost in the year the project is awarded. Three percent project growth factor compounded annually is applied to right-of-way and construction costs in program years 2, 3, 4, and 5.

No inflation is applied to the Funding From Other Sources (FFOS) or Payments. Engineering includes PE costs, CE costs and R/W incidentals.

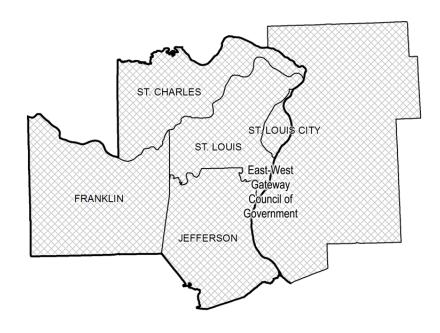
	STA	TE FISCA	L YEAR PE	ROJECT B	UDGETING	G
	Prior	7/2015-	7/2016-	7/2017-	7/2018-	7/2019-
	Prog.	6/2016	6/2017	6/2018	6/2019	6/2020
FFOS:	788	50,050	313	0	0	0
Total R/W:	1,624	1,969	37	0	0	0
Total Construction:	0	234,304	23,757	34,414	16,213	15,878
Paybacks:	0	0	0	0	0	0
Sub-Total:	1,624	236,273	23,794	34,414	16,213	15,878
Total Engineering:	14,887	18,088	2,038	2,981	99	963
Grand Total:	16,511	254,361	25,832	37,395	16,312	16,841
	_	2016	2017	2018	2019	2020
	State	31,129	3,405	3,741	3,261	1,683
	AC-State	109,201	0	0	0	0
	Local	26,767	0	0	0	0
Sul	b-total State	167,097	3,405	3,741	3,261	1,683
Federal						
Sub-t	otal Federal	87,264	22,427	33,654	13,051	15,158
G	rand Total	254,361	25,832	37,395	16,312	16,841

Project Count: 75

Jun-10-2015 Section 4 - 1 District St. Louis TMA Dollars in Thousands

<sup>\*</sup> Subject to the approval of the Transportation Improvement Plan by the governing Metropolitan Planning Organization.





### **MoDOT's St Louis District**

**TMA: East-West Gateway Council of Governments** 

PAYMENT PROJECTS

(Note: The following MoDOT projects are located inside the St Louis Metropolitan Planning area boundary.)

830

Payments:

830

0



TIP#:

5512C-16

### 2016-2020 Highway and Bridge Construction Schedule

P.O. Box 270 Jefferson City, MO 65102

Construction contingency applied to construction cost in the year the project is awarded. Three percent project growth factor compounded annually is applied to right-of-way and construction costs in program years 2, 3, 4, and 5. STATE FISCAL YEAR PROJECT BUDGETING No inflation is applied to the Funding From Other Sources (FFOS) or Payments. 7/2015- 7/2016- 7/2017- 7/2018- 7/2019-Engineering includes PE costs, CE costs and R/W incidentals. 6/2016 6/2017 6/2018 6/2019 Prior Prog. 6/2020 Franklin Payment to Pacific for improvements at I-44 / Viaduct Street interchange and Viaduct Engineering: 0 RP IS44W TO LP44 Street / Thornton Road intersection. To be let by Pacific as CMAQ-9900(641). \$1,493,830 Route: CMAQ funds and MoDOT maximum \$303.000. Job No.: 6S3101 R/W: Length: 0.35 MPO: Y Construction: 0 0 Fund Cat: Major Projects & Emerging Needs 359 Local: Fed: 1.438 State: FFOS: 1,494 0 0 0 System Expansion Awd Date: N/A Anticipated Fed Cat: C.M.A.Q. 1,797 Payments: 0 TIP#: Future Cost: Estimate Total 1,79 St. Charles Payback to O'Fallon for Right of way on Page Avenue Phase 3. Payback will be included County: Engineering: 0 0 0 **MO 364** as part of MoDOT's contribution for 6U1028, Right of way forward funded by O'Fallon. Route: 6U1028Z R/W: Job No.: 12.68 MPO: Y Length: Construction: 0 0 Fund Cat: Major Projects & Emerging Needs State: 6,585 Local: Fed: FFOS: System Expansion Awd Date: N/A Anticipated Fed Cat: State Payments: 6,585 O TIP #: 6006Z-16 Future Cost: Estimate Total: County: St. Charles Payment to IDOT for bridge improvements on the Clark Bridge. Project involves bridge 0 0 0 0 Engineering: **US 67** A4278. Project will be let by IDOT. Route: Job No.: 6P3039 R/W: 0.20 MPO: Y Length: 0 0 Construction: Fund Cat: Statewide Interstate And Major Bridge Fed: 120 30 Local: State: 0 0 0 FFOS: NHPP Sec Cat: Awd Date: N/A Anticipated Fed Cat: Rehab And Reconst 150 Payments: 0 0 TIP#: Future Cost: 150 Estimate Total St. Louis Payback for project 610978 from west of Spoede Road to west of Sarah Street. Payment of County: Engineering: 0 0 0 0 Route: IS 64 \$13.5 million per year from 2011 to 2025. 6I0978Z Job No.: R/W· 9.02 MPO: Y Length: Construction: Fund Cat: Major Projects & Emerging Needs State: 67,500 Fed: Local: Sec Cat: **System Expansion** Awd Date: N/A Anticipated Fed Cat: State FFOS: 0 0 50,001 -TIP#: 2606D-11 Future Cost: 135,000 Estimate Total: 13,500 13,500 Payments: 67,500 13,500 13,500 13,500 75,000 St. Louis ITS operations, MoDOT staff, equipment maintenance and Transporation Management County: 0 0 0 0 Engineering: Route: IS 64 Center (TMC) operations at the TMC building. 6Q2344C R/W: 0 Job No.: 0.27 MPO: Y Length: Construction: Fund Cat: Major Projects & Emerging Needs 664 State: 166 Local: FFOS: 0 0 0 Sec Cat: **Systems Operations** Awd Date: N/A Anticipated Fed Cat: S.T.P.

Future Cost:

Jun-10-2015 Section 4 - 1 District St. Louis TMA Dollars in Thousands

Estimate Total

<sup>\*</sup> Subject to the approval of the Transportation Improvement Plan by the governing Metropolitan Planning Organization.



# 2016-2020 Highway and Bridge Construction Schedule

P.O. Box 270 Jefferson City, MO 65102

Construction contingency applied to construction cost in the year the project is awarded. Three percent project growth factor compounded annually is applied to right-of-way and construction costs in program years 2, 3, 4, and 5.

No inflation is applied to the Funding From Other Sources (FFOS) or Payments

	n is applied to the Fundir g includes PE costs, CE o			Payments.					Prior Prog.	7/2015- 6/2016	7/2016- 6/2017	7/2017- 6/2018	7/2018- 6/2019	
County: Route:	St. Louis IS 64	ITS operations, co Management Cent		and professional services at ling.	sportation		Engineering:	0	0	0	0	0	0	
Job No.:	<b>6Q2344D 0.27</b> MPO:	V						R/W:	ď	U	U	U	U	U
Length: Fund Cat:				Fed: <b>1,600</b>	State:	<b>400</b> Local:	0	Construction:	0	0	0	0	0	0
Sec Cat:	Systems Operations	Awd Date:	N/A	Anticipated Fed Cat:	State.	S.T.P.	U	FFOS:	0	0	0	0	0	0
TIP #:	5512D-16	Awa Date.	Future Cost:	0	Estimate		2,000	Payments:	0	2,000	0	0	0	0
County: Route:	St. Louis IS 64	ITS operations, M Center (TMC) ope	· ·	nipment maintenance and '	Transpora	tion Manager	nent	Engineering:	0	0	0	0	0	0
Job No.:	6Q3000C	` / •			R/W:	0	0	0	0	0	0			
Length:	<b>0.26</b> MPO:							Construction:	0	0	0	0	0	0
Fund Cat:		0 0	<b>3</b> 7/4	Fed: <b>664</b>	State:	166 Local:	0	FFOS:	0	0	0	0	0	0
Sec Cat: TIP #:	Systems Operations	Awd Date:	N/A Future Cost:	Anticipated Fed Cat:	Estimate	S.T.P.	830	Payments:	0	0	830	0	0	0
County:	St. Louis	ITS operations, co		and professional services at			000	Enginearing	0	0	0	0	0	0
Route: Job No.:	IS 64 6Q3000D	Management Cent		Engineering: R/W:	0	0	0	0	0	0				
Length:	<b>0.26</b> MPO:	Y						Construction:	0	0	0	0	0	0
Fund Cat:	Major Projects & Eme	erging Needs		Fed: <b>1,600</b>	State:	400 Local:	0	FFOS:	0	0	0	0	0	
Sec Cat:	<b>Systems Operations</b>	Awd Date:	N/A	Anticipated Fed Cat:		S.T.P.			Ĭ			v		U
TIP#:			Future Cost:	0	Estimate	Total:	2,000	Payments:	0	0	2,000	0	0	0
County: Route:	St. Louis IS 64	ITS operations, MacCenter (TMC) ope		iipment maintenance and '	Transport	ation Manage	ment	Engineering:	0	0	0	0	0	0
Job No.:	6Q3053C	center (Twie) ope	rations at the 1	Wie bunding.				R/W:	0	0	0	0	0	0
Length:	<b>0.00</b> MPO:	Y						Construction:	0	0	0	0	0	0
Fund Cat:	•	erging Needs		Fed: <b>664</b>	State:	166 Local:	0	FFOS:	0	0	0	0	0	0
Sec Cat:	<b>Systems Operations</b>	Awd Date:	N/A	Anticipated Fed Cat:		S.T.P.			Ĭ			-		0
TIP#:	5948B-18		Future Cost:	0	Estimate	Total:	830	Payments:	0	0	0	830	0	0
County: Route: Job No.:	St. Louis IS 64 6Q3053D	ITS operations, co Management Cent		and professional services at ling.	sportation		Engineering: R/W:	0	0	0	0	0	0	
Length:	<b>0.00</b> MPO:	Y							Ĭ		· ·	U		
Fund Cat:				Fed: <b>1,600</b>	State:	<b>400</b> Local:	0	Construction:	0	0	0	0	0	0
Sec Cat:	Systems Operations	Awd Date:	N/A	Anticipated Fed Cat:		S.T.P.		FFOS:	0	0	0	0	0	0
TIP#:	5948C-18		Future Cost:	0	Estimate		2,000	Payments:	0	0	0	2,000	0	0

<sup>\*</sup> Subject to the approval of the Transportation Improvement Plan by the governing Metropolitan Planning Organization.

Jun-10-2015 Section 4 - 2 **District St. Louis TMA Dollars in Thousands** 

Jefferson City, MO 65102



### 2016-2020 Highway and Bridge Construction Schedule

P.O. Box 270

Construction contingency applied to construction cost in the year the project is awarded. Three percent project growth factor compounded annually is applied to right-of-way and construction costs in program years 2, 3, 4, and 5. STATE FISCAL YEAR PROJECT BUDGETING No inflation is applied to the Funding From Other Sources (FFOS) or Payments. 7/2015- 7/2016- 7/2017- 7/2018- 7/2019-Engineering includes PE costs, CE costs and R/W incidentals. 6/2016 6/2017 Prior Prog. 6/2018 6/2019 6/2020 County: St. Louis City Payment to IDOT for bridge improvements on the Chain of Rocks Bridge. Project 0 Engineering: IS 270 involves bridge A0890. To be let by IDOT. Route: Job No.: 613040 R/W: Length: 0.52 MPO: Y Construction: 0 0 135 State: Fund Cat: Statewide Interstate And Major Bridge Fed: 15 Local: FFOS: 0 0 0 Sec Cat: Rehab And Reconst Awd Date: N/A Anticipated Fed Cat: NHPP Payments: 150 TIP#: Future Cost: Estimate Total 150 St. Louis City Payback for 610984 and 6U1086 to construct new Mississippi River Bridge. Payment of County: Engineering: 0 0 0 IS 70 \$8.4 million per year from 2011 to 2025. Project involves bridge A6500. Route: Job No.: 6I0984Z R/W: Length: 0.52 MPO: Y Construction: 0 Fund Cat: Major Projects & Emerging Needs Fed: State: 42,000 Local: **System Expansion** Awd Date: N/A Anticipated Fed Cat: State FFOS: 25,001 -TIP# 3479Z-11 Future Cost: Estimate Total: 84,000 Payments: 42,000 8,400 8,400 8,400 8,400 8,400 50,000 County: St. Louis City Payment to IDOT for bridge improvements on the Martin Luther King Bridge. Project 0 0 0 0 Engineering: MO 799 involves bridge A4856. Project will be let by IDOT. Route: Job No.: 6P2386 R/W: 0.39 MPO: Y Length: 0 0 Construction: Fund Cat: Statewide Interstate And Major Bridge Fed: **6.000** State: 1.500 Local: 0 0 0 FFOS: **NHPP** Sec Cat: Rehab And Reconst Awd Date: N/A Anticipated Fed Cat: 600 Payments: 7,500 8,100 TIP#: 5535-15 Future Cost: Estimate Total County: St. Louis City Payment to IDOT for bridge improvements on the Martin Luther King Bridge. Project Engineering: 0 0 0 MO 799 involves bridge A4856. Project will be let by IDOT. Route: 6P3011 R/W· Job No.: Length: 0.39 MPO: Y Construction: Fund Cat: Statewide Interstate And Major Bridge 17 Local: Fed: 68 State: FFOS: 0 0 Sec Cat: **Preventive Maint** Awd Date: N/A Anticipated Fed Cat: NHPP Payments: 0 TIP#: 5737-16 Future Cost: Estimate Total County: Various Payback beginning in SFY 2008 for Safe and Sound bridges for the St Louis District. 0 0 0 Engineering: Route: Various Job No.: 5B0800U R/W: 30 Length: 0.00 MPO: Y Construction: Fund Cat: Taking Care Of System Fed: State: **6,365** Local: Sec Cat: Rehab And Reconst Awd Date: N/A Anticipated Fed Cat: FFOS: 30 0 0 15,001 -TIP#: 4772-08 Future Cost: Estimate Total: 6,459 1,273 1,273 1,273 1,273 1,273 Payments: 25,000

Jun-10-2015 Section 4 - 3 District St. Louis TMA Dollars in Thousands

<sup>\*</sup> Subject to the approval of the Transportation Improvement Plan by the governing Metropolitan Planning Organization.



P.O. Box 270 Jefferson City, MO 65102

Construction contingency applied to construction cost in the year the project is awarded. Three percent project growth factor compounded annually is applied to right-of-way and construction costs in program years 2, 3, 4, and 5.

STATE FISCAL YEAR PROJECT BUDGETING

				to right-of-way and constitu	iction costs in progra	iii years 2	., 5, 4, and 5.	STATE	ISCAL I	EAK PK	JJEC I B		
	is applied to the Fundi includes PE costs, CE			Payments.				Prior Prog.	7/2015- 6/2016	7/2016- 6/2017	7/2017- 6/2018	7/2018- 6/2019	7/2019- 6/2020
County: Route:	Various Various 613098	On-call work zone	e enforcement a	t various locations in the St	. Louis District.		Engineering: R/W:	0	0	0	0	0	(
		. •					K/W:	ا	U	U	U	U	
Length: Fund Cat:		Y		Fed: <b>283</b>	State: 32 Local	-1. O	Construction:	0	0	0	0	0	
	Urban Safety	Awd Date:	N/A	Fed: <b>283</b> Anticipated Fed Cat:	State. 32 Local Safety		FFOS:	0	0	0	0	0	
TIP #:	6436A-15	Awu Date.	Future Cost:	0	Estimate Total:	315	Payments:	0	315	0	0	0	
County:	Various			aff in the St. Louis District.	These funds will be		Engineering:	0	0	0	0	0	
Route: Job No.:	Various 6Q2344B	transferred to the	District Operat	ions budget.			R/W:	0	0	0	0	0	
Length:	<b>0.00</b> MPO:	<b>Y</b>					Construction:	0	0	0	0	0	
	Major Projects & Em	0 0		Fed: <b>1,668</b>	State: 417 Local		FFOS:	0	0	0	0	0	
Sec Cat: TIP #:	Systems Operations 5512B-16	Awd Date:	N/A Future Cost:	Anticipated Fed Cat:	S.T.P Estimate Total:	2,085	Payments:	0	2,085	0	0	0	
County:	Various	ITS maintenance :		at various locations.	Dominate Four.	2,000	Engineering:	0	0	0	0	0	
Route:	Various 6Q2344E		•				R/W:	ا	0	0	0	0	
Length:	<b>0.00</b> MPO:	<b>Y</b>					Construction:		0	0	0	0	
Fund Cat:	Major Projects & Em	erging Needs		Fed: <b>832</b>	State: 208 Loca	al: 0		·					
Sec Cat:	<b>Systems Operations</b>	Awd Date:	N/A	Anticipated Fed Cat:	S.T.P	•	FFOS:	0	0	0	0	0	
TIP#:	5512E-16		Future Cost:	0	Estimate Total:	1,040	Payments:	0	1,040	0	0	0	
County: Route:	Various Various	ITS system preser	vation, repairs	and upgrades throughout t	he St. Louis District.		Engineering:	0	0	0	0	0	
	6Q2344F						R/W:	0	0	0	0	0	
Length:	<b>0.00</b> MPO:						Construction:	0	0	0	0	0	
	Major Projects & Em	0 0	**/.	Fed: <b>740</b>	State: 185 Loca		FFOS:	0	0	0	0	0	
Sec Cat: TIP #:	Systems Operations 5512F-16	Awd Date:	N/A Future Cost:	Anticipated Fed Cat:	S.T.P Estimate Total:	925	Payments:	0	925	0	0	0	
County:	Various	Motorist Assist on		aff in the St. Louis District.		,20		0	0	0	0	0	
Route:	Various 6Q3000B	transferred to the			These raines will be		Engineering: R/W:	0	0	0	0	0	
Length:	<b>0.00</b> MPO:	Y						0			v	0	
-	Major Projects & Em			Fed: <b>1,668</b>	State: 417 Loca	al: 0	Construction:		0	0	0		
Sec Cat:	Systems Operations	Awd Date:	N/A	Anticipated Fed Cat:	S.T.P		FFOS:	0	0	0	0	0	
TIP #:			Future Cost:	0	Estimate Total:	2,085	Payments:	0	0	2,085	0	0	

<sup>\*</sup> Subject to the approval of the Transportation Improvement Plan by the governing Metropolitan Planning Organization.

Jun-10-2015 Section 4 - 4 **District St. Louis TMA Dollars in Thousands** 



P.O. Box 270 Jefferson City, MO 65102

Construction contingency applied to construction cost in the year the project is awarded. Three percent project growth factor compounded annually is applied to right-of-way and construction costs in program years 2, 3, 4, and 5.

STATE FISCAL YEAR PROJECT BUDGETING

three percent project growth factor compounded annually is applied to right-or-way and construction costs in program years 2, 3, 4, and 3.								STATE	ISCAL I	EANTING	JJECT D	ODGETT	.10
	is applied to the Fund gincludes PE costs, CE	Prior Prog.	7/2015- 6/2016	7/2016- 6/2017	7/2017- 6/2018	7/2018- 6/2019	7/2019 6/202						
County: Route:	Various Various	ITS maintenance	and operations a	at various locations.			Engineering:	0	0	0	0	0	
Job No.:	6Q3000E						R/W:	0	0	0	0	0	
Length:	<b>0.00</b> MPO						Construction:	0	0	0	0	0	
	Major Projects & En	0 0	****	Fed: 960	State: 240 Local:	: 0	FFOS:	0	0	0	0	0	
Sec Cat:	Systems Operations	Awd Date:	N/A	Anticipated Fed Cat:	<b>S.T.P.</b> Estimate Total:	1 200	Payments:	0	0	1,200	0	0	
TIP#:			Future Cost:			1,200	r ayments.	٧	•	1,200	-		
County: Route:	Various Various	ITS system preser	vation, repairs :	and upgrades throughout t	he St. Louis District.		Engineering:	0	0	0	0	0	
Job No.:	6Q3000F						R/W:	0	0	0	0	0	
Length:	<b>0.00</b> MPO	: <b>Y</b>					Construction:	0	0	0	0	0	
Fund Cat:	Major Projects & En	0 0		Fed: <b>612</b>	State: 153 Local:	. 0	FFOS:	0	0	0	0	0	
Sec Cat:	<b>Systems Operations</b>	Awd Date:	N/A	Anticipated Fed Cat:	S.T.P.			Ĭ				-	
TIP#:	5736-17		Future Cost:	0	Estimate Total:	765	Payments:	0	0	765	0	0	
County:	Various			aff in the St. Louis District.	These funds will be		Engineering:	0	0	0	0	0	
Route: Job No.:	Various 6Q3053B	transferred to the	District Operat	ions budget.			R/W:	0	0	0	0	0	
Length:	<b>0.00</b> MPO	): <b>Y</b>					Construction:	0	0	0	0	0	
Fund Cat:	Major Projects & En	nerging Needs		Fed: <b>1,668</b>	State: 417 Local:	. 0	FFOS:	0	0	0	0	0	
Sec Cat:	<b>Systems Operations</b>	Awd Date:	N/A	Anticipated Fed Cat:	S.T.P.								
TIP#:			Future Cost:	0	Estimate Total:	2,085	Payments:	0	0	0	2,085	0	
County: Route:	Various Various	ITS maintenance	and operations	at various locations.			Engineering:	0	0	0	0	0	
Job No.:	6Q3053E						R/W:	0	0	0	0	0	
Length:	<b>0.00</b> MPO	): <b>Y</b>					Construction:	0	0	0	0	0	
Fund Cat:	Major Projects & En	nerging Needs		Fed: <b>960</b>	State: 240 Local:	. 0	FFOS:	0	0	0	0	0	
Sec Cat:	<b>Systems Operations</b>	Awd Date:	N/A	Anticipated Fed Cat:	S.T.P.								
TIP#:			Future Cost:	0	Estimate Total:	1,200	Payments:	0	0	0	1,200	0	
County:	Various	ITS system preser	vation, repairs	and upgrades throughout t	he St. Louis District.		Engineering:	0	0	0	0	0	
Route: Job No.:	Various 6Q3053F						R/W:	0	0	0	0	0	
Length:	<b>0.00</b> MPO	): <b>Y</b>					Construction:	0	0	0	0	0	
Fund Cat:	Major Projects & En	nerging Needs		Fed: <b>612</b>	State: 153 Local:	. 0							
Sec Cat:	<b>Systems Operations</b>	Awd Date:	N/A	Anticipated Fed Cat:	S.T.P.		FFOS:	0	0	0	0	0	
TIP#:	5948E-18		Future Cost:	0	Estimate Total:	765	Payments:	0	0	0	765	0	

<sup>\*</sup> Subject to the approval of the Transportation Improvement Plan by the governing Metropolitan Planning Organization.

Jun-10-2015 Section 4 - 5 **District St. Louis TMA Dollars in Thousands** 





P.O. Box 270 Jefferson City, MO 65102

Construction contingency applied to construction cost in the year the project is awarded. Three percent project growth factor compounded annually is applied to right-of-way and construction costs in program years 2, 3, 4, and 5. STATE FISCAL YEAR PROJECT BUDGETING No inflation is applied to the Funding From Other Sources (FFOS) or Payments. 7/2015- 7/2016- 7/2017- 7/2018- 7/2019-Engineering includes PE costs, CE costs and R/W incidentals. 6/2016 6/2017 6/2018 6/2019 6/2020 Prior Prog. ITS upgrades throughout the St. Louis District. County: Various Engineering: 104 0 0 Route: Various Job No.: 6Q3060B R/W: Length: 0.00MPO: Y Construction: 0 0 Fund Cat: Taking Care Of System 961 **241** Local: Fed: State: FFOS: 0 0 0 S.T.P. Sec Cat: **Systems Operations** Awd Date: N/A Anticipated Fed Cat: 1,098 Estimate Total 1,207 Payments: 0 0 TIP #: Future Cost: County: Various ITS upgrades throughout the St. Louis District. Engineering: 131 0 0 0 Route: Various 6Q3060C R/W: Job No.: 0.00 Length: MPO: Y Construction: 0 0 0 Fund Cat: Taking Care Of System Fed: 1,226 State: 306 Local: FFOS: 0 **Systems Operations** S.T.P. Awd Date: N/A Anticipated Fed Cat: Payments: 1,401 0 TIP #: Future Cost: Estimate Total: 1,537

t. Louis TMA Dollars in Thousands

<sup>\*</sup> Subject to the approval of the Transportation Improvement Plan by the governing Metropolitan Planning Organization.

Jun-10-2015 Section 4 - 6 District St. Louis





P.O. Box 270 Jefferson City, MO 65102

Construction contingency applied to construction cost in the year the project is awarded. Three percent project growth factor compounded annually is applied to right-of-way and construction costs in program years 2, 3, 4, and 5.

No inflation is applied to the Funding From Other Sources (FFOS) or Payments.

Engineering includes PE costs, CE costs and R/W incidentals.

	STA	TE FISCA	L YEAR PE	ROJECT B	UDGETING	G
	Prior	7/2015-	7/2016-	7/2017-	7/2018-	7/2019-
	Prog.	6/2016	6/2017	6/2018	6/2019	6/2020
FFOS:	30	1,494	0	0	0	0
Total R/W:	30	0	0	0	0	0
Total Construction:	0	0	0	0	0	0
Paybacks:	116,559	41,249	37,703	30,203	23,173	23,258
Sub-Total:	116,589	41,249	37,703	30,203	23,173	23,258
Total Engineering:	10	235	0	0	0	0
Grand Total:	116,599	41,484	37,703	30,203	23,173	23,258
	_	2016	2017	2018	2019	2020
	State	32,072	26,064	24,579	23,173	23,190
	AC-State	0	0	0	0	0
	Local	0	0	0	0	0
Su	b-total State	32,072	26,064	24,579	23,173	23,190
Federal						
Sub-t	total Federal	9,412	11,639	5,624	0	68
	Frand Total	41,484	37,703	30,203	23,173	23,258

Project Count: 27

Jun-10-2015 Section 4 - 1 District St. Louis TMA Dollars in Thousands

<sup>\*</sup> Subject to the approval of the Transportation Improvement Plan by the governing Metropolitan Planning Organization.





P.O. Box 270 Jefferson City, MO 65102

Construction contingency applied to construction cost in the year the project is awarded. Three percent project growth factor compounded annually is applied to right-of-way and construction costs in program years 2, 3, 4, and 5.

No inflation is applied to the Funding From Other Sources (FFOS) or Payments.

Engineering includes PE costs, CE costs and R/W incidentals.

St. Louis

TMA

Total

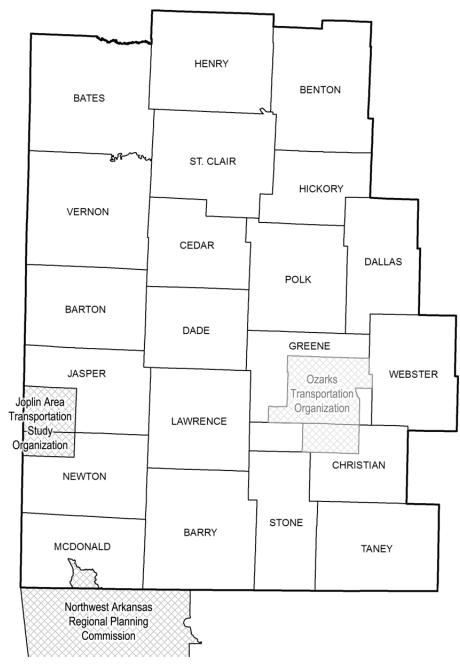
	STA	TE FISCAI	L YEAR PE	ROJECT B	UDGETING	G
	Prior Prog.	7/2015- 6/2016	7/2016- 6/2017	7/2017- 6/2018	7/2018- 6/2019	7/2019- 6/2020
FFOS:	818	51,544	313	0	0	0
Total R/W:	1,654	1,969	37	0	0	0
Total Construction:	0	234,304	23,757	34,414	16,213	15,878
Paybacks:	116,559	41,249	37,703	30,203	23,173	23,258
Sub-Total:	118,213	277,522	61,497	64,617	39,386	39,136
Total Engineering:	14,897	18,323	2,038	2,981	99	963
Grand Total:	133,110	295,845	63,535	67,598	39,485	40,099
	_	2016	2017	2018	2019	2020
	State	63,201	29,469	28,320	26,434	24,873
	AC-State	109,201	0	0	0	0
	Local	26,767	0	0	0	0
Su	b-total State	199,169	29,469	28,320	26,434	24,873
Federal						
Sub-t	total Federal	96,676	34,066	39,278	13,051	15,226
G	Frand Total	295,845	63,535	67,598	39,485	40,099

Project Count: 102

Jun-10-2015 Section 4 - 1 District St. Louis TMA Dollars in Thousands

<sup>\*</sup> Subject to the approval of the Transportation Improvement Plan by the governing Metropolitan Planning Organization.





# **MoDOT's Southwest District**

(Note: The following MoDOT projects are located outside the Springfield Metropolitan Planning area boundary.)



P.O. Box 270 Jefferson City, MO 65102

Construction contingency applied to construction cost in the year the project is awarded. Three percent project growth factor compounded annually is applied to right-of-way and construction costs in program years 2, 3, 4, and 5. STATE FISCAL YEAR PROJECT BUDGETING No inflation is applied to the Funding From Other Sources (FFOS) or Payments. 7/2015- 7/2016- 7/2017- 7/2018- 7/2019-Engineering includes PE costs, CE costs and R/W incidentals. Prior Prog. 6/2016 6/2017 6/2018 6/2019 6/2020 County: Barry Pavement and safety improvements from Rte. 76 to Rte. 39. \$606,000 Open Container 173 0 Engineering: MO 248 Route: Job No.: 7S2210B R/W: Length: 14.14 MPO: N Construction: 1,479 0 0 Fund Cat: Taking Care Of System Fed: **1.321** State: 331 Local: FFOS: 606 0 0 0 Low Type Resurfacing Awd Date: Summer 15 Anticipated Fed Cat: S.T.P. Payments: 0 TIP#: Future Cost: Estimate Total 1,656 **Barry** ADA improvements from 5th Street to 17th Street in Cassville, \$594,000 Statewide County: 368 0 0 0 Engineering: Route: BU 37 Transportation Enhancement funds. 7P2193D R/W: 127 Job No.: 0.81 MPO: N Length: Construction: 873 0 0 Fund Cat: Taking Care Of System Fed: 1,094 State: 274 Local: FFOS: 594 Awd Date: Sec Cat: N- Ada Trans Spring 16 Anticipated Fed Cat: S.T.P. Payments: 0 0 TIP #: Future Cost: Estimate Total: 1.370 County: Barry Pavement improvements from Rte. 37 to Rte. 14. \$75,683 Aurora STP Urban funds. 104 0 0 225 0 Engineering: US 60 Route: Job No.: 7P2220B R/W: 18.78 MPO: N Length: 3,314 0 0 Construction: Fund Cat: Taking Care Of System Fed: 2.831 708 State: Local: 0 0 0 FFOS: 75 NHPP Sec Cat: Thin Lift Overlay Awd Date: Fall 15 Anticipated Fed Cat: Payments: 0 TIP#: Estimate Total 3,643 Future Cost: County: Barry Pavement and safety improvements from Bus. 37 to Rte. 112. 93 0 Engineering: 36 0 0 MO 76 Route: **8S2463** R/W· Job No.: Length: 1.39 MPO: N Construction: 297 Fund Cat: Taking Care Of System 267 State: 66 Fed: Local: FFOS: 0 0 0 0 Anticipated Fed Cat: Sec Cat: Thin Lift Overlay Awd Date: Summer 15 S.T.P. Payments: 0 TIP#: Estimate Total: 426 Future Cost: Barry Pavement and safety improvements from Rte. 97 to Rte. 37. County: 29 0 0 0 Engineering: Route: RT B 0 7S2210C R/W: Job No.: 4.68 MPO: N Length: Construction: 508 Fund Cat: Taking Care Of System Fed: 429 State: 108 Local: FFOS: 0 0 0 0 Sec Cat: Low Type Resurfacing Awd Date: Fall 15 Anticipated Fed Cat: S.T.P. 0 Payments: TIP#: Future Cost: Estimate Total 541

Jun-10-2015 Section 4 - 1 District Southwest Dollars in Thousands

 $<sup>{}^*\</sup> Subject\ to\ the\ approval\ of\ the\ Transportation\ Improvement\ Plan\ by\ the\ governing\ Metropolitan\ Planning\ Organization.$ 



P.O. Box 270 Jefferson City, MO 65102

Construction contingency applied to construction cost in the year the project is awarded. Three percent project growth factor compounded annually is applied to right-of-way and construction costs in program years 2, 3, 4, and 5. STATE FISCAL YEAR PROJECT BUDGETING No inflation is applied to the Funding From Other Sources (FFOS) or Payments. 7/2015- 7/2016- 7/2017- 7/2018- 7/2019-Engineering includes PE costs, CE costs and R/W incidentals. 6/2016 6/2017 6/2019 Prior Prog. 6/2018 6/2020 County: Bates Job Order Contracting for pavement repair from the Cass County line to Rte. 54 in Engineering: 0 IS 49 Route: Vernon County. Job No.: 013002W R/W: Length: 44.82 MPO: N Construction: 40 0 0 Fund Cat: Statewide Interstate And Major Bridge State: Fed: Local: FFOS: 0 0 0 Sec Cat: Preventive Maint Awd Date: Winter 16 Anticipated Fed Cat: NHPP Payments: 0 TIP#: Future Cost: Estimate Total Various improvements from Cass County to I-44 as part of the upgrade to I-49. County: **Bates** 264 10 10 10 20 694 Engineering: IS 49 Route: Amendment 3 new major project. 7P0797 R/W: 0 0 0 Job No.: 100.75 MPO: N Length: 6.974 Construction: 0 0 0 Fund Cat: Amendment 3 FFOS: 0 Awd Date: 2020 Anticipated Fed Cat: **NHPP** Federal Oversight Sec Cat: System Expansion Payments: 0 Future Cost: TIP#: Estimate Total 7,982 County: **Bates** Pavement and safety improvements from Rte. BB west of Appleton City to 0.2 mile west of 0 0 153 0 Engineering: MO 52 Route: Rte. 13 near Deepwater. Job No.: 7P3077 R/W: 24.98 MPO: N Length: 2,836 0 Construction: Fund Cat: Taking Care Of System Fed: 2.391 598 State: Local: 0 0 0 FFOS: S.T.P. Sec Cat: Thin Lift Overlay Awd Date: Fall 15 Anticipated Fed Cat: Payments: 0 2,989 TIP#: Future Cost: Estimate Total: Pavement improvements of the northbound lanes from 0.2 mile north of Mt. Olivet Road County: **Benton** 0 Engineering: 20 0 0 **US 65** to 0.4 mile south of Rte. 52 west junction, and on the southbound lanes at Rte. 52 Route: 7P3030 R/W· Job No.: interchange. Length: 6.30 MPO: N Construction: 290 Fund Cat: Taking Care Of System 248 State: 62 Local: FFOS: 0 0 0 Sec Cat: **Preventive Maint** Awd Date: Summer 15 Anticipated Fed Cat: NHPP Payments: 0 TIP#: 314 Future Cost: Estimate Total: Benton Pavement improvements from Rte. AA in Benton County to Rte. 32 in Buffalo. County: 34 186 0 0 0 Engineering: Route: US 65 7P3037 R/W: Job No.: 33.72 MPO: N Length: Construction: 4,040 Fund Cat: Taking Care Of System Fed: 3.381 State: **845** Local: FFOS: 0 0 0 Anticipated Fed Cat: Sec Cat: Thin Lift Overlay Awd Date: Fall 15 NHPP 0 Payments: TIP#: Future Cost: Estimate Total 4,260

Jun-10-2015 Section 4 - 2 District Southwest Dollars in Thousands

<sup>\*</sup> Subject to the approval of the Transportation Improvement Plan by the governing Metropolitan Planning Organization.



P.O. Box 270 Jefferson City, MO 65102

Construction contingency applied to construction cost in the year the project is awarded. Three percent project growth factor compounded annually is applied to right-of-way and construction costs in program years 2, 3, 4, and 5. STATE FISCAL YEAR PROJECT BUDGETING No inflation is applied to the Funding From Other Sources (FFOS) or Payments. 7/2015- 7/2016- 7/2017- 7/2018- 7/2019-Engineering includes PE costs, CE costs and R/W incidentals. Prior Prog. 6/2016 6/2017 6/2018 6/2019 6/2020 County: Benton Pavement and safety improvements from Rte. 52 west junction to 0.7 mile north of Rte. 52 Engineering: 24 149 0 **US 65** east junction. \$127,000 Open Container funds. Route: 17 Job No.: 7P3040 R/W: Length: 4.29 MPO: N Construction: 2,440 0 0 Fund Cat: Taking Care Of System AC-State: 2.071 State: **518** Local: FFOS: 127 0 0 0 Sec Cat: Thin Lift Overlay Awd Date: Fall 15 Anticipated Fed Cat: NHPP Payments: 0 TIP#: Future Cost: Estimate Total 2,630 **Benton** Pavement improvements from 0.2 mile south of Rte. MM to Rte. AA. County: 12 68 0 0 0 Engineering: Route: US 65 8P2291 R/W: Job No.: 8.53 MPO: N Length: Construction: 1,218 0 Fund Cat: Taking Care Of System Fed: 1,028 258 Local: State: FFOS: Thin Lift Overlay Awd Date: Fall 15 Anticipated Fed Cat: NHPP Payments: 0 TIP #: Future Cost: Estimate Total: 1,298 County: Christian Pavement improvements from Rte. 125 to Rte. UU. 25 20 1 1 1 Engineering: RT T Route: Job No.: 8S2237 R/W: 0 10.14 MPO: N Length: 0 718 Construction: Fund Cat: Taking Care Of System Fed: 42 Local: State: 0 0 0 FFOS: Anticipated Fed Cat: S.T.P. Sec Cat: Thin Lift Overlay Awd Date: 2020 Payments: 0 767 TIP#: Future Cost: Estimate Total County: Dade Bridge improvements over Stockton Lake. Project involves bridge A2929. 520 0 Engineering: 382 0 0 RT H Route: 7S3005 R/W· Job No.: Length: 0.29 MPO: N Construction: 2,456 Fund Cat: Statewide Interstate And Major Bridge 568 AC-State: **2,270** State: Local: FFOS: 0 0 Sec Cat: Rehab And Reconst Awd Date: Fall 15 Anticipated Fed Cat: **NHPP** Payments: 0 TIP#: 3,358 Future Cost: Estimate Total: **Dallas** Pavement improvements from north of Rte. 32 to south of Truman Road in Buffalo. County: 12 0 0 0 Engineering: Route: US 65 0 7P3038 R/W: Job No.: 0.93 MPO: N Length: Construction: 239 Fund Cat: Major Projects & Emerging Needs Fed: 201 State: 50 Local: FFOS: 0 0 0 0 Anticipated Fed Cat: Sec Cat: Thin Lift Overlay Awd Date: Fall 15 NHPP 0 Payments: TIP#: Future Cost: Estimate Total 255

Jun-10-2015 Section 4 - 3 District Southwest Dollars in Thousands

<sup>\*</sup> Subject to the approval of the Transportation Improvement Plan by the governing Metropolitan Planning Organization.

Jefferson City, MO 65102



TIP#:

### 2016-2020 Highway and Bridge Construction Schedule

P.O. Box 270

Construction contingency applied to construction cost in the year the project is awarded. Three percent project growth factor compounded annually is applied to right-of-way and construction costs in program years 2, 3, 4, and 5. STATE FISCAL YEAR PROJECT BUDGETING No inflation is applied to the Funding From Other Sources (FFOS) or Payments. 7/2015- 7/2016- 7/2017- 7/2018- 7/2019-Engineering includes PE costs, CE costs and R/W incidentals. Prior Prog. 6/2016 6/2017 6/2018 6/2019 6/2020 County: **Dallas** ADA improvements at various locations in Buffalo. \$149,000 Statewide Transportation Engineering: 11 80 0 **US 65** Enhancement funds. Route: Job No.: 7P3038B R/W: Length: 0.93 MPO: N Construction: 283 0 0 Fund Cat: Taking Care Of System Fed: 291 State: 73 Local: FFOS: 149 0 0 0 Sec Cat: N- Ada Trans Awd Date: Winter 16 Anticipated Fed Cat: S.T.P. Payments: 0 TIP#: Future Cost: Estimate Total 375 Greene Pavement improvements from 0.6 mile north to 0.5 mile south of Rtes. 125/CC. County: 0 0 0 Engineering: Route: US 65 7P2212C R/W: Job No.: 1.11 MPO: N Length: 69 Construction: 0 0 Fund Cat: Taking Care Of System State: 15 Local: Fed: 58 FFOS: Anticipated Fed Cat: Sec Cat: Preventive Maint Awd Date: Summer 15 NHPP Payments: 0 TIP #: Future Cost: Estimate Total: County: Greene Pavement improvements from Pomme de Terre River to Rte. KK. 188 1 1 Engineering: US 65 Route: 7P2212D Job No.: R/W: 0 0 Length: 6.39 MPO: N 0 2,764 Construction: Fund Cat: Taking Care Of System Fed: **2,364** State: **591** Local: 0 0 FFOS: 0 Sec Cat: Thin Lift Overlay Awd Date: 2019 Anticipated Fed Cat: **NHPP** Federal Oversight Payments: 0 TIP #: Future Cost: Estimate Total: 2,957 County: Henry Pavement improvements from north of Deer Run Avenue in Clinton to County Road NE 55 0 Engineering: 342 0 0 MO 13 301 in St. Clair County. Route: 7P3010 R/W· Job No.: Length: 13.56 MPO: N Construction: 4,929 Fund Cat: Taking Care Of System Fed: **4,217** State: 1,054 Local: FFOS: 0 0 Sec Cat: Thin Lift Overlay Awd Date: Summer 15 Anticipated Fed Cat: NHPP Payments: 0 TIP#: Estimate Total: Future Cost: 5,326 Henry Pavement improvements from Rte. 7 to Rte. 18. County: 19 0 0 0 Engineering: Route: BU 13 7P3031 R/W: 0 Job No.: 1.52 MPO: N Length: Construction: 329 Fund Cat: Taking Care Of System AC-State: 278 State: 70 Local: FFOS: 0 0 0 0 Sec Cat: Thin Lift Overlay Awd Date: Fall 15 Anticipated Fed Cat: NHPP 0 Payments:

Future Cost:

Estimate Total

354

<sup>\*</sup> Subject to the approval of the Transportation Improvement Plan by the governing Metropolitan Planning Organization.



TIP#:

### 2016-2020 Highway and Bridge Construction Schedule

P.O. Box 270 Jefferson City, MO 65102

0

Construction contingency applied to construction cost in the year the project is awarded. Three percent project growth factor compounded annually is applied to right-of-way and construction costs in program years 2, 3, 4, and 5. STATE FISCAL YEAR PROJECT BUDGETING No inflation is applied to the Funding From Other Sources (FFOS) or Payments. 7/2015- 7/2016- 7/2017- 7/2018- 7/2019-Engineering includes PE costs, CE costs and R/W incidentals. 6/2016 Prior Prog. 6/2017 6/2018 6/2019 6/2020 County: Henry ADA improvements at various locations on 2nd Street from Rte. 13 to Ohio Street and on Engineering: 102 0 BU 13 Rte. 18 (Ohio Street) from 2nd Street to Rte. 13 in Clinton. \$76,000 Statewide Route: Job No.: 7P3031B Transportation Enhancement funds. R/W: Length: 2.72 MPO: N Construction: 314 0 0 Fund Cat: Taking Care Of System 83 Fed: 334 State: Local: FFOS: 76 0 0 0 Sec Cat: N- Ada Trans Awd Date: Winter 16 Anticipated Fed Cat: S.T.P. Payments: 0 TIP#: Future Cost: Estimate Total Henry Pavement improvements on the southbound lanes from Rte. 52 south junction to NE 1270 County: Engineering: 42 0 0 0 MO 13 Route: Road and the northbound lanes from Rte. 52 to 0.5 mile south of Rte. 7. 7P3034 R/W: Job No.: 10.77 MPO: N Length: Construction: 643 0 0 Fund Cat: Taking Care Of System Fed: **548** State: 137 Local: FFOS: Anticipated Fed Cat: Sec Cat: Preventive Maint Awd Date: Summer 15 NHPP Payments: 0 TIP #: Future Cost: Estimate Total: County: Henry Pavement improvements from County Road 1300 to Rte. 7 in Clinton. 13 0 0 114 0 Engineering: MO 13 Route: Job No.: 7P3035 R/W: 11.41 MPO: N Length: 1,681 0 Construction: Fund Cat: Taking Care Of System AC-State: 1.436 359 State: Local: 0 0 0 FFOS: 0 NHPP Sec Cat: Thin Lift Overlay Awd Date: Fall 15 Anticipated Fed Cat: Payments: 0 TIP#: Estimate Total 1.808 Future Cost: County: Henry Pavement improvements on Ohio Street from Bus. 13 (2nd Street) to Rte. 7 in Clinton. 0 Engineering: 14 0 0 MO 18 Route: 7S3033 R/W· Job No.: Length: 1.20 MPO: N Construction: 256 Fund Cat: Taking Care Of System 53 AC-State: 217 State: Local: FFOS: 0 0 Sec Cat: Thin Lift Overlay Awd Date: Fall 15 Anticipated Fed Cat: S.T.P. Payments: 0 TIP#: Future Cost: Estimate Total: Henry Pavement improvements from east of Rte. B near Creighton to east of Rte. 18 in Clinton. County: 66 509 0 0 0 Engineering: Route: **MO** 7 7P3047 R/W: Job No.: 21.24 MPO: N Length: Construction: 8,960 Fund Cat: Taking Care Of System Fed: 7.575 State: 1.894 Local: FFOS: 0 0 0 Anticipated Fed Cat: Sec Cat: Thin Lift Overlay Awd Date: Fall 15 NHPP

Future Cost:

Jun-10-2015 Section 4 - 5 District Southwest Dollars in Thousands

Estimate Total

Payments:

9.535

 $<sup>{}^*\</sup> Subject\ to\ the\ approval\ of\ the\ Transportation\ Improvement\ Plan\ by\ the\ governing\ Metropolitan\ Planning\ Organization.$ 



P.O. Box 270 Jefferson City, MO 65102

Construction contingency applied to construction cost in the year the project is awarded. Three percent project growth factor compounded annually is applied to right-of-way and construction costs in program years 2, 3, 4, and 5. STATE FISCAL YEAR PROJECT BUDGETING No inflation is applied to the Funding From Other Sources (FFOS) or Payments. 7/2015- 7/2016- 7/2017- 7/2018- 7/2019-Engineering includes PE costs, CE costs and R/W incidentals. 6/2016 6/2017 Prior Prog. 6/2018 6/2019 6/2020 County: Hickory ADA improvements at various locations in Weaubleau. \$22,000 Statewide Transportation 67 0 Engineering: **US 54** Enhancement funds. Route: Job No.: 7P3029B R/W: Length: 0.97 MPO: N Construction: 183 0 0 Fund Cat: Taking Care Of System Fed: 201 State: 50 Local: FFOS: 22 0 0 0 Sec Cat: N- Ada Trans Awd Date: Winter 16 Anticipated Fed Cat: S.T.P. Payments: 0 TIP#: Future Cost: Estimate Total 253 Hickory Pavement improvements from Rte. D to 1.8 mile east of Rte. BB. County: 124 2 145 0 0 Engineering: Route: **US 54** 7S2211 R/W: 0 Job No.: 189.56 MPO: N Length: Construction: 2,573 0 Fund Cat: Taking Care Of System Fed: **2,176** 544 Local: State: FFOS: 0 Low Type Resurfacing Anticipated Fed Cat: Awd Date: Fall 16 S.T.P. Payments: 0 TIP #: 25H-09 Future Cost: Estimate Total: 2,844 County: Jasper Railroad crossing safety improvements at Rte. YY in Carl Junction. \$76,000 STP Rail 30 1 1 1 27 Engineering: MO 171 Route: Safety and \$19,000 Grade Crossing Safety Account. Job No.: 7S2230 R/W: 0 0.81 MPO: Y Length: 107 0 Construction: Fund Cat: Safety Fed: 124 State: 14 Local: 0 0 0 95 FFOS: 2020 Anticipated Fed Cat: Sec Cat: Safety Awd Date: Safety Payments: 0 TIP#: 09HS-12 Future Cost: Estimate Total: Jasper County: Pavement improvements from south of Rte. 171 to south of Murphy Boulevard in Joplin. 21 0 Engineering: 52 0 0 MO 43 Route: 7P2220C R/W· Job No.: Length: 2.87 MPO: Y Construction: 762 Fund Cat: Taking Care Of System 162 Fed: 652 State: Local: FFOS: 0 0 0 0 Sec Cat: Thin Lift Overlay Awd Date: Fall 15 Anticipated Fed Cat: S.T.P. Payments: 0 TIP#: 07HS-12 Estimate Total: Future Cost: Jasper Payement improvements on various sections from 1.25 miles east of Rte. 37 to 0.5 mile east County: 20 63 670 0 Engineering: Route: IS 44 of Jasper County line and from 1 mile west of Rte. 97 to 1.15 miles east of Rtes. Z/O near 713073 R/W: 0 0 Job No.: Halltown. 27.72 MPO: N Length: Construction: 11,882 Fund Cat: Statewide Interstate And Major Bridge Fed: 11.372 State: **1.263** Local: FFOS: 0 0 0 Anticipated Fed Cat: Sec Cat: Preventive Maint Awd Date: 2018 NHPP 0 Payments: TIP#: Future Cost: Estimate Total: 12.635

Jun-10-2015 Section 4 - 6 District Southwest Dollars in Thousands

<sup>\*</sup> Subject to the approval of the Transportation Improvement Plan by the governing Metropolitan Planning Organization.



P.O. Box 270 Jefferson City, MO 65102

Construction contingency applied to construction cost in the year the project is awarded. Three percent project growth factor compounded annually is applied to right-of-way and construction costs in program years 2, 3, 4, and 5. STATE FISCAL YEAR PROJECT BUDGETING No inflation is applied to the Funding From Other Sources (FFOS) or Payments. 7/2015- 7/2016- 7/2017- 7/2018- 7/2019-Engineering includes PE costs, CE costs and R/W incidentals. Prior Prog. 6/2016 6/2017 6/2018 6/2019 6/2020 County: Jasper Bridge improvements over the BNSF Railroad and Spring River. Project involves bridges Engineering: 100 200 418 Route: IS 49 A3556 and A3557. Job No.: 7P3000 R/W: Length: 0.29 MPO: N Construction: 0 3,787 0 Fund Cat: Statewide Interstate And Major Bridge Fed: 4.054 State: 451 Local: FFOS: 0 A 0 NHPP Federal Oversight Rehab And Reconst Awd Date: 2018 Anticipated Fed Cat: Payments: 0 TIP #: Estimate Total: 4,505 Future Cost: Rail crossing improvements on Carnation Drive at BNSF Railway and on Rte. K (Elliot County: Lawrence Engineering: 19 12 77 235 0 Street) at the BNSF and MNA Railways in Aurora. Close at-grade crossings on Morgan MO 39 Route: Avenue and McNatt Avenue, \$2,700,000 STP Rail Safety, \$300,000 Grade Crossing Safety R/W: 0 306 0 Job No.: 7T0043 Account. Construction: 0 0 4.616 0.54 Length: MPO: N Fund Cat: Safety Fed: **4.198** State: 1.048 Local: FFOS: 205 2,795 **S.T.P.** Federal Oversight Sec Cat: Safety Awd Date: **2018** Anticipated Fed Cat: Payments: 0 TIP #: 5,265 Future Cost: Estimate Total County: Lawrence Pavement and safety improvements from I-44 to Carnation Dr. in Aurora and on Rte. M 93 50 179 0 0 Engineering: MO 39 from Rte. 96 to Rte. 174. \$208,000 Open Container funds. Route: Job No.: 8S2272 R/W: 0 26.25 MPO: N Length: 1.979 0 Construction: Fund Cat: Taking Care Of System Fed: 1.767 441 State: Local: 0 0 0 FFOS: 208 S.T.P. Sec Cat: Thin Lift Overlay Awd Date: Fall 16 Anticipated Fed Cat: Payments: 0 0 TIP#: Estimate Total: 2,301 Future Cost: Eastbound bridge improvement over Spring River. Project involves bridge A0977. County: Lawrence 0 Engineering: 100 263 0 **IS 44** Route: Job No.: 713049 R/W· 0.14 Length: MPO: N Construction: 2,678 Fund Cat: Taking Care Of System Fed: **2.737** State: 304 Local: FFOS: 0 0 0 Fall 16 Anticipated Fed Cat: NHPP Federal Oversight Sec Cat: Rehab And Reconst Awd Date: Payments: 0 TIP#: Future Cost: Estimate Total: 3.041 Lawrence Pavement improvements on various sections from east of Jasper County line to west of County: 2 4 47 0 Engineering: Route: IS 44 Rte. 97. 0 713074 R/W: 0 Job No.: 27.09 MPO: N Length: Construction: 832 Fund Cat: Statewide Interstate And Major Bridge Fed: 797 State: 88 Local: FFOS: 0 0 0 Anticipated Fed Cat: Sec Cat: Preventive Maint Awd Date: 2018 NHPP 0 Payments: TIP#: Future Cost: Estimate Total 885

Jun-10-2015 Section 4 - 7 District Southwest Dollars in Thousands

<sup>\*</sup> Subject to the approval of the Transportation Improvement Plan by the governing Metropolitan Planning Organization.



P.O. Box 270 Jefferson City, MO 65102

Construction contingency applied to construction cost in the year the project is awarded. Three percent project growth factor compounded annually is applied to right-of-way and construction costs in program years 2, 3, 4, and 5. STATE FISCAL YEAR PROJECT BUDGETING No inflation is applied to the Funding From Other Sources (FFOS) or Payments. 7/2015- 7/2016- 7/2017- 7/2018- 7/2019-Engineering includes PE costs, CE costs and R/W incidentals. Prior Prog. 6/2016 6/2017 6/2018 6/2019 6/2020 County: Lawrence Pavement improvements from Rte. 14 in Marionville to County Road 194 near Republic. 12 101 0 Engineering: **US 60** Route: Job No.: 7P3039 R/W: Length: 9.41 MPO: N Construction: 1,980 0 0 Fund Cat: Taking Care Of System Fed: **1.665** State: **416** Local: FFOS: 0 0 0 Sec Cat: Thin Lift Overlay Awd Date: Fall 15 Anticipated Fed Cat: NHPP Payments: 0 TIP#: Future Cost: Estimate Total 2,093 Lawrence Pavement and safety improvements from I-44 to Rte. 86. \$851,000 Open Container funds. County: 123 281 0 0 0 Engineering: MO 97 Route: 7S2210 R/W: Job No.: 23.14 MPO: N Length: Construction: 2,260 0 Fund Cat: Taking Care Of System Fed: **2,033** 508 Local: State: FFOS: 851 Low Type Resurfacing Awd Date: Fall 15 Anticipated Fed Cat: S.T.P. Payments: 0 0 TIP #: Future Cost: Estimate Total: 2,664 County: McDonald Job Order Contracting for pavement repair from Rte. 59 to 0.7 mile south of Rte. H. 0 5 0 0 Engineering: IS 49 Route: Job No.: 0I3002Y R/W: 10.74 MPO: N Length: 60 0 0 Construction: Fund Cat: Statewide Interstate And Major Bridge Fed: 59 State: Local: 0 0 0 FFOS: Anticipated Fed Cat: NHPP Sec Cat: **Preventive Maint** Awd Date: Winter 16 Payments: 0 TIP#: Estimate Total Future Cost: County: **McDonald** Pavement improvements from Rte. 59 near Goodman to 1.6 miles south of Rte. 76 in Engineering: 22 160 0 0 IS 49 Route: Anderson. 713072 R/W· Job No.: 0 Length: 6.64 MPO: N Construction: 2,791 Fund Cat: Statewide Interstate And Major Bridge 298 Fed: **2,675** State: Local: FFOS: 0 0 0 Sec Cat: **Preventive Maint** Awd Date: Fall 16 Anticipated Fed Cat: **NHPP** Payments: 0 0 TIP#: 2,973 Future Cost: Estimate Total: County: McDonald Roadway improvements from Pineville to the Arkansas State line (Bella Vista). 2,713 10,699 2 2 2 2 Engineering: **US 71** Construction funding from 7P2157. \$12,017,701 SAFETEA-LU earmark DEMO ID Route: Job No.: 7P0601 MO118. Amendment 3 new major project. 0 R/W: 0 4,610 4.93 Length: MPO: N Construction: 0 13,777 Fund Cat: Amendment 3 Fed: 13.201 State: 3.297 Local Awd Date: 2020 Anticipated Fed Cat: **NHPP** Federal Oversight Sec Cat: System Expansion FFOS: 0 0 0 25,001 -TIP#: Future Cost: Estimate Total: 31,807 0 Payments: 50,000

Jun-10-2015 Section 4 - 8 District Southwest Dollars in Thousands

<sup>\*</sup> Subject to the approval of the Transportation Improvement Plan by the governing Metropolitan Planning Organization.



P.O. Box 270 Jefferson City, MO 65102

Construction contingency applied to construction cost in the year the project is awarded. Three percent project growth factor compounded annually is applied to right-of-way and construction costs in program years 2, 3, 4, and 5. STATE FISCAL YEAR PROJECT BUDGETING No inflation is applied to the Funding From Other Sources (FFOS) or Payments. 7/2015- 7/2016- 7/2017- 7/2018- 7/2019-Engineering includes PE costs, CE costs and R/W incidentals. 6/2016 Prior Prog. 6/2017 6/2018 6/2019 6/2020 County: Newton Job Order Contracting for pavement repair from the Oklahoma State line to Rte. 360 in 16 0 Engineering: IS 44 Route: Greene County. Job No.: 013002N R/W: Length: 69.11 MPO: Y Construction: 200 0 0 Fund Cat: Statewide Interstate And Major Bridge 195 Fed: State: 21 Local: FFOS: A 0 0 0 Sec Cat: Preventive Maint Awd Date: Winter 16 Anticipated Fed Cat: NHPP Payments: 0 TIP#: Future Cost: Estimate Total 216 St. Clair Pavement improvements on the southbound lanes from the Henry County line to NE 201 County: 1 1 1 51 Engineering: MO 13 Route: Road. 7P3034B R/W: Job No.: 0 1.27 MPO: N Length: 886 Construction: 0 Fund Cat: Taking Care Of System 754 **187** Local: Fed: State: FFOS: Thin Lift Overlay Awd Date: 2020 Anticipated Fed Cat: NHPP Payments: 0 TIP #: Future Cost: Estimate Total 941 County: St. Clair Pavement improvements from 0.5 mile north of NE 1000 Road to SE 1300 Road. 123 2 150 2 0 Engineering: MO 13 Route: Job No.: 7S2232 R/W: 0 0 22.70 MPO: N Length: 2,751 0 0 Construction: Fund Cat: Taking Care Of System Fed: 2.325 580 State: Local: 0 FFOS: 0 0 Anticipated Fed Cat: S.T.P. Sec Cat: Low Type Resurfacing Awd Date: 2018 Payments: 0 TIP#: 49HS-11 Future Cost: 3.028 Estimate Total: County: St. Clair ADA improvements at various locations in Appleton City. \$120,000 Statewide 0 Engineering: 22 0 0 MO 52 Route: Transportation Enhancement funds. 7P3081 R/W· Job No.: 1 Length: 0.91 MPO: N Construction: 167 Fund Cat: Taking Care Of System 153 37 AC-State: State: Local: FFOS: 120 0 0 Sec Cat: N- Ada Trans Awd Date: Winter 16 Anticipated Fed Cat: S.T.P. Payments: 0 TIP#: Future Cost: Estimate Total: St. Clair Pavement improvements from Rte. MM in St. Clair County to Rte. D in Preston. County: 33 240 0 0 0 Engineering: Route: **US 54** 7P3029 R/W: Job No.: 22.74 MPO: N Length: Construction: 4.041 Fund Cat: Taking Care Of System Fed: **3.425** State: 856 Local: FFOS: 0 0 0 Anticipated Fed Cat: Sec Cat: Thin Lift Overlay Awd Date: Fall 15 NHPP 0 Payments: TIP#: Future Cost: Estimate Total 4,314

Jun-10-2015 Section 4 - 9 District Southwest Dollars in Thousands

<sup>\*</sup> Subject to the approval of the Transportation Improvement Plan by the governing Metropolitan Planning Organization.



P.O. Box 270 Jefferson City, MO 65102

Construction contingency applied to construction cost in the year the project is awarded. Three percent project growth factor compounded annually is applied to right-of-way and construction costs in program years 2, 3, 4, and 5. STATE FISCAL YEAR PROJECT BUDGETING No inflation is applied to the Funding From Other Sources (FFOS) or Payments. 7/2015- 7/2016- 7/2017- 7/2018- 7/2019-Engineering includes PE costs, CE costs and R/W incidentals. Prior Prog. 6/2016 6/2017 6/2018 6/2019 6/2020 County: Stone High friction surface treatment 0.9 mile south of Table Rock Lake. \$73,000 Open 10 0 Engineering: MO 13 Container funds. Route: Job No.: 7P3021 R/W: Length: 0.34 MPO: N Construction: 73 0 0 Fund Cat: Safety Fed: State: Local: FFOS: 73 0 0 0 Sec Cat: Safety Awd Date: Fall 15 Anticipated Fed Cat: Safety Payments: 0 TIP#: Future Cost: Estimate Total Stone Signal improvements at Kissee Avenue in Kimberling City. County: 2 2 20 20 Engineering: Route: MO 13 8P2391 R/W: 0 0 0 Job No.: 0.20 MPO: N Length: 279 Construction: 0 Fund Cat: Taking Care Of System 259 State: 64 Local: Fed: FFOS: 0 0 **Systems Operations** Awd Date: 2019 Anticipated Fed Cat: NHPP Payments: 0 TIP #: Future Cost: Estimate Total 329 County: Taney Pavement improvements from 0.9 mile north of Rte. 465 to Arkansas State line. 31 294 5 15 Engineering: US 65 Route: 7P3076 Job No.: R/W: 0 17.01 MPO: N Length: 5,530 0 Construction: Fund Cat: Taking Care Of System Fed: **4,700** State: 1,175 Local: 0 0 FFOS: 0 Sec Cat: Thin Lift Overlay Awd Date: 2019 Anticipated Fed Cat: **NHPP** Federal Oversight Payments: 0 TIP #: Future Cost: Estimate Total: 5,875 Tanev Bridge improvements over Bull Shoals Lake. Project involves bridge F0364. County: 241 464 Engineering: 468 0 0 MO 76 Route: Job No.: 8P2226 R/W· 173 0.15 Length: MPO: N Construction: 6,822 State: 1.586 Local: Fund Cat: Taking Care Of System Fed: **6.341** FFOS: 0 0 0 0 Fall 16 Anticipated Fed Cat: NHPP Federal Oversight Sec Cat: Rehab And Reconst Awd Date: Payments: 0 TIP#: Estimate Total: 8,168 Future Cost: Tanev Intersection improvements at Lakeshore Drive near Hollister. County: 11 2 2 7 0 Engineering: Route: MO 76 0 8P2402 R/W: 0 Job No.: 0.10 MPO: N Length: Construction: 81 Fund Cat: Taking Care Of System Fed: 75 State: 17 Local: FFOS: 0 0 0 Anticipated Fed Cat: Sec Cat: **Systems Operations** Awd Date: 2018 S.T.P. 0 Payments: TIP#: Future Cost: Estimate Total 103

 $<sup>{}^*\</sup> Subject\ to\ the\ approval\ of\ the\ Transportation\ Improvement\ Plan\ by\ the\ governing\ Metropolitan\ Planning\ Organization.$ 



Fund Cat: Taking Care Of System

Job No.:

Length:

TIP#:

Various

8P2379

MPO: Y

Awd Date:

0.00

Fund Cat: Safety

Sec Cat: Safety

Route:

### 2016-2020 Highway and Bridge Construction Schedule

P.O. Box 270 Jefferson City, MO 65102

STATE FISCAL YEAR PROJECT BUDGETING

102

0

0

0

0

0

Construction:

R/W:

FFOS:

Payments:

Construction contingency applied to construction cost in the year the project is awarded. Three percent project growth factor compounded annually is applied to right-of-way and construction costs in program years 2, 3, 4, and 5. No inflation is applied to the Funding From Other Sources (FFOS) or Payments.

7/2015- 7/2016- 7/2017- 7/2018- 7/2019-Engineering includes PE costs, CE costs and R/W incidentals. 6/2016 6/2019 Prior Prog. 6/2017 6/2018 6/2020 County: Taney Intersection improvements at Rte. 65 east outer road north of Branson. Engineering: 65 0 Route: RT F Job No.: 8S2400 R/W: Length: 0.20 MPO: N Construction: 315 0 Fund Cat: Major Projects & Emerging Needs AC-State: 304 State: 75 Local: FFOS: 0 0 0 0 **Systems Operations** Awd Date: Winter 16 Anticipated Fed Cat: **NHPP** Payments: 0 TIP#: Future Cost: Estimate Total 444 Various Job Order Contracting for guard cable and guardrail repair at various locations in the County: Engineering: 2 41 0 0 Route: Various rural Southwest District. 7P3008 R/W: Job No.: 0.00 MPO: Y Length: Construction: 525 0

**455** State: **113** Local:

1 una cut.	runing cure or syster			1 ca. 155	State. 110 Eccur.	v	FFOS:	ام	0	0	Λ	Λ	Δ.
Sec Cat:	Routine Maintenance	Awd Date:	2017	Anticipated Fed Cat:	S.T.P.		FFUS:	٠	U	U	U	U	ď
TIP#:	20HS-12		Future Cost:	0	Estimate Total:	572	Payments:	0	0	0	0	0	0
County: Route:	Various Various	Job Order Contra rural Southwest D	0 0	cable and guardrail repair	at various locations in	the	Engineering:	5	2	2	39	0	0
Job No.:	8P2240	Turai Southwest D	isti ict.				R/W:	0	0	0	0	0	0
Length:	<b>0.00</b> MPO:						Construction:	0	0	0	541	0	0
Fund Cat: Sec Cat:	Taking Care Of Syster Routine Maintenance	m Awd Date:	2018	Fed: 468 Anticipated Fed Cat:	State: 116 Local: S.T.P.	0	FFOS:	0	0	0	0	0	0
TIP #:	20HS-14	Awa Bate.	Future Cost:	0	Estimate Total:	589	Payments:	0	0	0	0	0	0
County: Route:	Various Various	Job Order Contra rural Southwest D	0 0	cable and guardrail repair	at various locations in	the	Engineering:	6	43	0	0	0	0
Job No.:	8P2244	Turai Southwest D	istrict.				R/W:	0	0	0	0	0	0
Length:	<b>0.00</b> MPO:						Construction:	0	510	0	0	0	0
Fund Cat: Sec Cat:	Taking Care Of Syster Routine Maintenance	m Awd Date:	Spring 16	AC-State: 442 Anticipated Fed Ca	State: <b>111</b> Local: t: <b>S.T.P.</b>	0	FFOS:	0	0	0	0	0	0
TIP #:	21HS-14	Awd Date.	Future Cost:	0	Estimate Total:	559	Payments:	0	0	0	0	0	0
County:	Various	Replace nonstanda	ard guardrail, in	stallation of guardrail, gu	ard cable and/or access		Engineering:	7	9	0	0	0	0

Winter 16

Future Cost:

restraint cable in the rural Southwest District.

Jun-10-2015 Section 4 - 11 **District Southwest Dollars in Thousands** 

Estimate Total

State:

11 Local:

Safety

Fed:

Anticipated Fed Cat:

100

<sup>\*</sup> Subject to the approval of the Transportation Improvement Plan by the governing Metropolitan Planning Organization.



P.O. Box 270 Jefferson City, MO 65102

Construction contingency applied to construction cost in the year the project is awarded. Three percent project growth factor compounded annually is applied to right-of-way and construction costs in program years 2, 3, 4, and 5. No inflation is applied to the Funding From Other Sources (FFOS) or Payments.

STATE FISCAL YEAR PROJECT BUDGETING 7/2015- 7/2016- 7/2017- 7/2018- 7/2019-Engineering includes PE costs, CE costs and R/W incidentals. 6/2016 Prior Prog. 6/2017 6/2018 6/2019 6/2020 County: Various Safety improvements in the rural Southwest District. 2 13 Engineering: Various Route: Job No.: 8P2386 R/W: Length: 0.00 MPO: Y Construction: 158 0 155 State: Fund Cat: Safety Fed: 18 Local: FFOS: 0 0 0 Sec Cat: Safety Awd Date: 2017 Anticipated Fed Cat: Safety 23HS-14 Payments: 0 TIP#: Future Cost: Estimate Total 177 Vernon Job Order Contracting for pavement repair from Rte. 54 in Vernon County to I-44 in County: 12 0 0 0 Engineering: Route: IS 49 Jasper County. 0I3002X R/W: Job No.: 55.94 MPO: N Length: Construction: 150 0 0 State: Fund Cat: Statewide Interstate And Major Bridge Fed: 146 16 Local: FFOS: Anticipated Fed Cat: Sec Cat: Preventive Maint Awd Date: Winter 16 NHPP Payments: 0 TIP #: Future Cost: Estimate Total: 162 County: Webster Pavement improvements from Rte. CC to Rte. A in Marshfield. 32 0 0 22 0 Engineering: MO 38 Route: Job No.: 8S2457 R/W: 0.58 MPO: N Length: 317 0 0 Construction: Fund Cat: Taking Care Of System Fed: 271 68 State: Local: 0 0 0 FFOS: 0 Anticipated Fed Cat: S.T.P. Sec Cat: Thin Lift Overlay Awd Date: Fall 15 Payments: 0 371 TIP#: Future Cost: Estimate Total County: Webster ADA improvements at various locations from Banning Street to Rte. A in Marshfield. 63 0 Engineering: 0 0 MO 38 \$114,000 Statewide Transportation Enhancement funds. Route: 8S2457C R/W· Job No.: 1 Length: 0.59 MPO: N Construction: 159 Fund Cat: Taking Care Of System 179 State: 44 Fed: Local: FFOS: 0 0 114 Sec Cat: N- Ada Trans Awd Date: Winter 16 Anticipated Fed Cat: S.T.P. Payments: 0 0 TIP#: 231 Future Cost: Estimate Total: Webster Job Order Contracting for pavement repair in Webster County. County: 9 0 0 0 Engineering: Route: IS 44 0I3002P R/W: Job No.: 20.76 MPO: N Length: Construction: 100 Fund Cat: Statewide Interstate And Major Bridge Fed: 98 State: 11 Local: FFOS: 0 0 0 0 Sec Cat: Preventive Maint Awd Date: Winter 16 Anticipated Fed Cat: NHPP 0 Payments: TIP#: Future Cost: Estimate Total 109

Jun-10-2015 Section 4 - 12 **District Southwest Dollars in Thousands** 

<sup>\*</sup> Subject to the approval of the Transportation Improvement Plan by the governing Metropolitan Planning Organization.



P.O. Box 270 Jefferson City, MO 65102

Construction contingency applied to construction cost in the year the project is awarded. Three percent project growth factor compounded annually is applied to right-of-way and construction costs in program years 2, 3, 4, and 5. STATE FISCAL YEAR PROJECT BUDGETING No inflation is applied to the Funding From Other Sources (FFOS) or Payments. 7/2015- 7/2016- 7/2017- 7/2018- 7/2019-Engineering includes PE costs, CE costs and R/W incidentals. 6/2016 Prior Prog. 6/2017 6/2018 6/2019 6/2020 County: Webster Pavement improvements on disconnected sections from the Greene County line to 2.3 81 574 Engineering: IS 44 miles east of Rtes. M/J in Conway. Route: Job No.: 713075 R/W: Length: 24.54 MPO: N Construction: 9,433 0 Fund Cat: Statewide Interstate And Major Bridge Fed: 9.080 State: 1.008 Local: FFOS: 0 0 0 Sec Cat: Preventive Maint Awd Date: Fall 16 Anticipated Fed Cat: NHPP Payments: 0 TIP#: Future Cost: Estimate Total 10,088 Webster High friction surface treatment on curves east of Power Line Road. \$81,800 Accelerated County: Engineering: 10 0 0 0 Innovation Deployment (AID) funds and \$12,000 AID credit for testing. Route: **US 60** 7P3071 R/W: Job No.: 0.25 MPO: N Length: Construction: 102 0 0 101 State: 11 Local: Fund Cat: Safety Fed: FFOS: 94 Sec Cat: Safety Awd Date: Fall 15 Anticipated Fed Cat: Safety Payments: 0 0 TIP #: Future Cost: Estimate Total: 114 County: Webster Pavement improvements of Rte. A and Rte. 38 in downtown Marshfield. 25 0 0 0 Engineering: RT A Route: Job No.: 8S2220 R/W: 0.13 MPO: N Length: 65 0 0 Construction: Fund Cat: Taking Care Of System Fed: 15 Local: State: 0 0 0 FFOS: Anticipated Fed Cat: S.T.P. Sec Cat: Thin Lift Overlay Awd Date: Fall 15 Payments: 0 TIP#: Future Cost: Estimate Total County: Webster ADA improvements at various locations on Rte. A and Rte. 38 in Marshfield. \$44,000 0 Engineering: 24 0 0 RT A Statewide Transportation Enhancement funds. Route: 8S2220B R/W· Job No.: 1 Length: 0.13 MPO: N Construction: 57 Fund Cat: Taking Care Of System State: 16 Fed: 66 Local: FFOS: 44 0 0 Sec Cat: N- Ada Trans Awd Date: Winter 16 Anticipated Fed Cat: S.T.P. Payments: 0 0 TIP#: Future Cost: Estimate Total: Webster Pavement improvements from Rte. 38 to Elm Street in Marshfield. County: 32 12 0 0 0 Engineering: Route: RT DD 0 8S2459 R/W: Job No.: 0.79 MPO: N Length: Construction: 141 Fund Cat: Taking Care Of System Fed: 123 State: 30 Local: FFOS: 0 0 0 0 Sec Cat: Thin Lift Overlay Awd Date: Fall 15 Anticipated Fed Cat: S.T.P. 0 Payments: TIP#: Future Cost: Estimate Total 185

Jun-10-2015 Section 4 - 13 District Southwest Dollars in Thousands

<sup>\*</sup> Subject to the approval of the Transportation Improvement Plan by the governing Metropolitan Planning Organization.





P.O. Box 270 Jefferson City, MO 65102

Construction contingency applied to construction cost in the year the project is awarded. Three percent project growth factor compounded annually is applied to right-of-way and construction costs in program years 2, 3, 4, and 5. STATE FISCAL YEAR PROJECT BUDGETING No inflation is applied to the Funding From Other Sources (FFOS) or Payments. 7/2015- 7/2016- 7/2017- 7/2018- 7/2019-Engineering includes PE costs, CE costs and R/W incidentals. 6/2016 6/2017 6/2018 6/2019 Prior Prog. 6/2020 County: Webster ADA improvements at various locations from Rte. 38 to Elm Street in Marshfield. \$51,000 Engineering: 23 0 Route: RT DD Statewide Transportation Enhancement funds. Job No.: 8S2459C R/W: Length: 0.89 MPO: N Construction: 70 0 0 Fund Cat: Taking Care Of System Fed: 76 State: 18 Local: FFOS: 51 0 0 0 Sec Cat: N- Ada Trans Awd Date: Winter 16 Anticipated Fed Cat: S.T.P. Payments: 0 TIP#: Future Cost: Estimate Total County: Webster Bridge improvements over the James River. Project involves bridges R0345 and X0793. Engineering: 2 99 90 0 RT KK Route: 7P3044 R/W: 0 Job No.: 0 0 0.11 MPO: N Length: Construction: 0 1.363 0 Fund Cat: Taking Care Of System Fed: 1,243 State: 311 Local: FFOS: 0 NHPP Rehab And Reconst Awd Date: 2018 Anticipated Fed Cat: Payments: TIP #: Future Cost: Estimate Total: 1,558 County: Webster Relocate and new grade separation from near Hamilton Street in Rogersville to Bus. 60 at 436 292 0 0 Engineering: 0 RT B Farm Road 253, crossing the BNSF Railway. \$2,710,176 Rogersville, \$2,250,000 STP Rail Route: Job No.: 7S3046 Safety, \$750,000 Grade Crossing Safety Account, \$335,824 BNSF Railway. R/W: 1,300 0 Length: 1.40 MPO: N 0 4,746 Construction: Fund Cat: Safety Fed: **2.454** 58 Local: 2,526 State: 0 0 0 FFOS: 1.300 4,746 Awd Date: S.T.P. Sec Cat: Safety Fall 15 Anticipated Fed Cat: Payments: 0 Future Cost: Estimate Total: 6,774 TIP #:

<sup>\*</sup> Subject to the approval of the Transportation Improvement Plan by the governing Metropolitan Planning Organization.

Jun-10-2015 Section 4 - 14 District Southwest





P.O. Box 270 Jefferson City, MO 65102

Construction contingency applied to construction cost in the year the project is awarded. Three percent project growth factor compounded annually is applied to right-of-way and construction costs in program years 2, 3, 4, and 5.

No inflation is applied to the Funding From Other Sources (FFOS) or Payments. Engineering includes PE costs, CE costs and R/W incidentals.

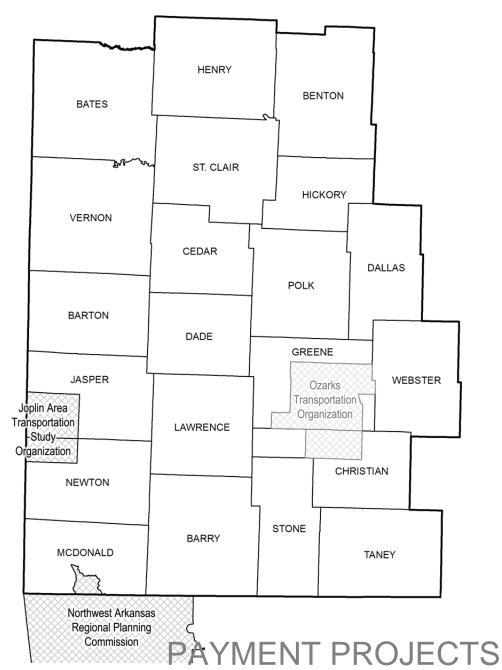
	STA	TE FISCA	L YEAR PE	ROJECT B	UDGETING	G
	Prior	7/2015-	7/2016-	7/2017-	7/2018-	7/2019-
	Prog.	6/2016	6/2017	6/2018	6/2019	6/2020
FFOS:	1,300	7,742	413	2,795	0	95
Total R/W:	5,927	307	306	0	0	0
Total Construction:	0	54,054	26,959	25,853	8,573	22,462
Paybacks:	0	0	0	0	0	0
Sub-Total:	5,927	54,361	27,265	25,853	8,573	22,462
Total Engineering:	13,439	5,304	2,325	1,723	527	3,505
Grand Total:	19,366	59,665	29,590	27,576	9,100	25,967
	_	2016	2017	2018	2019	2020
	State	10,852	4,281	3,750	1,819	4,302
	AC-State	7,171	0	0	0	0
	Local	2,526	0	0	0	0
Su	b-total State	20,549	4,281	3,750	1,819	4,302
Federal						
Sub-t	total Federal	39,116	25,309	23,826	7,281	21,665
	Frand Total	59,665	29,590	27,576	9,100	25,967

Project Count: 68

<sup>\*</sup> Subject to the approval of the Transportation Improvement Plan by the governing Metropolitan Planning Organization.

Jun-10-2015 Section 4 - 1 District Southwest





# **MoDOT's Southwest District**

(Note: The following MoDOT projects are located outside the Springfield Metropolitan Planning area boundary.)



P.O. Box 270 Jefferson City, MO 65102

Construction contingency applied to construction cost in the year the project is awarded. Three percent project growth factor compounded annually is applied to right-of-way and construction costs in program years 2, 3, 4, and 5. STATE FISCAL YEAR PROJECT BUDGETING No inflation is applied to the Funding From Other Sources (FFOS) or Payments. 7/2015- 7/2016- 7/2017- 7/2018- 7/2019-Engineering includes PE costs, CE costs and R/W incidentals. 6/2018 6/2019 **Prior Prog** 6/2016 6/2017 6/2020 Payment to Branson of \$800,000 for multimodal improvements on 76 Country Blvd. from County: Tanev Engineering: 121 89 Rte. 376 to 6th St. \$413,000 Statewide Transportation Enhancement, \$387,000 Southwest **MO 76** Route: District, \$63,025,000 proposed TIFIA, \$12,000,000 Branson, \$190,000 STP-U funds. To be R/W: Job No.: 802373 let by Branso Length: 5.57 MPO: N Construction: 0 Major Projects & Emerging Needs Fed: 16.837 State: 3,018 Local: 6,238 Fund Cat: FFOS: 4,613 10,000 11,000 O Sec Cat: **Enhancements** Awd Date: N/A Anticipated Fed Cat: S.T.P. 50,001 -TIP #: Future Cost: Estimate Total: 26,214 Payments: 5,000 10,000 11,000 75,000 Various Payback beginning in SFY 2008 for Safe and Sound bridges in the rural Southwest County: 0 0 0 Engineering: Various Route: District. Job No.: 5B0800W R/W: 59 Length: 0.00 MPO: N Construction: 0 Fund Cat: Taking Care Of System Fed: State: 37,755 Local Sec Cat: Rehab And Reconst Awd Date: N/A Anticipated Fed Cat: State FFOS: 59 75,001 -TIP #-01SS-12 Future Cost: Estimate Total: 50,535 Payments: 12,721 7,551 7,551 7,551 7,551 7,551 100,000 County: Various On-call work zone enforcement at various locations in the rural Southwest District. 3 0 0 Engineering: Route: Various Job No.: 7P3080 R/W: 0.00 MPO: Y Length: 0 0 Construction: Fund Cat: Safety Fed: 31 State: 3 Local: 0 0 0 FFOS: Anticipated Fed Cat: Sec Cat: Awd Date: N/A Safety Safety 30 Payments: TIP#: 01ITS-14 Future Cost: Estimate Total County: Various Operations and management of Ozarks Traffic ITS in the rural Southwest District. 0 Engineering: 0 0 Various Route: 703001 R/W· Job No.: Length: 0.00 MPO: Y Construction: Fund Cat: Major Projects & Emerging Needs 30 State: Fed: 8 Local: FFOS: 0 0 Sec Cat: **Systems Operations** Awd Date: N/A Anticipated Fed Cat: S.T.P. Payments: 38 TIP#: 01ITS-14 Future Cost: Estimate Total: Various Operations and management of Ozarks Traffic ITS in the rural Southwest District. County: 0 0 0 Engineering: Route: Various **7O3002** R/W: 0 Job No.: 0.00MPO: Y Length: Construction: State: Fund Cat: Major Projects & Emerging Needs Fed: 30 8 Local: FFOS: 0 0 0 Sec Cat: **Systems Operations** Awd Date: N/A Anticipated Fed Cat: S.T.P. 38 0 Payments: TIP#: 01ITS-15 Future Cost: Estimate Total

<sup>\*</sup> Subject to the approval of the Transportation Improvement Plan by the governing Metropolitan Planning Organization.





P.O. Box 270 Jefferson City, MO 65102

Construction contingency applied to construction cost in the year the project is awarded. Three percent project growth factor compounded annually is applied to right-of-way and construction costs in program years 2, 3, 4, and 5. STATE FISCAL YEAR PROJECT BUDGETING No inflation is applied to the Funding From Other Sources (FFOS) or Payments. 7/2015- 7/2016- 7/2017- 7/2018- 7/2019-Engineering includes PE costs, CE costs and R/W incidentals. Prior Prog. 6/2016 6/2017 6/2018 6/2019 6/2020 County: Various On-call work zone enforcement at various locations in the rural Southwest District. Engineering: 0 0 Route: Various Job No.: 8P2378 R/W: Length: 0.00MPO: Y Construction: 0 0 Fund Cat: Safety 19 Fed: State: 2 Local: FFOS: 0 0 0 0 Sec Cat: Safety Awd Date: N/A Anticipated Fed Cat: Safety 20 Estimate Total Payments: 0 TIP#: Future Cost:

<sup>\*</sup> Subject to the approval of the Transportation Improvement Plan by the governing Metropolitan Planning Organization.

Jun-10-2015 Section 4 - 2 District Southwest





P.O. Box 270 Jefferson City, MO 65102

Construction contingency applied to construction cost in the year the project is awarded. Three percent project growth factor compounded annually is applied to right-of-way and construction costs in program years 2, 3, 4, and 5.

No inflation is applied to the Funding From Other Sources (FFOS) or Payments.

Engineering includes PE costs, CE costs and R/W incidentals.

	STA	TE FISCA	L YEAR PE	ROJECT B	UDGETING	G
	Prior	7/2015-	7/2016-	7/2017-	7/2018-	7/2019-
	Prog.	6/2016	6/2017	6/2018	6/2019	6/2020
FFOS:	59	4,613	10,000	11,000	0	0
Total R/W:	59	0	0	0	0	0
Total Construction:	0	0	0	0	0	0
Paybacks:	12,721	12,609	17,619	18,551	7,551	7,551
Sub-Total:	12,780	12,609	17,619	18,551	7,551	7,551
Total Engineering:	121	91	4	1	1	1
Grand Total:	12,901	12,700	17,623	18,552	7,552	7,552
	_	2016	2017	2018	2019	2020
	State	8,579	9,562	7,551	7,551	7,551
	AC-State	0	0	0	0	0
	Local	0	0	6,236	1	1
Su	b-total State	8,579	9,562	13,787	7,552	7,552
Federal						
Sub-t	otal Federal	4,121	8,061	4,765	0	0
G	rand Total	12,700	17,623	18,552	7,552	7,552

Project Count: 6

<sup>\*</sup> Subject to the approval of the Transportation Improvement Plan by the governing Metropolitan Planning Organization.

Jun-10-2015 Section 4 - 1 District Southwest





P.O. Box 270 Jefferson City, MO 65102

Construction contingency applied to construction cost in the year the project is awarded. Three percent project growth factor compounded annually is applied to right-of-way and construction costs in program years 2, 3, 4, and 5.

Engineering includes PE costs, CE costs and R/W incidentals.

Southwest

NON TMA

No inflation is applied to the Funding From Other Sources (FFOS) or Payments.

Total

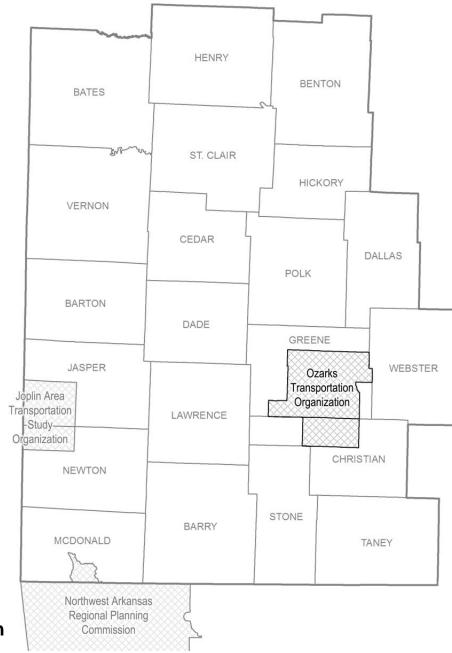
	STA	TE FISCA	L YEAR PI	ROJECT B	UDGETING	G
	Prior	7/2015-	7/2016-	7/2017-	7/2018-	7/2019-
	Prog.	6/2016	6/2017	6/2018	6/2019	6/2020
FFOS:	1,359	12,355	10,413	13,795	0	95
Total R/W:	5,986	307	306	0	0	0
Total Construction:	0	54,054	26,959	25,853	8,573	22,462
Paybacks:	12,721	12,609	17,619	18,551	7,551	7,551
Sub-Total:	18,707	66,970	44,884	44,404	16,124	30,013
Total Engineering:	13,560	5,395	2,329	1,724	528	3,506
Grand Total:	32,267	72,365	47,213	46,128	16,652	33,519
	_	2016	2017	2018	2019	2020
	State	19,431	13,843	11,301	9,370	11,853
	AC-State	7,171	0	0	0	0
	Local	2,526	0	6,236	1	1
Sul	b-total State	29,128	13,843	17,537	9,371	11,854
Federal						
Sub-t	total Federal	43,237	33,370	28,591	7,281	21,665
G	Frand Total	72,365	47,213	46,128	16,652	33,519

Project Count: 74

<sup>\*</sup> Subject to the approval of the Transportation Improvement Plan by the governing Metropolitan Planning Organization.

Jun-10-2015 Section 4 - 1 District Southwest





**MoDOT's Southwest District**TMA: Ozarks Transportation Organization

(Note: The following MoDOT projects are located inside the Springfield Metropolitan Planning area boundary.)

Jefferson City, MO 65102

STATE FISCAL YEAR PROJECT BUDGETING



TIP#:

MO1404

### 2016-2020 Highway and Bridge Construction Schedule

P.O. Box 270

Construction contingency applied to construction cost in the year the project is awarded.

Three percent project growth factor compounded annually is applied to right-of-way and construction costs in program years 2, 3, 4, and 5.

No inflation is applied to the Funding From Other Sources (FFOS) or Payments. 7/2015- 7/2016- 7/2017- 7/2018- 7/2019-Engineering includes PE costs, CE costs and R/W incidentals. 6/2016 6/2017 6/2018 6/2019 Prior Prog. 6/2020 County: Christian ADA improvements at various locations from Ellen Street to Main Street in Nixa and Engineering: 38 0 MO 14 from Church Street to Walnut Street in Ozark. \$240,000 Statewide Transportation Route: Job No.: 0P3011I Enhancement funds. R/W: Length: 0.84 MPO: Y Construction: 240 0 0 Fund Cat: Taking Care Of System 223 Fed: State: 56 Local: FFOS: 240 0 0 0 Sec Cat: N- Ada Trans Awd Date: Winter 16 Anticipated Fed Cat: S.T.P. Payments: 0 TIP#: Future Cost: Estimate Total 279 Christian Intersection improvements at the Rte. 160 (Massey Boulevard) and Rte. 14 (Mount County: 58 Engineering: 389 0 0 0 **MO 14** Vernon Street) intersections in Nixa. \$1,199,514 Cost Share and \$1,307,001 STP Large Route: 8P2219 Urban and \$326,750 Nixa. R/W: 20 Job No.: 0.66 MPO: Y Length: Construction: 2,966 0 Fund Cat: Major Projects & Emerging Needs AC-State: 2,685 353 Local: 317 State: FFOS: 2,824 **System Expansion** Awd Date: Fall 15 Anticipated Fed Cat: S.T.P. Payments: 0 TIP #: NX0906 Future Cost: Estimate Total: 3,433 County: Christian High friction surface treatment on curves near Richwood Road. 0 0 0 Engineering: MO 14 Route: Job No.: 8P2383 R/W: 0.10 MPO: Y Length: 66 0 0 Construction: Fund Cat: Safety Fed: 66 State: 8 Local: 0 0 0 FFOS: Fall 15 Anticipated Fed Cat: Sec Cat: Safety Awd Date: Safety Payments: 0 TIP#: MO1201 Estimate Total Future Cost: County: Greene Signal improvements on Kansas Expressway at Sunset Street and Walnut Lawn Street in 10 83 0 Engineering: 26 0 MO 13 Route: Springfield. 8P2390 R/W· Job No.: Length: 0.40 MPO: Y Construction: 423 Fund Cat: Taking Care Of System Fed: 426 State: 106 Local: FFOS: 0 0 0 Sec Cat: **Systems Operations** Awd Date: 2017 Anticipated Fed Cat: NHPP Payments: 0 TIP#: SP1401 Future Cost: Estimate Total: Greene Pavement improvements from Norton Road to Evergreen Street. County: 16 0 0 0 Engineering: Route: MO 13 0 8P3035 R/W: Job No.: 0.25 MPO: Y Length: Construction: 259 Fund Cat: Taking Care Of System Fed: 220 State: 55 Local: FFOS: 0 0 0 0 Anticipated Fed Cat: Sec Cat: Thin Lift Overlay Awd Date: Fall 15 NHPP 0 Payments:

Future Cost:

Estimate Total

279

<sup>\*</sup> Subject to the approval of the Transportation Improvement Plan by the governing Metropolitan Planning Organization.



TIP#:

### 2016-2020 Highway and Bridge Construction Schedule

P.O. Box 270 Jefferson City, MO 65102

Construction contingency applied to construction cost in the year the project is awarded. Three percent project growth factor compounded annually is applied to right-of-way and construction costs in program years 2, 3, 4, and 5. STATE FISCAL YEAR PROJECT BUDGETING No inflation is applied to the Funding From Other Sources (FFOS) or Payments. 7/2015- 7/2016- 7/2017- 7/2018- 7/2019-Engineering includes PE costs, CE costs and R/W incidentals. Prior Prog. 6/2016 6/2017 6/2018 6/2019 6/2020 County: Greene Bridge improvements over Radio Lane north of Springfield. Project involves bridges 188 0 Engineering: MO 13 Route: 8P3039 Job No.: R/W: Length: 0.03 MPO: Y Construction: 1,326 0 0 Fund Cat: Taking Care Of System 303 AC-State: 1.211 State: Local: FFOS: 0 0 0 Sec Cat: Rehab And Reconst Awd Date: Spring 16 Anticipated Fed Cat: NHPP Payments: 0 TIP#: GR1408 Future Cost: Estimate Total 1,518 Greene Intersection improvements at Rte. AB and at Miller Road in Willard. County: 10 50 121 0 0 Engineering: Route: **US 160** 8P2389 R/W: 0 0 Job No.: 0.40 MPO: Y Length: Construction: 683 0 Fund Cat: Taking Care Of System Fed: 683 State: 171 Local: FFOS: 0 Awd Date: **Systems Operations** 2017 Anticipated Fed Cat: S.T.P. Payments: 0 TIP #: WI1301 Future Cost: Estimate Total County: Greene Job Order Contracting for pavement repair in the Ozarks Transportation Organization 0 0 16 0 Engineering: IS 44 Route: 0I3002O Job No.: R/W: 21.85 MPO: Y Length: 200 0 0 Construction: Fund Cat: Statewide Interstate And Major Bridge Fed: 195 State: 21 Local: 0 0 0 FFOS: 0 NHPP Sec Cat: **Preventive Maint** Awd Date: Winter 16 Anticipated Fed Cat: Payments: 0 TIP#: Future Cost: Estimate Total: 216 Greene Pavement improvements from west of Rte. 266 (Chestnut Expressway) to east of Rte. 125. County: 77 0 Engineering: 531 0 0 **IS 44** \$258,000 Open Container funds. Route: Job No.: 813000 R/W· Length: 17.80 MPO: Y Construction: 7,819 835 Local: Fund Cat: Statewide Interstate And Major Bridge Fed: **7.515** State: FFOS: 258 0 0 0 Fall 15 Anticipated Fed Cat: NHPP Federal Oversight Sec Cat: Rehab And Reconst Awd Date: Payments: 0 TIP#: SP1409 Future Cost: Estimate Total: 8,427 Greene Payement improvements on disconnected sections from 0.5 mile east of Rte. 125 in County: 5 54 0 0 Engineering: Route: IS 44 Strafford to the Webster County line. 813047 R/W: 0 Job No.: 1.52 MPO: Y Length: Construction: 516 Fund Cat: Statewide Interstate And Major Bridge Fed: 517 State: 58 Local: FFOS: 0 0 0 Anticipated Fed Cat: Sec Cat: Preventive Maint Awd Date: Fall 16 NHPP 0 Payments:

Future Cost:

Estimate Total

575

<sup>\*</sup> Subject to the approval of the Transportation Improvement Plan by the governing Metropolitan Planning Organization.



P.O. Box 270 Jefferson City, MO 65102

STATE FISCAL YEAR PROJECT BUDGETING

Construction contingency applied to construction cost in the year the project is awarded.

Three percent project growth factor compounded annually is applied to right-of-way and construction costs in program years 2, 3, 4, and 5.

	is applied to the Fund g includes PE costs, CE			Payments.				Prior Prog.	7/2015- 6/2016	7/2016- 6/2017	7/2017- 6/2018	7/2018- 6/2019	7/2019- 6/2020
County: Route:	Greene LP 44	P 44 Road. \$701,000 Open Container funds.							89	0	0	0	
Job No.:	8P3023	N/					R/W:	0	5	0	U	0	
Length: Fund Cat:	6.42 MPO Safety	: <b>Y</b>		Fed: <b>709</b>	State: <b>81</b> Local		Construction:	0	696	0	0	0	
Sec Cat:	Safety	Awd Date:	Fall 15	Fed: <b>709</b> Anticipated Fed Cat:	State: 81 Local Safety		FFOS:	0	701	0	0	0	
TIP #:	MO1604	Tiwa Bate.	Future Cost:	0	Estimate Total:	852	Payments:	0	0	0	0	0	
County:	Greene	Intersection impre	ovements at Rte.	125.			Engineering:	34	1	1	1	1	
Route: Job No.:	US 60 8P2381						R/W:	ا	0	0	0	0	
Length:	<b>0.20</b> MPO	: <b>Y</b>						اً ا	v	v	0	Ů	22
Fund Cat:	Taking Care Of Syste			Fed: <b>294</b>	State: 73 Local	: 0	Construction:	U	0	0		0	
Sec Cat:	Systems Operations	Awd Date:	2020	Anticipated Fed Cat:	NHPP		FFOS:	0	0	0	0	0	
TIP#:	RG1201		Future Cost:	0	Estimate Total:	401	Payments:	0	0	0	0	0	
County:	· · · · · · · · · · · · · · · · · · ·						Engineering:	4	12	0	0	0	
Route: Job No.:	US 60 8P3031	Republic.					R/W:	0	0	0	0	0	
Length:	<b>1.19</b> MPO	: <b>Y</b>					Construction:	0	211	0	0	0	
Fund Cat:	Taking Care Of Syste	em		Fed: <b>179</b>	State: 44 Local	: 0	FFOS:	0	0	0	0	0	
Sec Cat:	Thin Lift Overlay	Awd Date:	Fall 15	Anticipated Fed Cat:	NHPP			٥					
TIP#:	RP1401		Future Cost:	0	Estimate Total:	227	Payments:	0	0	0	0	0	
County: Route:	Greene US 60	Pavement improv Springfield.	ements from Rte	. 13 (Kansas Expressway)	to 0.7 mile west of Rte.	65 in	Engineering:	0	20	0	0	0	
Job No.:	8P3049	Springheta.					R/W:	0	0	0	0	0	
Length:	<b>4.69</b> MPO						Construction:	0	332	0	0	0	
Fund Cat:	Taking Care Of Syste			Fed: <b>282</b>	State: 70 Local	. 0	FFOS:	0	0	0	0	0	-
Sec Cat:	Preventive Maint	Awd Date:	Fall 15	Anticipated Fed Cat:	NHPP	252	_	ا	0	0	0	0	
TIP #:			Future Cost:		Estimate Total:	352		· ·					
County: Route: Job No.:	Greene US 65 8P0605G			ements from north of Rte. ect involves bridge A3106		ay) to	Engineering: R/W:	202	2,005	0	0	0	
Length:	2.79 MPO	: <b>Y</b>						Ĭ		•	0	Ů	
Fund Cat:				AC-State: 11,613	State: 2,903 Local	. 0	Construction:	0	12,511	0	0	0	
Sec Cat:	System Expansion	Awd Date:	Winter 16	Anticipated Fed Ca	· · · · · · · · · · · · · · · · · · ·		FFOS:	0	0	0	0	0	
TIP#:	SP1410		Future Cost:	0	Estimate Total:	14,718	Payments:	0	0	0	0	0	

<sup>\*</sup> Subject to the approval of the Transportation Improvement Plan by the governing Metropolitan Planning Organization.

Jun-10-2015 Section 4 - 3 **District Southwest TMA Dollars in Thousands** 

Jefferson City, MO 65102

3,445

0

0

0

0

0

0

0

0

0

112

2,967

2,880



0.09

Greene

US 65

8P3036

Sec Cat: System Expansion

1.20

Fund Cat: Taking Care Of System

Rehab And Reconst

SP1112

Fund Cat: Major Projects & Emerging Needs

SP1415

MPO: Y

MPO: Y

Awd Date:

Awd Date:

Length:

Sec Cat:

TIP#:

County:

Job No.:

Length:

TIP#:

Route:

### 2016-2020 Highway and Bridge Construction Schedule

P.O. Box 270

Three percent project growth factor compounded annually is applied to right-of-way and construction costs in program years 2, 3, 4, and 5. STATE FISCAL YEAR PROJECT BUDGETING No inflation is applied to the Funding From Other Sources (FFOS) or Payments. 7/2015- 7/2016- 7/2017- 7/2018- 7/2019-Engineering includes PE costs, CE costs and R/W incidentals. Prior Prog. 6/2016 6/2017 6/2018 6/2019 6/2020 County: Greene Relocate Eastgate Avenue (east outer road) intersection east of Rte. 65. \$1,179,000 75 3 2 158 0 Engineering: OR 65 Springfield, \$100,000 Greene County STP-Urban. Route: Job No.: 8P0850B R/W: 2 Length: 0.14 MPO: Y Construction: 0 2,608 0 Fund Cat: Major Projects & Emerging Needs 31 Local: 1.179 Fed: **1.563** State: FFOS: 0 1,279 0 Sec Cat: **System Expansion** Awd Date: 2018 Anticipated Fed Cat: S.T.P. Payments: TIP#: SP1106 Future Cost: Estimate Total 2,848 Greene Bridge improvements on northbound bridge over Lake Springfield 0.6 mile south of Rte. County: Engineering: 938 723 0 0 0 Route: US 65 60. Project involves bridge A0649. 8P2158 R/W: Job No.: 0 0.82 MPO: Y Length: Construction: 5,185 0 Fund Cat: Taking Care Of System Fed: **4,727** State: 1,181 Local: FFOS: Sec Cat: Rehab And Reconst Awd Date: Winter 16 Anticipated Fed Cat: NHPP Payments: O TIP #: SP1018 Future Cost: Estimate Total: 6.846 Railroad crossing grade separation at Chestnut Expressway and BNSF Railway 0.2 mile Greene County: 584 0 0 429 0 Engineering: west of Rte. 65. \$4,846,523 Cost Share, \$2,000,000 Springfield, \$2,250,000 STP-Rail, BU 65 Route: \$3,173,201 Springfield STP-U, \$750,000 GCSA, \$400,000 Greene Co. STP-U, \$342,877 4,067 R/W: 8P2196 Job No.: **BNSF Railway.** 9,696 0 0 Construction: Length: 0.23 MPO: Y Fund Cat: Major Projects & Emerging Needs Fed: 8.101 State: 1,681 Local: 343 0 0 0 FFOS: 4,067 9,696 NHPP Federal Oversight Sec Cat: **System Expansion** Awd Date: Summer 15 Anticipated Fed Cat: Payments: TIP #: SP1109 Future Cost: Estimate Total Greene Replace southbound bridge over I-44 in Springfield. \$166,134.42 SAFETEA-LU earmark County: 229 Engineering: 80 180 264 0 **US 65** Demo ID MO108. Project involves bridge A2071. Route: Job No.: 8P2293 R/W 0 0

Future Cost:

2018 Anticipated Fed Cat:

**Fall 16** Anticipated Fed Cat:

Future Cost:

Springfield STP-Urban, \$455,823 Springfield.

Jun-10-2015 Section 4 - 4 District Southwest TMA Dollars in Thousands

Estimate Total

State: 793 Local:

Federal Oversight

State: 418 Local:

Federal Oversight

4,493

Estimate Total:

Fed: **3.176** 

Fed: 3.500

Interchange improvements at Rte. YY (Division Street), \$1,519,395 Cost Share, \$1,823,292

NHPP

NHPP

Construction:

FFOS:

R/W:

FFOS:

Payments:

119

105

1.190

918

0

Payments:

Engineering:

Construction:

 $<sup>{}^*\</sup> Subject\ to\ the\ approval\ of\ the\ Transportation\ Improvement\ Plan\ by\ the\ governing\ Metropolitan\ Planning\ Organization.$ 



**Routine Maintenance** 

MO1505

Sec Cat:

TIP#:

### 2016-2020 Highway and Bridge Construction Schedule

P.O. Box 270 Jefferson City, MO 65102

0

Construction contingency applied to construction cost in the year the project is awarded. Three percent project growth factor compounded annually is applied to right-of-way and construction costs in program years 2, 3, 4, and 5. STATE FISCAL YEAR PROJECT BUDGETING No inflation is applied to the Funding From Other Sources (FFOS) or Payments. 7/2015- 7/2016- 7/2017- 7/2018- 7/2019-Engineering includes PE costs, CE costs and R/W incidentals. 6/2016 6/2017 6/2019 Prior Prog. 6/2018 6/2020 County: Greene Pavement improvements at the Rte. D (Sunshine Street) interchange. 0 Engineering: **US 65** Route: Job No.: 8P3046 R/W: Length: 0.44 MPO: Y Construction: 68 0 0 Fund Cat: Taking Care Of System Fed: State: 15 Local: FFOS: 0 0 0 Sec Cat: Preventive Maint Awd Date: Summer 15 Anticipated Fed Cat: NHPP Payments: 0 TIP#: Future Cost: Estimate Total Greene Pavement improvements from 0.1 mile north of Valley Water Mill Road to Rte. 60. County: 60 472 0 0 Engineering: Route: US 65 8P3048 R/W: 0 0 Job No.: 9.18 MPO: Y Length: Construction: 8,141 0 Fund Cat: Taking Care Of System Fed: **6.939** State: 1,734 Local: FFOS: 0 Thin Lift Overlay Awd Date: Fall 16 Anticipated Fed Cat: NHPP Payments: 0 TIP #: Future Cost: Estimate Total: 8,673 County: Greene Intersection improvements at Rte. 744 (Kearney Street) and Packer Road. \$582,977 Cost 110 0 0 184 0 Engineering: MO 744 Share, \$728,721 Springfield STP-Urban, \$182,180 Springfield. Route: Job No.: 8S3019 R/W: 118 0.26 MPO: Y Length: 1,410 0 0 Construction: Fund Cat: Major Projects & Emerging Needs AC-State: 1.276 146 Local: 172 State: 94 1.399 0 0 0 FFOS: NHPP Sec Cat: Regional Awd Date: Winter 16 Anticipated Fed Cat: Payments: 0 TIP#: SP1323 Estimate Total: 1.822 Future Cost: County: Greene Bridge improvements on Evans Road over Rte. 65 in Springfield. Project involves bridge 17 2 Engineering: 41 53 0 CRD EVANS RD Route: A3107. 802397 R/W· 0 Job No.: Length: 0.07 MPO: Y Construction: 844 Fund Cat: Taking Care Of System 753 187 Fed: State: Local: FFOS: 0 0 Sec Cat: Rehab And Reconst Awd Date: 2018 Anticipated Fed Cat: NHPP Payments: 0 0 TIP#: SP1204 Future Cost: Estimate Total: Various Job Order Contracting for guard cable and guardrail repair at various locations in the County: 1 13 0 Engineering: Route: Various urban Southwest District. 0 8P2243 R/W: 0 Job No.: 0.00MPO: Y Length: Construction: 186 Fund Cat: Taking Care Of System Fed: 162 State: 39 Local: FFOS: 0 0 0

2018

Future Cost:

Awd Date:

Anticipated Fed Cat:

Jun-10-2015 Section 4 - 5 District Southwest TMA Dollars in Thousands

Estimate Total

S.T.P.

206

Payments:

<sup>\*</sup> Subject to the approval of the Transportation Improvement Plan by the governing Metropolitan Planning Organization.

STATE FISCAL YEAR PROJECT BUDGETING



# 2016-2020 Highway and Bridge Construction Schedule

P.O. Box 270

Jefferson City, MO 65102

Construction contingency applied to construction cost in the year the project is awarded.

Three percent project growth factor compounded annually is applied to right-of-way and construction costs in program years 2, 3, 4, and 5.

Three percent project growth factor compounded annually is applied to right-of-way and construction costs in program years 2, 3, 4, and 5. To inflation is applied to the Funding From Other Sources (FFOS) or Payments.

	is applied to the Funding includes PE costs, CE co			Payments.	1 0	<i>y</i>	, , ,	Prior Prog.	7/2015- 6/2016	7/2016- 6/2017	7/2017- 6/2018	7/2018- 6/2019	7/2019- 6/2020
County: Route:	Various	Job Order Contrac urban Southwest L	0 0	cable and guardrail repai	r at various locations in t	the	Engineering:	6	14	0	0	0	
Job No.:	8P2245						R/W:	0	0	0	0	0	
Length:	0.00 MPO: Y			A.C. Stt 153	C4-4-1 27 I l.	0	Construction:	0	175	0	0	0	
Fund Cat: Sec Cat:	Taking Care Of System Routine Maintenance	Awd Date:	Spring 16	AC-State: 152 Anticipated Fed Ca		U	FFOS:	0	0	0	0	0	
TIP #:	MO1605	Tiva Date.	Future Cost:	0	Estimate Total:	195	Payments:	0	0	0	0	0	
County:			0 0	cable and guardrail repai	r at various locations in t	the	Engineering:	4	2	14	0	0	
Route: Job No.:	Various 8P3009	urban Southwest I	District.				R/W:	0	0	0	0	0	
Length:	<b>0.00</b> MPO: 3	Y					Construction:	0	0	180	0	0	
Fund Cat:	Taking Care Of System			Fed: 158	State: 38 Local:	0	FFOS:	0	0	0	0	0	
Sec Cat:	Routine Maintenance	Awd Date:	2017	Anticipated Fed Cat:	S.T.P.			0				_	
TIP #:	MO1705		Future Cost:	0	Estimate Total:	200	Payments:	U	0	0	0	0	
County: Route:		Installation of trafi Organization area.	0 1 1	pment at various locations	s in the Ozarks Transpor	tation	Engineering:	2	1	0	0	0	
Job No.:	8P3030	Organization area.					R/W:	0	0	0	0	0	
Length:	<b>0.00</b> MPO: Y						Construction:	0	600	0	0	0	
Fund Cat:	Major Projects & Emer	0 0		Fed: 481		0	FFOS:	0	0	0	0	0	
Sec Cat: TIP #:	Systems Operations SP1403	Awd Date:	N/A Future Cost:	Anticipated Fed Cat:	S.T.P. Estimate Total:	603		0	0	0	0	0	
		<b>D</b> 41				003		, and the second					
County: Route:	Various Various	Pavement improve	ments on prima	ary routes in the urban So	uthwest District.		Engineering:	0	10	10	31	82	
Job No.:	8P3050						R/W:	0	0	0	0	0	
Length:	0.00 MPO: Y						Construction:	0	0	0	0	6,556	
Fund Cat: Sec Cat:	Taking Care Of System Thin Lift Overlay	Awd Date:	2019	Fed: <b>5,352</b> Anticipated Fed Cat:	State: 1,337 Local: NHPP	0	FFOS:	0	0	0	0	0	
TIP #:	Tilli Liit Overlay	Awd Date.	Future Cost:	0	Estimate Total:	6,689	Payments:	0	0	0	0	0	
County:	Various	On-call work zone	enforcement at	various locations in the u	rban Southwest District.		Engineering:	0	1	3	0	0	
Route: Job No.:	Various 8P3054						R/W:	0	0	0	0	0	
Length:	<b>0.00</b> MPO: 3	Y					Construction:	٥	0	41	0	0	
Fund Cat:	Safety			Fed: <b>41</b>	State: 4 Local:	0							
Sec Cat:	Safety	Awd Date:	N/A	Anticipated Fed Cat:	Safety		FFOS:	0	0	0	0	0	
TIP#:			Future Cost:	0	Estimate Total:	45	Payments:	0	0	0	0	0	

<sup>\*</sup> Subject to the approval of the Transportation Improvement Plan by the governing Metropolitan Planning Organization.

Jun-10-2015 Section 4 - 6 District Southwest TMA Dollars in Thousands





P.O. Box 270 Jefferson City, MO 65102

Construction contingency applied to construction cost in the year the project is awarded. Three percent project growth factor compounded annually is applied to right-of-way and construction costs in program years 2, 3, 4, and 5.

No inflation is applied to the Funding From Other Sources (FFOS) or Payments. Engineering includes PE costs, CE costs and R/W incidentals.

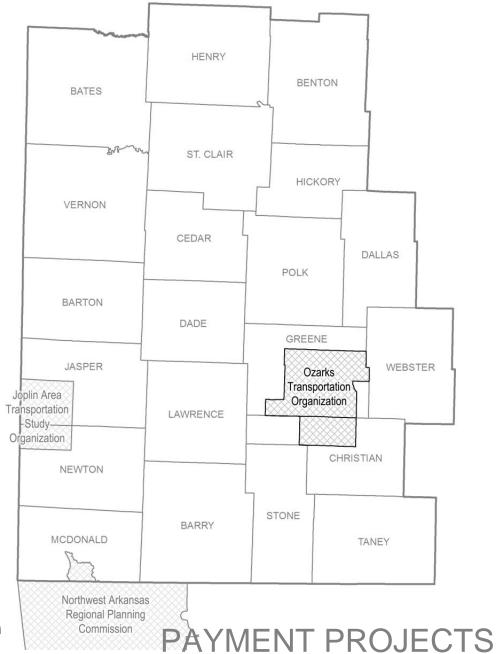
	STA	STATE FISCAL YEAR PROJECT BUDGETING								
	Prior Prog.	7/2015- 6/2016	7/2016- 6/2017	7/2017- 6/2018	7/2018- 6/2019	7/2019- 6/2020				
FFOS:	4,171	16,036	2,880	1,279	0	0				
Total R/W:	4,205	1,198	0	0	0	0				
Total Construction:	0	43,760	12,951	7,083	6,556	337				
Paybacks:	0	0	0	0	0	0				
Sub-Total:	4,205	44,958	12,951	7,083	6,556	337				
Total Engineering:	2,564	5,015	1,094	520	83	26				
Grand Total:	6,769	49,973	14,045	7,603	6,639	363				
	_	2016	2017	2018	2019	2020				
	State	8,214	2,288	996	1,327	73				
	AC-State	16,937	0	0	0	0				
	Local	832	456	1,179	0	0				
Su	b-total State	25,983	2,744	2,175	1,327	73				
Federal										
Sub-t	total Federal	23,990	11,301	5,428	5,312	290				
G	Frand Total	49,973	14,045	7,603	6,639	363				

Project Count: 30

<sup>\*</sup> Subject to the approval of the Transportation Improvement Plan by the governing Metropolitan Planning Organization.

Jun-10-2015 Section 4 - 1 District Southwest





**MoDOT's Southwest District**TMA: Ozarks Transportation Organization

(Note: The following MoDOT projects are located inside the Springfield Metropolitan Planning area boundary.)





P.O. Box 270 Jefferson City, MO 65102

Construction contingency applied to construction cost in the year the project is awarded. Three percent project growth factor compounded annually is applied to right-of-way and construction costs in program years 2, 3, 4, and 5. STATE FISCAL YEAR PROJECT BUDGETING No inflation is applied to the Funding From Other Sources (FFOS) or Payments. 7/2015- 7/2016- 7/2017- 7/2018- 7/2019-Engineering includes PE costs, CE costs and R/W incidentals. 6/2016 6/2019 Prior Prog. 6/2017 6/2018 6/2020 Payback beginning in SFY 2008 for Safe and Sound bridges in the urban Southwest County: Various 0 Engineering: Route: Various 5B0800X Job No.: R/W: 0.00MPO: Y Length: Construction: 0 0 0 Fund Cat: Taking Care Of System Fed: State: 1,420 Rehab And Reconst Anticipated Fed Cat: Sec Cat: Awd Date: N/A State FFOS: 0 0 0 2,001 -TIP #: MO1105 2,861 Future Cost: Estimate Total: 284 284 284 Payments: 1,434 284 284 5,000 Various On-call work zone enforcement at various locations in the urban Southwest District. County: Engineering: 1 0 0 0 Route: Various 8P2377 R/W: Job No.: 0.00MPO: Y Length: Construction: 0 0 State: Fund Cat: Safety Fed: 5 Local: FFOS: Sec Cat: Safety Awd Date: N/A Anticipated Fed Cat: Safety Payments: 50 0 TIP #: MO1601 Future Cost: Estimate Total County: Various Operations and management of Ozarks Traffic ITS in the urban Southwest District. 0 0 0 Engineering: Route: Various Job No.: **8O3000** R/W: 0.00 MPO: Y Length: 0 0 Construction: Fund Cat: Major Projects & Emerging Needs 538 135 Local: State: 0 0 0 FFOS: S.T.P. Sec Cat: **Systems Operations** Awd Date: N/A Anticipated Fed Cat: 673 Payments: 0 0 673 TIP#: MO1603 Future Cost: Estimate Total County: Various Operations and management of Ozarks Traffic ITS in the urban Southwest District. 0 Engineering: 0 0 0 Various Route: 803001 R/W· Job No.: Length: 0.00 MPO: Y Construction:

538

State:

Estimate Total:

Fed:

Anticipated Fed Cat:

0

135 Local:

S.T.P.

FFOS:

**TMA** 

Payments:

0

0

673

0

0

N/A

Future Cost:

Awd Date:

Fund Cat: Major Projects & Emerging Needs

MO1701

**Systems Operations** 

Sec Cat:

TIP#:

<sup>\*</sup> Subject to the approval of the Transportation Improvement Plan by the governing Metropolitan Planning Organization. Jun-10-2015 Section 4 - 1 **District Southwest** 





P.O. Box 270 Jefferson City, MO 65102

Construction contingency applied to construction cost in the year the project is awarded. Three percent project growth factor compounded annually is applied to right-of-way and construction costs in program years 2, 3, 4, and 5.

No inflation is applied to the Funding From Other Sources (FFOS) or Payments. Engineering includes PE costs, CE costs and R/W incidentals.

	STA	STATE FISCAL YEAR PROJECT BUDGETING								
	Prior Prog.	7/2015- 6/2016	7/2016- 6/2017	7/2017- 6/2018	7/2018- 6/2019	7/2019- 6/2020				
FFOS:	7	0	0	0	0	0				
Total R/W:	7	0	0	0	0	0				
Total Construction:	0	0	0	0	0	0				
Paybacks:	1,434	1,007	957	284	284	284				
Sub-Total:	1,441	1,007	957	284	284	284				
Total Engineering:	0	1	0	0	0	0				
Grand Total:	1,441	1,008	957	284	284	284				
	_	2016	2017	2018	2019	2020				
	State	424	419	284	284	284				
	AC-State	0	0	0	0	0				
	Local	0	0	0	0	0				
Su	b-total State	424	419	284	284	284				
Federal										
Sub-t	otal Federal	584	538	0	0	0				
G	rand Total	1,008	957	284	284	284				

Project Count: 4

<sup>\*</sup> Subject to the approval of the Transportation Improvement Plan by the governing Metropolitan Planning Organization.

Jun-10-2015 Section 4 - 1 District Southwest





P.O. Box 270 Jefferson City, MO 65102

Construction contingency applied to construction cost in the year the project is awarded. Three percent project growth factor compounded annually is applied to right-of-way and construction costs in program years 2, 3, 4, and 5.

No inflation is applied to the Funding From Other Sources (FFOS) or Payments.

Engineering includes PE costs, CE costs and R/W incidentals.

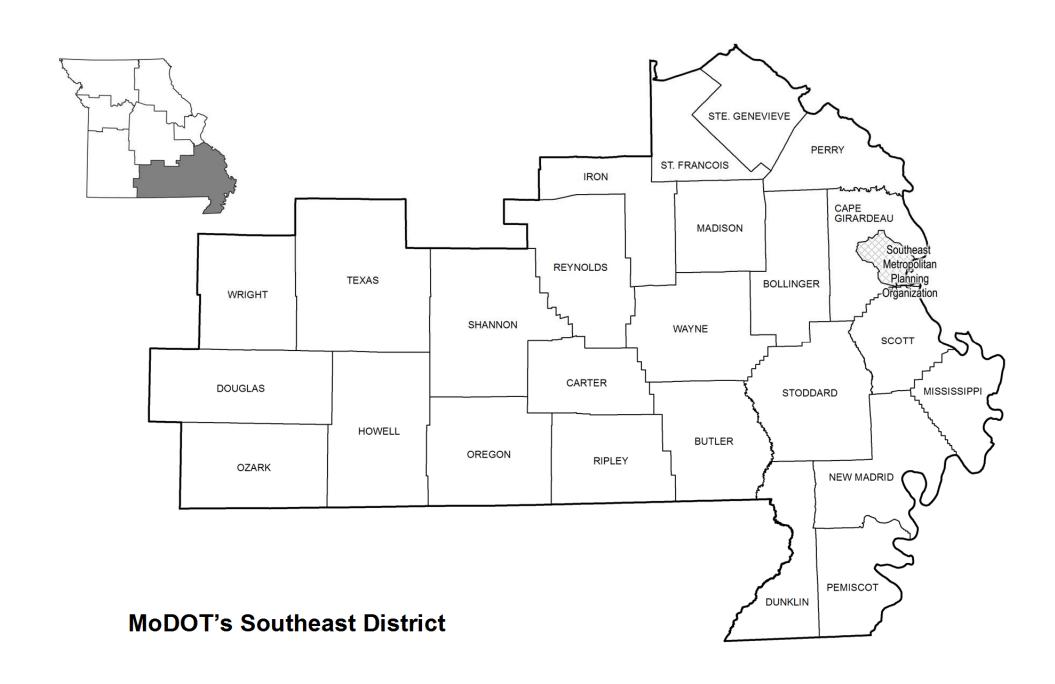
Southwest TMA Total

	STA	TE FISCA	L YEAR PI	ROJECT B	UDGETING	G
	Prior	7/2015-	7/2016-	7/2017-	7/2018-	7/2019-
	Prog.	6/2016	6/2017	6/2018	6/2019	6/2020
FFOS:	4,178	16,036	2,880	1,279	0	0
Total R/W:	4,212	1,198	0	0	0	0
Total Construction:	0	43,760	12,951	7,083	6,556	337
Paybacks:	1,434	1,007	957	284	284	284
Sub-Total:	5,646	45,965	13,908	7,367	6,840	621
Total Engineering:	2,564	5,016	1,094	520	83	26
Grand Total:	8,210	50,981	15,002	7,887	6,923	647
	_	2016	2017	2018	2019	2020
	State	8,638	2,707	1,280	1,611	357
	AC-State	16,937	0	0	0	0
	Local	832	456	1,179	0	0
Sul	b-total State	26,407	3,163	2,459	1,611	357
Federal						
Sub-t	otal Federal	24,574	11,839	5,428	5,312	290
G	rand Total	50,981	15,002	7,887	6,923	647

Project Count: 34

<sup>\*</sup> Subject to the approval of the Transportation Improvement Plan by the governing Metropolitan Planning Organization.

Jun-10-2015 Section 4 - 1 District Southwest





P.O. Box 270 Jefferson City, MO 65102

Construction contingency applied to construction cost in the year the project is awarded. Three percent project growth factor compounded annually is applied to right-of-way and construction costs in program years 2, 3, 4, and 5. STATE FISCAL YEAR PROJECT BUDGETING No inflation is applied to the Funding From Other Sources (FFOS) or Payments. 7/2015- 7/2016- 7/2017- 7/2018- 7/2019-Engineering includes PE costs, CE costs and R/W incidentals. Prior Prog. 6/2016 6/2017 6/2018 6/2019 6/2020 County: **Bollinger** Bridge improvements over Dry Creek. Project involves bridge G0319. 10 18 23 Engineering: MO 51 Route: Job No.: 9P3043 R/W: 21 0 Length: 0.20 MPO: N Construction: 253 0 Fund Cat: Taking Care Of System Fed: 252 State: 63 Local: FFOS: A 0 0 0 Sec Cat: Rehab And Reconst Awd Date: Fall 16 Anticipated Fed Cat: NHPP Payments: 0 TIP#: Future Cost: Estimate Total 325 **Bollinger** Bridge improvements over Cane Creek Overflow. Project involves bridge H0895. County: 15 23 37 0 0 Engineering: MO 51 Route: **9S3042** R/W: 2 0 Job No.: 0.20 MPO: N Length: Construction: 0 380 0 Fund Cat: Taking Care Of System 354 88 Local: Fed: State: FFOS: 0 Rehab And Reconst Awd Date: Fall 16 Anticipated Fed Cat: NHPP Payments: 0 TIP #: Future Cost: Estimate Total: 457 County: **Bollinger** Pavement improvements from Rte. 51 to Rte. 34/25/61 intersection in Jackson. 50 25 25 456 Engineering: MO 72 Route: 9P3121 Job No.: R/W: 0 0 22.80 MPO: Y Length: 0 6,165 Construction: Fund Cat: Taking Care Of System Fed: **5,377** State: 1,344 Local: 0 0 FFOS: 0 Sec Cat: Thin Lift Overlay Awd Date: 2019 Anticipated Fed Cat: **NHPP** Federal Oversight Payments: 0 TIP #: Future Cost: Estimate Total: 6,721 Cape Girardeau County: Pavement improvements from 0.7 mile south of Rte. KK to Rte. T. Engineering: 32 33 295 0 IS 55 Route: Job No.: 913110 R/W· 0 13.99 Length: MPO: N Construction: 3,559 **392** Local: Fund Cat: Statewide Interstate And Major Bridge Fed: **3.527** State: FFOS: 0 0 2018 Anticipated Fed Cat: Federal Oversight Sec Cat: Rehab And Reconst Awd Date: NHPP Payments: 0 TIP#: 3,919 Future Cost: Estimate Total: Cape Girardeau Geometric improvements and new signalized intersection from 0.6 mile south of Rte. D to County: 81 82 0 0 0 Engineering: Route: US 61 0.1 mile north of Rte. 34/61/25 intersection in Jackson. \$756,000 Jackson funds. 0S2279 R/W: Job No.: 616 0.30 MPO: Y Length: Construction: 896 756 Fund Cat: Major Projects & Emerging Needs AC-State: 699 State: 139 Local: FFOS: 0 0 756 0 Anticipated Fed Cat: Sec Cat: System Expansion Awd Date: Spring 16 NHPP 0 0 Payments: TIP#: Future Cost: Estimate Total 1,675

<sup>\*</sup> Subject to the approval of the Transportation Improvement Plan by the governing Metropolitan Planning Organization.



P.O. Box 270 Jefferson City, MO 65102

Construction contingency applied to construction cost in the year the project is awarded. Three percent project growth factor compounded annually is applied to right-of-way and construction costs in program years 2, 3, 4, and 5. STATE FISCAL YEAR PROJECT BUDGETING No inflation is applied to the Funding From Other Sources (FFOS) or Payments. 7/2015- 7/2016- 7/2017- 7/2018- 7/2019-Engineering includes PE costs, CE costs and R/W incidentals. 6/2016 6/2017 Prior Prog. 6/2018 6/2019 6/2020 County: Cape Girardeau Bridge improvements over Cape LaCrox Creek. Project involves bridge H0572. 5 31 Engineering: US 61 Route: Job No.: 9P3126 R/W: Length: 0.15 MPO: Y Construction: 0 271 0 Fund Cat: Taking Care Of System 249 State: 63 Local: FFOS: 0 0 0 Sec Cat: Rehab And Reconst Awd Date: 2018 Anticipated Fed Cat: NHPP Payments: 0 TIP#: Future Cost: Estimate Total 312 Carter Guardrail repairs and upgrades at various locations along Rte. 60 in Butler and Carter County: 26 0 0 0 Engineering: Route: **US 60** Counties. 9P3048 R/W: Job No.: 67.24 MPO: N Length: Construction: 350 0 Fund Cat: Taking Care Of System AC-State: 301 State: 75 Local: FFOS: **Routine Maintenance** Awd Date: Fall 15 Anticipated Fed Cat: S.T.P. Payments: 0 TIP #: Future Cost: Estimate Total: 378 County: Carter Widen for paved shoulders, flatten curves and replace bridge from Rte. 60 to County 104 0 0 286 0 Engineering: RT M Route: Road M127. Project involves bridge S0242. **9S3082** Job No.: R/W: 150 3.07 MPO: N Length: 2,537 0 0 Construction: Fund Cat: Major Projects & Emerging Needs Fed: 2.378 595 Local: State: 0 0 0 FFOS: Fall 15 NHPP Sec Cat: Regional Awd Date: Anticipated Fed Cat: Payments: 0 TIP#: Estimate Total 3,077 Future Cost: County: **Douglas** Guardrail improvements from north of Rte. JJ to Rte. 160. 0 Engineering: 67 0 0 MO<sub>5</sub> Route: 9P3106 R/W· Job No.: Length: 22.61 MPO: N Construction: 905 Fund Cat: Taking Care Of System 194 Fed: 778 State: Local: FFOS: 0 0 Sec Cat: **Routine Maintenance** Awd Date: Fall 15 Anticipated Fed Cat: S.T.P. Payments: 0 TIP#: Future Cost: Estimate Total: County: Dunklin Bridge replacements over St. Francis River and Overflow. Project involves bridges G0433 280 225 413 0 0 Engineering: MO 53 and K0838. Route: 9P3071 R/W: 431 0 Job No.: 0.69 MPO: N Length: Construction: 6,205 Fund Cat: Taking Care Of System Fed: 5.819 State: 1.455 Local: FFOS: 0 0 0 0 Federal Oversight 2017 Anticipated Fed Cat: NHPP Sec Cat: Rehab And Reconst Awd Date: 0 Payments: TIP#: Future Cost: Estimate Total 7,55

 $<sup>{}^*\</sup> Subject\ to\ the\ approval\ of\ the\ Transportation\ Improvement\ Plan\ by\ the\ governing\ Metropolitan\ Planning\ Organization.$ 



9P3128

Fund Cat: Taking Care Of System

Rehab And Reconst

MPO: N

Awd Date:

0.00

Job No.:

Length:

Sec Cat:

TIP#:

#### 2016-2020 Highway and Bridge Construction Schedule

P.O. Box 270 Jefferson City, MO 65102

0

0

0

225

0

0

0

Construction contingency applied to construction cost in the year the project is awarded. Three percent project growth factor compounded annually is applied to right-of-way and construction costs in program years 2, 3, 4, and 5. STATE FISCAL YEAR PROJECT BUDGETING No inflation is applied to the Funding From Other Sources (FFOS) or Payments. 7/2015- 7/2016- 7/2017- 7/2018- 7/2019-Engineering includes PE costs, CE costs and R/W incidentals. Prior Prog. 6/2016 6/2017 6/2018 6/2019 6/2020 County: Dunklin Pavement improvements from Rte. O to Arkansas State line. Project includes bridge 82 0 Engineering: MO 84 Route: Job No.: 9P3113 R/W: Length: 2.88 MPO: N Construction: 751 0 0 Fund Cat: Taking Care Of System AC-State: 667 State: **166** Local: FFOS: A 0 0 0 Sec Cat: Thin Lift Overlay Awd Date: Fall 15 Anticipated Fed Cat: S.T.P. Payments: 0 TIP#: Future Cost: Estimate Total 833 Dunklin Bridge improvements over Main Ditch. Project involves bridge P0702. County: 10 84 0 0 0 Engineering: Route: RT HH **9S3070** R/W: 3 Job No.: 0.03 MPO: N Length: Construction: 464 0 0 Fund Cat: Taking Care Of System 110 Local: Fed: 441 State: FFOS: Fall 15 Rehab And Reconst Awd Date: Anticipated Fed Cat: NHPP Payments: 0 TIP #: Future Cost: Estimate Total: County: Dunklin Bridge improvements over Buffalo Ditch. Project involves bridge F0965. 20 0 0 80 0 Engineering: RT P Route: **9S3068** Job No.: R/W: 3 0.04 MPO: N Length: 498 0 0 Construction: Fund Cat: Taking Care Of System Fed: 464 State: 117 Local: 0 0 0 FFOS: 0 Anticipated Fed Cat: NHPP Sec Cat: Rehab And Reconst Awd Date: Winter 16 Payments: 0 TIP#: Future Cost: Estimate Total: 601 County: Dunklin Bridge improvements over Sand Slough Ditch, Drainage Ditch No. 8 and Belfontain Ditch. 80 0 Engineering: 249 0 0 RT TT Project involves bridges N0603, N0604 and N0605. Route: 983059 R/W· Job No.: 14 Length: 0.13 MPO: N Construction: 2,019 Fund Cat: Taking Care Of System AC-State: 1,825 457 State: Local: FFOS: 0 0 0 Sec Cat: Rehab And Reconst Awd Date: Fall 15 Anticipated Fed Cat: NHPP Payments: 0 TIP#: Future Cost: Estimate Total: 2,362 Iron Bridge improvements over Carver Creek. Project involves bridge J0990. County: 5 5 25 0 Engineering: Route: MO 21

2018

Future Cost:

Jun-10-2015 Section 4 - 3 District Southeast Dollars in Thousands

Estimate Total

State:

52 Local:

NHPP

260

208

Anticipated Fed Cat:

R/W:

FFOS:

Payments:

Construction:

 $<sup>{}^*\</sup> Subject\ to\ the\ approval\ of\ the\ Transportation\ Improvement\ Plan\ by\ the\ governing\ Metropolitan\ Planning\ Organization.$ 



P.O. Box 270 Jefferson City, MO 65102

Construction contingency applied to construction cost in the year the project is awarded. Three percent project growth factor compounded annually is applied to right-of-way and construction costs in program years 2, 3, 4, and 5. STATE FISCAL YEAR PROJECT BUDGETING No inflation is applied to the Funding From Other Sources (FFOS) or Payments. 7/2015- 7/2016- 7/2017- 7/2018- 7/2019-Engineering includes PE costs, CE costs and R/W incidentals. Prior Prog. 6/2016 6/2017 6/2018 6/2019 6/2020 County: Iron Pavement improvements from Rte. 72 / Rte. 21 to Rte. 34 in Piedmont. Project includes Engineering: 239 0 MO 49 bridges A4419, F0644, F0646, F0647, G0570, G0568, G0879, G0878, G0633, H0899, and Route: Job No.: 9P3116 K0357. R/W: Length: 28.81 MPO: N Construction: 3,196 0 0 Fund Cat: Taking Care Of System 687 Fed: **2.748** State: Local: FFOS: A 0 0 0 Sec Cat: Thin Lift Overlay Awd Date: Fall 15 Anticipated Fed Cat: S.T.P. Payments: 0 TIP#: Future Cost: Estimate Total 3,435 Iron Bridge improvements over Big Creek. Project involves bridge G0879. County: 20 20 98 0 Engineering: MO 49 Route: 9P3129 R/W: 23 Job No.: 0 0 0.10 MPO: N Length: Construction: 0 896 0 Fund Cat: Taking Care Of System 845 State: 212 Local: Fed: FFOS: Rehab And Reconst Awd Date: 2018 Anticipated Fed Cat: NHPP Payments: 0 TIP #: Future Cost: Estimate Total: 1.057 County: Iron Bridge improvements over Stouts Creek. Project involves bridge H0393. 10 53 128 50 0 Engineering: MO 72 Route: Job No.: 9P3058 R/W: 2 0 0.20 MPO: N Length: 0 1,244 0 Construction: Fund Cat: Taking Care Of System Fed: 1.182 State: 295 Local: 0 0 FFOS: 0 Anticipated Fed Cat: NHPP Sec Cat: Rehab And Reconst Awd Date: 2018 Payments: 0 TIP#: Future Cost: Estimate Total 1,487 County: Madison Pavement improvements from Rte. OO to Rte. 51. 0 Engineering: 358 0 0 MO 72 Route: 9P3107 R/W· Job No.: Length: 17.42 MPO: N Construction: 3,630 Fund Cat: Taking Care Of System AC-State: 3,190 **798** State: Local: FFOS: 0 0 0 Sec Cat: Thin Lift Overlay Awd Date: Fall 15 Anticipated Fed Cat: NHPP Payments: 0 TIP#: 3,988 Future Cost: Estimate Total: Madison Pavement improvements from Rte. 67 to Rte. M near Marquand. County: 54 0 0 0 Engineering: Route: RT A 0 **9S3050** R/W: Job No.: 9.73 MPO: N Length: Construction: 692 Fund Cat: Taking Care Of System AC-State: 598 State: 148 Local: FFOS: 0 0 0 0 Sec Cat: Thin Lift Overlay Awd Date: Winter 16 Anticipated Fed Cat: S.T.P. 0 Payments: TIP#: Future Cost: Estimate Total 748

Jun-10-2015 Section 4 - 4 District Southeast Dollars in Thousands

 $<sup>{}^*\</sup> Subject\ to\ the\ approval\ of\ the\ Transportation\ Improvement\ Plan\ by\ the\ governing\ Metropolitan\ Planning\ Organization.$ 

3

0

0

R/W:

FFOS:

Payments:

Construction:

0

0

0

**Dollars in Thousands** 

705



Route:

Job No.:

Length:

Sec Cat:

TIP#:

RT P

0.03

**9S3067** 

Fund Cat: Taking Care Of System

Rehab And Reconst

MPO: N

Awd Date:

#### 2016-2020 Highway and Bridge Construction Schedule

P.O. Box 270 Jefferson City, MO 65102

Construction contingency applied to construction cost in the year the project is awarded. Three percent project growth factor compounded annually is applied to right-of-way and construction costs in program years 2, 3, 4, and 5. STATE FISCAL YEAR PROJECT BUDGETING No inflation is applied to the Funding From Other Sources (FFOS) or Payments. 7/2015- 7/2016- 7/2017- 7/2018- 7/2019-Engineering includes PE costs, CE costs and R/W incidentals. 6/2016 Prior Prog. 6/2017 6/2018 6/2019 6/2020 County: Mississippi Payment to IDOT for expansion joint repairs for Mississippi River Bridge. Project 0 Engineering: IS 57 involves bridge A2000. Route: Job No.: 913021 R/W: Length: 0.27 MPO: N Construction: 0 265 0 Fund Cat: Statewide Interstate And Major Bridge Fed: 238 State: 27 Local: FFOS: 0 0 0 Sec Cat: Rehab And Reconst Awd Date: Let by Others Anticipated Fed Cat: NHPP Payments: 0 TIP#: Future Cost: Estimate Total 265 **New Madrid** Pavement improvements from I-55 to County Road 434. County: 1 48 0 Engineering: MO 162 Route: 9S3014G R/W: 0 0 Job No.: 7.61 MPO: N Length: Construction: 0 727 0 Fund Cat: Taking Care Of System Fed: 623 **154** Local: State: FFOS: Awd Date: Thin Lift Overlay 2018 Anticipated Fed Cat: S.T.P. Payments: 0 TIP #: Future Cost: Estimate Total 781 County: **New Madrid** Intersection improvements at Rte. E and Rte. FF. 36 0 0 95 0 Engineering: **US 60** Route: Job No.: 9P3046 R/W: 0.40 MPO: N Length: 873 0 0 Construction: Fund Cat: Safety Fed: 871 State: 97 Local: 0 0 0 FFOS: 0 Sec Cat: Awd Date: Anticipated Fed Cat: Safety Winter 16 Safety Payments: 0 TIP#: 1,004 Future Cost: County: **New Madrid** Bridge improvements over Drainage Ditch No. 258. Project involves bridge N0649. 30 Engineering: 35 13 56 0 RT B Route: 983033 R/W· 2 0 Job No.: Length: 0.20 MPO: N Construction: 699 Fund Cat: Taking Care Of System 644 **161** Local: Fed: State: FFOS: 0 0 Sec Cat: Rehab And Reconst Awd Date: 2018 Anticipated Fed Cat: NHPP Payments: 0 TIP#: Future Cost: Estimate Total **New Madrid** Bridge improvements over Main Drainage Ditch No. 5. Project involves bridge X0411. County: 11 20 27 76 0 Engineering:

2018

Future Cost:

Jun-10-2015 Section 4 - 5 District Southeast

Fed:

Anticipated Fed Cat:

665

State:

Estimate Total

166

Local:

NHPP

842

<sup>\*</sup> Subject to the approval of the Transportation Improvement Plan by the governing Metropolitan Planning Organization.



P.O. Box 270 Jefferson City, MO 65102

Construction contingency applied to construction cost in the year the project is awarded. Three percent project growth factor compounded annually is applied to right-of-way and construction costs in program years 2, 3, 4, and 5. STATE FISCAL YEAR PROJECT BUDGETING No inflation is applied to the Funding From Other Sources (FFOS) or Payments. 7/2015- 7/2016- 7/2017- 7/2018- 7/2019-Engineering includes PE costs, CE costs and R/W incidentals. Prior Prog. 6/2016 6/2017 6/2018 6/2019 6/2020 County: New Madrid Bridge improvements over Dry Run Ditch. Project involves bridge N0771. 20 18 38 Engineering: RT U Route: Job No.: 983034 R/W: 2 Length: 0.20 MPO: N Construction: 380 0 Fund Cat: Taking Care Of System 88 Fed: 350 State: Local: FFOS: 0 0 0 Sec Cat: Rehab And Reconst Awd Date: Fall 16 Anticipated Fed Cat: NHPP Payments: 0 TIP#: Future Cost: Estimate Total 458 **New Madrid** Bridge improvements over Ash Slough Ditch. Project involves bridge A0159. County: 25 20 13 37 0 Engineering: RT W Route: **9S3060** R/W: 2 0 0 Job No.: 0.20 MPO: N Length: 493 Construction: 0 0 Fund Cat: Taking Care Of System 452 State: 113 Local: Fed: FFOS: Rehab And Reconst Awd Date: 2018 Anticipated Fed Cat: NHPP Payments: 0 TIP #: Future Cost: Estimate Total 590 County: Ozark Bridge improvements over Bull Shoals Lake near Theodosia. Project involves bridge 150 0 448 0 0 Engineering: **US 160** K0817. Route: 9P3024 Job No.: R/W: 0.39 MPO: N Length: 5,748 0 0 Construction: Fund Cat: Taking Care Of System Fed: **4.956** State: 1,240 Local: 0 0 0 FFOS: Sec Cat: Rehab And Reconst Awd Date: Fall 15 Anticipated Fed Cat: NHPP Federal Oversight Payments: TIP #: Future Cost: Estimate Total: 6.346 County: Ozark Bridge improvements over North Fork River. Project involves bridge N0670. 42 Engineering: 40 146 0 RT PP Route: 983075 R/W· 5 0 Job No.: Length: 0.20 MPO: N Construction: 1,613 369 Fund Cat: Taking Care Of System Fed: **1,477** State: Local: FFOS: 0 0 Sec Cat: Rehab And Reconst Awd Date: 2018 Anticipated Fed Cat: **NHPP** Payments: 0 TIP#: Future Cost: Estimate Total: 1.848 Pemiscot Bridge rail improvements at various locations along Rte. I-55 and Rte. 67. Involves County: 108 0 0 0 Engineering: bridges A2537, A2518, A2538, A0070, A0257, A0259, A1466, A1929, and A1931. Route: IS 55 913108 R/W: 0 Job No.: 0.56 MPO: N Length: Construction: 924 Fund Cat: Taking Care Of System AC-State: 929 State: 103 Local: FFOS: 0 0 0 0 Anticipated Fed Cat: Sec Cat: Rehab And Reconst Awd Date: Winter 16 NHPP 0 Payments: TIP#: Future Cost: Estimate Total 1,032

 $<sup>{}^*\</sup> Subject\ to\ the\ approval\ of\ the\ Transportation\ Improvement\ Plan\ by\ the\ governing\ Metropolitan\ Planning\ Organization.$ 

0



TIP#:

#### 2016-2020 Highway and Bridge Construction Schedule

P.O. Box 270 Jefferson City, MO 65102

Construction contingency applied to construction cost in the year the project is awarded. Three percent project growth factor compounded annually is applied to right-of-way and construction costs in program years 2, 3, 4, and 5. STATE FISCAL YEAR PROJECT BUDGETING No inflation is applied to the Funding From Other Sources (FFOS) or Payments. 7/2015- 7/2016- 7/2017- 7/2018- 7/2019-Engineering includes PE costs, CE costs and R/W incidentals. 6/2016 6/2017 Prior Prog. 6/2018 6/2019 6/2020 County: Pemiscot Bridge approach repairs at various locations along I-55. Project involves bridges F0175, Engineering: 54 0 IS 55 A1931, L0472, L0474, and L0475. Route: Job No.: 913109 R/W: Length: 0.42 MPO: N Construction: 501 0 0 Fund Cat: Taking Care Of System 500 AC-State: State: 55 Local: FFOS: A 0 0 0 Sec Cat: Rehab And Reconst Awd Date: Spring 16 Anticipated Fed Cat: NHPP Payments: 0 TIP#: Future Cost: Estimate Total Pemiscot Pavement improvements from I-55 to Rte. U in Caruthersville. \$3,580,000 Community County: 240 251 0 0 0 Engineering: MO 84 Route: Development Block Grant (CDBG) funds. **9S3009** R/W: Job No.: 5.92 MPO: N Length: Construction: 3,580 0 Fund Cat: Taking Care Of System AC-State: **3,065 766** Local: State: FFOS: 3,580 Thin Lift Overlay Awd Date: Fall 15 Anticipated Fed Cat: S.T.P. Payments: 0 TIP #: Future Cost: Estimate Total: 4,071 County: Perry Bridge deck and structural repairs over Mississippi River at Chester. Project involves 10 131 10 0 Engineering: MO 51 bridge L0135. \$810,000 IDOT funds. Route: Job No.: 9P3104 R/W: 0 0 0.40 MPO: N Length: 0 1,719 0 Construction: Fund Cat: Statewide Interstate And Major Bridge Fed: 1.030 30 Local: 810 State: 810 FFOS: 0 0 2018 Anticipated Fed Cat: NHPP Sec Cat: Awd Date: Rehab And Reconst Payments: 1.870 TIP#: Future Cost: Estimate Total County: Perry Pavement improvements from 1.2 miles east of Rte. 61 (near Main Street) to 0.4 mile west 0 Engineering: 116 0 0 MO 51 of I-55 (at Southtown Lane). Route: 9P3115 R/W· Job No.: Length: 4.12 MPO: N Construction: 1,305 Fund Cat: Taking Care Of System Fed: 1,137 284 State: Local: FFOS: 0 0 0 Sec Cat: Thin Lift Overlay Awd Date: Fall 15 Anticipated Fed Cat: S.T.P. Payments: 0 TIP#: Future Cost: Estimate Total: 1,421 Perry Pavement improvements from Rte. 61 to the end of state maintenance. County: 81 0 0 0 Engineering: Route: RT A **9S3056** R/W: Job No.: 12.94 MPO: N Length: Construction: 1.044 Fund Cat: Taking Care Of System AC-State: 900 State: 225 Local: FFOS: 0 0 0 Sec Cat: Thin Lift Overlay Awd Date: Winter 16 Anticipated Fed Cat: S.T.P.

Future Cost:

Estimate Total

Payments:

1,127

 $<sup>{}^*\</sup> Subject\ to\ the\ approval\ of\ the\ Transportation\ Improvement\ Plan\ by\ the\ governing\ Metropolitan\ Planning\ Organization.$ 



P.O. Box 270 Jefferson City, MO 65102

Construction contingency applied to construction cost in the year the project is awarded. Three percent project growth factor compounded annually is applied to right-of-way and construction costs in program years 2, 3, 4, and 5. STATE FISCAL YEAR PROJECT BUDGETING No inflation is applied to the Funding From Other Sources (FFOS) or Payments. 7/2015- 7/2016- 7/2017- 7/2018- 7/2019-Engineering includes PE costs, CE costs and R/W incidentals. Prior Prog. 6/2016 6/2017 6/2018 6/2019 6/2020 County: Pavement improvements from Rte. A in Perry County to Rte. 61 in Cape Girardeau 79 0 Engineering: RT C Route: Job No.: 983057 R/W: Length: 12.30 MPO: N Construction: 1,017 0 0 Fund Cat: Taking Care Of System AC-State: 877 State: 219 Local: FFOS: 0 0 0 Sec Cat: Thin Lift Overlay Awd Date: Winter 16 Anticipated Fed Cat: S.T.P. Payments: 0 TIP#: Future Cost: Estimate Total 1,098 Perry Pavement improvements from Rte. B to Rte. O. County: 45 0 0 0 Engineering: Route: RT K **9S3040** R/W: Job No.: 5.73 MPO: N Length: Construction: 587 0 0 Fund Cat: Taking Care Of System AC-State: 506 State: **126** Local: FFOS: Thin Lift Overlay Awd Date: Winter 16 Anticipated Fed Cat: S.T.P. Payments: 0 TIP #: Future Cost: Estimate Total: County: Perry New connector road at Perryville Industrial Park from Rte. 61 to Rte. 51. \$2,461,571 Cost 191 0 0 512 0 Engineering: RT AC Share, \$1.520,000 Economic Development Administration, \$226,389 STP-Urban and Route: 9P3093 Job No.: \$1,580,059 Perryville funds. R/W: 1,380 0.00 MPO: N Length: 4,558 0 Construction: Fund Cat: Major Projects & Emerging Needs Fed: **4.492** 378 Local: 1.580 State: 0 0 0 FFOS: 5,788 S.T.P. Sec Cat: Regional Awd Date: Fall 15 Anticipated Fed Cat: Payments: 0 TIP#: Estimate Total 6.641 Future Cost: Scott County: Interchange improvements south of Scott City. 786 0 Engineering: 300 995 0 IS 55 Route: Job No.: 010956 R/W· 300 1,613 Length: 26.12 MPO: N Construction: 11,764 Fund Cat: Major Projects & Emerging Needs Fed: 13.205 State: 1.467 Local: FFOS: 0 0 0 2017 Anticipated Fed Cat: Federal Oversight Sec Cat: Regional Awd Date: NHPP Payments: 0 TIP#: 15,758 Future Cost: Estimate Total: Scott Job Order Contracting for concrete pavement repair from Rte. 60 in Scott County to the County: 11 0 0 0 Engineering: Route: IS 55 Arkansas State line and all of I-155. 0 0I3002U R/W: Job No.: 76.99 MPO: N Length: Construction: 125 Fund Cat: Statewide Interstate And Major Bridge Fed: 122 State: 14 Local: FFOS: 0 0 0 0 Anticipated Fed Cat: Sec Cat: Preventive Maint Awd Date: 2016 NHPP 0 Payments: TIP#: Future Cost: Estimate Total 136

<sup>\*</sup> Subject to the approval of the Transportation Improvement Plan by the governing Metropolitan Planning Organization.



P.O. Box 270 Jefferson City, MO 65102

Construction contingency applied to construction cost in the year the project is awarded. Three percent project growth factor compounded annually is applied to right-of-way and construction costs in program years 2, 3, 4, and 5. STATE FISCAL YEAR PROJECT BUDGETING No inflation is applied to the Funding From Other Sources (FFOS) or Payments. 7/2015- 7/2016- 7/2017- 7/2018- 7/2019-Engineering includes PE costs, CE costs and R/W incidentals. 6/2016 6/2017 Prior Prog. 6/2018 6/2019 6/2020 County: Scott Job Order Contracting for asphalt pavement repair from Rte. 60 in Scott County to the Engineering: 11 0 IS 55 Arkansas State line and all of I-155. Route: Job No.: 013002V R/W: Length: 66.27 MPO: N Construction: 125 0 0 Fund Cat: Statewide Interstate And Major Bridge 122 State: Fed: 14 Local: FFOS: 0 0 0 Sec Cat: Preventive Maint Awd Date: 2016 Anticipated Fed Cat: NHPP Payments: TIP#: Future Cost: Estimate Total 136 Pavement improvements from I-57 to Arkansas State line. County: Scott 125 1,000 0 0 Engineering: IS 55 Route: 913111 R/W: 0 Job No.: MPO: N 29.40 Length: Construction: 13,140 0 Fund Cat: Statewide Interstate And Major Bridge Fed: 12.837 State: 1.428 Local: FFOS: 0 Rehab And Reconst Awd Date: 2017 Anticipated Fed Cat: **NHPP** Federal Oversight Sec Cat: Payments: 0 TIP#: Future Cost: Estimate Total 14,265 County: Scott Bridge improvements over the railroad and Rte. M. Project involves bridge J0356. 10 50 132 53 0 Engineering: US 61 Route: Job No.: **9S3063** R/W: 2 0 0 0.20 MPO: N Length: 0 1,264 0 Construction: Fund Cat: Taking Care Of System Fed: 1.201 300 State: Local: 0 0 FFOS: 0 Anticipated Fed Cat: NHPP Sec Cat: Rehab And Reconst Awd Date: 2018 Payments: 0 TIP#: Future Cost: Estimate Total: 1,511 County: Scott High friction surface treatment on ramp curves at I-55/I-57 interchange. \$76,800 0 Engineering: 10 0 0 RP IS55N TO IS57N Accelerated Innovation Deployment (AID) and \$12,000 AID credit for testing. Route: R/W· Job No.: 913103 Length: 0.00MPO: N Construction: 96 95 11 Local: Fund Cat: Safety Fed: State: FFOS: 89 0 0 0 Sec Cat: Safety Awd Date: Fall 15 Anticipated Fed Cat: Safety Payments: 0 0 TIP#: Estimate Total: Future Cost: Shannon Pavement improvement from Rte. 60 to Rte. 160. County: 136 0 0 0 Engineering: Route: MO 19 9P3119 R/W: Job No.: 25.89 MPO: N Length: Construction: 1,383 Fund Cat: Taking Care Of System AC-State: 1.215 State: 304 Local: FFOS: 0 0 0 Anticipated Fed Cat: Sec Cat: Thin Lift Overlay Awd Date: Fall 15 NHPP 0 Payments: TIP#: Future Cost: Estimate Total 1,519

<sup>\*</sup> Subject to the approval of the Transportation Improvement Plan by the governing Metropolitan Planning Organization.



TIP#:

#### 2016-2020 Highway and Bridge Construction Schedule

P.O. Box 270 Jefferson City, MO 65102

Construction contingency applied to construction cost in the year the project is awarded. Three percent project growth factor compounded annually is applied to right-of-way and construction costs in program years 2, 3, 4, and 5. STATE FISCAL YEAR PROJECT BUDGETING No inflation is applied to the Funding From Other Sources (FFOS) or Payments. 7/2015- 7/2016- 7/2017- 7/2018- 7/2019-Engineering includes PE costs, CE costs and R/W incidentals. Prior Prog. 6/2016 6/2017 6/2018 6/2019 6/2020 County: Shannon Guardrail improvements at various locations along Rtes. 60, 63, and 67. 217 0 Engineering: **US 60** Route: Job No.: 9P3112 R/W: Length: 222.30 MPO: N Construction: 1,999 0 0 Fed: 1.994 222 Local: Fund Cat: Safety State: FFOS: 0 0 0 Sec Cat: Safety Awd Date: Winter 16 Anticipated Fed Cat: Safety Payments: 0 TIP#: Future Cost: Estimate Total 2,216 St. Francois Pavement improvements from St. Francois River Bridge to Jefferson County. County: 343 669 0 0 0 Engineering: **US 67** Route: 0P2298 R/W: Job No.: 22.94 MPO: N Length: 8,284 Construction: 0 Fund Cat: Taking Care Of System State: 1.791 Local: Fed: 7.162 FFOS: Rehab And Reconst Awd Date: Fall 15 Anticipated Fed Cat: NHPP Federal Oversight Sec Cat: Payments: 0 TIP#: Future Cost: Estimate Total 9.296 County: St. Francois Pavement improvements from Rte. 67 to Washington County line. 0 0 228 0 Engineering: **MO8** Route: Job No.: 9P3114 R/W: 5 8.89 MPO: N Length: 2,899 0 Construction: Fund Cat: Taking Care Of System AC-State: 2,505 627 State: Local: 0 0 0 FFOS: NHPP Sec Cat: Thin Lift Overlay Awd Date: Fall 15 Anticipated Fed Cat: Payments: 0 TIP#: Estimate Total 3,132 Future Cost: County: St. Francois Pavement improvements from Rte. M to Rte. 32 in Bismarck. 0 Engineering: 33 0 0 RT BB Route: 983065 R/W· Job No.: Length: 6.38 MPO: N Construction: 406 Fund Cat: Taking Care Of System 351 88 AC-State: State: Local: FFOS: 0 0 Anticipated Fed Cat: Sec Cat: Thin Lift Overlay Awd Date: Winter 16 S.T.P. Payments: 0 TIP#: Estimate Total: Future Cost: 441 St. François Pavement improvements from Rte. D to Rte. 32. County: 70 0 0 0 Engineering: Route: RT C **9S3055** R/W: 0 Job No.: 12.89 MPO: N Length: Construction: 880 Fund Cat: Taking Care Of System AC-State: 760 State: 190 Local: FFOS: 0 0 0 Sec Cat: Thin Lift Overlay Awd Date: Winter 16 Anticipated Fed Cat: S.T.P. 0 Payments:

Future Cost:

Jun-10-2015 Section 4 - 10 **District Southeast Dollars in Thousands** 

Estimate Total

952

<sup>\*</sup> Subject to the approval of the Transportation Improvement Plan by the governing Metropolitan Planning Organization.



P.O. Box 270 Jefferson City, MO 65102

Construction contingency applied to construction cost in the year the project is awarded. Three percent project growth factor compounded annually is applied to right-of-way and construction costs in program years 2, 3, 4, and 5. STATE FISCAL YEAR PROJECT BUDGETING No inflation is applied to the Funding From Other Sources (FFOS) or Payments. 7/2015- 7/2016- 7/2017- 7/2018- 7/2019-Engineering includes PE costs, CE costs and R/W incidentals. Prior Prog. 6/2016 6/2017 6/2018 6/2019 6/2020 County: St. Francois Pavement improvements from Jefferson County line to Desoto Road in Bonne Terre. 44 0 Engineering: RT E Route: Job No.: 983036 R/W: Length: 6.44 MPO: N Construction: 602 0 0 Fund Cat: Taking Care Of System AC-State: 517 State: 129 Local: FFOS: 0 0 0 0 Sec Cat: Thin Lift Overlay Awd Date: Fall 15 Anticipated Fed Cat: S.T.P. Estimate Total Payments: 0 TIP#: Future Cost: 649 St. Francois Pavement improvements from Rte. OO to Rte. AA. County: 37 0 0 0 Engineering: RT F Route: 9S3038 R/W: Job No.: 7.03 MPO: N Length: Construction: 467 0 0 Fund Cat: Taking Care Of System AC-State: 404 State: 100 Local: FFOS: Awd Date: Thin Lift Overlay Winter 16 Anticipated Fed Cat: S.T.P. Payments: 0 TIP #: Future Cost: Estimate Total: 509 County: St. Francois Pavement improvements from Rte. 32 in Bismark to Rte. 21. 0 0 57 0 Engineering: RT N Route: **9S3035** Job No.: R/W: 9.48 MPO: N Length: 772 0 0 Construction: Fund Cat: Taking Care Of System AC-State: State: 166 663 Local: 0 0 0 FFOS: 0 S.T.P. Sec Cat: Thin Lift Overlay Awd Date: Anticipated Fed Cat: Winter 16 Payments: 0 832 TIP#: Estimate Total Future Cost: County: St. Francois Pavement improvements from Rte. N to Rte. 221. 0 Engineering: 31 0 0 RT NN Route: 983037 R/W· Job No.: Length: 4.40 MPO: N Construction: 377 Fund Cat: Taking Care Of System 327 81 AC-State: State: Local: FFOS: 0 0 0 Anticipated Fed Cat: Sec Cat: Thin Lift Overlay Awd Date: Winter 16 S.T.P. Payments: 0 TIP#: Future Cost: Estimate Total: St. François Pavement improvements and widening for shoulders and rumble stripes from 7th Street County: 72 0 0 0 Engineering: Route: RT O in Park Hills to Rte. D. 983039 5 R/W: Job No.: 4.13 MPO: N Length: Construction: 913 Fund Cat: Taking Care Of System AC-State: 792 State: 198 Local: FFOS: 0 0 0 0 Anticipated Fed Cat: Sec Cat: Thin Lift Overlay Awd Date: Winter 16 S.T.P. 0 Payments: TIP#: Future Cost: Estimate Total 995

Jun-10-2015 Section 4 - 11 District Southeast Dollars in Thousands

<sup>\*</sup> Subject to the approval of the Transportation Improvement Plan by the governing Metropolitan Planning Organization.



P.O. Box 270 Jefferson City, MO 65102

Construction contingency applied to construction cost in the year the project is awarded. Three percent project growth factor compounded annually is applied to right-of-way and construction costs in program years 2, 3, 4, and 5. STATE FISCAL YEAR PROJECT BUDGETING No inflation is applied to the Funding From Other Sources (FFOS) or Payments. 7/2015- 7/2016- 7/2017- 7/2018- 7/2019-Engineering includes PE costs, CE costs and R/W incidentals. 6/2016 6/2017 Prior Prog. 6/2018 6/2019 6/2020 County: Ste. Genevieve Job Order Contracting for concrete pavement repair from the Jefferson County line to Engineering: 11 0 IS 55 Rte. 60 in Scott County and all of I-57 in Missouri. Route: Job No.: 013002S R/W: Length: 121.10 MPO: Y Construction: 125 0 0 Fund Cat: Statewide Interstate And Major Bridge 122 Fed: State: 14 Local: FFOS: 0 0 0 0 Sec Cat: Preventive Maint Awd Date: 2016 Anticipated Fed Cat: NHPP Payments: 0 TIP#: Future Cost: Estimate Total 136 Ste. Genevieve Job Order Contracting for asphalt pavement repair from the Jefferson County line to Rte. County: Engineering: 11 0 0 0 Route: IS 55 60 in Scott County and all of I-57 in Missouri. 0I3002T R/W: Job No.: 121.10 MPO: Y Length: Construction: 125 0 0 Fund Cat: Statewide Interstate And Major Bridge **122** State: 14 Local: Fed: FFOS: Sec Cat: Preventive Maint Awd Date: 2016 Anticipated Fed Cat: NHPP Payments: 0 TIP #: Future Cost: Estimate Total: 136 County: Ste. Genevieve Pavement improvements from Rte. 61 in Ste. Genevieve to Rte. N. 0 0 49 0 Engineering: RT M Route: **9S3032** Job No.: R/W: 7.31 MPO: N Length: 661 0 0 Construction: Fund Cat: Taking Care Of System AC-State: 568 State: 142 Local: 0 0 0 FFOS: 0 S.T.P. Sec Cat: Thin Lift Overlay Awd Date: Anticipated Fed Cat: Winter 16 Payments: 0 713 TIP#: Estimate Total Future Cost: County: Stoddard Bridge improvements over Castor River. Project involves bridge S0168. 11 0 Engineering: 20 156 0 RT K Route: 983069 R/W· 3 Job No.: Length: 0.03 MPO: N Construction: 966 Fund Cat: Taking Care Of System 229 Fed: 916 State: Local: FFOS: 0 0 Sec Cat: Rehab And Reconst Awd Date: 2017 Anticipated Fed Cat: NHPP Payments: 0 TIP#: Future Cost: Estimate Total: 1,156 Stoddard Bridge improvements over St. Francois River. Project involves bridge R0318. County: 30 53 109 0 0 Engineering: Route: RT U **9S3051** R/W: 2 0 Job No.: 0.20 MPO: N Length: Construction: 993 Fund Cat: Taking Care Of System Fed: 925 State: 232 Local: FFOS: 0 0 0 Anticipated Fed Cat: Sec Cat: Rehab And Reconst Awd Date: Fall 16 NHPP 0 Payments: TIP#: Future Cost: Estimate Total 1,187

Jun-10-2015 Section 4 - 12 District Southeast Dollars in Thousands

<sup>\*</sup> Subject to the approval of the Transportation Improvement Plan by the governing Metropolitan Planning Organization.



County:

Job No.: Length:

Route:

TIP#:

County:

Job No.:

Length:

Sec Cat:

TIP#:

Route:

Various

Various

0P3011J

Fund Cat: Taking Care Of System

MPO: N

MPO: N

Awd Date:

Southeast District.

Awd Date:

0.00

Sec Cat: N- Ada Trans

Various

Various

9P3072

Fund Cat: Taking Care Of System

**Routine Maintenance** 

0.00

#### 2016-2020 Highway and Bridge Construction Schedule

P.O. Box 270 Jefferson City, MO 65102

0

1,100

1,100

1

Engineering:

Construction:

R/W·

FFOS:

R/W:

FFOS:

Payments:

Payments:

Engineering:

Construction:

0

0

0

0

0

0

0

0

0

0

19

0

0

0

258

Three percent project growth factor compounded annually is applied to right-of-way and construction costs in program years 2, 3, 4, and 5. STATE FISCAL YEAR PROJECT BUDGETING No inflation is applied to the Funding From Other Sources (FFOS) or Payments. 7/2015- 7/2016- 7/2017- 7/2018- 7/2019-Engineering includes PE costs, CE costs and R/W incidentals. 6/2016 Prior Prog. 6/2017 6/2018 6/2019 6/2020 County: Texas Pavement improvements in the westbound lanes from Rte. 95 to Rte. 60/63 interchange. 10 10 10 182 Engineering: **US 60** Route: Job No.: 9P3120 R/W: Length: 11.94 MPO: N Construction: 0 2,408 Fund Cat: Taking Care Of System Fed: 2.096 State: **524** Local: FFOS: 0 A 0 Sec Cat: Thin Lift Overlay Awd Date: 2019 Anticipated Fed Cat: NHPP Payments: 0 TIP#: Future Cost: Estimate Total 2,620 Texas Pavement improvements from Rte. 32 to Rte. E. County: 33 1 1 199 Engineering: **US 63** Route: 9P2243 R/W: 0 Job No.: 10.84 MPO: N Length: Construction: 0 3.194 Fund Cat: Taking Care Of System State: 679 Local: Fed: **2.717** FFOS: 0 Awd Date: Sec Cat: Thin Lift Overlay 2019 Anticipated Fed Cat: **NHPP** Federal Oversight Payments: 0 TIP#: Future Cost: Estimate Total 3,429 County: Texas Pavement improvements from Rte. U to Rte. 60 in Cabool. 5 5 67 Engineering: **US 63** Route: Job No.: 9P3117 R/W: 0 0 3.27 MPO: N Length: 906 0 Construction: Fund Cat: Taking Care Of System Fed: 791 197 State: Local: 0 0 FFOS: 0 Anticipated Fed Cat: NHPP Sec Cat: Thin Lift Overlay Awd Date: 2019 Payments: 0 988 TIP#: Future Cost: Estimate Total

2017

Future Cost:

\$1,100,000 Statewide Transportation Enhancement funds.

2016

Future Cost:

Enhancement projects at various primary route locations in the Southeast District.

Fed:

Fed:

Anticipated Fed Cat:

Anticipated Fed Cat:

Job Order Contracting for guard cable and guardrail repair at various locations in the

880

222

State:

State:

Estimate Total:

Jun-10-2015 Section 4 - 13 District Southeast Dollars in Thousands

Estimate Total

220 Local:

56 Local:

S.T.P.

S.T.P.

1.100

280

<sup>\*</sup> Subject to the approval of the Transportation Improvement Plan by the governing Metropolitan Planning Organization.



P.O. Box 270 Jefferson City, MO 65102

Construction contingency applied to construction cost in the year the project is awarded. Three percent project growth factor compounded annually is applied to right-of-way and construction costs in program years 2, 3, 4, and 5. STATE FISCAL YEAR PROJECT BUDGETING No inflation is applied to the Funding From Other Sources (FFOS) or Payments. 7/2015- 7/2016- 7/2017- 7/2018- 7/2019-Engineering includes PE costs, CE costs and R/W incidentals. Prior Prog. 6/2016 6/2017 6/2018 6/2019 6/2020 County: Various Job Order Contracting for guard cable and guardrail repair at various locations in the Engineering: 20 0 Various Route: Southeast District. Job No.: 9P3074 R/W: Length: 0.00 MPO: N Construction: 250 0 0 Fund Cat: Taking Care Of System AC-State: 216 State: 54 Local: FFOS: A 0 0 0 Sec Cat: **Routine Maintenance** Awd Date: Fall 15 Anticipated Fed Cat: S.T.P. Payments: 0 TIP#: Future Cost: Estimate Total 270 Wavne Pavement improvements from bridge over Big Creek to Rte. 34. County: 32 0 0 0 Engineering: MO 143 Route: **9S3049** R/W: Job No.: 5.93 MPO: N Length: Construction: 391 0 0 Fund Cat: Taking Care Of System AC-State: 339 State: 84 Local: FFOS: Awd Date: Thin Lift Overlay Winter 16 Anticipated Fed Cat: S.T.P. Payments: TIP #: Future Cost: Estimate Total: 425 Wavne County: Bridge improvements over Cedar Creek. Project involves bridge A0067. 26 103 275 75 0 Engineering: **US 67** Route: 9P3064 Job No.: R/W: 0 2 0 0.20 MPO: N Length: 2,538 0 0 Construction: Fund Cat: Taking Care Of System Fed: **2,394** State: **599** Local: 0 FFOS: 0 0 Sec Cat: Rehab And Reconst Awd Date: 2018 Anticipated Fed Cat: **NHPP** Federal Oversight Payments: TIP #: Future Cost: Estimate Total: 3.019 Wright Pavement improvements from the Webster County line to Whetstone Creek. County: 102 Engineering: 75 75 298 0 US 60 Route: Job No.: 9P3004 R/W· 0 13.43 Length: MPO: N Construction: 3,832 Fund Cat: Taking Care Of System Fed: **3.424** State: **856** Local: FFOS: 0 0 Federal Oversight Sec Cat: Thin Lift Overlay Awd Date: 2018 Anticipated Fed Cat: NHPP Payments: 0 TIP#: 4,382 Future Cost: Estimate Total: Wright Pavement improvements from 4.9 miles west of Rte. 95 to 0.5 mile east of Webster County County: 530 0 0 0 Engineering: Route: US 60 9P3004B R/W: Job No.: 18.78 MPO: N Length: Construction: 6,631 AC-State: 5,729 Fund Cat: Taking Care Of System State: 1.432 Local: FFOS: 0 0 0 Sec Cat: Thin Lift Overlay Awd Date: Winter 16 Anticipated Fed Cat: NHPP 0 Payments: TIP#: Future Cost: Estimate Total: 7,161

<sup>\*</sup> Subject to the approval of the Transportation Improvement Plan by the governing Metropolitan Planning Organization.





P.O. Box 270 Jefferson City, MO 65102

Construction contingency applied to construction cost in the year the project is awarded. Three percent project growth factor compounded annually is applied to right-of-way and construction costs in program years 2, 3, 4, and 5. STATE FISCAL YEAR PROJECT BUDGETING No inflation is applied to the Funding From Other Sources (FFOS) or Payments. 7/2015- 7/2016- 7/2017- 7/2018- 7/2019-Engineering includes PE costs, CE costs and R/W incidentals. 6/2016 6/2017 6/2018 6/2019 Prior Prog. 6/2020 County: Wright Pavement improvements from Whetstone Creek in Wright County to Rte. 63 in Cabool. 77 Engineering: 817 0 Route: US 60 Job No.: 9P3078 R/W: Length: 16.05 MPO: N Construction: 9,124 0 0 Fund Cat: Taking Care Of System Fed: 7.953 State: 1.988 Local: FFOS: 0 0 0 0 Sec Cat: Rehab And Reconst Awd Date: Fall 15 Anticipated Fed Cat: NHPP 10,018 Payments: 0 TIP#: Future Cost: Estimate Total County: Wright Pavement improvements from Rte. 60 west of Mountain Grove to Rte. 60 east of Engineering: 59 0 0 0 **BU 60** Route: Mountain Grove. \$673,000 Community Development Block Grant (CDBG) funds. 9S3014D R/W: Job No.: 6.03 MPO: N Length: Construction: 788 0 0 Fund Cat: Taking Care Of System AC-State: 677 State: 170 Local: FFOS: 673 0 Thin Lift Overlay Awd Date: Winter 16 Anticipated Fed Cat: S.T.P. Payments: 0 0 TIP #: Future Cost: Estimate Total: 850 County: Wright Pavement improvements from Bus. 60 (Third Street) to Clouse Street west in Mountain 0 0 Engineering: 15 0 MO 95 Grove. \$134,000 Community Development Block Grant (CDBG) funds. Route: **9S3076** Job No.: R/W: 1.44 MPO: N Length: 142 0 Construction: Fund Cat: Taking Care Of System AC-State: 126 State: 31 Local: 134 0 0 0 FFOS: S.T.P. Sec Cat: Thin Lift Overlay Awd Date: Anticipated Fed Cat: Spring 16 Payments: 0 0 TIP#: Future Cost: Estimate Total 159

<sup>\*</sup> Subject to the approval of the Transportation Improvement Plan by the governing Metropolitan Planning Organization.

Jun-10-2015 Section 4 - 15 District Southeast





P.O. Box 270 Jefferson City, MO 65102

Construction contingency applied to construction cost in the year the project is awarded. Three percent project growth factor compounded annually is applied to right-of-way and construction costs in program years 2, 3, 4, and 5.

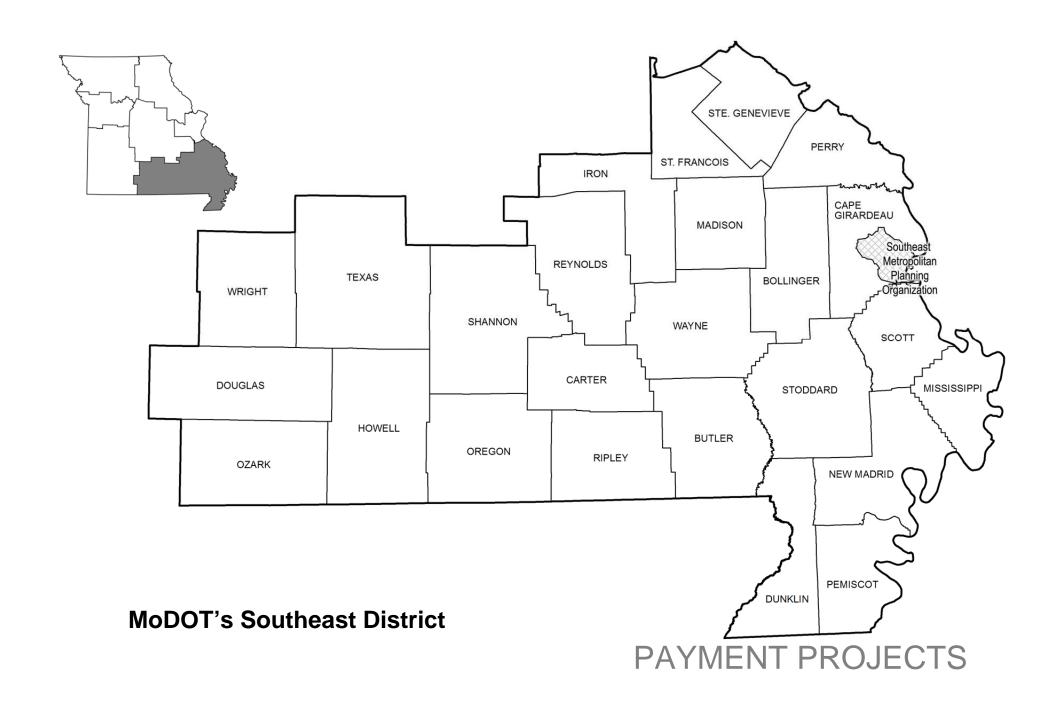
No inflation is applied to the Funding From Other Sources (FFOS) or Payments. Engineering includes PE costs, CE costs and R/W incidentals.

	STATE FISCAL YEAR PROJECT BUDGETING							
	Prior Prog.	7/2015- 6/2016	7/2016- 6/2017	7/2017- 6/2018	7/2018- 6/2019	7/2019- 6/2020		
FFOS:	0	12,120	0	810	0	0		
Total R/W:	300	4,249	19	23	0	0		
Total Construction:	0	74,740	34,339	20,050	12,673	0		
Paybacks:	0	0	0	0	0	0		
Sub-Total:	300	78,989	34,358	20,073	12,673	0		
Total Engineering:	2,786	7,831	3,281	1,842	904	0		
Grand Total:	3,086	86,820	37,639	21,915	13,577	0		
	_	2016	2017	2018	2019	2020		
	State	15,523	4,836	3,628	2,715	0		
	AC-State	29,246	0	0	0	0		
	Local	2,336	0	810	0	0		
Sul	b-total State	47,105	4,836	4,438	2,715	0		
Federal								
Sub-t	otal Federal	39,715	32,803	17,477	10,862	0		
G	rand Total	86,820	37,639	21,915	13,577	0		

Project Count: 73

<sup>\*</sup> Subject to the approval of the Transportation Improvement Plan by the governing Metropolitan Planning Organization.

Jun-10-2015 Section 4 - 1 District Southeast





P.O. Box 270 Jefferson City, MO 65102

Construction contingency applied to construction cost in the year the project is awarded. Three percent project growth factor compounded annually is applied to right-of-way and construction costs in program years 2, 3, 4, and 5. No inflation is applied to the Funding From Other Sources (FFOS) or Payments.

STATE FISCAL YEAR PROJECT BUDGETING 7/2015- 7/2016- 7/2017- 7/2018- 7/2019-Engineering includes PE costs, CE costs and R/W incidentals. 6/2016 Prior Prog. 6/2017 6/2018 6/2019 6/2020 County: Mississippi Payment to IDOT for bridge improvements over Mississippi River at Cairo. Project Engineering: 0 IS 57 involves bridge A2000. Route: Job No.: 913002 R/W: Length: 0.36 MPO: N Construction: 0 0 Fund Cat: Statewide Interstate And Major Bridge State: 10 Local: Fed: FFOS: 0 0 0 Sec Cat: Preventive Maint Awd Date: N/A Anticipated Fed Cat: NHPP Payments: 100 0 TIP#: Future Cost: Estimate Total 100 Mississippi Payment to IDOT for engineering for new navigational light system over Mississippi County: 0 0 0 Engineering: Route: IS 57 River at Cairo. Project involves bridge A2000. 913098 R/W: Job No.: 0.80 MPO: N Length: Construction: 0 Fund Cat: Statewide Interstate And Major Bridge State: 10 Local: Fed: FFOS: Awd Date: **Systems Operations** N/A Anticipated Fed Cat: NHPP Payments: 100 TIP #: Future Cost: Estimate Total County: Mississippi Payment to IDOT for new navigational lighting system over Mississippi River at Cairo. 0 0 0 Engineering: IS 57 Route: Project involves bridge A2000. Job No.: 913099 R/W: 0.80 MPO: N Length: 0 0 Construction: Fund Cat: Statewide Interstate And Major Bridge Fed: 450 50 Local: State: 0 0 0 FFOS: NHPP Sec Cat: **Systems Operations** Awd Date: N/A Anticipated Fed Cat: 500 Payments: 0 500 TIP#: Future Cost: Estimate Total County: Mississippi Payment to IDOT for bridge improvements over Mississippi River at Cairo. Project 0 Engineering: 0 0 0 **US 60** involves bridge K0950. Route: **9S3097** R/W· Job No.: Length: 0.42 MPO: N Construction: Fund Cat: Statewide Interstate And Major Bridge Fed: 1,200 300 State: Local: FFOS: 0 0 0 Sec Cat: Rehab And Reconst Awd Date: N/A Anticipated Fed Cat: NHPP 1,500 1,500 Payments: TIP#: Future Cost: Estimate Total: Pemiscot Payment to Tennessee Department of Transportation for scour remediation at County: 0 0 0 Engineering: Route: IS 155 Caruthersville Mississippi River Bridge. Involves bridge A1700. 913087 R/W: 0 Job No.: 0.50 MPO: N Length: Construction: Fund Cat: Statewide Interstate And Major Bridge Fed: **2,700** State: 300 Local: FFOS: 0 0 0 Sec Cat: Preventive Maint Awd Date: N/A Anticipated Fed Cat: NHPP 3,000 Payments: TIP#: Future Cost: Estimate Total 3.000

Jun-10-2015 Section 4 - 1 **District Southeast Dollars in Thousands** 

<sup>\*</sup> Subject to the approval of the Transportation Improvement Plan by the governing Metropolitan Planning Organization.





P.O. Box 270 Jefferson City, MO 65102

Construction contingency applied to construction cost in the year the project is awarded. Three percent project growth factor compounded annually is applied to right-of-way and construction costs in program years 2, 3, 4, and 5. STATE FISCAL YEAR PROJECT BUDGETING No inflation is applied to the Funding From Other Sources (FFOS) or Payments. 7/2015- 7/2016- 7/2017- 7/2018- 7/2019-Engineering includes PE costs, CE costs and R/W incidentals. 6/2016 6/2017 6/2019 Prior Prog. 6/2018 6/2020 Payment to Tennessee Department of Transportation for repair of bridge deck expansion County: Pemiscot Engineering: 0 Route: IS 155 joints and navigation lights at Caruthersville Mississippi River Bridge. Involves bridge Job No.: 913088 R/W: Length: 0.50 MPO: N Construction: 0 0 Fund Cat: Taking Care Of System Fed: 1.620 **180** Local: State: FFOS: 0 0 0 Sec Cat: **Preventive Maint** Awd Date: N/A Anticipated Fed Cat: NHPP 1,800 Payments: 1,800 TIP#: Future Cost: Estimate Total Various Payback for Safe and Sound bridges for the Southeast District. County: Engineering: 0 0 0 0 Various Route: Job No.: 5B0800Z R/W: 99 Length: 0.00MPO: N Construction: 0 Fund Cat: Taking Care Of System Fed: State: 29,970 Sec Cat: Rehab And Reconst Awd Date: N/A Anticipated Fed Cat: State FFOS: 99 75,001 -51,460 TIP #: Future Cost: Estimate Total: Payments: 21,391 5,994 5,994 5,994 5,994 5,994 100,000 County: Various On-call work zone enforcement at various locations in the Southeast District. 0 0 0 0 Engineering: Route: Various 9P3105 Job No.: R/W: Length: 0.00 MPO: N 0 0 Construction: Fund Cat: Safety Fed: 67 State: 8 Local: 0 0 0 0 FFOS: Anticipated Fed Cat: Sec Cat: Safety Awd Date: N/A Safety 75 Payments: 0 TIP#: Future Cost: Estimate Total

<sup>\*</sup> Subject to the approval of the Transportation Improvement Plan by the governing Metropolitan Planning Organization.

Jun-10-2015 Section 4 - 2 District Southeast





P.O. Box 270 Jefferson City, MO 65102

Construction contingency applied to construction cost in the year the project is awarded. Three percent project growth factor compounded annually is applied to right-of-way and construction costs in program years 2, 3, 4, and 5.

No inflation is applied to the Funding From Other Sources (FFOS) or Payments.

Engineering includes PE costs, CE costs and R/W incidentals.

	STATE FISCAL YEAR PROJECT BUDGETING							
	Prior Prog.	7/2015- 6/2016	7/2016- 6/2017	7/2017- 6/2018	7/2018- 6/2019	7/2019- 6/2020		
FFOS:	99	0	0	0	0	0		
Total R/W:	99	0	0	0	0	0		
Total Construction:	0	0	0	0	0	0		
Paybacks:	21,391	6,169	12,394	5,994	6,494	5,994		
Sub-Total:	21,490	6,169	12,394	5,994	6,494	5,994		
Total Engineering:	0	0	0	0	0	0		
Grand Total:	21,490	6,169	12,394	5,994	6,494	5,994		
	_	2016	2017	2018	2019	2020		
	State	6,012	6,784	5,994	6,044	5,994		
	AC-State	0	0	0	0	0		
	Local	0	0	0	0	0		
Sui	b-total State	6,012	6,784	5,994	6,044	5,994		
Federal				_		_		
Sub-t	otal Federal	157	5,610	0	450	0		
G	Frand Total	6,169	12,394	5,994	6,494	5,994		

Project Count: 8

<sup>\*</sup> Subject to the approval of the Transportation Improvement Plan by the governing Metropolitan Planning Organization.

Jun-10-2015 Section 4 - 1 District Southeast





P.O. Box 270 Jefferson City, MO 65102

Construction contingency applied to construction cost in the year the project is awarded. Three percent project growth factor compounded annually is applied to right-of-way and construction costs in program years 2, 3, 4, and 5.

No inflation is applied to the Funding From Other Sources (FFOS) or Payments. Engineering includes PE costs, CE costs and R/W incidentals.

Southeast

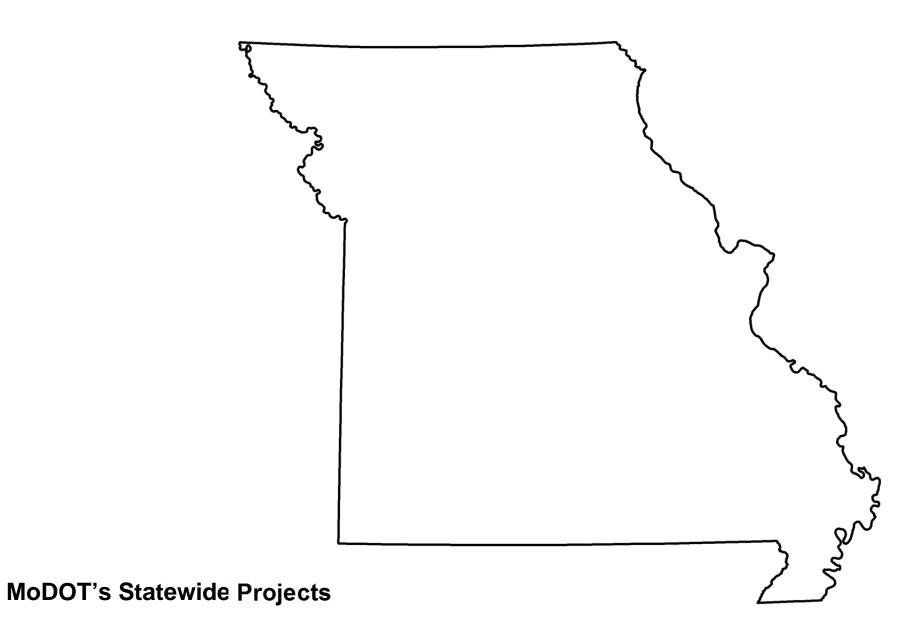
Total

	STATE FISCAL YEAR PROJECT BUDGETING							
	Prior Prog.	7/2015- 6/2016	7/2016- 6/2017	7/2017- 6/2018	7/2018- 6/2019	7/2019- 6/2020		
FFOS:	99	12,120	0	810	0	0		
Total R/W:	399	4,249	19	23	0	0		
Total Construction:	0	74,740	34,339	20,050	12,673	0		
Paybacks:	21,391	6,169	12,394	5,994	6,494	5,994		
Sub-Total:	21,790	85,158	46,752	26,067	19,167	5,994		
Total Engineering:	2,786	7,831	3,281	1,842	904	0		
Grand Total:	24,576	92,989	50,033	27,909	20,071	5,994		
	_	2016	2017	2018	2019	2020		
	State	21,535	11,620	9,622	8,759	5,994		
	AC-State	29,246	0	0	0	0		
	Local	2,336	0	810	0	0		
Su	b-total State	53,117	11,620	10,432	8,759	5,994		
Federal								
Sub-t	total Federal	39,872	38,413	17,477	11,312	0		
G	Frand Total	92,989	50,033	27,909	20,071	5,994		

Project Count: 81

<sup>\*</sup> Subject to the approval of the Transportation Improvement Plan by the governing Metropolitan Planning Organization.

Jun-10-2015 Section 4 - 1 District Southeast





Sec Cat:

TIP#:

System Expansion

#### 2016-2020 Highway and Bridge Construction Schedule

P.O. Box 270 Jefferson City, MO 65102

Construction contingency applied to construction cost in the year the project is awarded. Three percent project growth factor compounded annually is applied to right-of-way and construction costs in program years 2, 3, 4, and 5. STATE FISCAL YEAR PROJECT BUDGETING No inflation is applied to the Funding From Other Sources (FFOS) or Payments. 7/2015- 7/2016- 7/2017- 7/2018- 7/2019-Engineering includes PE costs, CE costs and R/W incidentals. 6/2016 Prior Prog. 6/2017 6/2018 6/2019 6/2020 County: Various Job Order Contracting for pavement repair at various interstate locations statewide. 0 Engineering: Various Route: Job No.: 013003 R/W: Length: 0.00 MPO: N Construction: 7,983 0 Fed: 7.185 **798** Local: Fund Cat: Statewide Interstate And Major Bridge State: FFOS: A 0 0 0 Sec Cat: Preventive Maint Awd Date: 2017 Anticipated Fed Cat: NHPP Payments: 0 TIP#: Future Cost: Estimate Total 7,983 Various Job Order Contracting for payement repair at various interstate locations statewide. County: 0 0 0 Engineering: Route: Various 013004 R/W: 0 Job No.: 0.00MPO: N Length: 8,222 Construction: 0 Fund Cat: Statewide Interstate And Major Bridge Fed: **7,400 822** Local: State: FFOS: Preventive Maint Awd Date: 2018 Anticipated Fed Cat: NHPP Payments: 0 TIP #: Future Cost: Estimate Total 8,222 County: Various Improvements at various statewide locations. Cost Share/Economic Development funds. 0 0 0 Engineering: Route: Various Job No.: 0P3004B R/W: 0 0.00 MPO: N Length: 1,458 0 Construction: Fund Cat: Major Projects & Emerging Needs Fed: 1.166 **292** Local: State: 0 0 FFOS: 0 1,416 2017 Anticipated Fed Cat: S.T.P. Sec Cat: **System Expansion** Awd Date: Payments: 0 0 1,458 TIP#: Estimate Total Future Cost: County: Various Improvements at various statewide locations. Cost Share/Economic Development funds. 0 0 Engineering: 0 0 Various Route: 0P3004C R/W· Job No.: Length: 0.00 MPO: N Construction: 3,930 Fund Cat: Major Projects & Emerging Needs **786** Fed: **3,144** State: Local: FFOS: 3,930 0 0 0 Sec Cat: **System Expansion** Awd Date: 2016 Anticipated Fed Cat: S.T.P. Payments: 0 TIP#: Future Cost: Estimate Total: 3,930 Various Improvements at various statewide locations. Cost Share/Economic Development funds. County: 0 0 0 Engineering: Route: Various 0P3004D R/W: 0 Job No.: 0.00MPO: N Length: Construction: 45,940 Fund Cat: Major Projects & Emerging Needs Fed: **36.752** State: 9.188 Local:

2017

Future Cost:

Awd Date:

Anticipated Fed Cat:

Jun-10-2015 Section 4 - 1 District Statewide Dollars in Thousands

Estimate Total:

S.T.P.

45,940

FFOS:

Payments:

44,602

0

0

0

<sup>\*</sup> Subject to the approval of the Transportation Improvement Plan by the governing Metropolitan Planning Organization.





P.O. Box 270 Jefferson City, MO 65102

Construction contingency applied to construction cost in the year the project is awarded. Three percent project growth factor compounded annually is applied to right-of-way and construction costs in program years 2, 3, 4, and 5. STATE FISCAL YEAR PROJECT BUDGETING No inflation is applied to the Funding From Other Sources (FFOS) or Payments. 7/2015- 7/2016- 7/2017- 7/2018- 7/2019-Engineering includes PE costs, CE costs and R/W incidentals. 6/2016 6/2017 6/2019 Prior Prog. 6/2018 6/2020 County: Various Improvements at various statewide locations. Cost Share/Economic Development funds. Engineering: 0 Route: Various Job No.: 0P3004E R/W: Length: 0.00 MPO: N Construction: 0 47,741 0 Fund Cat: Major Projects & Emerging Needs Fed: 38.193 State: 9,548 Local: FFOS: 0 0 45,000 0 Sec Cat: **System Expansion** Awd Date: 2018 Anticipated Fed Cat: S.T.P. Payments: 0 TIP#: Future Cost: Estimate Total 47,741 Various Improvements at various statewide locations. Cost Share/Economic Development funds. County: Engineering: 0 0 0 0 Route: Various 0P3004F R/W: Job No.: 0 0.00MPO: N Length: Construction: 0 53,441 Fund Cat: Major Projects & Emerging Needs Fed: **42,753** State: 10,688 Local: FFOS: 0 48,906 S.T.P. **System Expansion** Awd Date: 2019 Anticipated Fed Cat: Payments: 0 TIP #: Future Cost: Estimate Total 53,441 County: Various Improvements at various statewide locations. Cost Share/Economic Development funds. 0 0 0 Engineering: Route: Various 0P3004G Job No.: R/W: 0.00 MPO: N Length: 0 52,044 Construction: Fund Cat: Major Projects & Emerging Needs Fed: 41.635 State: 10.409 Local: 0 0 0 46,240 FFOS: 0 2020 Anticipated Fed Cat: S.T.P. Sec Cat: **System Expansion** Awd Date: Payments: 0 TIP#: Future Cost: Estimate Total: 52,044

<sup>\*</sup> Subject to the approval of the Transportation Improvement Plan by the governing Metropolitan Planning Organization.

Jun-10-2015 Section 4 - 2 District Statewide





P.O. Box 270 Jefferson City, MO 65102

Construction contingency applied to construction cost in the year the project is awarded. Three percent project growth factor compounded annually is applied to right-of-way and construction costs in program years 2, 3, 4, and 5.

No inflation is applied to the Funding From Other Sources (FFOS) or Payments.

Engineering includes PE costs, CE costs and R/W incidentals.

Statewide

Total

STATE FISCAL YEAR PROJECT BUDGETING							
Prior Prog.	7/2015- 6/2016	7/2016- 6/2017	7/2017- 6/2018	7/2018- 6/2019	7/2019- 6/2020		
0	3,930	46,018	45,000	48,906	46,240		
0	0	0	0	0	0		
0	3,930	55,381	55,963	53,441	52,044		
0	0	0	0	0	0		
0	3,930	55,381	55,963	53,441	52,044		
0	0	0	0	0	0		
0	3,930	55,381	55,963	53,441	52,044		
_	2016	2017	2018	2019	2020		
State	786	10,278	10,370	10,688	10,409		
AC-State	0	0	0	0	0		
Local	0	0	0	0	0		
b-total State	786	10,278	10,370	10,688	10,409		
otal Federal	3,144	45,103	45,593	42,753	41,635		
rand Total	3,930	55,381	55,963	53,441	52,044		
,	Prior Prog.  0 0 0 0 0 0 0 Control State AC-State Local b-total State	Prior Prog. 6/2015 Prog. 6/2016  0 3,930 0 0 3,930 0 0 3,930 0 0 3,930 0 0 3,930  2016  State AC-State 0 Local 0 0 0-total State 786  otal Federal 3,144	Prior Prog.         7/2015- 6/2016         7/2016-6/2017           0         3,930         46,018           0         0         0           0         3,930         55,381           0         0         0           0         3,930         55,381           0         0         0           0         3,930         55,381           0         0         0           0         3,930         55,381           2016         2017           State         786         10,278           AC-State         0         0           Local         0         0           b-total State         786         10,278           otal Federal         3,144         45,103	Prior Prog.         7/2015- 6/2016         7/2016- 6/2017         6/2018           0         3,930         46,018         45,000           0         0         0         0           0         3,930         55,381         55,963           0         0         0         0           0         3,930         55,381         55,963           0         0         0         0           0         3,930         55,381         55,963           0         0         0         0           0         3,930         55,381         55,963           2016         2017         2018           State         786         10,278         10,370           AC-State         0         0         0           Local         0         0         0           b-total State         786         10,278         10,370           otal Federal         3,144         45,103         45,593	Prior Prog.         7/2015- 7/2016- 6/2017         7/2017- 7/2018- 6/2019           0         3,930         46,018         45,000         48,906           0         0         0         0         0         0           0         3,930         55,381         55,963         53,441         55,963         53,441         0		

Project Count: 8

<sup>\*</sup> Subject to the approval of the Transportation Improvement Plan by the governing Metropolitan Planning Organization.

Jun-10-2015 Section 4 - 1 District Statewide

## Other Transportation Modes RSMo 21.795.2(3)

#### Introduction

The information in this section is in accordance with the highlighted portion in the following section of the reporting statute. "(3) The proposed allocation and expenditure of moneys and the proposed work plan for the current fiscal year, at least the next four years, and for any period of time expressed in any public transportation plan approved by either the general assembly or by the voters of Missouri. This proposed allocation and expenditure of money shall include the amounts of proposed allocation and expenditure of moneys in each of the categories listed in subdivision (1) of this subsection; …" Section 21.795.2(3), RSMo (A.L. 2009 HB 795) (emphasis added).

The 2016-2020 Statewide Transportation Improvement Program (STIP) for MoDOT includes not only data on roads and bridges, but also data on aviation, rail, water, freight and transit modes. With these measures, the STIP provides a complete image of transportation programs administered by MoDOT. However, unlike highways, MoDOT does not own or operate non-highway transportation infrastructure. This requires in-depth coordination with local officials -normally a city or county government. The STIP is included in the first part of section 3 to implement the requirements of RSMo 21.795.2(3).

During fiscal year 2015, \$95.5 million in capital, maintenance, and operating assistance was administered by MoDOT to aviation, rail, freight, water, and transit facilities. The funding sources came from a variety of federal and state government entities. This amount does not include local funding, because it rarely passes through MoDOT. In addition, the local amount shown on the attached overview sheet reflects only the portion of local match required for federal/state grants. The overview does not necessarily reflect the total local amount expended, as it is usually significantly higher.

During FY 2015, 201 highway/rail crossings were equipped or upgraded with motorist warning systems and 3 crossings were closed. Rail funding also includes \$8.9 million for the state's share of Amtrak funding for operations and railroad station upgrades.

Waterways funding included \$3.58 million for operating and capital grants to 14 public port authorities, one port commission, and assistance for two river ferry systems.

In FY 2015, \$650,000 was allocated for the Freight Enhancement program. This program provides funding for non-highway capital projects that improve the efficient movement of freight. The program provided funding for improvements in both the Southwest and St. Louis Districts.

Just over \$27 million in state and federal aviation funding was provided to develop and preserve Missouri's system of 110 general aviation airports. The Federal Aviation Administration administers federal funds for Lambert-St. Louis International, Kansas City International, Charles B Wheeler Downtown Airport, Springfield-Branson National, Columbia Regional and Joplin Regional. MoDOT completed twenty airfield capital improvement projects including seven

airfield pavement maintenance projects, five runway or taxiway extensions and various land acquisition and airfield lighting improvement projects. Additionally, funds were provided to help operate three air traffic control towers.

MoDOT procured 190 new vehicles for rural and urban public transportation providers. State transit operating assistance of \$1,719,180 supported more than 66 million passenger trips statewide. State investment was made available to 151 non-profit transportation providers and specialized organizations serving the elderly or disabled.

Multimodal Operations funding is insufficient and unreliable. There has been little increase in federal funding for rural transit and aviation programs. A more substantial, dependable, and consistent source of funding for the other modes of transportation is needed to improve the safe and efficient movement of people and goods promoting the economic prosperity of Missouri.

# OVERVIEW OF MULTIMODAL OPERATIONS PROGRAM EXPENDITURES FY 2015 Cash Expenditures

	FEDERAL	STATE				ROAD	LOCAL	TOTAL
	(\$)	Aviation Trust Fund (\$)	State Transportation Fund (\$)	General Revenue (\$)	Grade Crossing (\$)	(\$)	(\$)	(\$)
AVIATION	(Ψ)	(Ψ)	(Ψ)	(Ψ)	(Ψ)	(Ψ)	(Ψ)	(Ψ)
FAA State Block Grant	21,136,513						2,348,501	23,485,014
FAA System Plan	0						2,010,001	20, 100,011
Small Community Air Service Develop Prog	0						0	0
State Airport Capital	0	6,178,191		2,213			686,712	6,867,116
Improvement/Maintenance		3, 3, . 3 .		_,			333,	0,001,110
RAILROADS								
Passenger Rail				8,900,000				8,900,000
High-speed Rail Corridor	3,370,821			0,000,000				3,370,821
High-speed Rail Corridor(ARRA)	1,311,184							1,311,184
Hwy. /Railroad Safety Funds	13,689,173							13,689,173
Grade Crossing Safety	,,				2,749,543			2,749,543
Transit					, -,-			, ,
FTA-Section 5303	6,290,383						1,572,596	7,862,979
FTA-Section 5309	321,491						80,373	401,864
FTA-Section 5310	2,415,430						603,858	3,019,288
FTA-Section 5311	20,220,179						20,220,179	40,440,358
FTA-Section 5311-ARRA	0						,	0
FTA-Section 5316	905,914						905,914	1,811,828
FTA-Section 5317	601,167						601,167	1,202,334
State Operating Assistance			560,875	1,158,305	5			1,719,180
Missouri Elderly and Handicapped			1,274,478	970,000				2,244,478
Transportation Assistance Program								
Waterways								
Administrative Port Program			397,462					397,462
Capital Improvement Program				2,910,000	)		727,500	3,637,500
Ferryboat Program						176,000		176,000
Maritime Agreement	14,246							14,246
Freight								
Freight Enhancement Program			650,000				162,500	812,500
TOTAL	70,276,501	6,178,191	2,232,815	13,940,518	2,749,543	176,000	27,746,799	123,300,367

#### **Multimodal Operations**

The Multimodal Operations Division performs statewide planning, grant administration, and technical assistance, in the areas of aviation, railroads, transit, freight development and waterways. In addition, MoDOT has regulatory responsibility over railroads.

This section begins with an estimated financial summary for the next five state fiscal years. Financial information for fiscal year 2016 is based on the best available information. Changes in any fiscal year may occur depending on the availability of state, federal or local funds; federal or state laws and regulations; local goals and objectives; or unforeseen changes in planning variables.

Program descriptions are included within the appropriate modal area of responsibility. Current Multimodal Operations anticipated projects are provided at <a href="http://modot.org/plansandprojects/construction\_program/STIP2016-2020/index.htm">http://modot.org/plansandprojects/construction\_program/STIP2016-2020/index.htm</a>. The programs identified in this section are based on the best information available at the time of printing.

### Multimodal Operations Estimated Financial Summary – FY 2016-2020

Table 7-1 Multimodal Estimated Financial Summary		STATE FISCAL YEAR PROJECT BUDGETING					
		7/2015-	7/2016-	7/2017-	7/2018-	7/2019-	
		6/2016	6/2017	6/2018	6/2019	6/2020	
STAR Fund	State Cost	500,000	500,000	500,000	500,000	500,000	
STARTUNG	Total	500,000	500,000	500,000	500,000	500,000	
A	Federal Cost	23,615,000	24,751,000	23,738,000	22,896,000	22,965,000	
Aviation Program	State Cost	7,566,287	6,221,500	6,952,000	6,756,300	6,760,750	
	Total	31,181,287	30,972,500	30,690,000	29,652,300	29,725,750	
Railroad Program	State Cost	0	0	0	0	0	
State Supported Passenger Rail Service	Total	0	0	0	0	0	
Railroad Program	State Cost	25,000	25,000	25,000	25,000	25,000	
Station Improvements	Total	25,000	25,000	25,000	25,000	25,000	
Railroad Program	Federal Cost	9,465,400	7,290,000	5,630,000	2,655,000	0	
Rail Crossing Safety Program	State Cost	1,995,600	1,760,000	870,000	205,000	0	
0 , 0	Total	11,461,000	9,050,000	6,500,000	2,860,000	0	
Transit Program – FTA	Federal Cost	1,700,000	1,700,000	1,700,000	1,700,000	1,700,000	
Section 5303 and 5305	Total	1,700,000	1,700,000	1,700,000	1,700,000	1,700,000	
Transit Program – FTA	Federal Cost	325,000	325,000	325,000	325,000	325,000	
Section 5304	Total	325,000	325,000	325,000	325,000	325,000	
	Federal Cost	61,141,000	48,524,000	48,524,000	48,524,000	48,524,000	
Transit Program – FTA Section 5307	State Cost	420,709	420,655	420,655	420,655	420,655	
Section 5507	Total	61,561,709	48,944,655	48,944,655	48,944,655	48,944,655	
Tuonaid Dunamon ETA	Federal Cost	1,800,000	1,400,000	0	0	C	
Transit Program – FTA Section 5309	Total	1,800,000	1,400,000	0	0	O	
Transit Program – FTA	Federal Cost	8,000,000	3,400,000	3,400,000	3,400,000	3,400,000	
Section 5310	Total	8,000,000	3,400,000	3,400,000	3,400,000	3,400,000	

Federal Cost   17,350,000   13,880,000   140,219   140,219   140,219   140,219   140,219   140,20,219   14,020,219   14,	019- 020
State Cost   140,219   140,219   140,219   140,219   140,219   140,219   140,219   140,219   140,219   140,219   140,219   140,219   140,219   140,219   140,219   140,219   140,219   140,219   140,20,00   280,000   280,	
Section 5311	3,880,000
Total   17,490,219   14,020,219   14,020,219   14,020,219   14,020,219   1.	140,219
Section 5311 (b)         Total         350,000         350,000         280,000         280,000           Transit Program – FTA         Federal Cost         700,000         100,000         0         0           Section 5316         Total         700,000         100,000         0         0           Transit Program – FTA         Federal Cost         1,500,000         1,000,000         500,000         0           Section 5317         Total         1,500,000         1,000,000         560,000         560,000         0           Transit Program – FTA         Federal Cost         700,000         560,000         560,000         560,000         140,000         140,000         140,000         140,000         700,000 <td>4,020,219</td>	4,020,219
Transit Program - FTA   Federal Cost   700,000   100,000   0   0   0	280,000
Section 5316         Total         700,000         100,000         0         0           Transit Program – FTA         Federal Cost         1,500,000         1,000,000         500,000         0           Section 5317         Total         1,500,000         1,000,000         500,000         0           Transit Program – FTA         Federal Cost State Cost State Cost T75,000         140,000         140,000         140,000         140,000         140,000         700,000         700,000         700,000         T00,000         T00,000<	280,000
Transit Program – FTA         Federal Cost         1,500,000         1,000,000         500,000         0           Section 5317         Total         1,500,000         1,000,000         500,000         0           Transit Program – FTA         Federal Cost State Cost T700,000         700,000         560,000 T40,000         560,000 T40,000 T40,000           Section 5329         Total         875,000 T00,000 T00,000         700,000 T00,000 T00,000         700,000 T00,000 T00,000           Transit Program – FTA         Federal Cost Section 5337         14,953,441 T4,953,441 T4,953	C
Section 5317         Total         1,500,000         1,000,000         500,000         0           Transit Program – FTA         Federal Cost State Cost 175,000         700,000         560,000         560,000         560,000         140,000         140,000         140,000         140,000         700,000	C
Transit Program – FTA         Federal Cost State Cost State Cost Total         700,000 140,000 140,000 140,000 140,000 140,000 140,000 Total         560,000 140,000 140,000 140,000 140,000 140,000 Total           Transit Program – FTA         Federal Cost Section 5337         14,953,441 14,	C
Section 5329         State Cost Total         175,000 875,000         140,000 700,	
Section 5329         State Cost Total         175,000 875,000         140,000 700,	560,000
Total         875,000         700,000         700,000         700,000           Transit Program – FTA         Federal Cost         14,953,441	140,000
Section 5337 Total 14,953,441 14,953,441 14,953,441 14,953,441 1	700,000
	4,953,441
	4,953,441
<b>Transit Program – FTA</b> Federal Cost 5,900,000 1,950,000 1,950,000 1,950,000	1,950,000
Section 5339 Total 5,900,000 1,950,000 1,950,000 1,950,000	1,950,000
	2,468,607
MEHTAP         Total         2,468,607         2,468,607         2,468,607         2,468,607	2,468,607
Waterways Program         State Cost         400,000         400,000         400,000         400,000	400,000
Administrative Port         Total         400,000         400,000         400,000         400,000	400,000
Waterways Program State Cost 0 0 0	(
Capital Improvement Port Total 0 0 0	,
Waterways Program         State Cost         176,000         176,000         176,000         176,000	176,000
Ferryboat Operating Assistance	170,000
Total 176,000 176,000 176,000 176,000	176,000
Freight Enhancement Program         State Cost         850,000         850,000         850,000	850,000
Total 850,000 850,000 850,000 850,000	850,000
Federal Total   147,499,841   120,183,441   115,440,441   111,123,441   10	8,537,441
TOTAL State Total 14,717,422 13,101,981 12,942,481 12,081,781 1	1,881,231
Total 162,217,263 133,285,422 128,382,922 123,205,222 12	

#### **State Transportation Assistance Revolving Fund**

In 1996, Senate Bill 780 established the State Transportation Assistance Revolving Fund, and an initial appropriation of \$2.5 million was made in 1997. Provisions are contained in state statute 226.191. The Missouri Highways and Transportation Commission administers the fund, which assists political subdivisions or not-for-profit organizations in the development of non-highway transportation facilities. This includes aviation, rail, water, freight or mass transit facilities. Funds cannot be used for operating expenses or for the construction or maintenance of state highways. The following are the specific eligibility requirements:

- The planning, acquisition, development and construction of facilities for transportation by air, water, rail, freight or mass transit;
- The purchase of vehicles for the transportation of elderly or handicapped persons; or
- The purchase of rolling stock for transit purposes.

Applications are received at any time; however, they are reviewed twice a year on March 1 and September 1. Loans are awarded based on the type of project, the benefit to the public, the financial viability and the local sponsor's willingness and ability to complete the project. Loan repayments and any interest earned go back into the fund for additional transportation projects. Since its inception, this program has been primarily used to help local public airports finance improvements not eligible for federal or state grant programs. This includes a number of T-hangar, terminal building and fuel facility projects. The program also assisted in financing a multimodal facility in St. Louis to bring together passenger rail, Metro Link and public transit modes.

#### **Aviation**

**Grant Program Funding** - Aviation grant programs assist eligible sponsors in the planning, purchase, construction, maintenance and improvement of airports.

Federal funding is appropriated by the U.S. Congress through the Federal Airport Improvement Program and provides up to 90 percent of eligible project costs. Missouri is one of ten states currently participating in the State Block Grant Program under which MoDOT administers federal aviation funding to general aviation airports. The Federal Aviation Administration programs and administers federal funding to the airports with commercial passenger service over 10,000 annual passenger enplanements.

There is a significant amount of uncertainty associated with federal aviation funding. Notification of the amount to be received and the actual transfer of funds often do not occur until several months into the federal fiscal year. Also, the non-primary airport entitlement program can significantly impact funding available for MoDOT programming, but it is only implemented if Congress appropriates funding above a threshold level. There are currently 70 airports participating in this program. Eligible airports may receive federal funding of up to \$150,000 annually. MoDOT is basically a pass-through agency for the non-primary airport entitlement program. There are also opportunities for additional federal funding through discretionary grants. MoDOT staff aggressively pursues this additional funding whenever possible. Current federal authorization legislation for the Federal Aviation Administration and for the Airport Improvement Program, which includes all federal aviation funding, expires on September 30, 2015.

State funding comes from the State Aviation Trust Fund, which derives its revenue from a portion of the state sales tax on jet fuel and a 9-cent per gallon tax on aviation gasoline. On state/local projects, the state can provide up to 90 percent of eligible project costs. The state can also provide up to 50 percent of the local share on federally funded projects. Safety-related equipment and services do not require cost sharing.

<u>Project Priorities</u> - The primary sources for prioritizing airport projects are the FAA National Plan of Integrated Airport Systems and the MoDOT State Airport System Plan. The National Plan of Integrated Airport Systems establishes basic criteria for airports to be eligible for federal aviation funds. The State Airport System Plan is a working document updated regularly to reflect current activity levels and changes to airport facilities and air navigation aids.

Project applications are reviewed and funds are distributed based on an established priority system that considers items such as the number of based aircraft, activity levels and the type of project requested. Other factors considered are the political subdivision's willingness and ability to complete the project, commitment of local matching funds, prior maintenance and support of the airport, and aviation staff knowledge of airport needs.

#### MISSOURI STATEWIDE TRANSPORTATION PROGRAM FY 2016-2020 AVIATION PROGRAM

Table 7-2 Aviation Funding

District		7/2015- 6/2016	7/2016- 6/2017	7/2017- 6/2018	7/2018- 6/2019	7/2019- 6/2020
	Federal Cost	1,050,000	1,050,000	5,565,000	1,692,000	2,160,000
Novellernove	State Cost	513,000	562,500	0	0	
Northwest	Local Cost	173,667	179,167	618,333	188,000	240,00
	Total	1,736,667	1,791,667	6,183,333	1,880,000	2,400,00
	Federal Cost	1,050,000	3,085,000	1,050,000	1,050,000	4,020,00
Northeast	State Cost	0	810,000	1,044,000	0	
Northeast	Local Cost	116,667	305,000	232,667	116,667	280,00
	Total	1,166,667	4,200,000	2,326,667	1,166,667	4,300,00
	Federal Cost	10,822,500	8,640,000	1,890,000	2,763,000	900,00
Kansas City	State Cost	1,293,750	520,000	720,000	410,000	
Kansas City	Local Cost	733,750	540,000	290,000	297,000	100,00
	Total	12,850,000	9,700,000	2,900,000	3,470,000	1,000,00
	Federal Cost	2,100,000	4,855,000	8,790,000	6,610,000	5,407,00
Central	State Cost	881,000	464,000	815,000	50,000	218,75
	Local Cost	375,667	614,333	978,333	640,000	608,41
	Total	3,356,667	5,933,333	10,583,333	7,300,000	6,234,16
	Federal Cost	4,279,500	1,650,000	1,650,000	2,100,000	2,700,00
Ct T	State Cost	706,537	765,000	0	0	4,500,00
St. Louis	Local Cost	789,870	268,333	183,333	233,333	800,00
	Total	5,775,907	2,683,333	1,833,333	2,333,333	8,000,00
	Federal Cost	1,500,000	1,500,000	1,500,000	3,600,000	1,500,00
Southwest	State Cost	1,055,000	681,500	848,000	4,025,000	380,00
	Local Cost	301,667	260,167	278,667	765,000	226,66
	Total	2,856,667	2,441,667	2,626,667	8,390,000	2,106,66
	Federal Cost	2,400,000	3,108,000	2,880,000	4,668,000	5,865,00
Southeast	State Cost	167,000	1,143,500	2,300,000	1,046,300	437,00
	Local Cost	266,667	453,833	557,000	616,367	681,66
	Total	2,833,667	4,705,333	5,737,000	6,330,667	6,983,66

#### MISSOURI STATEWIDE TRANSPORTATION PROGRAM FY 2016-2020 AVIATION PROGRAM

Table 7-2 Aviation Funding

District		7/2015- 6/2016	7/2016- 6/2017	7/2017- 6/2018	7/2018- 6/2019	7/2019- 6/2020
	Federal Cost	413,000	863,000	413,000	413,000	413,000
State Wide	State Cost	2,950,000	1,275,000	1,225,000	1,225,000	1,225,000
	Local Cost	312,222	120,556	120,556	120,556	120,556
	Total	3,675,222	2,258,556	1,758,556	1,758,556	1,758,556
	Federal Cost	23,615,000	24,751,000	23,738,000	22,896,000	22,965,000
TOTAL	State Cost	7,566,287	6,221,500	6,952,000	6,756,300	6,760,750
	Local Cost	3,070,176	2,741,389	3,258,889	2,976,922	3,057,306
	Total	34,251,463	33,713,889	33,948,889	32,629,222	32,783,056

#### **Railroads**

Missouri is located in the central corridors of the nation's railroad transportation system, with St. Louis and Kansas City being the second and third largest rail hubs in the nation, behind only Chicago, IL. Approximately 60 percent of the freight products entering Missouri, both raw materials and finished products, are moved into Missouri on the rail system. Missouri is the fourth-most rail intensive state by tonnage carried and 10<sup>th</sup> in total size. The rail system is also critical to the nation's passenger rail transportation and Missouri's passenger service between St. Louis and Kansas City.

The MoDOT Multimodal Division administers the state's railroad program. This program includes freight rail regulation, passenger rail, light rail safety regulation, highway/rail crossing safety, rail/highway construction, and railroad safety inspection and outreach.

<u>Passenger Rail</u> - Two round-trips per day are currently provided between St. Louis and Kansas City (*Missouri River Runner*), with stops in Kirkwood, Washington, Hermann, Jefferson City, Sedalia, Warrensburg, Lee's Summit and Independence. In FY 14, service was provided to more than 189,000 passengers. There is not a dedicated funding source for passenger rail. Passenger rail is subject to legislative general revenue appropriation each year.

The passenger rail route is owned and maintained by Union Pacific Railroad and two terminal railroads. MoDOT, Union Pacific Railroad, and Amtrak have focused recent attention on improving passenger train on-time performance through improved coordination, efficient dispatching, bottleneck removal and capacity enhancements.

Prior to the end of 2014 Missouri secured nearly \$50 million in Federal Railroad Administration funding to improve passenger rail services. These funds have leveraged nearly \$20 million in private investment. Projects funded target improvements in on-time performance and travel time reduction. Notable projects are a new Osage River Bridge, a universal crossover near Kirkwood, a third main line in St. Louis Terminal Railroad, a new approach to Merchant's Bridge, and the upgrade of 15 crossings. Projects are located along the state sponsored passenger rail line from St. Louis to Kansas City.

#### **Railroads**

Table 7-3 Passenger Rail Funding		7/2015-	7/2016-	7/2017-	7/2018-	7/2019-
Program		6/2016	6/2017	6/2018	6/2019	6/2020
Railroad Program	State Cost	0	0	0	0	0
State Supported Passenger Rail Service	Total	0	0	0	0	0
Railroad Program	State Cost	25,000	25,000	25,000	25,000	25,000
Station Improvements	Total	25,000	25,000	25,000	25,000	25,000

Highway/Rail Crossing Safety Program - There are approximately 3,800 public highway/rail crossings in Missouri. These crossings are evaluated and ranked annually according to a hazard exposure index which considers train traffic and speed, vehicle traffic and speed, crossing accident history, and sight distance. Each year, there are approximately \$6 million of FHWA Surface Transportation Program Safety Funds, and approximately \$1.2 million state funds from the state Grade Crossing Safety Account available to address safety issues at these crossings. The Grade Crossing Safety Account funds are created from a state motor vehicle licensing fee. On the average, highway/rail crossing projects cost \$300,000 - \$350,000, resulting in improvement to approximately 20 to 25 crossings per year. Project improvements typically include the installation of railroad crossing signal devices, and may vary in scope and completion dates depending on funding availability and programming restrictions each fiscal year. Project completion typically takes one year.

#### **Railroads**

#### **Railroad Acronyms**

AM Arkansas and Missouri Railroad Company

BGKX Belton-Grandview Railway

BJN Burlington Junction Switching Railroad

BSR Branson Scenic Railway BNSF BNSF Railway Company

CMR Central Midland Railway Company
COLT Columbia Terminal Railroad Company

CP Canadian Pacific KAW Kaw River Railroad

KCS Kansas City Southern Railway Company KCT Kansas City Terminal Railway Company

MRS Manufacturers' Railway Company

MNA Missouri & Northern Arkansas Railroad Company

NS Norfolk Southern Railway Company

OVA Ozark Valley Railroad

SLIM St. Louis Iron Mountain Railroad

SE SEMO Port Railroad, Inc.

TRRA Terminal Railroad Association of St. Louis

UP Union Pacific Railroad Company

#### MISSOURI STATEWIDE TRANSPORTATION PROGRAM FY 2016-2020 HIGHWAY/RAIL CROSSING SAFETY PROGRAM

Table 7-4 Highway/Rail Crossing Safety Program Funding

District		7/2015- 6/2016	7/2016- 6/2017	7/2017- 6/2018	7/2018- 6/2019	7/2018- 6/2019
	Federal Cost	2,800,000	480,000	0	810,000	
Northwest	State Cost	400,000	120,000	0	0	
Northwest	Local Cost	500,000	0	0	0	
	Total	3,700,000	600,000	0	810,000	
	Federal Cost	340,000	360,000	480,000	0	
Northeast	State Cost	60,000	90,000	120,000	0	
Noi ineasi	Local Cost	0	0	0	0	
	Total	400,000	450,000	600,000	0	
	Federal Cost	1,098,000	1,360,000	720,000	1,080,000	
Kansas City	State Cost	122,000	340,000	80,000	120,000	
Kansas City	Local Cost	0	0	0	0	
	Total	1,220,000	1,700,000	800,000	1,200,000	
	Federal Cost	320,000	0	240,000	0	
Central	State Cost	80,000	0	60,000	0	
	Local Cost	0	0	0	0	
	Total	400,000	0	300,000	0	
	Federal Cost	160,000	960,000	0	0	
St. Louis	State Cost	40,000	240,000	0	0	
St. Louis	Local Cost	0	0	0	0	
	Total	200,000	1,200,000	0	0	
	Federal Cost	3,337,400	3,040,000	3,180,000	540,000	
Southwest	State Cost	1,003,600	760,000	420,000	60,000	
5044111050	Local Cost	2,000,000	5,916,000	0	0	
	Total	6,336,000	9,716,000	3,600,000	600,000	
	Federal Cost	960,000	640,000	560,000	0	
Southeast	State Cost	240,000	160,000	140,000	0	
	Local Cost	0	0	0	0	
	Total	1,200,000	800,000	700,000	0	

#### MISSOURI STATEWIDE TRANSPORTATION PROGRAM FY 2016-2020 HIGHWAY/RAIL CROSSING SAFETY PROGRAM

Table 7-4 Highway/Rail Crossing Safety Program Funding

District		7/2015- 6/2016	7/2016- 6/2017	7/2017- 6/2018	7/2018- 6/2019	7/2019- 6/2020
	Federal Cost	450,000	450,000	450,000	225,000	0
Statewide	State Cost	50,000	50,000	50,000	25,000	0
	Local Cost					0
	Total	500,000	500,000	500,000	250,000	0
	Federal Cost	9,465,400	7,290,000	5,630,000	2,655,000	0
TOTAL	State Cost	1,995,600	1,760,000	870,000	205,000	0
	Local Cost	2,500,000	5,916,000	0	0	0
	Total	13,961,000	14,966,000	6,500,000	2,860,000	0

#### **Transit**

Missouri public transit helps people of all ages, incomes and circumstances get around. Missouri's public transit agencies provide approximately 63 million one-way passenger trips each year. MoDOT offers financial and technical assistance to 35 public transit providers and more than 200 specialized transportation providers. Some form of public transit is available in all of the 114 counties of Missouri.

MoDOT Multimodal section administers State and Federal Transit Administration (FTA) funds to Missouri transit providers supporting them with planning, maintenance, operational and capital assistance. When facility projects are selected, MoDOT's Transit section processes STIP amendments and submits them to the FTA and FHWA for review and approval.

### Transit Metropolitan Planning Grants Section 5303 and Section 5305

<u>Section 5303 and Section 5305 of Chapter 53, Title 49, U.S.C. Federal Transit Administration</u> - The department administers Federal Transit Administration Section 5303 and Section 5305 planning grants for transit planning activities of the eight metropolitan planning areas of St. Louis, Kansas City, Springfield, Joplin, St. Joseph, Columbia, Cape Girardeau and Jefferson City.

Funds are distributed to metropolitan planning organizations based on a federal census population formula. There is no discretion in the initial distribution of funds, although funds must address identified transit planning activities in a Metropolitan Planning Organization's Unified Planning Work Program. Unused funds can be reallocated to any urbanized area as the department determines.

MoDOT combines their funds in a consolidated planning grant to MPO's with Federal Highway Administration planning funds to simplify grant administration. Only the Section 5303 and 5305 metropolitan transit planning funds are shown on this page.

		STATE FISCAL YEAR PROJECT BUDGETING				
Table 7-5 Section 5303 and 5305 Fund	7/2015-	7/2016-	7/2017-	7/2018-	7/2019-	
	6/2016	6/2017	6/2018	6/2019	6/2020	
Section 5303 and 5305	Federal Asst	1,700,000	1,700,000	1,700,000	1,700,000	1,700,000
	Local Match	406,250	406,250	406,250	406,250	406,250
	TOTAL	2,131,250	2,131,250	2,131,250	2,131,250	2,131,250

### Statewide Transit Planning Grants Section 5304

<u>Section 5304 of Chapter 53, Title 49, U.S.C. Federal Transit Administration</u> - The department administers Federal Transit Administration statewide transit planning and other technical assistance activities grants that can be used for planning support, research, development and demonstration projects, fellowships for training in the public transportation field, university research and human resource development.

Federal Transit Administration distributes funds to the department based on the latest census information and the state's urbanized area as compared to the urbanized area of all states. However, a state must receive at least 0.5 percent of the amount annually apportioned. For these planning and technical assistance activities, the federal share is 80 percent, and the local non-federal share is 20 percent. This funding is used by the Department for statewide transit planning with an amount allocated to the state transit association for transit related technical assistance activities.

		STATE FISCAL YEAR PROJECT BUDGETING				
Table 7-6 Section 5304 Funding	7/2015-	7/2016-	7/2017-	7/2018-	7/2019-	
	6/2016	6/2017	6/2018	6/2019	6/2020	
Section 5304	Federal Asst	325,000	325,000	325,000	325,000	325,000
	Non-Federal Match	81,250	81,250	81,250	81,250	81,250
	TOTAL	406,250	406,250	406,250	406,250	406,250

# Urbanized Transit Systems Formula Grants Federal Transit Administration Section 5307 and State Financial Assistance

<u>Section 5307 of Chapter 53, Title 49, U.S.C. Federal Transit Administration</u> - Funds come to Missouri on the basis of a national formula that provides capital assistance and limited operating assistance to transit systems in urban areas over 200,000 population and both capital assistance and operating assistance to transit systems in small urbanized areas with populations between 50,000 – 200,000. The department allocates funds on behalf of the Governor for the small-urbanized areas of Columbia, Joplin, St. Joseph, Jefferson City, Cape Girardeau and Lee's Summit based on the same formula. The Federal Transit Administration allocates funds directly to the St. Louis, Kansas City, and Springfield urbanized areas.

Table 7-7 Section 5307 Fun	nding	7/2015- 6/2016	7/2016- 6/2017	7/2017- 6/2018	7/2018- 6/2019	7/2019- 6/2020
	Federal Cost	34,700,000	27,584,000	27,584,000	27,584,000	27,584,000
Section 5307	State Cost	243,334	248,334	248,334	248,334	248,334
St. Louis	Local Cost	168,100,000	152,800,000	152,800,000	152,800,000	152,800,000
St. Louis	Total	203,043,271	180,843,000	180,843,000	180,843,000	180,843,000
	Federal Cost	16,631,000	13,130,000	13,130,000	13,130,000	13,130,000
Section 5307	State Cost	116,439	121,793	121,793	121,793	121,793
Kansas City	Local Cost	52,300,000	55,300,000	55,300,000	55,300,000	55,300,000
Tiumsus City	Total	69,047,439	68,655,100	68,655,100	68,655,100	68,655,100
G20-	Federal Cost	2,490,000	1,985,000	1,985,000	1,985,000	1,985,000
Section 5307	State Cost	15,968	16,014	16,014	16,014	16,014
Springfield	Local Cost	4,775,300	5,530,000	5,530,000	5,530,000	5,530,000
Springriciu	Total	7,281,268	7,544,575	7,544,575	7,544,575	7,544,575
G20-	Federal Cost	7,320,000	5,825,000	5,825,000	5,825,000	5,825,000
Section 5307	State Cost	44,968	34,514	34,514	34,514	34,514
Small Urbanized	Local Cost	8,900,000	8,900,000	8,900,000	8,900,000	8,900,000
	Total	16,264,968	14,788,770	14,788,770	14,788,770	14,788,770
	Federal Cost	61,141,000	48,524,000	48,524,000	48,524,000	48,524,000
	State Cost	420,709	420,655	420,655	420,655	420,655
Section 5307	Local Cost	234,075,300	222,530,000	222,530,000	222,530,000	222,530,000
TOTAL	Total	295,637,009	271, 474,655	271, 474,655	271, 474,655	271, 474,655

# Urbanized Transit Systems Formula Grants Federal Transit Administration Section 5307 and State Financial Assistance

Federal regulations on the use of capital funds for maintenance have been relaxed. Many traditional operating expenses such as major preventative maintenance are now eligible for capital funding. Amounts of Sec. 5307 funds for St. Louis and Cape Girardeau may include some formula funding for Illinois population and funding for Kansas City and St. Joseph for their Kansas populations.

Section 5316 Jobs Access and Reverse Commute (JARC) program was not reauthorized by Congress in MAP-21. However, these JARC activities are eligible for funding in either the Section 5307 or Section 5311 programs starting with FFY 2013 funds. This grant category funds up to 50 percent of the net cost to provide mobility services designed for new employees and low-income workers. This program will also fund up to 80 percent of capital costs for vehicles, equipment and facilities that support transit services providing mobility to new employees and low-income workers. Urbanized areas that participate in this activity list their respective transit projects in their MPO generated TIPs which are incorporated by reference into the Missouri STIP.

### **Discretionary Transit Capital Grants Section 5309 – Bus and Bus Facilities**

Section 5309 of Chapter 53, Title 49, U.S.C. Federal Transit Administration - Section 5309 through federal fiscal year 2012 was a national discretionary capital grant program funded from the Mass Transit Account of the Highway Trust Fund. It restricts funds to capital assistance for general public transportation systems and/or systems that provide community-wide assistance to all persons with disabilities. These funds are applicable statewide. Eligible recipients of Section 5309 assistance are public entities and not-for-profit organizations that provide general public transit services. Section 5309 assistance was a major source of funding transit capital projects throughout the state. Capital purchases are funded with 80 percent federal and 20 percent local funds.

		STATE FISCAL YEAR PROJECT BUDGETING				
Table 7-8 Section 5309 Funding	7/2015- 6/2016	7/2016- 6/2017	7/2017- 6/2018	7/2018- 6/2019	7/2019- 6/2020	
Section 5309	Federal Asst Local Match	1,800,000 450,000	1,400,000 350,000	0	0	0
	TOTAL	2,250,000	1,750,000	0	0	0

From 1993 - 2010 (with the exceptions of 2002, 2006 and 2007), Missouri's Congressional delegation had been able to earmark appropriations of Section 5309 funds on a statewide basis to Missouri for buses and bus facilities. MoDOT administers funding from the statewide appropriation as well as funding specifically designated for rural transit providers. In 2007 and from 2011 through 2012, Congress relinquished this designation of project funding function to the USDOT and these discretionary projects have more recently been selected through a nationwide proposal submission process. The themes or initiatives that USDOT has undertaken with these funds include: Livability Grants, Sustainability Grants, the Transit Investments for Greenhouse Gas and Energy Reduction (TIGGER) Initiative, State of Good Repair Grants as well as Transportation Investment Generating Economic Recovery (TIGER) Grants.

Availability of local matching funds and sufficient funds to operate vehicles over their useful life must be demonstrated prior to award.

# Enhanced Mobility of Seniors and Individuals with Disabilities Program Federal Transit Administration – Section 5310

Section 5310 of Chapter 53, Title 49, U.S.C. Federal Transit Administration - Section 5310 funds provide capital assistance and operating assistance for non-profit organizations as well as governmental entities that provide service to senior citizens and persons with disabilities. Beginning in federal fiscal year 2013, Congress consolidated into Section 5310 the activities of the former Section 5317 New Freedom Program through passage of the transportation authorization legislation, Moving Ahead for Progress in the 21<sup>st</sup> Century Act (MAP-21). Section 5317, New Freedom projects are now eligible activities under Section 5310. Starting with federal fiscal year 2013, these funds are annually apportioned to each of the large urbanized areas (St. Louis, Kansas City and Springfield), apportioned separately on an aggregate basis to the small urbanized areas (between 50,000 – 199,999 population) and annually apportioned separately in aggregate to the non-urbanized / rural areas of the state. The department administers the funds apportioned to the non-urbanized /rural as well as small urbanized portions of Missouri. The department is also a co-recipient administrator of these funds in the St. Louis and Springfield urbanized areas. Projects to be funded by Section 5310 must be derived from a locally developed, coordinated public transit – human services transportation plan. The project budgeting for state fiscal year 2016 includes funding from the previous federal fiscal years 2013 through 2015. Beginning this year, states have received MAP-21 guidance allowing the administration of these funds.

		STATE FISCAL YEAR PROJECT BUDGETING				
Table 7-9 Section 5310 Funding		7/2015- 6/2016	7/2016- 6/2017	7/2017- 6/2018	7/2018- 6/2019	7/2019- 6/2020
Section 5310	MoDOT Administered Federal Funds Local Match	8,000,000 2,000,000	3,400,000 850,000	3,400,000 850,000	3,400,000 850,000	3,400,000 850,000
	TOTAL	10,000,000	4,250,000	4,250,000	4,250,000	4,250,000

Non-urbanized funds are programmed directly by the department on the basis of trips provided by the recipient organizations with extra weight given to medical, nutritional and other necessary trips. Replacement vehicles are given a priority over expansion vehicles. Financial capability to provide the local match and operate the vehicles and/or to deploy service based projects must be demonstrated.

### Non-Urbanized Area Public Transportation Formula Grants Federal Transit Administration Section 5311 and State Funds

<u>Section 5311 of Chapter 53, Title 49, U.S.C. Federal Transit Administration</u> - Section 5311 provides capital and operating assistance to public transportation systems in non-urbanized areas. A non-urbanized area is an area outside a city of 50,000 or more inhabitants and its densely settled fringe areas. Section 5311 projects include planning and technical studies, system design, capital acquisition, and assistance in defraying operating losses. Intercity over-the-road bus services are also eligible for funding.

Eligible recipients of Section 5311 assistance include public bodies, private not-for-profit corporations and operators of service that provide general public transportation services. Private for-profit providers of service are eligible through purchase of service agreements with a local public body for the provision of public transportation services. For-profit intercity carriers are also eligible.

Section 5311 project selection, priority is given to local public bodies because they meet the program's primary objective of offering general public service. Not-for-profit organizations are also allowed to participate in the program if they meet program criteria and have available local matching funds. Capital projects are funded 80 percent federal and 20 percent local. Operating assistance projects may receive up to 50 percent of their net loss from this program. As federally required, 15% of the Section 5311 funds are reserved to support intercity bus service. In the event that eligible applicants do not express an interest in supporting intercity bus service or, if the requests received are less than the reserved amount, then the funding reserved for intercity bus will be transferred to the rural public transit service. The Department may use up to 10% of its Section 5311 apportionment for program administration, planning and technical assistance, with no state match required. Ten percent of Section 5311 funds will be reserved at the discretion of the department to allow funding for emerging services. Forty percent of the remaining funds are allocated to non-urbanized city systems, with 60 percent going to county and regional operations. Changes in federal funds will be allocated proportionately to the 40% / 60% categories, then by population served by the applicant transit service organization within each category.

		STATE FISCAL YEAR PROJECT BUDGETING					
	7/2015-	7/2016-	7/2017-	7/2018-	7/2019-		
Table 7-10 Section 5311 Funding		6/2016	6/2017	6/2018	6/2019	6/2020	
	Federal Asst	17,350,000	13,880,000	13,880,000	13,880,000	13,880,000	
	State Asst	140,219	140,219	140,219	140,219	140,219	
Santian 5211	Passenger Revenue	262,000	262,000	262,000	262,000	262,000	
Section 5311	Local Govt Revenue	5,000,000	5,000,000	5,000,000	5,000,000	5,000,000	
	TOTAL	22,752,219	19,282,219	19,282,219	19,282,219	19,282,219	

MoDOT administers these Sec. 5311 federal funds for eligible transit program costs. State funds are 100 percent of the appropriation with 3 percent held in the governor's reserve. MoDOT does not receive local matching funds. Changes in individual contract amounts up to 10 percent may be made as circumstances warrant. In FFY 2013, Congress eliminated the former Section 5316 Job Access and Reverse Commute program, but made those activities in non-urbanized areas eligible for funding in the Section 5311 program.

Table 7-11 Section 5311 Grantees

Fiscal Year 2015 Grantees - Operating Assis	stance			
Section 5311 Grantees	MoDOT Dist	Federal (\$)	State (\$)	Total (\$)
Cape Girardeau County Transit Authority	SE	302,000	1,728	303,728
City of Bloomfield	SE	38,000	278	38,278
City of Carthage	SW	28,000	559	28,559
City of Clinton	SW	61,000	683	61,683
City of El Dorado Springs	SW	63,000	456	63,456
City of Excelsior Springs	KC	80,000	630	80,630
City of Houston	SW	66,000	437	66,437
City of Lamar	SW	47,000	612	47,612
City of Mt. Vernon	SW	70,000	476	70,476
City of Nevada	SW	37,000	677	37,677
City of New Madrid	SE	35,000	302	35,302
City of West Plains	SE	78,000	651	78,651
Dunklin County Transit Service, Inc.	SE	252,000	1,483	253,483
Franklin County Transportation Council, Inc.	SL	185,000	1,767	186,767
Licking Bridge Builders, Inc.	SE	40,000	191	40,191
Macon Area Chamber of Commerce	NE	31,000	297	31,297
Mississippi County Transit System	SE	155,000	864	155,864
OATS, Inc.	All	7,515,000	105,639	7,620,639
Ray County Transportation, Inc.	KC	303,000	2,232	305,232
Ripley County Transit, Inc.	SE	150,000	926	150,926
Scott County Transportation System	SE	137,000	812	137,812
SERVE, Inc.	CD	238,000	1,765	239,765
Southeast Missouri Transportation Service, Inc.	CD, SE	2,393,000	15,668	2,408,668
Stoddard County Transit Services, Inc.	SE	150,000	1,086	151,086
Section 5311(f) Grantees	MoDOT Dist	Federal (\$)	State (\$)	Total (\$)
Burlington Trailways	NE, SL	120,000	0	120,000
Greyhound	KC, CD,NE, SW, SE, SL	863,035	0	863,035
Jefferson Lines	NW, KC, SW	82,800	0	82,800
Southeast Missouri Transportation Service, Inc.	SE, SL	45,000	0	45,000
Totals		13,564,835	140,219	13,705,054

# **Rural Transit Assistance Program Section 5311 (b)**

<u>Section 5311 (b) of Chapter 53, Title 49, U.S.C. Federal Transit Administration</u> - The department administers the Federal Transit Administration Section 5311 (b) Rural Transit Assistance Program for the development and implementation of training, technical assistance and other support services for use by local transit providers in non-urbanized areas. No matching funds are required.

Federal Transit Administration allocates Rural Transit Assistance Program funds to each state based on an administrative formula. Federal Transit Administration first allocates \$65,000 to each state, and then distributes the balance of the annual funding according to the non-urbanized population of each state.

		STATE FISCAL YEAR PROJECT BUDGETING				
Table 7-12 Section 5311 (b) Funding	7/2015- 6/2016	7/2016- 6/2017	7/2017- 6/2018	7/2018- 6/2019	7/2019- 6/2020	
Section 5311 (b)	Federal Assistance	350,000	350,000	280,000	280,000	280,000
	TOTAL	350,000	350,000	280,000	280,000	280,000

# Transit Jobs Access and Reverse Commute Grant Program Section 5316

Section 5316 of Chapter 53, Title 49, U.S.C. - Federal Transit Administration - This program was not reauthorized by Congress in MAP-21. However, Section 5316 Jobs Access and Reverse Commute (JARC) activities are eligible for funding in either the Section 5307 or Section 5311 programs starting with FFY 2013 funds. The department administers Federal Transit Administration Section 5316 JARC program grants either earmarked to the state or designated to rural and small urban recipients prior to 2006 or appropriated to rural and small urbanized areas by formula in FFY 2006 through FFY 2012. This grant category funds up to 50 percent of the net cost to provide mobility services designed for new employees and low-income workers. This program will also fund up to 80 percent of capital costs for vehicles, equipment and facilities that support transit services providing mobility to new employees and low-income workers. This program will be removed from the STIP after the remaining fund balance is expended.

		STATE FISCAL YEAR PROJECT BUDGETING				
Table 7-13 Section 5316 Funding		7/2015- 6/2016	7/2016- 6/2017	7/2017- 6/2018	7/2018- 6/2019	7/2019- 6/2020
Section 5316	Federal Asst Local Match	700,000 700,000	100,000 100,000	0	0	0 0
	TOTAL	1,400,000	200,000	0	0	0

# **New Freedom Transit Grant Program Section 5317**

Section 5317 of Chapter 53, Title 49, U.S.C. - Federal Transit Administration - This program was not reauthorized by Congress in MAP-21. However, New Freedom activities are eligible for funding in the Section 5310 program starting with FFY 2013 funds. The department administers Federal Transit Administration Section 5317 New Freedom formula program grants in a program created by Congress in the federal transportation reauthorization legislation, SAFETEA-LU as appropriated for rural and small urbanized areas by formula. This grant category funds up to 50 percent of the net cost to provide new mobility services, primarily for persons with disabilities when those mobility services are beyond the requirements of the Americans with Disabilities Act (ADA). This program will also fund up to 80 percent of capital costs for vehicles, equipment and facilities that support new transit services, primarily for persons with disabilities, for services beyond the requirements of ADA, or facility accessibility improvements beyond the requirements of the ADA not otherwise incorporated in an existing or planned project. This program will be removed from the STIP after the remaining fund balance is expended.

		STATE FISCAL YEAR PROJECT BUDGETING				
Table 7-14 Section 5317 Funding		7/2015- 6/2016	7/2016- 6/2017	7/2017- 6/2018	7/2018- 6/2019	7/2019- 6/2020
Section 5317	Federal Asst Local Match	1,500,000 1,500,000	1,000,000 1,000,000	500,000 500,000	0 0	0
	TOTAL	3,000,000	2,000,000	1,000,000	0	0

### State Safety Oversight Formula Grants Federal Transit Administration – Section 5329

Section 5329 of Chapter 53, Title 49, U.S.C. - Federal Transit Administration - The department administers Federal Transit Administration Section 5329 State Safety Oversight formula program grants created by Congress in the federal transportation authorization legislation, Moving Ahead for Progress in the 21<sup>st</sup> Century Act (MAP-21). Each state with transit rail systems not regulated by the Federal Railroad Administration is eligible to establish a state safety oversight (SSO) program with the responsibility to oversee fixed guide way public transportation safety and enforce federal law for rail fixed guide way public transportation safety. These Section 5329 grants fund up to 80% of the cost to administer and operate the state safety oversight program. Grant matching funds may not be derived from the transit systems subject to the state safety oversight.

		STATE FISCAL YEAR PROJECT BUDGETING				
Table 7-15 Section 5329 Funding		7/2015- 6/2016	7/2016- 6/2017	7/2017- 6/2018	7/2018- 6/2019	7/2019- 6/2020
Section 5329	Federal Asst State Match	700,000 175,000	560,000 140,000	560,000 140,000	560,000 140,000	560,000 140,000
	TOTAL	875,000	700,000	700,000	700,000	700,000

## State of Good Repair Federal Transit Administration Section 5337

Section 5337 of Chapter 53, Title 49, U.S.C. Federal Transit Administration – This is a new program in MAP-21. These funds come to Missouri on the basis of a national formula for state and local government authorities in urbanized areas with fixed guideway public transportation facilities operating for at least seven years. Eligible activities include capital projects to maintain a system in a state of good repair, including projects to replace and rehabilitate: rolling stock; track; line equipment and structures; signals and communications; power equipment and substations; passenger stations and terminals; security equipment and systems; maintenance facilities and equipment; and operational support equipment, including computer hardware and software. Amounts of Sec. 5337 funds for St. Louis include some formula funding for their Illinois population and funding for Kansas City for their Kansas population. The Federal Transit Administration allocates funds directly to the St. Louis and Kansas City urbanized areas.

Table 7-16 Section 5337 Funding		7/2015- 6/2016	7/2016- 6/2017	7/2017- 6/2018	7/2018- 6/2019	7/2019- 6/2020
Section 5337	Federal Cost	14,040,216	14,040,216	14,040,216	14,040,216	14,040,216
	Local Cost	3,510,054	3,510,054	3,510,054	3,510,054	3,510,054
St. Louis	Total	17,550,270	17,550,270	17,550,270	17,550,270	17,550,270
Section 5337	Federal Cost	913,225	913,225	913,225	913,225	913,225
	Local Cost	228,306	228,306	228,306	228,306	228,306
Kansas City	Total	1,141,531	1,141,531	1,141,531	1,141,531	1,141,531
	Federal Cost	14,953,441	14,953,441	14,953,441	14,953,441	14,953,441
Section 5337	Local Cost	3,738,360	3,738,360	3,738,360	3,738,360	3,738,360
TOTAL		18,691,801	18,691,801	18,691,801	18,691,801	18,691,801

# **Bus and Bus Facilities Program Formula Grants Federal Transit Administration – Section 5339**

Section 5339 of Chapter 53, Title 49, U.S.C. - Federal Transit Administration - The department administers Federal Transit Administration Section 5339 Bus and Bus Facilities formula program grants created by Congress in the federal transportation authorization legislation, Moving Ahead for Progress in the 21<sup>st</sup> Century Act (MAP-21). This formula program replaces the discretionary Section 5309 program with respect to transit bus and transit bus related facility project funding. This grant category funds up to 80% of the cost to replace, rehabilitate and purchase buses and related equipment as well as construction of bus related facilities. These funds are annually apportioned to each of the large urbanized areas (St. Louis, Kansas City and Springfield), apportioned separately on an aggregate basis to the small urbanized areas (between 50,000 – 199,999 population) and annually apportioned separately in aggregate to the non-urbanized / rural areas of the state. The department administers the funds apportioned to the non-urbanized /rural as well as small urbanized portions of Missouri. For state fiscal year 2016, apportionments from previous federal fiscal years 2013 through 2015 are included.

		STATE FISCAL YEAR PROJECT BUDGETING			NG	
Table 7-17 Section 5339 Funding		7/2015- 6/2016	7/2016- 6/2017	7/2017- 6/2018	7/2018- 6/2019	7/2019- 6/2020
Table 7-17 Section 3337 Fu	nung	0/2010	0/2017	0/2010	0/201/	0/2020
Section 5339	MoDOT Administered Federal Funds Local Match	5,900,000 1,475,000	1,950,000 487,500	1,950,000 400,000	1,950,000 400,000	1,950,000 400,000
	TOTAL	7,375,000	2,437,500	2,350,000	2,350,000	2,350,000

## Missouri Elderly and Handicapped Transportation Assistance Program

The Missouri Elderly and Handicapped Transportation Assistance Program (MEHTAP) is a state funded program and provides these state funds to approximately 200 non-profit organizations statewide who offer transportation services to the senior citizens and persons with disabilities at below-cost rates. These programs are divided among grantees taking into account ridership, costs and alternative services available (208.250 RSMo). Trips weighted by type (medical, essential services, recreation) determine total ridership. Costs are estimated by total vehicle miles operated by each recipient. Weighted trips and vehicle miles are given equal weights in computing a preliminary formula-based distribution of funds.

The preliminary formula-based distribution is adjusted for alternative services available, local resources and special client needs. Some discretion is exercised to adjust for inequities stemming from longevity in the program. MEHTAP funding is allocated by the Department in accordance with 208.250 – 208.265, RSMo and state regulation 7 CSR 10-7.010, based on the following criteria: need for service, trip purpose, cost effectiveness, and cost and availability of alternative service.

Each year, project funding is contingent upon receipt of applications from eligible providers and an appropriation from the state legislature. Federal, local and private matching funds of over \$35,000,000 do not flow through MoDOT.

		STATE FISCAL YEAR PROJECT BUDGETING					
Table 7-10 Casting MEUTAD Fundin	7/2015- 6/2016	7/2016- 6/2017	7/2017- 6/2018	7/2018-	7/2019- 6/2020		
Table 7-18 Section MEHTAP Fundin	g	0/2010	0/2017	0/2018	6/2019	0/2020	
МЕНТАР	State Funds Non-State (other) funds	2,468,607 35,700,000	2,468,607 35,700,000	2,468,607 35,700,000	2,468,607 35,700,000	2,468,607 35,700,000	
	TOTAL	38,168,607	38,168,607	38,168,607	38,168,607	38,168,607	

### Waterways

Missouri is fortunate to have over 1,000 miles of navigable waterways on the Mississippi and Missouri rivers, which provide tremendous opportunities for waterborne commerce. In 2014, approximately 4 million tons of material was handled through Missouri's public port authorities. Barge transport provides a safe and environmentally friendly way to transport large amounts of material at a lower cost compared to other modes. One barge can hold the equivalent of 13 railcars or 58 trucks. The Missouri General Assembly appropriates funding for waterway programs from general revenue and/or the State Transportation Fund. Waterway projects are indentified on the Multimodal Anticipated Program list. Projects on this list will be implemented when funds are appropriated through the legislative and gubernatorial budget processes.

Port Authority Administrative Grants - Ports apply for the administrative grants annually. The administrative grants are used to reimburse public port authorities for administrative costs, such as salaries, benefits, travel, office expenses and utilities. These grants do not require a match. The administrative grants were established to assist public port authorities as they establish their economic base (i.e. "keep the lights on"). New implementation language was added to allow funds to be used for either administrative expenses or capital projects. This program has received an appropriation for FY 2013 and 2014 of \$375,000, and \$400,000 was appropriated in FY 2015. The program currently provides assistance to the following port authorities:

Howard/Cooper County Regional Lewis County New Bourbon Regional Pike/Lincoln Regional St. Louis City Jefferson County Mid-America Port Commission New Madrid County St. Joseph Regional Southeast Missouri Regional Kansas City Mississippi County Pemiscot County St. Louis County

Table 7-19 Port Authority Administrative Grants

Program		7/2015- 6/2016	7/2016- 6/2017	7/2017- 6/2018	7/2018- 6/2019	7/2019- 6/2020
Waterways Program	State Cost	400,000	400,000	400,000	400,000	400,000
Administrative Port	Total	400,000	400,000	400,000	400,000	400,000

### Waterways

Ferry Boat Operating Assistance - The State of Missouri currently subsidizes two public ferry boat operations in Ste. Genevieve and Mississippi Counties. These ferry services provide a link for passengers and freight moving from Missouri to Illinois or Kentucky, respectively, at substantially less expense than constructing a Mississippi River bridge crossing in the area. Each ferry charges a toll that was supplemented annually by \$88,000 to support each ferryboat operation from FY 2010 through FY 2015. During this same time the ferry services transported on average 54,000 passengers and 23,000 vehicles per year. The State of Kentucky matches dollar for dollar support for the Mississippi County ferry service.

Table 7-20 Ferry Boat Operating Funding

Program		7/2015- 6/2016	7/2016- 6/2017	7/2017- 6/2018	7/2018- 6/2019	7/2019- 6/2020
Waterways Program	State Cost	176,000	176,000	176,000	176,000	176,000
Ferryboat Operating Assistance	Total	176,000	176,000	176,000	176,000	176,000

Port Capital Improvement Program - Capital improvement funds assist ports with capital expenditures, such as dock construction, mooring dolphins, access improvements, utility extensions, and general site development. Funds require a 20 percent local match and are subject to audit. The amount of funds available for the Capital Improvement Program (CIP) can vary greatly from year to year, and it is difficult to predict funding in future years. The legislature did not appropriate Capital Improvement Funds for the ports in FY 2010-2012. In FY 2013 the program received \$250,000 from General Revenue, and in FY 2014, the program received \$3 million. The governor withheld the appropriated funds in each of those years until later in the fiscal year. In FY 2015, \$3 million was appropriated by the legislature but was again withheld by the governor until April 2015. In FY 2016, the legislature appropriated \$6 million for the CIP. If not withheld by the governor, these funds will be amended into the STIP after July 1, 2015. The Missouri Port Authority Association and MoDOT cooperatively complete an annual assessment and prioritization of port infrastructure needs, most recently detailing more than \$175 million in critical/immediate port capital improvement needs. Should additional capital funds be appropriated, funds will be awarded based on this collaboratively developed list.

Table 7-21 Port Capital Improvement

Funding

Program		7/2015- 6/2016	7/2016- 6/2017	7/2017- 6/2018	7/2018- 6/2019	7/2019- 6/2020
Waterways Program Port Capital Improvement	State Cost Non-state (other) funds <b>Total</b>	0	0 <b>0</b>	0 <b>0</b>	0 <b>0</b>	0 <b>0</b>

### **Freight**

Freight Enhancement Program - The objective of the newly developed Freight Enhancement Program is to focus on improving and maintaining the high priority freight assets and corridors that are critical to the movement of freight into, out of, within, and through the state. This process is based on partnerships with freight stakeholders and public officials to identify the greatest freight movement needs and remove barriers to efficient movement of goods through capital improvements to the system. In FY 2014, this program received \$850,000 from the State Transportation Fund, and \$650,000 in FY 2015. After an annual application solicitation, review, and selection process the projects are identified on the Multimodal Operations Anticipated Project List.

Freight is the economy in motion. As freight efficiency increases in a state, the total economy of the state increases. Businesses receive raw materials at less cost and therefore their finished products are more competitive on the domestic and global market. Lower freight transportation costs decrease prices at the store providing financial savings for Missouri consumers. Lower transportation cost attracts new businesses and allows reinvestment and expansion of current businesses.

Freight movement depends upon the connectivity, safety, reliability, and condition of the transportation system. Missouri's central location within 600 miles of 50% of all US households is a natural advantage to attract freight industry. Missouri's transportation assets in rail, water, interstate highways, and airports combined with Missouri's strategic location provides great opportunity to become the freight center of the nation.

Table 7-22 Freight Enhancement Funding

Program		7/2015- 6/2016	7/2016- 6/2017	7/2017- 6/2018	7/2018- 6/2019	7/2019- 6/2020
Freight Enhancement P	rogram State C	040 500	,		1	·
	B Tron State (other) rus	tal 1,062,500			· · · · · · · · · · · · · · · · · · ·	· ·

# Proposed Allocation of Expenditures for remainder of 1992 Plan RSMo 21.795.2(3)

The information in this section is in accordance with the highlighted portion in the following section of the reporting statute. "(3) The proposed allocation and expenditure of moneys and the proposed work plan for the current fiscal year, at least the next four years, and for any period of time expressed in any public transportation plan approved by either the general assembly or by the voters of Missouri. This proposed allocation and expenditure of moneys shall include the amounts of proposed allocation and expenditure of moneys in each of the categories listed in subdivision (1) of this subsection; ..." Section 21.795.2(3), RSMo 2009 (L. 2009 HB 683 merged with HB 752). (emphasis added).

The 2015 Proposed Allocation and Expenditure of Moneys for the 1992 15-Year Plan reports that the total construction funds available for the period 1992-2010 were \$18.3 billion as compared to the original 1992 Plan estimated revenues of \$12.6 billion. The increase in revenue is attributable primarily from federal receipts due to increased apportionments from the Transportation Equity Act for the 21<sup>st</sup> Century Act (TEA-21), the Safe, Accountable, Flexible, Efficient Transportation Equity Act: A Legacy for Users (SAFETEA-LU) and the Moving Ahead for Progress in the 21<sup>st</sup> Century (MAP-21). The passage of the American Recovery and Reinvestment Act of 2009 (ARRA) also provided additional federal highway funds. In addition, \$3.9 billion of bond proceeds and additional motor vehicle sales tax revenues were added to construction funding available, which was not anticipated in the original 1992 plan.

# 2015 Proposed Allocation and Expenditure of Moneys - 1992 Fifteen Year Plan - RSMo 21.795.2 Millions of Dollars

												Actua	[																	Total	Total
	1992	1993	1994	1995	1996	1997	1998	1999	2000	2001	2002	2003	2004	2005	2006	2007	2008	2009	2010	2011	2012	2013	2014	2015	2016	2017	2018	2019	2020	1992-2010	2011-2020
Revenue:																															
Motor Fuel Tax Receipts	304	354	374	424	440	499	510	512	536	522	527	531	547	560	561	556	558	535	536	538	528	517	518	525	513	511	508	506	503	9,386	5,167
Less: Fuel Refunds	(27)	(30)	(30)	(37)	(37)	(39)	(46)	(42)	(42)	(44)	(34)	(34)	(35)	(40)	(40)	(41)	(38)	(36)	(34)	(36)	(32)	(28)	(29)	(30)	(29)	(29)	(29)	(29)	(29)	(706)	(300)
Net Motor Fuel	277	324	344	387	403	460	464	470	494	478	493	497	512	520	521	515	520	499	502	502	496	489	489	495	484	482	479	477	474	8,680	4,867
Licenses, Fees & Permits	195	200	203	215	222	228	229	239	241	274	255	256	257	266	282	252	272	265	265	266	269	267	271	279	277	279	282	285	288	4,616	2,763
M.V. Sales & Use Tax	88	95	114	123	130	136	147	156	178	163	180	171	177	174	170	257	257	234	244	263	277	295	304	323	323	333	343	353	363	3,194	3,177
Incidental Income	23	37	36	55	36	35	34	54	101	101	89	110	97	81	74	115	101	162	174	158	163	179	118	101	81	71	61	56	51	1,515	1,039
Road Fund Interest	4	2	3	5	6	6	8	9	9	16	12	12	7	9	23	37	44	25	10	12	9	6	6	6	5	5	4	4	3	247	60
Total State Funds	587	658	700	785	797	865	882	928	1,023	1,032	1,029	1,046	1,050	1,050	1,070	1,176	1,194	1,185	1,195	1,201	1,214	1,236	1,188	1,204	1,170	1,170	1,169	1,175	1,179	18,252	11,906
Bond Proceeds	0	0	0	0	0	0	0	0	0	256	413	0	263	0	370	830	541	136	1,108	0	0	0	0	0	0	0	0	0	0	3,917	0
Federal Reimbursement to MoDOT Program	270	317	339	373	338	360	372	394	563	551	740	664	594	682	670	696	796	731	1,028	1,473	809	794	714	624	714	585	409	352	340	10,477	6,814
Total Funds Available	857	975	1,039	1,158	1,135	1,225	1,254	1,322	1,586	1,839	2,182	1,710	1,907	1,732	2,110	2,702	2,531	2,052	3,331	2,674	2,023	2,030	1,902	1,828	1,884	1,755	1,578	1,527	1,519	32,646	18,720
Non Construction Disbursements:																															
Administration	27	28	26	27	28	26	24	25	44	53	47	47	41	41	43	45	47	49	49	49	47	47	48	51	53	54	56	57	58	717	520
Fleet, Facilities, & Information Systems	0	0	0	0	0	0	0	0	103	101	99	110	105	107	99	108	106	105	112	97	70	70	70	67	76	77	77	77	77	1,155	758
Maintenance	244	254	326	301	284	299	273	277	284	291	264	290	339	394	401	417	437	470	471	470	430	420	444	435	466	467	469	475	476	6,316	4,552
Other State Agencies	122	130	139	137	169	173	175	167	171	196	182	176	181	197	170	188	199	197	198	226	241	227	233	250	260	260	260	263	263	3,267	2,483
Article X Refunds	0	0	0	0	0	0	36	31	17	10	0	1	0	0	0	0	0	0	0	0	0	0	0	0	0	0	0	0	0	95	0
Debt Service	0	0	0	0	0	0	0	0	0	1	25	44	55	76	114	155	168	198	219	283	274	289	293	288	280	295	296	295	295	1,055	2,888
Accelerated Program Payments	0	0	0	0	0	0	0	1	7	23	21	16	17	24	15	23	17	7	5	20	5	13	18	20	14	8	1	0	0	176	99
Total Non Construction	393	412	491	465	481	498	508	501	626	675	638	684	738	839	842	936	974	1,026	1,054	1,145	1,067	1,066	1,106	1,111	1,149	1,161	1,159	1,167	1,169	12,781	11,300
Available For Construction	464	563	548	693	654	727	746	821	960	1,164	1,544	1,026	1,169	893	1,268	1,766	1,557	1,026	2,277	1,529	956	964	796	717	735	594	419	360	350	19,866	7,420
Construction Program:																															
Preliminary & Construction Engineering	97	108	110	132	124	137	145	167	152	178	210	204	178	179	193	209	189	207	197	174	151	145	156	148	135	136	136	139	140	3,116	1,460
ROW Parcels	39	42	45	51	47	81	63	102	57	69	71	88	53	54	61	84	60	80	46	18	37	39	15	13	15	10	5	5	5	1,193	162
Awards & Utilities	356	347	400	458	496	488	522	519	698	727	962	917	914	730	1,009	1,112	1,004	1,113	1,245	1,155	1,071	862	724	723	739	565	389	343	341	14,017	6,912
Total	492	497	555	641	667	706	730	788	907	974	1,243	1,209	1,145	963	1,263	1,405	1,253	1,400	1,488	1,347	1,259	1,046	895	884	889	711	530	487	486	18,326	8,534
Available For Construction	464	563	548	693	654	727	746	821	960	1,164	1,544	1,026	1,169	893	1,268	1,766	1,557	1,026	2,277	1,529	956	964	796	717	735	594	419	360	350	19,866	7,420
Funding from Cash Balances	28	(66)	7	(52)	13	(21)	(16)	(33)	(53)	(190)	(301)	183	(24)	70	(5)	•	•	374	(789)		303	82	99	167	154	117	111	127	136	(1,540)	1,114
Total Planned For Construction	492	497	555	641	667	706	730	788	907	974	1,243	1,209	1,145	963	1,263	1,405	1,253	1,400	1,488			1,046	895	884	889	711	530	487	486	18,326	8,534

- Notes:

   Motor fuel, licenses fees and permits, and m.v. sales and use taxes reflect inclusion of Hancock refund amounts for base revenue projections.

   Original 1992 Plan Projections did not include amounts for incidental income (which includes Local Fund & Innovative Finance construction). Contractor payments reflect amounts funded with incidental income.

   Federal reimbursement/construction contracts do not include federal pass-through work.

   Administration, Fleet, Facilities, & Information Systems, Maintenance, and Preliminary & Construction Engineering include fringe benefits.

#### Schedule of Funds Expended by Project for Construction Work in Progress in FY 2015 RSMo 21.795.2(4)

#### Introduction

The information in this section is in accordance with the following section of the reporting statute. "(4) The amounts which were planned, estimated and expended for projects in the state highway and bridge construction program or any other projects relating to other modes of transportation in the preceding state fiscal year and amounts which have been planned, estimated or expended by project for construction work in progress;" Section 21.795.2(4), RSMo (A.L. 2012 H.B. 1402)

Information in this section compares the cost estimates and expenditures for highway improvements currently in progress. The figures show MoDOT is practicing good fiscal management and is delivering good value for funds taxpayers invest in transportation. Cost estimates at the time projects appeared on the most recent Five-Year Highway and Bridge Construction Schedule are compared with costs, through the end of state fiscal year 2015, of projects that have been put under contract but have not been closed out. Included in the estimate and award costs are costs for preliminary engineering (developing the roadway and bridge plans), right of way, construction engineering (inspecting the project during construction), utilities and construction.

The 779 projects in progress were estimated to cost \$2,907,736,000. The total project costs at award for those projects were \$2,874,444,000, which represents a difference of \$33,292,000 or 1.1 percent under estimate. These projects are not complete and additional changes will occur before the projects are finished, which in turn will affect the percentage difference.

For other modes of transportation, the estimate for capital projects in progress during state fiscal year 2015 totaled \$62,268,055. The actual contract cost for these projects is \$61,622,210 which represents a difference of \$645,845 or 1.0 percent under estimate. However, these projects are not complete and additional charges will occur before the projects are finished. These numbers do not include operating assistance for the other modes, such as Amtrak, State Transit Assistance Program, Missouri Elderly and Handicapped Transportation Assistance Program and traffic control tower operating assistance.

### Construction Work in Progress in SFY 2015 RSMo 21.795.2(4) KEY

County location of project		Job number used to track project costs			Project estimate from the most recent program		Dollars spent on project through SFY 2015
County	Route	Job No.	Award Date	Description of Location/Improvement	Estimate *	Project Cost at Award *	Cost through SFY 2015
	Route location of project		Month and year in which work was started	Details of project description, improvement and location of project		Total project cost at award stage	

#### Construction Work in Progress in SFY 2015 RSMo 21.795.2(4)

(Dollars are in Thousands)

				1=	ais aie iii iiio	· · · · · · · · · · · · · · · · · · ·
Route	Job No.	Award Date	Description of Improvement / Location	Estimate *	Project Cost at Award *	Cost through SFY 2015
29	112156	8/2013	Replace bridge decks and approach slabs on twin structures over Rte. DD 1.5 miles south of I-229 near St. Joseph.	\$2,983	\$3,552	\$3,485
29	112213	12/2014	Pavement improvements from Bus. 71 interchange, north of St. Joseph, to 1.5 miles south of Rte. O.	\$10,134	\$9,892	\$242
29	2l2166C	4/2014	Job Order Contracting for pavement repair from Rte. K in Andrew County to Platte County. Includes I-229 in Andrew and Buchanan Counties.	\$270	\$275	\$0
48	1S0553	12/2013	Replace bridge over the 102 River near Rosendale.	\$4,318	\$2,431	\$2,361
Н	1P2219D	6/2014	Improvements to sidewalks and pedestrian ramps in Fillmore.	\$164	\$312	\$340
29	112180	10/2013	Resurfacing of the southbound lane 0.6 mile south of Rte. B to 1.6 miles north of Rte. 136, near Rock Port.	\$2,534	\$1,748	\$1,845
29	1 3014	11/2014	Replace bridge decks over Rock Creek 0.5 mile south of Rte. 111 near Rock Port.	\$1,617	\$1,813	\$35
29	2I2166B	4/2014	Job Order Contracting for pavement repair from the Iowa State line to Rte. K in Andrew County.	\$270	\$275	\$398
	29 29 48 H 29	29 112156  29 112213  29 212166C  48 1S0553  H 1P2219D  29 112180  29 113014	29 112156 8/2013  29 112213 12/2014  29 212166C 4/2014  48 1S0553 12/2013  H 1P2219D 6/2014  29 112180 10/2013  29 113014 11/2014	29 11213 12/2014 Pavement improvements from Bus. 71 interchange, north of St. Joseph, to 1.5 miles south of Rte. O.  29 212166C 4/2014 Job Order Contracting for pavement repair from Rte. K in Andrew County to Platte County. Includes I-229 in Andrew and Buchanan Counties.  48 1S0553 12/2013 Replace bridge over the 102 River near Rosendale.  H 1P2219D 6/2014 Improvements to sidewalks and pedestrian ramps in Fillmore.  29 112180 10/2013 Resurfacing of the southbound lane 0.6 mile south of Rte. B to 1.6 miles north of Rte. 136, near Rock Port.  29 113014 11/2014 Replace bridge decks over Rock Creek 0.5 mile south of Rte. 111 near Rock Port.	29 11213 12/2014 Pavement improvements from Bus. 71 interchange, north of St. Joseph, to 1.5 miles south of I-229 near St. Joseph.  29 212166C 4/2014 Job Order Contracting for pavement repair from Rte. K in Andrew County to Platte County. Includes I-229 in Andrew and Buchanan Counties.  48 1S0553 12/2013 Replace bridge over the 102 River near Rosendale.  48 1P2219D 6/2014 Improvements to sidewalks and pedestrian ramps in Fillmore.  49 112180 10/2013 Resurfacing of the southbound lane 0.6 mile south of Rte. B to 1.6 miles north of Rte. \$2,534 136, near Rock Port.  29 113014 11/2014 Replace bridge decks over Rock Creek 0.5 mile south of Rte. 111 near Rock Port.  \$2,534	129

 $<sup>{\</sup>bf *Includes\ preliminary\ engineering,\ right\ of\ way,\ utilities,\ construction,\ and\ construction\ engineering.}$ 

10/23/2015 **MoDOT** Page 1 of 99

#### Construction Work in Progress in SFY 2015 RSMo 21.795.2(4)

(Dollars are in Thousands)

Route						
Route	Job No.	Award Date	Description of Improvement / Location	Estimate *	Project Cost at Award *	Cost through SFY 2015
A	1S3083	5/2015	Bridge painting in the counties of Atchison on Rte. B, Harrison on Rte. W, Daviess on Rte. CC, Holt on Rte. 59, Nodaway on Rtes. C and M and Putnam on Rtes. 136, E and Putnam on Rtes. 136, E and 129.	\$675	\$762	\$5
В	1S0960	11/2013	Replace bridge deck over I-29 near Rock Port.	\$477	\$601	\$568
СС	1S3026C	8/2014	Thin pavement treatment from Iowa State line to Rte. 275.	\$231	\$255	\$1
N	1S0561	5/2015	Replace bridge over East Fork Tarkio Creek, 3.4 miles south of Rte. 46 near Fairfax.	\$1,036	\$1,433	\$230
0	1S2165	11/2013	Replace bridge deck over Middle Fork Tarkio Creek near Westboro.	\$306	\$254	\$245
00	1S3026F	8/2014	Thin pavement treatment from Rte. W to end of route, near Fairfax.	\$116	\$124	\$105
Т	1S3026D	8/2014	Thin pavement treatment from Iowa State line to Rte. 275.	\$271	\$286	\$440
W	1S3026E	8/2014	Thin pavement treatment from Rte. J to I-29 near Fairfax.	\$302	\$317	\$279
	B CCC	B 1S0960  CC 1S3026C  N 1S0561  O 1S2165  T 1S3026D	B 1S0960 111/2013  CC 1S3026C 8/2014  N 1S0561 5/2015  O 1S2165 111/2013  OO 1S3026F 8/2014  T 1S3026D 8/2014	Rte. CC, Holt on Rte. 59, Nodaway on Rtes. C and M and Putnam on Rtes. 136, E and Putnam on Rtes. 136, E and 129.  B 1S0960 11/2013 Replace bridge deck over I-29 near Rock Port.  CC 1S3026C 8/2014 Thin pavement treatment from Iowa State line to Rte. 275.  N 1S0561 5/2015 Replace bridge over East Fork Tarkio Creek, 3.4 miles south of Rte. 46 near Fairfax.  O 1S2165 11/2013 Replace bridge deck over Middle Fork Tarkio Creek near Westboro.  OO 1S3026F 8/2014 Thin pavement treatment from Rte. W to end of route, near Fairfax.  T 1S3026D 8/2014 Thin pavement treatment from lowa State line to Rte. 275.	Rte. CC, Holt on Rte. 59, Nodaway on Rtes. C and M and Putnam on Rtes. 136, E and Putnam on Rtes. 136, E and 129.           B         1S0960         11/2013         Replace bridge deck over I-29 near Rock Port.         \$477           CC         1S3026C         8/2014         Thin pavement treatment from Iowa State line to Rte. 275.         \$231           N         1S0561         5/2015         Replace bridge over East Fork Tarkio Creek, 3.4 miles south of Rte. 46 near Fairfax.         \$1,036           O         1S2165         11/2013         Replace bridge deck over Middle Fork Tarkio Creek near Westboro.         \$306           OO         1S3026F         8/2014         Thin pavement treatment from Rte. W to end of route, near Fairfax.         \$116           T         1S3026D         8/2014         Thin pavement treatment from Iowa State line to Rte. 275.         \$271	A         1S3083         5/2015         Bridge painting in the counties of Atchison on Rte. B, Harrison on Rte. W, Daviess on Rte. CC, Holt on Rte. 59, Nodaway on Rtes. C and M and Putnam on Rtes. 136, E and 129.         \$675         \$762           B         1S0960         11/2013         Replace bridge deck over I-29 near Rock Port.         \$477         \$601           CC         1S3026C         8/2014         Thin pavement treatment from Iowa State line to Rte. 275.         \$231         \$255           N         1S0561         5/2015         Replace bridge over East Fork Tarkio Creek, 3.4 miles south of Rte. 46 near Fairfax.         \$1,036         \$1.433           O         1S2165         11/2013         Replace bridge deck over Middle Fork Tarkio Creek near Westboro.         \$306         \$254           OO         1S3026F         8/2014         Thin pavement treatment from Rte. W to end of route, near Fairfax.         \$116         \$124           T         1S3026D         8/2014         Thin pavement treatment from Iowa State line to Rte. 275.         \$271         \$286

 $<sup>{\</sup>bf *Includes\ preliminary\ engineering,\ right\ of\ way,\ utilities,\ construction,\ and\ construction\ engineering.}$ 

10/23/2015 **MoDOT** Page 2 of 99

#### Construction Work in Progress in SFY 2015 RSMo 21.795.2(4)

(Dollars are in Thousands)

Route	Job No.	Award Date	Description of Improvement / Location	Estimate *	Project Cost at Award *	Cost through SFY 2015
116	1S3082	3/2014	Replace culvert 1.5 miles west of Rte. V near DeKalb.	\$210	\$166	\$255
229	113033	6/2014	Bridge repairs on I-229 viaduct through downtown St. Joseph.	\$2,050	\$2,371	\$1,461
29	1S3047	12/2014	Intersection improvements for pedestrian access from County Line Road to Karnes Road in St. Joseph.	\$295	\$730	\$637
29	1S3048	10/2014	Improvements to sidewalks from County Line Road to Karnes Road in St. Joseph.	\$316	\$480	\$449
29	1S3049	12/2014	Construct sidewalks and curbs from County Line Road to Karnes Road in St. Joseph.	\$332	\$495	\$465
36	1P2206	12/2014	Replace bridge deck on westbound lane bridge and replace expansion joints on eastbound lane bridge over the Platte River, 2.3 miles east of Rte. AC near St. Joseph.	\$3,905	\$3,888	\$1,233
59	1P0565	3/2014	Replace bridge over BNSF Railroad 4.4 miles south of Rte. 752 near St. Joseph.	\$7,675	\$6,693	\$5,254
6	1S3032	12/2013	Construct sidewalks and pedestrian crossings from Rte. 169 (Belt Hwy.) to Woodbine Road, in St. Joseph.	\$645	\$1,101	\$1,143
	229 29 29 29 36	116 1S3082  229 1I3033  29 1S3047  29 1S3048  29 1S3049  36 1P2206  59 1P0565	116 1S3082 3/2014  229 1I3033 6/2014  29 1S3047 12/2014  29 1S3048 10/2014  29 1S3049 12/2014  36 1P2206 12/2014  59 1P0565 3/2014	116 1S3082 3/2014 Replace culvert 1.5 miles west of Rte. V near DeKalb.  229 1I3033 6/2014 Bridge repairs on I-229 viaduct through downtown St. Joseph.  29 1S3047 12/2014 Intersection improvements for pedestrian access from County Line Road to Karnes Road in St. Joseph.  29 1S3048 10/2014 Improvements to sidewalks from County Line Road to Karnes Road in St. Joseph.  29 1S3049 12/2014 Construct sidewalks and curbs from County Line Road to Karnes Road in St. Joseph.  36 1P2206 12/2014 Replace bridge deck on westbound lane bridge and replace expansion joints on eastbound lane bridge over the Platte River, 2.3 miles east of Rte. AC near St. Joseph.  59 1P0565 3/2014 Replace bridge over BNSF Railroad 4.4 miles south of Rte. 752 near St. Joseph.	116 1S3082 3/2014 Replace culvert 1.5 miles west of Rte. V near DeKalb. \$210  229 1I3033 6/2014 Bridge repairs on I-229 viaduct through downtown St. Joseph. \$2,050  29 1S3047 12/2014 Intersection improvements for pedestrian access from County Line Road to Karnes Road in St. Joseph. \$295  29 1S3048 10/2014 Improvements to sidewalks from County Line Road to Karnes Road in St. Joseph. \$316  29 1S3049 12/2014 Construct sidewalks and curbs from County Line Road to Karnes Road in St. Joseph. \$332  36 1P2206 12/2014 Replace bridge deck on westbound lane bridge and replace expansion joints on eastbound lane bridge over the Platte River, 2.3 miles east of Rte. AC near St. Joseph. \$3,905  59 1P0565 3/2014 Replace bridge over BNSF Railroad 4.4 miles south of Rte. 752 near St. Joseph. \$7,675	116

 $<sup>{\</sup>bf *Includes\ preliminary\ engineering,\ right\ of\ way,\ utilities,\ construction,\ and\ construction\ engineering.}$ 

10/23/2015 **MoDOT** Page 3 of 99

(Dollars are in Thousands)

						usanusj
Route	Job No.	Award Date	Description of Improvement / Location	Estimate *	Project Cost at Award *	Cost through SFY 2015
752	1S3081	12/2013	Install pedestrian warning light at the intersection with Gordon Street in St. Joseph.	\$19	\$21	\$22
В	1S3069D	10/2014	Thin pavement treatment from Rte. F to Rte. 116 near Braymer.	\$599	\$250	\$1
F	1S3069C	10/2014	Thin pavement treatment from Rte. 13 to Rte. A near Braymer.	\$954	\$653	\$0
0	1S3069E	10/2014	Thin pavement treatment from Rte. A near Braymer to end of the route.	\$84	\$55	\$0
W	1S3036B	10/2013	Pavement treatment from Rte. 65 to Rte. JJ at the Ray County line.	\$1,287	\$936	\$860
139	2S2190	11/2013	Replace bridge over Stanley Lake 0.2 mile south of Sumner.	\$2,708	\$2,715	\$2,571
116	1P3025	9/2014	Pavement and shoulder improvements from Rte. 33, at Lathrop, to Rte. D near Polo.	\$1,656	\$2,199	\$29
35	112158	8/2013	Replace bridge decks on twin structures over 232nd Street (county road) 2.9 miles south of Rte. 116 near Lathrop.	\$748	\$1,526	\$1,492
	752  B  F  O  W  139	752 1S3081  B 1S3069D  F 1S3069C  O 1S3069E  W 1S3036B  139 2S2190  116 1P3025	752 1S3081 12/2013  B 1S3069D 10/2014  F 1S3069C 10/2014  O 1S3069E 10/2014  W 1S3036B 10/2013  139 2S2190 11/2013	Thin pavement treatment from Rte. F to Rte. 116 near Braymer.  F 1S3069C 10/2014 Thin pavement treatment from Rte. 13 to Rte. A near Braymer.  O 1S3069E 10/2014 Thin pavement treatment from Rte. 13 to Rte. A near Braymer to end of the route.  W 1S3036B 10/2013 Pavement treatment from Rte. 65 to Rte. JJ at the Ray County line.  139 2S2190 11/2013 Replace bridge over Stanley Lake 0.2 mile south of Sumner.  116 1P3025 9/2014 Pavement and shoulder improvements from Rte. 33, at Lathrop, to Rte. D near Polo.	183081   12/2013   Install pedestrian warning light at the intersection with Gordon Street in St. Joseph.   \$19	183081   12/2013   Install pedestrian warning light at the intersection with Gordon Street in St. Joseph.   \$19   \$21

 $<sup>{\</sup>bf *Includes\ preliminary\ engineering,\ right\ of\ way,\ utilities,\ construction,\ and\ construction\ engineering.}$ 

10/23/2015 **MoDOT** Page 4 of 99

(Dollars are in Thousands)

			1			ars are in Trio	
County	Route	Job No.	Award Date	Description of Improvement / Location	Estimate *	Project Cost at Award *	Cost through SFY 2015
Daviess	35	0l3001C	4/2015	Job Order Contracting for pavement repair from Rte. 6 in Daviess County near Winston to the Clay County line.	\$270	\$275	\$0
Daviess	35	2l2166E	4/2014	Job Order Contracting for pavement repair from Rte. 6 in Daviess County near Winston to the Clay County line.	\$270	\$275	\$51
Daviess	CC	1S3036C	10/2013	Pavement treatment from Rte. 6 to Rte. 13 in Hamilton.	\$751	\$785	\$719
Daviess	F	1S3036D	10/2013	Pavement treatment from Rte. 6 at Jamesport to Rte. W.	\$606	\$421	\$427
Daviess	НН	1S3069F	10/2014	Thin pavement treatment from Rte. 13 near Gallatin to end of the route.	\$334	\$338	\$0
Daviess	NN	1S3069G	10/2014	Thin pavement treatment from Rte. 6 near Jamesport to end of the route.	\$136	\$153	\$0
Daviess	RA	1S3069H	10/2014	Thin pavement treatment from Rte. 190 near Jamesport to end of the route.	\$142	\$145	\$0
Gentry	F	1L1500D	12/2014	Thin pavement treatment from Rte. O to Rte. 136 near Stanberry.	\$443	\$400	\$257

 $<sup>{\</sup>bf *Includes\ preliminary\ engineering,\ right\ of\ way,\ utilities,\ construction,\ and\ construction\ engineering.}$ 

10/23/2015 **MoDOT** Page 5 of 99

(Dollars are in Thousands)

Route	Job No.	Award Date	Description of Improvement / Location	Estimate *	Project Cost	Cost through
		7111411412410	Description of improvement / Location	Lottinato	at Award *	SFY 2015
Т	1L1500C	12/2014	Thin pavement treatment from Rte. A to end of route near Gentryville.	\$152	\$144	\$0
UU	1L1500F	12/2014	Thin pavement treatment from Rte. M to Rte. BB near Island City.	\$301	\$256	\$158
UU	1L1500G	12/2014	Thin pavement treatment from Rte. UU to end of route at Island City.	\$23	\$21	\$11
W	1L1500E	12/2014	Thin pavement treatment from Rte. 136 to end of route near Stanberry.	\$301	\$261	\$161
6	2P0782	10/2014	Pavement and shoulder improvements from just east of Rte. 65, at Trenton, to Rte. 5 south of Milan.	\$7,260	\$7,060	\$78
BB	1S3069J	10/2014	Thin pavement treatment from Rte. J to end of the route near Galt.	\$168	\$309	\$0
136	1P2225	11/2014	Pavement and shoulder improvements from east of I-35, in Bethany, to the Mercer County line.	\$3,196	\$3,018	\$2,445
35	2l2166D	4/2014	Job Order Contracting for pavement repair from the Iowa State line to Rte. 6 in Daviess County near Winston.	\$270	\$275	\$0
	UU	UU 1L1500F  UU 1L1500G  W 1L1500E  6 2P0782  BB 1S3069J  136 1P2225	UU 1L1500F 12/2014  UU 1L1500G 12/2014  W 1L1500E 12/2014  6 2P0782 10/2014  BB 1S3069J 10/2014  136 1P2225 11/2014	UU 1L1500F 12/2014 Thin pavement treatment from Rte. M to Rte. BB near Island City.  UU 1L1500G 12/2014 Thin pavement treatment from Rte. UU to end of route at Island City.  W 1L1500E 12/2014 Thin pavement treatment from Rte. 136 to end of route near Stanberry.  6 2P0782 10/2014 Pavement and shoulder improvements from just east of Rte. 65, at Trenton, to Rte. 5 south of Milan.  BB 1S3069J 10/2014 Thin pavement treatment from Rte. J to end of the route near Galt.  136 1P2225 11/2014 Pavement and shoulder improvements from east of I-35, in Bethany, to the Mercer County line.	UU 1L1500F 12/2014 Thin pavement treatment from Rte. M to Rte. BB near Island City. \$301  UU 1L1500G 12/2014 Thin pavement treatment from Rte. UU to end of route at Island City. \$23  W 1L1500E 12/2014 Thin pavement treatment from Rte. 136 to end of route near Stanberry. \$301  6 2P0782 10/2014 Pavement and shoulder improvements from just east of Rte. 65, at Trenton, to Rte. 5 \$7,260 south of Milan. \$168  BB 1S3069J 10/2014 Thin pavement treatment from Rte. J to end of the route near Galt. \$168  136 1P2225 11/2014 Pavement and shoulder improvements from east of I-35, in Bethany, to the Mercer County line. \$3,196	UU         1L1500F         12/2014         Thin pavement treatment from Rte. M to Rte. BB near Island City.         \$301         \$256           UU         1L1500G         12/2014         Thin pavement treatment from Rte. UU to end of route at Island City.         \$23         \$21           W         1L1500E         12/2014         Thin pavement treatment from Rte. 136 to end of route near Stanberry.         \$301         \$261           6         2P0782         10/2014         Pavement and shoulder improvements from just east of Rte. 65, at Trenton, to Rte. 5         \$7,260         \$7,060           BB         1S3069J         10/2014         Thin pavement treatment from Rte. J to end of the route near Galt.         \$168         \$309           136         1P2225         11/2014         Pavement and shoulder improvements from east of I-35, in Bethany, to the Mercer County line.         \$3,196         \$3,018           35         2/2166D         4/2014         Job Order Contracting for pavement repair from the lows State line to Rte. 6 in         \$270         \$275

 $<sup>{\</sup>bf *Includes\ preliminary\ engineering,\ right\ of\ way,\ utilities,\ construction,\ and\ construction\ engineering.}$ 

10/23/2015 **MoDOT** Page 6 of 99

(Dollars are in Thousands)

						ars are iii iiio	
County	Route	Job No.	Award Date	Description of Improvement / Location	Estimate *	Project Cost at Award *	Cost through SFY 2015
Harrison	F	1S1052	11/2014	Replace bridge over Little Creek 0.5 mile west of Rte. W near Bethany.	\$905	\$949	\$520
Harrison	W	1L1500B	12/2014	Thin pavement treatment from Rte. M to Bethany.	\$1,243	\$877	\$1
Holt	111	1\$3041	7/2014	Replace bridge deck over Kimsey Creek 3.1 miles south of Rte. 159 near Forest City.	\$366	\$392	\$409
Holt	159	1P0777	7/2010	Payback to Nebraska for roadway and approaches for a new bridge over the Missouri River.	\$5,254	\$6,774	\$6,529
Holt	159	1P0777B	7/2010	Construct main bridge span for new bridge over the Missouri River.	\$7,445	\$9,083	\$8,315
Holt	29	1 2212	2/2014	Resurface roadway from Rte. 59, south of Oregon, to the Bus. 71 interchange north of St. Joseph.	\$7,413	\$9,919	\$9,501
Holt	29	1 3015	11/2014	Replace bridge decks on twin bridges 2.7 miles north of Oregon over Rte. 59.	\$1,156	\$883	\$551
Holt	59	1\$3034	7/2014	Replace bridge decks over I-29, 1 mile north of the Nodaway River.	\$766	\$683	\$12

 $<sup>{\</sup>bf *Includes\ preliminary\ engineering,\ right\ of\ way,\ utilities,\ construction,\ and\ construction\ engineering.}$ 

10/23/2015 **MoDOT** Page 7 of 99

(Dollars are in Thousands)

					(100110	ars are ili ilio	aourrao,
County	Route	Job No.	Award Date	Description of Improvement / Location	Estimate *	Project Cost at Award *	Cost through SFY 2015
Holt	59	1\$3040	7/2014	Replace bridge deck over Squaw Creek, 2.5 miles north of Mound City.	\$579	\$624	\$612
Holt	Р	1S3026B	8/2014	Thin pavement treatment from Rte. 118 to Rte. 159 near Fortescue.	\$295	\$230	\$223
Linn	В	1\$3080	10/2013	Replace bridge over Locust Creek 0.1 mile east of Rte. Y, near Linneus.	\$1,294	\$1,616	\$1,651
Livingston	V	2\$0787	2/2013	Cost share project with the city of Chillicothe for bridge improvements over IMLR railroad 0.5 mile north of Chillicothe.	\$3,696	\$2,859	\$2,838
Mercer	J	1\$30691	10/2014	Thin pavement treatment from Rte. E to Rte. 6 near Galt.	\$512	\$859	\$0
Mercer	К	1L1400G	11/2013	Thin lift overlay from Iowa State line to Rte. 65 near Mercer.	\$769	\$736	\$670
Nodaway	С	1\$0992	11/2013	Replace bridge deck over Mill Creek 0.7 mile east of Rte. YY near Elmo.	\$286	\$351	\$347
Nodaway	М	1S3014	8/2014	Replace bridge deck over 102 River near Barnard.	\$1,197	\$1,064	\$1,105

 $<sup>{\</sup>bf *Includes\ preliminary\ engineering,\ right\ of\ way,\ utilities,\ construction,\ and\ construction\ engineering.}$ 

10/23/2015 **MoDOT** Page 8 of 99

(Dollars are in Thousands)

					(2011)	jusaiius)	
County	Route	Job No.	Award Date	Description of Improvement / Location	Estimate *	Project Cost at Award *	Cost through SFY 2015
Putnam	129	1S3044	8/2014	Replace bridge deck over Shoal Creek, 1.7 miles south of the Iowa State line near Powersville.	\$253	\$240	\$237
Putnam	136	1P3042	8/2014	Replace bridge deck over Shoal Creek just west of Rte. 149, near Glendale.	\$1,055	\$880	\$923
Putnam	В	1S3069B	10/2014	Thin pavement treatment from Rte. 5 to Rte. N near Green City.	\$520	\$706	\$3
Putnam	E	1S3045	8/2014	Replace bridge deck over Branch of Medicine Creek in Powersville.	\$279	\$217	\$212
Putnam	U	1L1400H	11/2013	Thin lift overlay from Iowa State line to Rte. 136 near Unionville.	\$759	\$983	\$921
Putnam	W	1\$3043	8/2014	Replace bridge deck over the Old Channel Chariton Creek, 2.6 miles east of Rte. FF.	\$341	\$305	\$300
Sullivan	6	2P0782B	10/2014	Pavement and shoulder improvements from Rte. 5 north of Milan to Rte. 129 in Green City.	\$1,901	\$2,006	\$18
Various	Various	1P2223	6/2012	Job Order Contracting for guard cable and guardrail repair on major routes in the Northwest District.	\$301	\$266	\$532

 $<sup>{\</sup>bf *Includes\ preliminary\ engineering,\ right\ of\ way,\ utilities,\ construction,\ and\ construction\ engineering.}$ 

10/23/2015 **MoDOT** Page 9 of 99

(Dollars are in Thousands)

				,		ars are in ino	mousanus
•	Route	Job No.	Award Date	Description of Improvement / Location	Estimate *	Project Cost at Award *	Cost through SFY 2015
s	Various	1P3007	6/2014	Job Order Contracting for guard cable and guardrail repair on major routes in the Northwest District.	\$355	\$385	\$308
s	Various	9P2264K	2/2014	Signing and striping improvements at various intersections in the Northwest District.	\$82	\$91	\$59
	E	1L1500J	12/2014	Thin pavement treatment from Rte. 169 to Rte. K near the Iowa State line.	\$270	\$249	\$0
	Н	1L1500H	12/2014	Thin pavement treatment from Iowa State line to Rte. 246 at Sheridan.	\$279	\$253	\$158
	J	1L1500M	12/2014	Thin pavement treatment from Rte. Z to end of route.	\$211	\$195	\$0
	К	1L1500I	12/2014	Thin pavement treatment from Rte. E to Rte. 46 near Grant City.	\$347	\$333	\$0
	Т	1L1500K	12/2014	Thin pavement treatment from Iowa State line to Rte. 46 at Allendale.	\$416	\$351	\$0
	Z	1L1500L	12/2014	Thin pavement treatment from Rte. 46 to Rte. W near Grant City.	\$329	\$304	\$0
	Z	1L1500L	12/2014	Thin pavement treatment from Rte. 46 to Rte. W near Gra	ant City.	ant City. \$329	ant City. \$329 \$304

 $<sup>{\</sup>bf *Includes\ preliminary\ engineering,\ right\ of\ way,\ utilities,\ construction,\ and\ construction\ engineering.}$ 

10/23/2015 **MoDOT** Page 10 of 99

(Dollars are in Thousands)

					(2011)	ars are in Tho	uouriuo,
County	Route	Job No.	Award Date	Description of Improvement / Location	Estimate *	Project Cost at Award *	Cost through SFY 2015
Adair	11	2S3003	12/2014	Pavement and shoulder improvements from Bus. 63 to Rte. 63 in Kirksville.	\$112	\$156	\$9
Adair	6	2P0782C	12/2014	Pavement and shoulder improvements from east of Rte. 149 at the Chariton River to Bus. Rte. 63 in Kirksville.	\$2,746	\$2,982	\$795
Adair	63	2P2197	12/2014	Pavement improvements from Rte. 6 west to alternate Rte. 63 north intersection in Kirksville.	\$555	\$497	\$16
Adair	D	2\$3056	3/2015	Bridge maintenance at various locations in the Northeast District.	\$1,706	\$1,638	\$11
Adair	D	3P2233I	4/2014	Replace bridge deck over Shuteye Creek 1.8 miles east of Rte. O near Novinger.	\$227	\$310	\$289
Adair	К	3P2233J	4/2014	Replace bridge deck over Billy's Creek 2.1 miles south of Rte. DD near Novinger.	\$222	\$264	\$252
Adair	КК	3P2233K	4/2014	Replace bridge deck over Bear Creek 0.8 mile west of Rte. F near Millard.	\$230	\$274	\$251
Adair	Р	2\$3002	12/2014	Pavement and shoulder improvements from Bus. 63 to Rte. 63 in Kirksville.	\$131	\$253	\$21

 $<sup>{\</sup>bf *Includes\ preliminary\ engineering,\ right\ of\ way,\ utilities,\ construction,\ and\ construction\ engineering.}$ 

10/23/2015 **MoDOT** Page 11 of 99

(Dollars are in Thousands)

Route 54	<b>Job No.</b> 3P2232	Award Date	Description of Improvement / Location	Estimate *	Project Cost at Award *	Cost through SFY 2015
54	3D2222				at Award	SF 1 2015
	3F2232	2/2014	Pavement improvements from Rte. J in Mexico to Rte. 19 south junction near Martinsburg (two disconnected sections).	\$1,242	\$1,475	\$1,573
В	3\$0437	3/2015	Replace bridge over West Lick Creek 0.8 mile west of Rte. J east junction near Rush Hill.	\$712	\$719	\$156
E	3S0438	3/2015	Replace bridge over Scull Lick Creek 1.9 miles north of Rte. 22 near Mexico.	\$501	\$625	\$131
FF	3L1500H	11/2014	Thin lift overlay from Rte. M to Elmwood Drive in Mexico.	\$422	\$461	\$350
Т	3P2233F	3/2014	Replace bridge deck over Young's Creek 3.7 miles east of Rte. C near Centralia.	\$143	\$238	\$244
61	3P2181	4/2014	Replace bridge decks over Honey Creek and Buck Run Creek 0.9 mile north and 1.5 miles south of Rte. Z near Wayland.	\$783	\$1,253	\$1,204
16	2\$3053	6/2014	Pedestrian improvements on both sides of road from 0.2 mile east of Rte. 61 to Rte. B in Canton.	\$254	\$598	\$649
16	2\$3054	6/2014	Pedestrian improvements on both sides of road from 0.1 mile south of east Lafayette Street to east Clay Street in Monticello.	\$57	\$149	\$176
	FF T 16	E 3S0438  FF 3L1500H  T 3P2233F  61 3P2181  16 2S3053	E 3S0438 3/2015  FF 3L1500H 11/2014  T 3P2233F 3/2014  61 3P2181 4/2014  16 2S3053 6/2014	Hill.  E 3S0438 3/2015 Replace bridge over Scull Lick Creek 1.9 miles north of Rte. 22 near Mexico.  FF 3L1500H 11/2014 Thin lift overlay from Rte. M to Elmwood Drive in Mexico.  T 3P2233F 3/2014 Replace bridge deck over Young's Creek 3.7 miles east of Rte. C near Centralia.  61 3P2181 4/2014 Replace bridge decks over Honey Creek and Buck Run Creek 0.9 mile north and 1.5 miles south of Rte. Z near Wayland.  16 2S3053 6/2014 Pedestrian improvements on both sides of road from 0.2 mile east of Rte. 61 to Rte. B in Canton.	Hill.  E 3S0438 3/2015 Replace bridge over Scull Lick Creek 1.9 miles north of Rte. 22 near Mexico. \$501  FF 3L1500H 11/2014 Thin lift overlay from Rte. M to Elmwood Drive in Mexico. \$422  T 3P2233F 3/2014 Replace bridge deck over Young's Creek 3.7 miles east of Rte. C near Centralia. \$143  61 3P2181 4/2014 Replace bridge decks over Honey Creek and Buck Run Creek 0.9 mile north and 1.5 miles south of Rte. Z near Wayland.  16 2S3053 6/2014 Pedestrian improvements on both sides of road from 0.2 mile east of Rte. 61 to Rte. B \$254  16 2S3054 6/2014 Pedestrian improvements on both sides of road from 0.1 mile south of east Lafayette \$57	Hill.

 $<sup>{\</sup>bf *Includes\ preliminary\ engineering,\ right\ of\ way,\ utilities,\ construction,\ and\ construction\ engineering.}$ 

10/23/2015 **MoDOT** Page 12 of 99

(Dollars are in Thousands)

					<u></u>	usanus)	
County	Route	Job No.	Award Date	Description of Improvement / Location	Estimate *	Project Cost at Award *	Cost through SFY 2015
Lewis	16	2\$3057	12/2013	Thin lift overlay and shoulder improvements from Rte. 6 to Rte. B in Canton (two disconnected sections).	\$1,334	\$1,594	\$1,753
Lewis	6	3P2151B	2/2015	Pavement and shoulder improvements from Rte. DD in Lewis County to 0.2 mile west of Rte. 61 in Marion County near Taylor.	\$2,125	\$2,028	\$49
Lewis	61	2L1500C	10/2014	Pavement treatment from Rte. 61 to Rte. B in LaGrange.	\$40	\$66	\$2
Lewis	В	2L1500B	10/2014	Pavement treatment from Rte. 61 south through Canton and LaGrange to Rte. 61.	\$262	\$378	\$3
Lewis	N	2\$3019	12/2013	Replace bridge deck over Grassy Creek 1.3 miles south of Rte. 6 near Ewing.	\$226	\$285	\$304
Lewis	V	2S3018	12/2013	Replace bridge deck over North Fabius River 0.4 mile west of Rte. Z near Maywood.	\$690	\$771	\$751
Lincoln	61	3L1500D	11/2014	Thin lift overlay from Rte. 61 to Rte. KK near Troy.	\$57	\$72	\$64
Lincoln	E	2L1500H	10/2014	Pavement treatment from Rte. O north junction to Rte. UU in Silex.	\$239	\$258	\$206

 $<sup>{\</sup>bf *Includes\ preliminary\ engineering,\ right\ of\ way,\ utilities,\ construction,\ and\ construction\ engineering.}$ 

10/23/2015 **MoDOT** Page 13 of 99

(Dollars are in Thousands)

					(DOIIC	iousarius)	
County	Route	Job No.	Award Date	Description of Improvement / Location	Estimate *	Project Cost at Award *	Cost through SFY 2015
Lincoln	EE	2L1400E	12/2013	Pavement treatment from Rte. Y to Rte. 47 near Winfield.	\$158	\$114	\$122
Lincoln	Н	2L1500M	4/2015	High friction surface treatment on curve 0.2 mile north of Rte. BB near Troy.	\$129	\$68	\$3
Lincoln	J	2L1400F	12/2013	Pavement treatment from Rte. 47 in Lincoln County to I-70 north outer road near Wright City in Warren County.	\$344	\$227	\$231
Lincoln	J	2P2221B	5/2015	Replace bridge deck over Coon Creek 0.5 mile north of Rte. U south junction near Troy.	\$359	\$426	\$44
Lincoln	КК	2L1400D	12/2013	Pavement treatment from Rte. 61 east outer road to Rte. W near Troy.	\$170	\$136	\$149
Lincoln	KK	3L1500C	11/2014	Thin lift overlay from Rte. 61 to Rte. 61 east outer road near Troy.	\$372	\$322	\$274
Lincoln	Old Cap Au Gris Rd.	2\$3008	6/2014	Construct pedestrian bridge over Rte. 61 at Old Cap Au Gris Road in Troy.	\$402	\$867	\$949
Lincoln	U	2\$3001	4/2015	Pavement and shoulder improvements from Rte. J to 0.7 mile west of Rte. 61 near Moscow Mills. Includes pavement improvements on Rte. 61 west outer road.	\$2,105	\$2,385	\$471
L	1						

 $<sup>{\</sup>bf *Includes\ preliminary\ engineering,\ right\ of\ way,\ utilities,\ construction,\ and\ construction\ engineering.}$ 

10/23/2015 **MoDOT** Page 14 of 99

(Dollars are in Thousands)

					(DOIIC	ousanus)	
County	Route	Job No.	Award Date	Description of Improvement / Location	Estimate *	Project Cost at Award *	Cost through SFY 2015
Lincoln	UU	2L1500I	10/2014	Pavement treatment from Rte. Z to Rte. E in Silex.	\$99	\$128	\$107
Lincoln	W	3L1500E	11/2014	Thin lift overlay from Rte. KK to Rte. 47 near Troy.	\$266	\$294	\$246
Macon	63	2P2218	2/2015	Pavement improvements on southbound lanes from south of Rte. M south junction near Atlanta to Rte. DD near Macon.	\$1,230	\$1,127	\$32
Macon	63	2P2219	4/2014	Intersection improvements at Rte. M at Atlanta.	\$567	\$828	\$764
Macon	ww	2S2181	4/2014	Replace bridge deck over Brush Creek 1.4 miles west of Rte. 129 near Marceline.	\$245	\$369	\$345
Marion	168	3\$2216	3/2015	Replace bridge over Clear Creek 1.7 miles north of Rte. 61 near Hannibal.	\$950	\$795	\$682
Marion	61	2L1500D	10/2014	Pavement treatment from 0.1 mile north of Rte. BB to 0.1 mile north of Rtes. 24 and 61 in Palmyra.	\$63	\$86	\$3
Marion	79	2S3006B	4/2015	Pavement improvements from 0.3 mile south of I-72 interchange to 0.1 mile north of Rte. T in Hannibal.	\$1,429	\$1,852	\$315

 $<sup>{\</sup>bf *Includes\ preliminary\ engineering,\ right\ of\ way,\ utilities,\ construction,\ and\ construction\ engineering.}$ 

10/23/2015 **MoDOT** Page 15 of 99

(Dollars are in Thousands)

A C	Job No. 2S3017 2L1500E	12/2013	Description of Improvement / Location  Replace bridge deck over Grassy Creek 1.7 miles south of Rte. 6 near Taylor.	Estimate *	Project Cost at Award * \$394	Cost through SFY 2015 \$512
		12/2013	Replace bridge deck over Grassy Creek 1.7 miles south of Rte. 6 near Taylor.	\$270	\$394	\$512
С	2L1500E					
		10/2014	Pavement treatment from Rte. Z west junction to Rte. 168 near Palmyra.	\$216	\$216	\$25
MM	2L1500F	10/2014	Pavement treatment from Rte. 36 overpass to Rte. 61 in Hannibal.	\$120	\$163	\$120
15	3L1400J	11/2013	Pavement treatment from Rte. 154 north junction in Monroe County to 1.1 miles north of Rte. 22 near Mexico in Audrain County.	\$715	\$536	\$525
W	2L1400B	12/2013	Pavement treatment from Rte. 24 in Monroe City in Monroe County to Rte. J in Ralls County.	\$109	\$95	\$104
Z	3S2163	3/2014	Replace bridge decks over Long Branch 2.8 miles south of Rte. D in Monroe County and over Young Creek 2 miles north of Rte. ZZ in Audrain County near Mexico.	\$868	\$831	\$807
161	3P2233E	4/2014	Replace bridge deck over Coon Creek 0.1 mile west of Rte. BB in Middletown.	\$255	\$375	\$387
19	2L1500J	10/2014	Pavement treatment from 0.2 mile north of Rte. B near Montgomery City to 1.7 miles south of I-70.	\$195	\$355	\$4
	15 W	15 3L1400J  W 2L1400B  Z 3S2163  161 3P2233E	15 3L1400J 11/2013  W 2L1400B 12/2013  Z 3S2163 3/2014  161 3P2233E 4/2014	15 3L1400J 11/2013 Pavement treatment from Rte. 154 north junction in Monroe County to 1.1 miles north of Rte. 22 near Mexico in Audrain County.  W 2L1400B 12/2013 Pavement treatment from Rte. 24 in Monroe City in Monroe County to Rte. J in Ralls County.  Z 3S2163 3/2014 Replace bridge decks over Long Branch 2.8 miles south of Rte. D in Monroe County and over Young Creek 2 miles north of Rte. ZZ in Audrain County near Mexico.  161 3P2233E 4/2014 Replace bridge deck over Coon Creek 0.1 mile west of Rte. BB in Middletown.	15 3L1400J 11/2013 Pavement treatment from Rte. 154 north junction in Monroe County to 1.1 miles north of Rte. 22 near Mexico in Audrain County.  W 2L1400B 12/2013 Pavement treatment from Rte. 24 in Monroe City in Monroe County to Rte. J in Ralls County.  Z 3S2163 3/2014 Replace bridge decks over Long Branch 2.8 miles south of Rte. D in Monroe County and over Young Creek 2 miles north of Rte. ZZ in Audrain County near Mexico.  161 3P2233E 4/2014 Replace bridge deck over Coon Creek 0.1 mile west of Rte. BB in Middletown. \$255	15 3L1400J 11/2013 Pavement treatment from Rte. 154 north junction in Monroe County to 1.1 miles north of Rte. 22 near Mexico in Audrain County.  W 2L1400B 12/2013 Pavement treatment from Rte. 24 in Monroe City in Monroe County to Rte. J in Ralls County.  Z 3S2163 3/2014 Replace bridge decks over Long Branch 2.8 miles south of Rte. D in Monroe County and over Young Creek 2 miles north of Rte. ZZ in Audrain County near Mexico.  S868 \$831  161 3P2233E 4/2014 Replace bridge deck over Coon Creek 0.1 mile west of Rte. BB in Middletown. \$255 \$375

 $<sup>{\</sup>bf *Includes\ preliminary\ engineering,\ right\ of\ way,\ utilities,\ construction,\ and\ construction\ engineering.}$ 

10/23/2015 **MoDOT** Page 16 of 99

(Dollars are in Thousands)

				(Bollars are III Thousands)			
Route	Job No.	Award Date	Description of Improvement / Location	Estimate *	Project Cost at Award *	Cost through SFY 2015	
19	3P2198	4/2015	Bridge and pavement improvements from 0.8 mile north of Rte. WW to 0.3 mile south of Rte. WW near New Florence.	\$7,208	\$7,174	\$1,319	
70	0l3001H	4/2015	Job Order Contracting for pavement repair from the Callaway County line to the St. Charles County line.	\$540	\$553	\$147	
70	2l2166J	4/2014	Job Order Contracting for pavement repair from the Callaway County line to the St. Charles County line.	\$540	\$550	\$695	
70	2l3034	6/2013	Job Order Contracting for guard cable repair on I-70 in Montgomery and Warren counties, Rte. 47 in Warren County, Rte. T in Ralls County and Rte. 36 in Macon County.	\$270	\$275	\$338	
70	2l3039	6/2015	Job Order Contracting for guard cable repair on I-70 in Montgomery and Warren Counties, Rte. T in Ralls County and Rte. 36 in Macon County.	\$271	\$284	\$9	
70	213064	11/2013	Grading and paving to add truck-only parking at westbound rest area near Mineola.	\$1,260	\$1,107	\$1,156	
70	2\$3063	2/2014	Pavement and intersection improvements from 0.8 mile east of Rte. Y in Montgomery County to 0.4 mile west of Rte. B in Warren County near Jonesburg.	\$1,148	\$948	\$1,090	
70	3l2176	12/2013	Pavement improvements on eastbound lanes from 1.9 miles west of Rtes. E and Y interchange in Montgomery County to 0.5 mile west of Rte. 47 in Warren County near Warrenton.	\$1,421	\$1,210	\$1,233	
	70 70 70 70	19 3P2198  70 0I3001H  70 2I2166J  70 2I3034  70 2I3064  70 2S3063	19 3P2198 4/2015  70 0I3001H 4/2015  70 2I2166J 4/2014  70 2I3034 6/2013  70 2I3039 6/2015  70 2I3064 11/2013	19 3P2198 4/2015 Bridge and pavement improvements from 0.8 mile north of Rte. WW to 0.3 mile south of Rte. WW near New Florence.  70 0I3001H 4/2015 Job Order Contracting for pavement repair from the Callaway County line to the St. Charles County line.  70 2I2166J 4/2014 Job Order Contracting for pavement repair from the Callaway County line to the St. Charles County line.  70 2I3034 6/2013 Job Order Contracting for guard cable repair on I-70 in Montgomery and Warren counties, Rte. 47 in Warren County, Rte. T in Ralls County and Rte. 36 in Macon County.  70 2I3039 6/2015 Job Order Contracting for guard cable repair on I-70 in Montgomery and Warren County, Rte. T in Ralls County and Rte. 36 in Macon County.  70 2I3064 11/2013 Grading and paving to add truck-only parking at westbound rest area near Mineola.  70 2S3063 2/2014 Pavement and intersection improvements from 0.8 mile east of Rte. Y in Montgomery County to 0.4 mile west of Rte. B in Warren County near Jonesburg.  70 3I2176 12/2013 Pavement improvements on eastbound lanes from 1.9 miles west of Rtes. E and Y interchange in Montgomery County to 0.5 mile west of Rte. 47 in Warren County near	19 3P2198 4/2015 Bridge and pavement improvements from 0.8 mile north of Rte. WW to 0.3 mile south of Rte. WW near New Florence.  70 0I3001H 4/2015 Job Order Contracting for pavement repair from the Callaway County line to the St. \$540 Charles County line.  70 2I2166J 4/2014 Job Order Contracting for pavement repair from the Callaway County line to the St. \$540 Charles County line.  70 2I3034 6/2013 Job Order Contracting for guard cable repair on I-70 in Montgomery and Warren counties, Rte. 47 in Warren County, Rte. T in Ralls County and Rte. 36 in Macon County.  70 2I3039 6/2015 Job Order Contracting for guard cable repair on I-70 in Montgomery and Warren Counties, Rte. T in Ralls County and Rte. 36 in Macon County.  70 2I3064 11/2013 Grading and paving to add truck-only parking at westbound rest area near Mineola. \$1,260  70 2S3063 2/2014 Pavement and intersection improvements from 0.8 mile east of Rte. Y in Montgomery County to 0.4 mile west of Rte. B in Warren County near Jonesburg. \$1,148	Bridge and pavement improvements from 0.8 mile north of Rte. WW to 0.3 mile south of Rte. WW near New Florence.    19   3P2198   4/2015   Bridge and pavement improvements from 0.8 mile north of Rte. WW to 0.3 mile south of Rte. WW near New Florence.    70   0 3001H   4/2015   Job Order Contracting for pavement repair from the Callaway County line to the St.   \$540   \$553     70   2 2166J   4/2014   Job Order Contracting for pavement repair from the Callaway County line to the St.   \$540   \$550     70   2 3034   6/2013   Job Order Contracting for guard cable repair on I-70 in Montgomery and Warren counties, Rte. 47 in Warren County, Rte. T in Ralls County and Rte. 36 in Macon County.   70   2 3039   6/2015   Job Order Contracting for guard cable repair on I-70 in Montgomery and Warren Counties, Rte. T in Ralls County and Rte. 36 in Macon County.   70   2 3064   11/2013   Grading and paving to add truck-only parking at westbound rest area near Mineola.   \$1,260   \$1,107     70   2 3063   2/2014   Pavement and intersection improvements from 0.8 mile east of Rte. Y in Montgomery   \$1,148   \$948     70   3 2176   12/2013   Pavement improvements on eastbound lanes from 1.9 miles west of Rtes. E and Y interchange in Montgomery County to 0.5 mile west of Rte. 47 in Warren County near	

 $<sup>{\</sup>bf *Includes\ preliminary\ engineering,\ right\ of\ way,\ utilities,\ construction,\ and\ construction\ engineering.}$ 

10/23/2015 **MoDOT** Page 17 of 99

(Dollars are in Thousands)

Route	Job No.	Award Date	Description of Improvement / Location	Estimate *	Project Cost at Award *	Cost through SFY 2015
70	3l2188	3/2015	Pavement improvements on westbound lanes from 1.1 miles east of Rte. F to the Callaway County line near New Florence.	\$4,236	\$2,494	\$67
F	2L1400I	12/2013	Thin lift overlay from Rte. V to I-70 south outer road at High Hill.	\$459	\$554	\$533
54	2P3065	12/2013	Job Order Contracting for bridge repair on the Champ Clark Bridge over the Mississippi River at Louisiana.	\$223	\$220	\$113
61	3L1500B	2/2015	Thin lift overlay and shoulder improvements from 0.3 mile south of Rte. UU to roundabout in Bowling Green.	\$627	\$837	\$6
D	2L1500G	10/2014	Pavement treatment from Rte. 79 near Louisiana to Rte. 61 at Eolia.	\$334	\$305	\$238
154	3P2233B	12/2013	Replace bridge deck over Spencer Creek 0.8 mile east of Rte. P near Vandalia.	\$124	\$198	\$235
61	3P0778B	12/2013	Pavement improvements on various sections of Rte. 61 in Ralls and Pike Counties and Rte. 54 in Audrain County (7 disconnected sections).	\$1,794	\$1,067	\$1,304
61	3P2234	6/2015	Bridge improvements on northbound lanes over Salt River 0.1 mile south of Rte. O near New London.	\$1,768	\$2,816	\$149
	70  F  54  61  154	70 3I2188  F 2L1400I  54 2P3065  61 3L1500B  D 2L1500G  154 3P2233B  61 3P0778B	70 3I2188 3/2015  F 2L1400I 12/2013  54 2P3065 12/2013  61 3L1500B 2/2015  D 2L1500G 10/2014  154 3P2233B 12/2013	70 3I2188 3/2015 Pavement improvements on westbound lanes from 1.1 miles east of Rte. F to the Callaway County line near New Florence.  F 2L1400I 12/2013 Thin lift overlay from Rte. V to I-70 south outer road at High Hill.  54 2P3065 12/2013 Job Order Contracting for bridge repair on the Champ Clark Bridge over the Mississippi River at Louisiana.  61 3L1500B 2/2015 Thin lift overlay and shoulder improvements from 0.3 mile south of Rte. UU to roundabout in Bowling Green.  D 2L1500G 10/2014 Pavement treatment from Rte. 79 near Louisiana to Rte. 61 at Eolia.  61 3P223B 12/2013 Replace bridge deck over Spencer Creek 0.8 mile east of Rte. P near Vandalia.  61 3P0778B 12/2013 Pavement improvements on various sections of Rte. 61 in Ralls and Pike Counties and Rte. 54 in Audrain County (7 disconnected sections).	70 3I2188 3/2015 Pavement improvements on westbound lanes from 1.1 miles east of Rte. F to the Callaway County line near New Florence.  F 2L1400I 12/2013 Thin lift overlay from Rte. V to I-70 south outer road at High Hill. \$459  54 2P3065 12/2013 Job Order Contracting for bridge repair on the Champ Clark Bridge over the Mississippi River at Louisiana.  61 3L1500B 2/2015 Thin lift overlay and shoulder improvements from 0.3 mile south of Rte. UU to roundabout in Bowling Green.  D 2L1500G 10/2014 Pavement treatment from Rte. 79 near Louisiana to Rte. 61 at Eolia. \$334  154 3P2233B 12/2013 Replace bridge deck over Spencer Creek 0.8 mile east of Rte. P near Vandalia. \$124  61 3P0778B 12/2013 Pavement improvements on various sections of Rte. 61 in Ralls and Pike Counties and Rte. 54 in Audrain County (7 disconnected sections).	To 3l2188 3/2015 Pavement improvements on westbound lanes from 1.1 miles east of Rte. F to the Callaway County line near New Florence.  F 2L1400I 12/2013 Thin lift overlay from Rte. V to I-70 south outer road at High Hill. \$459 \$554  54 2P3065 12/2013 Job Order Contracting for bridge repair on the Champ Clark Bridge over the Mississippi River at Louisiana.  61 3L1500B 2/2015 Thin lift overlay and shoulder improvements from 0.3 mile south of Rte. UU to \$627 \$837  D 2L1500G 10/2014 Pavement treatment from Rte. 79 near Louisiana to Rte. 61 at Eolia. \$334 \$305  154 3P2233B 12/2013 Replace bridge deck over Spencer Creek 0.8 mile east of Rte. P near Vandalia. \$1,794 \$1,067  61 3P0778B 12/2013 Pavement improvements on various sections of Rte. 61 in Ralls and Pike Counties and Rte. 54 in Audrain County (7 disconnected sections).  61 3P2234 6/2015 Bridge improvements on northbound lanes over Salt River 0.1 mile south of Rte. O \$1,768 \$2,816

 $<sup>{\</sup>bf *Includes\ preliminary\ engineering,\ right\ of\ way,\ utilities,\ construction,\ and\ construction\ engineering.}$ 

10/23/2015 **MoDOT** Page 18 of 99

(Dollars are in Thousands)

						ars are ili ilio	•
County	Route	Job No.	Award Date	Description of Improvement / Location	Estimate *	Project Cost at Award *	Cost through SFY 2015
Ralls	A	3P2233C	12/2013	Replace bridge deck over Turkey Creek 2.6 miles west of Rte. 61 near New London.	\$209	\$249	\$289
Ralls	A	3P2233D	12/2013	Replace bridge deck over Ely Creek 4.1 miles east of Rte. J near Center.	\$166	\$214	\$254
Ralls	В	3P2233G	4/2014	Replace bridge over Lick Creek 2.9 miles south of Rte. 154 near Perry.	\$475	\$729	\$818
Ralls	В	3P2233H	4/2014	Replace bridge over Hurley Branch 2.5 miles south of Rte. 154 near Perry.	\$355	\$511	\$526
Ralls	EE	2L1400C	12/2013	Pavement treatment from Rte. J to Rte. 19 near Perry.	\$125	\$104	\$106
Ralls	J	3L1400K	12/2013	Pavement treatment from Rte. 36 to Rte. 154 near Perry (two disconnected sections).	\$493	\$456	\$451
Randolph	63	2P2201	4/2014	Construct median opening at County Road 1635 0.5 mile north of Cairo.	\$280	\$345	\$286
Randolph	63	2P2226B	6/2014	Intersection improvements at Rte. B and Rte. P at Clark.	\$837	\$907	\$835

 $<sup>{\</sup>bf *Includes\ preliminary\ engineering,\ right\ of\ way,\ utilities,\ construction,\ and\ construction\ engineering.}$ 

10/23/2015 **MoDOT** Page 19 of 99

(Dollars are in Thousands)

					(DOIN	ars are in Tho	usurius)
County	Route	Job No.	Award Date	Description of Improvement / Location	Estimate *	Project Cost at Award *	Cost through SFY 2015
Randolph	63	2P2226C	4/2014	Intersection improvements at Rte. K and Rte. Z at Cairo.	\$177	\$289	\$262
Scotland	136	2L1700B	3/2015	Pavement and shoulder improvements from the Schuyler County line to 0.5 mile west of BNSF railroad near Medill.	\$2,703	\$3,083	\$39
Scotland	A	3S0506	5/2015	Replace bridge over Bear Creek 1.6 miles north of Rte. U near South Gorin.	\$365	\$496	\$161
Scotland	A	3S0507	5/2015	Replace bridge over Allen Branch 0.7 mile south of Rte. 136 near Arbela.	\$471	\$677	\$171
Shelby	151	3L1400I	11/2013	Pavement treatment from 0.3 mile north of Rte. 36 in Shelby County to Rte. M east junction near Madison in Monroe County (two disconnected sections).	\$572	\$562	\$557
Shelby	M	2S3066	4/2014	Bridge maintenance on Rte. M in Shelby Co.; Rtes. E and H in Lincoln Co; Rte. K in Montgomery Co.; and Rte. C in Lewis Co.	\$144	\$174	\$175
Various	Various	2P3033	6/2013	Job Order Contracting for guardrail repair at various locations in the Northeast District.	\$146	\$148	\$417
Various	Various	2P3038	6/2015	Job Order Contracting for guardrail repair at various locations in the Northeast District.	\$147	\$153	\$5

 $<sup>{\</sup>bf *Includes\ preliminary\ engineering,\ right\ of\ way,\ utilities,\ construction,\ and\ construction\ engineering.}$ 

10/23/2015 **MoDOT** Page 20 of 99

(Dollars are in Thousands)

				(2011)	ais aie iii iiio	<del>uounuo,</del>
ounty Route	Job No.	lob No. Award D	te Description of Improvement / Location	Estimate *	Project Cost at Award *	Cost through SFY 2015
us Variou	s 3P2228E	P2228D 4/201	Job Order Contracting for pavement repair on various routes in the Northeast District.	\$327	\$330	\$594
us Variou	s 9P2264L	P2264L 2/201	Signing and striping improvements at various intersections in the Northeast District.	\$150	\$180	\$195
en 47	3P2156	P2156 3/201	Safety improvements from 1.4 miles south of Rte. CC to 0.7 mile north of Rte. N near Warrenton.	\$3,483	\$3,525	\$3,804
en 47	3P2167	P2167 3/201	Replace bridge over Lake Creek 0.1 mile south of Rte. 94 South junction near Dutzow.	\$1,389	\$1,970	\$2,188
en 70	2\$30060	S3006C 7/201	Pavement and median barrier wall improvements on the westbound lanes from the St. Charles County line to 1 mile east of Rte. F near High Hill in Montgomery County.	\$3,380	\$3,119	\$3,037
en 70	2S3006E	S3006E 4/201	Ultra-thin bonded asphalt wearing surface on eastbound lanes from 0.5 mile west of Rte. 47 to the St. Charles County line.	\$1,166	\$953	\$591
en 70	3L1500F	L1500F 11/20 <sup>2</sup>	Thin lift overlay from Rte. A to Rte. 47 at Warrenton.	\$622	\$532	\$449
en B	2L1500K	L1500K 10/20 <sup>-</sup>	Pavement treatment from I-70 near Pendleton to Rte. 94.	\$263	\$267	\$3
en B	2		L1500K 10/2014	L1500K 10/2014 Pavement treatment from I-70 near Pendleton to Rte. 94.	L1500K 10/2014 Pavement treatment from I-70 near Pendleton to Rte. 94. \$263	L1500K 10/2014 Pavement treatment from I-70 near Pendleton to Rte. 94. \$263 \$267

 $<sup>{\</sup>bf *Includes\ preliminary\ engineering,\ right\ of\ way,\ utilities,\ construction,\ and\ construction\ engineering.}$ 

10/23/2015 **MoDOT** Page 21 of 99

(Dollars are in Thousands)

						usanusj	
County	Route	Job No.	Award Date	Description of Improvement / Location	Estimate *	Project Cost at Award *	Cost through SFY 2015
Warren	Н	3L1500G	11/2014	Thin lift overlay from I-70 south outer road to Rte. M near Wright City.	\$149	\$170	\$145
Warren	J	3S0517	5/2015	Replace bridge over Indian Camp Creek 2.4 miles north of I-70 near Wright City.	\$915	\$1,056	\$190
Warren	TT	2L1400G	12/2013	Pavement treatment from Rte. 94 near Dutzow in Warren County to Rte. T in St. Charles County.	\$109	\$81	\$90
Warren	U	2L1400H	12/2013	Thin lift overlay from Rte. MM in Warrenton to Rte. 94.	\$634	\$705	\$677
Warren	Y	2P2221C	5/2015	Replace bridge deck over Bear Creek 3.4 miles east of Rte. 19 near Big Spring.	\$376	\$461	\$37
Cass	211TH ST	4P2247B	5/2015	Roadway improvements from the east outer road to School Road in Peculiar.	\$1,760	\$1,401	\$465
Cass	49	4P1475	6/2014	Signal improvements, replace bridge, and capacity improvements at the Rte. 291 interchange. Project involves bridge A1621.	\$15,537	\$16,876	\$10,276
Cass	49	4P2247	5/2015	New interchange at 211th Street from Peculiar Drive to east outer road in Peculiar.	\$11,783	\$10,908	\$2,130

 $<sup>{\</sup>bf *Includes\ preliminary\ engineering,\ right\ of\ way,\ utilities,\ construction,\ and\ construction\ engineering.}$ 

10/23/2015 **MoDOT** Page 22 of 99

(Dollars are in Thousands)

(Dollars are III Thousands)							asarras <sub>j</sub>
County	Route	Job No.	Award Date	Description of Improvement / Location	Estimate *	Project Cost at Award *	Cost through SFY 2015
Cass	49	4S2365	11/2013	Pavement improvements from 163rd Street to Rte. 291 in Harrisonville.	\$8,964	\$7,475	\$6,489
Cass	D	4\$3049	10/2013	Addition of shoulders from Rte. 58 to Rte. Y.	\$649	\$814	\$833
Cass	Y	4S2180	3/2015	Pavement and shoulder improvements from Rte. 58 to Rte. YY near Belton.	\$2,381	\$3,746	\$615
Clay	1	4P2364B	11/2013	Pavement and sidewalk improvements from 64th Street to I-35 in Kansas City.	\$1,436	\$1,613	\$2,050
Clay	10	4P3007	2/2015	Bridge improvements over East Fork Fishing River and Marrietta Street in Excelsior Springs.	\$6,250	\$6,714	\$1,989
Clay	152	4P3095B	12/2014	Intersection improvements just west of Flintlock Road and from just east of Wal-Mart entrance to I-35 in Liberty.	\$203	\$254	\$99
Clay	152	4P3096H	6/2014	Intersection improvements at North Oak Parkway in Kansas City.	\$650	\$813	\$950
Clay	169	9P2264M	2/2014	Signing and striping improvements at intersections of Rte. 169/188th St., Rtes. 210/JJ, Clay Co., Rtes. 92/45 Spur, Platte Co., Rte. 7/String Town Rd., Jackson Co., Rte. 58/291, Rte. 291/215th St., Rte. 2/Blinker Light Rd., Cass Co.	\$85	\$154	\$160
	-1	1			I.	1	1

 $<sup>{\</sup>bf *Includes\ preliminary\ engineering,\ right\ of\ way,\ utilities,\ construction,\ and\ construction\ engineering.}$ 

10/23/2015 **MoDOT** Page 23 of 99

(Dollars are in Thousands)

					ars are iii iiio	
Route	Job No.	Award Date	Description of Improvement / Location	Estimate *	Project Cost at Award *	Cost through SFY 2015
210	4P3095C	12/2014	Intersection improvements from northbound I-29 on ramp to west of I-29 bridges in North Kansas City.	\$44	\$76	\$69
210	4S3066	3/2014	Bridge improvements over the Union Pacific, BNSF and abandoned railroad lines.	\$2,390	\$3,771	\$3,993
210	4U1114	3/2014	Corridor improvements from west of Eldon Road to east of Rte. 291.	\$13,051	\$14,150	\$13,628
33	4P3047	4/2014	Addition of shoulders, pavement and pedestrian improvements from Rte. PP to Rte. 69 in Kearney.	\$1,878	\$2,552	\$2,926
35	411773	12/2012	Interchange improvements at Rte. 291.	\$12,665	\$12,350	\$12,406
35	412354	4/2014	Pavement and acceleration lane improvements from just south of Vivion Road to north of Rte. 210 in Kansas City.	\$4,121	\$3,251	\$3,730
35	413005	12/2014	Interchange and ramp improvements at the Pleasant Valley Road/South Liberty Parkway/US 69 interchange in Pleasant Valley.	\$29,755	\$32,255	\$7,754
35	413023	2/2015	Bridge improvements, including auxillary lane improvements, widening of existing bridges and pavement replacement from Vivion Road to the Pleasent Valley Road interchange.	\$15,931	\$17,662	\$1,887
	210 210 210 33 35 35	210 4P3095C  210 4S3066  210 4U1114  33 4P3047  35 4I1773  35 4I2354  35 4I3005	210 4P3095C 12/2014  210 4S3066 3/2014  210 4U1114 3/2014  33 4P3047 4/2014  35 4I1773 12/2012  35 4I2354 4/2014	210 4P3095C 12/2014 Intersection improvements from northbound I-29 on ramp to west of I-29 bridges in North Kansas City.  210 4S3066 3/2014 Bridge improvements over the Union Pacific, BNSF and abandoned railroad lines.  210 4U1114 3/2014 Corridor improvements from west of Eldon Road to east of Rte. 291.  33 4P3047 4/2014 Addition of shoulders, pavement and pedestrian improvements from Rte. PP to Rte. 69 in Kearney.  35 4I1773 12/2012 Interchange improvements at Rte. 291.  36 4I2354 4/2014 Pavement and acceleration lane improvements from just south of Vivion Road to north of Rte. 210 in Kansas City.  37 4I3005 12/2014 Interchange and ramp improvements at the Pleasant Valley Road/South Liberty Parkway/US 69 interchange in Pleasant Valley.  38 4I3023 2/2015 Bridge improvements, including auxillary lane improvements, widening of existing bridges and pavement replacement from Vivion Road to the Pleasant Valley Road	210 4P3095C 12/2014 Intersection improvements from northbound I-29 on ramp to west of I-29 bridges in North Kansas City.  210 4S3066 3/2014 Bridge improvements over the Union Pacific, BNSF and abandoned railroad lines. \$2,390  210 4U1114 3/2014 Corridor improvements from west of Eldon Road to east of Rte. 291. \$13,051  33 4P3047 4/2014 Addition of shoulders, pavement and pedestrian improvements from Rte. PP to Rte. \$1,878 69 in Kearney. \$12,665  35 4I1773 12/2012 Interchange improvements at Rte. 291. \$12,665  36 4I3005 12/2014 Pavement and acceleration lane improvements from just south of Vivion Road to north of Rte. 210 in Kansas City. \$4,121 fretchange and ramp improvements at the Pleasant Valley Road/South Liberty Parkway/US 69 interchange in Pleasant Valley. \$29,755 bridges and pavement replacement from Vivion Road to the Pleasent Valley Road	210

 $<sup>{\</sup>bf *Includes\ preliminary\ engineering,\ right\ of\ way,\ utilities,\ construction,\ and\ construction\ engineering.}$ 

10/23/2015 **MoDOT** Page 24 of 99

(Dollars are in Thousands)

					(Bone	ars are ili ilio	
County	Route	Job No.	Award Date	Description of Improvement / Location	Estimate *	Project Cost at Award *	Cost through SFY 2015
Clay	435	412381	3/2013	Bridge improvements at various locations within the I-35/Rte. 69 interchange.	\$4,434	\$4,159	\$4,058
Clay	435	413007	12/2014	Pavement improvements from 108th Street to I-35 within Kansas City.	\$6,591	\$5,537	\$2,354
Clay	435	413029	12/2014	Pavement improvements from 108th Street to NW Cookingham Drive in Kansas City.	\$7,100	\$4,787	\$958
Clay	69	412384	3/2013	Bridge improvements at Rte. 69 just south of I-35.	\$1,025	\$730	\$1,067
Clay	69	4P2364	11/2013	Pavement improvements from Rte. 92 to Rte. 10.	\$1,751	\$1,697	\$1,725
Clay	69	4P3005	4/2015	Bridge improvements over the Fishing River.	\$2,702	\$2,884	\$294
Clay	9	4P2364C	11/2013	Pavement and sidewalk improvements from 32nd Street to 10th Street in North Kansas City.	\$978	\$1,993	\$2,604
Clay	92	4P1748	3/2013	Congestion relief from Nations Road to east of I-35.	\$7,105	\$7,481	\$8,756

 $<sup>{\</sup>bf *Includes\ preliminary\ engineering,\ right\ of\ way,\ utilities,\ construction,\ and\ construction\ engineering.}$ 

10/23/2015 **MoDOT** Page 25 of 99

(Dollars are in Thousands)

					(DOM	ars are ili ilio	usurius,
County	Route	Job No.	Award Date	Description of Improvement / Location	Estimate *	Project Cost at Award *	Cost through SFY 2015
Clay	A	4\$3048	9/2014	Shoulder addition and pavement improvements from Rte. 92 to end of state maintenance.	\$1,262	\$1,573	\$2
Jackson	150	4P2251	9/2010	Construction of a new interchange at Botts Road in the city of Kansas City.	\$24,799	\$15,002	\$17,225
Jackson	150	4S2194	2/2014	Shoulder addition, pavement and guard rail improvements from Rte. 291 in Greenwood to Rte. E.	\$1,480	\$1,410	\$1,501
Jackson	24	4P2191C	2/2014	Bridge improvements over Cambridge Avenue, Burlington Northern and Union Pacific railroads in Kansas City.	\$1,792	\$1,638	\$1,667
Jackson	24	4P3096G	2/2014	Bridge improvements over the Big Blue River.	\$2,313	\$3,960	\$3,724
Jackson	291	4P3054	4/2014	Sidewalk improvements at various locations between Mulberry and Bayberry Streets in Lee's Summit.	\$345	\$598	\$785
Jackson	35	4 2012	4/2013	Bridge improvements over 23rd Street Trafficway.	\$16,106	\$23,185	\$23,304
Jackson	35	412277	4/2013	Bridge improvements at Southwest Boulevard, BNSF Railroad, Jarboe and 27th Street in Kansas City.	\$7,939	\$10,353	\$10,580

 $<sup>{\</sup>bf *Includes\ preliminary\ engineering,\ right\ of\ way,\ utilities,\ construction,\ and\ construction\ engineering.}$ 

10/23/2015 **MoDOT** Page 26 of 99

(Dollars are in Thousands)

					(Done	ars are in Tho	usunus
County	Route	Job No.	Award Date	Description of Improvement / Location	Estimate *	Project Cost at Award *	Cost through SFY 2015
Jackson	35	412371	3/2013	Rehabilitate bridge over Charlotte Street in Kansas City.	\$1,804	\$1,811	\$1,625
Jackson	35	4 3014	3/2013	Bridge asphalt overlays on various routes in downtown Kansas City.	\$1,114	\$1,165	\$1,473
Jackson	350	4P2364D	12/2013	Pavement improvements from I-435 in Raytown to west of Colbern Road in Lee's Summit.	\$3,415	\$3,194	\$3,131
Jackson	40	4P2387	10/2014	Intersection improvements at Lee's Summit Road.	\$1,766	\$2,566	\$1,907
Jackson	40	4S1965	1/2010	Pavement and shoulder treatments from 31st Street to Harvard Avenue in the City of Kansas City.	\$1,409	\$2,203	\$1,712
Jackson	40	4S2029	6/2012	Cost Share project with City of Grain Valley for intersection and roadway improvements to Rte. 40 and Rtes. AA/BB in the City of Grain Valley.	\$18,190	\$13,524	\$13,435
Jackson	435	4l1597B	1/2010	Utility relocation at Rte. 40/I-435.	\$766	\$1,074	\$1,151
Jackson	435	412383	6/2015	Bridge rehabilitation at Stadium Drive in Kansas City.	\$2,917	\$2,661	\$167

 $<sup>{\</sup>bf *Includes\ preliminary\ engineering,\ right\ of\ way,\ utilities,\ construction,\ and\ construction\ engineering.}$ 

10/23/2015 **MoDOT** Page 27 of 99

(Dollars are in Thousands)

Route	Job No.	Award Date	Description of Improvement / Location	Estimate *	Project Cost at Award *	Cost through SFY 2015
435	4 3001	6/2013	Construction of a separated trail crossing at Bannister Road in the city of Kansas City.	\$1,372	\$1,136	\$1,272
50	4P2233	4/2015	New interchange, including auxiliary lanes and outer road improvements at Blackwell Parkway in Lee's Summit.	\$19,563	\$18,452	\$4,155
50	4P2364E	11/2013	Pavement improvements from 3rd Street to Rte. RA in Lee's Summit.	\$2,067	\$1,758	\$1,921
670	412023	4/2014	Bridge improvements at Charlotte Street bridge in downtown Kansas City.	\$3,632	\$2,482	\$3,038
70	411404	11/2012	Pavement improvements (eastbound and westbound lanes) from Rte. 7 to the Lafayette County line.	\$7,790	\$7,856	\$7,356
70	411597	1/2010	Construct new half diamond interchange at Route 40/I-435, replace Blue Ridge Cut-off bridge over I-70, add lanes to I-70 and modify some ramps.	\$39,706	\$52,672	\$54,356
70	411916	7/2013	Bridge and pavement improvements on I-70 between I-435 and 31st Street and bridge improvements on Rte. 40 over the Blue River and the Manchester Trafficway in Kansas City.	\$67,860	\$70,561	\$55,461
70	412228	6/2012	North outer road relocation from Jefferson Court to west of Sunny Lane Drive in Grain Valley.	\$3,719	\$4,622	\$4,885
	435 50 50 670 70	435 4I3001  50 4P2233  50 4P2364E  670 4I2023  70 4I1404  70 4I1597  70 4I1916	435 4I3001 6/2013  50 4P2233 4/2015  50 4P2364E 11/2013  670 4I2023 4/2014  70 4I1404 11/2012  70 4I1597 1/2010  70 4I1916 7/2013	435 4I3001 6/2013 Construction of a separated trail crossing at Bannister Road in the city of Kansas City.  50 4P2233 4/2015 New interchange, including auxiliary lanes and outer road improvements at Blackwell Parkway in Lee's Summit.  50 4P2364E 11/2013 Pavement improvements from 3rd Street to Rte. RA in Lee's Summit.  670 4I2023 4/2014 Bridge improvements at Charlotte Street bridge in downtown Kansas City.  70 4I1404 11/2012 Pavement improvements (eastbound and westbound lanes) from Rte. 7 to the Lafayette County line.  70 4I1597 1/2010 Construct new half diamond interchange at Route 40/I-435, replace Blue Ridge Cut-off bridge over I-70, add lanes to I-70 and modify some ramps.  70 4I1916 7/2013 Bridge and pavement improvements on I-70 between I-435 and 31st Street and bridge improvements on Rte. 40 over the Blue River and the Manchester Trafficway In Kansas City.  70 4I2228 6/2012 North outer road relocation from Jefferson Court to west of Sunny Lane Drive in Grain	435 43001 6/2013 Construction of a separated trail crossing at Bannister Road in the city of Kansas City. \$1,372  50 4P2233 4/2015 New interchange, including auxiliary lanes and outer road improvements at Blackwell Parkway in Lee's Summit. \$19,563  50 4P2364E 11/2013 Pavement improvements from 3rd Street to Rte. RA in Lee's Summit. \$2,067  670 4I2023 4/2014 Bridge improvements at Charlotte Street bridge in downtown Kansas City. \$3,632  70 4I1404 11/2012 Pavement improvements (eastbound and westbound lanes) from Rte. 7 to the Lafayette County line. \$7,790  70 4I1597 1/2010 Construct new half diamond interchange at Route 40/I-435, replace Blue Ridge Cut-off bridge over I-70, add lanes to I-70 and modify some ramps. \$39,706  70 4I1916 7/2013 Bridge and pavement improvements on I-70 between I-435 and 31st Street and bridge improvements on Rte. 40 over the Blue River and the Manchester Trafficway in Kansas City.	435         4I3001         6/2013         Construction of a separated trail crossing at Bannister Road in the city of Kansas City.         \$1,372         \$1,136           50         4P2233         4/2015         New interchange, including auxiliary lanes and outer road improvements at Blackwell Parkway in Lee's Summit.         \$19,563         \$18,452           50         4P2364E         11/2013         Pavement improvements from 3rd Street to Rte. RA in Lee's Summit.         \$2,067         \$1,758           670         4I2023         4/2014         Bridge improvements at Charlotte Street bridge in downtown Kansas City.         \$3,632         \$2,482           70         4I1404         11/2012         Pavement improvements (eastbound and westbound lanes) from Rte. 7 to the Lafayette County line.         \$7,790         \$7,856           70         4I1597         1/2010         Construct new half diamond interchange at Route 40/I-435, replace Blue Ridge Cut-off bridge over I-70, add lanes to I-70 and modify some ramps.         \$39,706         \$52,672           70         4I1916         7/2013         Bridge and pavement improvements on I-70 between I-435 and 31st Street and bridge improvements on Rte. 40 over the Blue River and the Manchester Trafficway in Kansas City.         \$67,860         \$70,561           70         412228         6/2012         North outer road relocation from Jefferson Court to west of Sunny Lane Drive in Grain         \$3,719         \$4,62

 $<sup>{\</sup>bf *Includes\ preliminary\ engineering,\ right\ of\ way,\ utilities,\ construction,\ and\ construction\ engineering.}$ 

10/23/2015 **MoDOT** Page 28 of 99

(Dollars are in Thousands)

70 70 70	Job No. 4l2379 4l3012	11/2012 3/2013	Description of Improvement / Location  Relocation and upgrade of existing guard cable from Rte. 7 to Rte. F in Oak Grove.  Preventive maintenance and repair on various bridges in the urban Kansas City District.	\$1,464 \$2,277	Project Cost at Award * \$1,014	SFY 2015 \$947
70			Preventive maintenance and repair on various bridges in the urban Kansas City			
	4l3012	3/2013		\$2,277	\$2,359	00.571
70		1				\$2,574
	4P2191	3/2014	Bridge improvements on various bridges on I-70, I-470, I-670, Rte. 291, Rte. 50, Rte. 71, and Rte. 7 in Jackson County.	\$5,644	\$5,573	\$4,966
70	4P2191B	3/2014	Preventive maintenance and repair on various bridges on I-70, I-470, Rte. F/Z and Rte. 7 in Jackson and Cass Counties.	\$2,391	\$2,542	\$1,657
AA	4S2029B	12/2014	Roadway, sidewalk and ADA improvements from Walnut Street to Eagles Parkway in Grain Valley.	\$3,133	\$4,508	\$1,797
Blue Ridge Blvd.	4S3055	3/2014	Sidewalk improvements at I-49 within Grandview.	\$398	\$651	\$282
F	4P2267	6/2013	Cost share project with Oak Grove to improve the corridor from 13th Street to city limits of Oak Grove.	\$10,265	\$11,773	\$12,145
Lees Summit	4P2387B	10/2014	Corridor improvements, including roadway widening, signals, lighting and sidewalks, from south of Rte. 40 to south of Anderson Drive.	\$11,118	\$11,288	\$3,570
	.ees	.ees 4P2387B	.ees 4P2387B 10/2014	limits of Oak Grove.  Lees 4P2387B 10/2014 Corridor improvements, including roadway widening, signals, lighting and sidewalks, from south of Rte. 40 to south of Anderson Drive.	limits of Oak Grove.  Lees 4P2387B 10/2014 Corridor improvements, including roadway widening, signals, lighting and sidewalks, from south of Rte. 40 to south of Anderson Drive. \$11,118	limits of Oak Grove.  Lees 4P2387B 10/2014 Corridor improvements, including roadway widening, signals, lighting and sidewalks, from south of Rte. 40 to south of Anderson Drive.  \$11,118 \$11,288

 $<sup>{\</sup>bf *Includes\ preliminary\ engineering,\ right\ of\ way,\ utilities,\ construction,\ and\ construction\ engineering.}$ 

10/23/2015 **MoDOT** Page 29 of 99

(Dollars are in Thousands)

Route OR 50 E Service Rd. Stadium Dr.	Job No. 4P3046 4S1940	5/2015 6/2014	Description of Improvement / Location  Improvements to the outer road from Blackwell Road to Rte. 7 on the north side and from Smart Road to Rte. 7 on the south side in Lee's Summit.  Outer road improvements from Courtney Road to Kentucky Road.	\$7,589 \$1,966	Project Cost at Award * \$7,734	\$582 \$1,942
Service Rd.	4S1940		from Smart Road to Rte. 7 on the south side in Lee's Summit.			
Rd. Stadium		6/2014	Outer road improvements from Courtney Road to Kentucky Road.	\$1,966	\$1,898	\$1,942
	_					
	4S3068	6/2015	Bridge improvements over I-70 in Kansas City.	\$2,482	\$2,298	\$135
50	3P3028	4/2014	Safety improvements at the intersection of Rte. 58 in Centerview.	\$709	\$1,315	\$1,380
13	3P3035	11/2014	Pavement improvements from I-70 to Bus. 13 north of Warrensburg.	\$1,761	\$1,721	\$25
131	3S3040	4/2015	Corridor improvements, including roadway widening and sidewalk improvements, from Rte. 40 to Kelly Street in Odessa.	\$1,537	\$2,238	\$244
23	3S3025	11/2014	Sidewalk improvements from 5th Street to 8th Street in Concordia.	\$431	\$789	\$225
23	3S3034	11/2014	Pavement improvements and sidewalk repair from I-70 to 15th Street in Concordia.	\$617	\$588	\$90
	131	13 3P3035 131 3S3040 23 3S3025	13 3P3035 11/2014  131 3S3040 4/2015  23 3S3025 11/2014	13 3P3035 11/2014 Pavement improvements from I-70 to Bus. 13 north of Warrensburg.  131 3S3040 4/2015 Corridor improvements, including roadway widening and sidewalk improvements, from Rte. 40 to Kelly Street in Odessa.  23 3S3025 11/2014 Sidewalk improvements from 5th Street to 8th Street in Concordia.	13 3P3035 11/2014 Pavement improvements from I-70 to Bus. 13 north of Warrensburg. \$1,761  131 3S3040 4/2015 Corridor improvements, including roadway widening and sidewalk improvements, from Rte. 40 to Kelly Street in Odessa. \$1,537	13       3P3035       11/2014       Pavement improvements from I-70 to Bus. 13 north of Warrensburg.       \$1,761       \$1,721         131       3S3040       4/2015       Corridor improvements, including roadway widening and sidewalk improvements, from Rte. 40 to Kelly Street in Odessa.       \$1,537       \$2,238         23       3S3025       11/2014       Sidewalk improvements from 5th Street to 8th Street in Concordia.       \$431       \$789

 $<sup>{\</sup>bf *Includes\ preliminary\ engineering,\ right\ of\ way,\ utilities,\ construction,\ and\ construction\ engineering.}$ 

10/23/2015 **MoDOT** Page 30 of 99

(Dollars are in Thousands)

Route	Job No.	Award Date	Description of Improvement / Location	Estimate *	Project Cost at Award *	Cost through SFY 2015
23	3S3036	11/2013	Pavement improvements from Rte. 20 to Rte. 24 near Waverly.	\$583	\$719	\$697
24	9P2264N	2/2014	Signing and striping improvements at the intersection of US 24 and Rte. 131 in Lafayette County and the intersections of Rte. 13 and Rte. Y, Rte. 23 and Rte. D/Y, Rte. 2 and Rte. 13 in Johnson County.	\$54	\$67	\$65
70	0l3001F	6/2015	Job Order Contracting for pavement repair in Lafayette and Saline Counties.	\$278	\$275	\$0
70	412352	11/2012	Pavement improvements from Johnson Drive in Odessa to Rte. 13.	\$2,994	\$2,752	\$2,688
50	5P2205	4/2014	Pavement and sidewalk improvements from 0.13 mile east of Rte. 65 to the Union Pacific Railroad bridge.	\$3,629	\$4,515	\$4,552
52	4P2395B	11/2013	Addition of shoulder and pavement improvements from the Henry County Line to Rte. 65.	\$1,484	\$1,683	\$1,517
M	3P3026	4/2015	Shoulder improvements from Rte. 50 to Rte. V.	\$1,303	\$1,108	\$59
M	3\$3045	4/2015	Pavement improvements from Rte. 50 near Sedalia to Rte. 135 in Morgan County.	\$1,676	\$1,186	\$5
	23 24 70 70 50 52	23 3S3036  24 9P2264N  70 0I3001F  70 4I2352  50 5P2205  52 4P2395B  M 3P3026	23 3S3036 11/2013  24 9P2264N 2/2014  70 0I3001F 6/2015  70 4I2352 11/2012  50 5P2205 4/2014  52 4P2395B 11/2013  M 3P3026 4/2015	23 3S3036 11/2013 Pavement improvements from Rte. 20 to Rte. 24 near Waverly.  24 9P2264N 2/2014 Signing and striping improvements at the intersection of US 24 and Rte. 131 in Lafayette County and the intersections of Rte. 13 and Rte. Y, Rte. 23 and Rte. D/Y, Rte. 2 and Rte. 13 in Johnson County.  70 0l3001F 6/2015 Job Order Contracting for pavement repair in Lafayette and Saline Counties.  70 4l2352 11/2012 Pavement improvements from Johnson Drive in Odessa to Rte. 13.  50 5P2205 4/2014 Pavement and sidewalk improvements from 0.13 mile east of Rte. 65 to the Union Pacific Railroad bridge.  52 4P2395B 11/2013 Addition of shoulder and pavement improvements from the Henry County Line to Rte. 65.  M 3P3026 4/2015 Shoulder improvements from Rte. 50 to Rte. V.	23 3S3036 11/2013 Pavement improvements from Rte. 20 to Rte. 24 near Waverly. \$583  24 9P2264N 2/2014 Signing and striping improvements at the intersection of US 24 and Rte. 131 in Lafayette County and the intersections of Rte. 13 and Rte. Y, Rte. 23 and Rte. D/Y, Rte. 2 and Rte. 13 in Johnson County.  70 0I3001F 6/2015 Job Order Contracting for pavement repair in Lafayette and Saline Counties. \$278  70 4I2352 11/2012 Pavement improvements from Johnson Drive in Odessa to Rte. 13. \$2,994  50 5P2205 4/2014 Pavement and sidewalk improvements from 0.13 mile east of Rte. 65 to the Union \$3,629  52 4P2395B 11/2013 Addition of shoulder and pavement improvements from the Henry County Line to Rte. \$1,484  M 3P3026 4/2015 Shoulder improvements from Rte. 50 to Rte. V. \$1,303	23   3S3036   11/2013   Pavement improvements from Rte. 20 to Rte. 24 near Waverly.   \$583   \$719

 $<sup>{\</sup>bf *Includes\ preliminary\ engineering,\ right\ of\ way,\ utilities,\ construction,\ and\ construction\ engineering.}$ 

10/23/2015 **MoDOT** Page 31 of 99

(Dollars are in Thousands)

	1		,	(Donars are in Thousands)					
County	Route	Job No.	Award Date	Description of Improvement / Location	Estimate *	Project Cost at Award *	Cost through SFY 2015		
Pettis	Т	3\$3043	6/2014	Pavement improvements from Rte. D to Rte. 50.	\$884	\$855	\$433		
Platte	152	4P3050	7/2014	Installation of guard cable from North Congress Avenue to Flintlock Road.	\$2,947	\$2,072	\$2,340		
Platte	29	412168	2/2013	Pavement improvements from Rte. 273 to the Buchanan County Line.	\$6,583	\$4,220	\$4,936		
Platte	29	412335	2/2013	Interchange improvements at Tiffany Springs Parkway in Kansas City.	\$13,620	\$11,846	\$12,475		
Platte	29	412374	2/2014	Rehabilitate bridges at various locations on I-29 and I-635 in Platte County.	\$6,225	\$9,296	\$5,238		
Platte	435	412356	11/2013	Pavement improvements from the Kansas State line to I-29.	\$7,715	\$6,644	\$6,216		
Platte	45	4P1927	5/2010	Pavement and shoulder treatments from Rte. K to I-435 near the City of Parkville.	\$684	\$777	\$635		
Platte	45	4P3034	8/2013	Guardrail improvements at Mission Creek.	\$171	\$95	\$136		

 $<sup>{\</sup>bf *Includes\ preliminary\ engineering,\ right\ of\ way,\ utilities,\ construction,\ and\ construction\ engineering.}$ 

10/23/2015 **MoDOT** Page 32 of 99

(Dollars are in Thousands)

					(2011)	ars are in Tho	usurius,
County	Route	Job No.	Award Date	Description of Improvement / Location	Estimate *	Project Cost at Award *	Cost through SFY 2015
Platte	45	4U1108B	5/2010	Safety and capacity improvements from Rte. K to Rte. 9 in the City of Parkville and Platte County. MARC Suballocated FY 2011-2012 funds.	\$35,239	\$22,458	\$27,307
Platte	635	412353	2/2014	Pavement improvements from the Kansas State line to I-29.	\$1,385	\$2,974	\$3,176
Platte	635	4l3020C	2/2014	Erosion repairs from Rte. 69 to Rte. 9.	\$145	\$158	\$143
Platte	69	4P2279	7/2014	Bridge improvements over the Missouri River. Project involves the Platte Purchase Bridge A0450 and the Fairfax Bridge K0456.	\$76,969	\$81,406	\$33,423
Platte	72ND ST	4S3104	7/2014	Intersection improvements at I-29 in Kansas City.	\$343	\$354	\$457
Platte	E	4P3095G	6/2015	Improve sight distance by adjusting grade west of Elm Grove Road.	\$275	\$264	\$12
Platte	JJ	4P3095F	10/2014	Pavement and culvert improvement 0.5 mile west of Rte. 45 near Weston.	\$158	\$209	\$192
Ray	10	3P3033	4/2014	Pavement improvements from Rte. 13 to the east leg of Old Rte. 10.	\$879	\$889	\$994

 $<sup>{\</sup>bf *Includes\ preliminary\ engineering,\ right\ of\ way,\ utilities,\ construction,\ and\ construction\ engineering.}$ 

10/23/2015 **MoDOT** Page 33 of 99

(Dollars are in Thousands)

(Dollars are III Thousands)								
County	Route	Job No.	Award Date	Description of Improvement / Location	Estimate *	Project Cost at Award *	Cost through SFY 2015	
Ray	10	3P3038	4/2014	Pavement improvements from Merrifield Lane to Rte. FF.	\$1,544	\$1,636	\$1,591	
Ray	13	3P3000	2/2014	Construct new sidewalks from Bus. 10 to south of Walton Way in Richmond.	\$445	\$456	\$572	
Ray	210	4P2284	11/2014	Pavement improvements from 1.9 miles west of Rte. O to Rte. 10 west of Richmond.	\$1,537	\$1,349	\$68	
Saline	127	3S3039	6/2014	Pavement improvements on Rte. 127 from I-70 to Rte. 52, Rte. B from Rte. 127 to Rte. 65, and Rte. O from Rte. 50 to Rte. HH in Pettis County. Includes sidewalks along Rte. 127 in Green Ridge, La Monte, and parts of Sweet Springs.	\$4,578	\$4,121	\$3,495	
Saline	41	3P3032	11/2013	Pavement improvements from 500' west of Miami Avenue to Magnolia Avenue in Marshall.	\$710	\$842	\$610	
Saline	70	2l2165H	4/2013	Job Order Contracting for pavement repair from Rte. F near Oak Grove in Jackson County to the Saline/Cooper County line.	\$269	\$275	\$440	
Saline	70	313003	3/2015	Pavement and bridge improvements from 500' west of Blackwater River bridges to the Cooper County line.	\$11,423	\$10,109	\$1,757	
Saline	С	4P2395	11/2013	Pavement improvements from Rte. O to Rte. 240 and Rte. 240 from Rte. 41 to the Missouri River Bridge.	\$2,124	\$2,795	\$2,484	

 $<sup>{\</sup>bf *Includes\ preliminary\ engineering,\ right\ of\ way,\ utilities,\ construction,\ and\ construction\ engineering.}$ 

10/23/2015 **MoDOT** Page 34 of 99

(Dollars are in Thousands)

Various  Various	Job No. 2l2166F	6/2014	Job Order Contracting for asphalt repair at various interstate locations in the urban Kansas City District.	<b>Estimate *</b> \$1,080	Project Cost at Award * \$1,100	Cost through SFY 2015 \$360
	2l2166F	6/2014		\$1,080	\$1,100	\$360
Various						4550
	2l2166G	6/2014	Job Order Contracting for concrete repair at various interstate locations in the urban Kansas City District.	\$1,080	\$1,100	\$370
Various	4l3017	3/2014	Job Order Contracting for repairs on various bridges in the urban Kansas City District.	\$2,153	\$2,282	\$191
Various	4l3021	4/2015	Preventive maintenance and repair at various bridges locations in the urban Kansas City District.	\$2,173	\$3,398	\$311
Various	4l3028	2/2015	Bridge improvements at various locations in the urban Kansas City District.	\$9,813	\$9,295	\$1,010
Various	413033	6/2013	Job Order Contracting for fencing repairs at various interstate locations in the urban Kansas City District.	\$560	\$550	\$442
Various	4P2309	6/2014	Job Order Contracting for guard cable and guardrail repair at various locations in the urban Kansas City District.	\$1,759	\$1,728	\$2,349
Various	4P2310	6/2014	Job Order Contracting for guard cable and guardrail repair in the rural Kansas City District.	\$588	\$576	\$456
	Various Various	Various 4I3033 Various 4P2309	Various 4I3033 6/2013  Various 4P2309 6/2014	Various 4I3033 6/2013 Job Order Contracting for fencing repairs at various interstate locations in the urban Kansas City District.  Various 4P2309 6/2014 Job Order Contracting for guard cable and guardrail repair at various locations in the urban Kansas City District.  Various 4P2310 6/2014 Job Order Contracting for guard cable and guardrail repair in the rural Kansas City	Various 4I3033 6/2013 Job Order Contracting for fencing repairs at various interstate locations in the urban Kansas City District.  Various 4P2309 6/2014 Job Order Contracting for guard cable and guardrail repair at various locations in the urban Kansas City District.  Various 4P2310 6/2014 Job Order Contracting for guard cable and guardrail repair in the rural Kansas City \$588	Various 4I3033 6/2013 Job Order Contracting for fencing repairs at various interstate locations in the urban Kansas City District.  Various 4P2309 6/2014 Job Order Contracting for guard cable and guardrail repair at various locations in the urban \$1,759 \$1,728  Various 4P2310 6/2014 Job Order Contracting for guard cable and guardrail repair in the rural Kansas City \$588 \$576

 $<sup>{\</sup>bf *Includes\ preliminary\ engineering,\ right\ of\ way,\ utilities,\ construction,\ and\ construction\ engineering.}$ 

10/23/2015 **MoDOT** Page 35 of 99

(Dollars are in Thousands)

Route	Job No.	Award Date	Description of Improvement / Location	Estimate *	Project Cost at Award *	Cost through SFY 2015
Various	4P2311	6/2015	Job Order Contracting for guard cable and guardrail repair at various locations in the urban Kansas City District.	\$1,997	\$2,003	\$1
Various	4P2312	6/2015	Job Order Contracting for guard cable and guardrail repair at various locations in the rural Kansas City District.	\$327	\$322	\$1
Various	4P2319	2/2012	Job Order Contracting for preventive maintenance on various bridges in the urban Kansas City District.	\$2,157	\$2,597	\$2,128
Various	4P2363	6/2014	Job Order Contracting for pavement repair on major routes at various locations in the urban Kansas City District.	\$395	\$377	\$183
Various	4P3008	4/2015	Job Order Contracting for pavement repair at various major route locations in the urban Kansas City District.	\$382	\$388	\$3
Various	4P3095J	6/2015	Various pavement marking improvements at various primary route locations in the urban Kansas City District.	\$229	\$251	\$0
Various	4P3095K	6/2015	Job Order Contracting for structural sign repair at various locations in the urban Kansas City District.	\$278	\$275	\$0
Various	4P3097	6/2015	Job Order Contracting for fence repair at various locations in the urban Kansas City District.	\$275	\$277	\$2
	Various  Various  Various  Various  Various  Various	Various         4P2311           Various         4P2312           Various         4P2319           Various         4P2363           Various         4P3008           Various         4P3095J           Various         4P3095K	Various       4P2311       6/2015         Various       4P2312       6/2015         Various       4P2319       2/2012         Various       4P2363       6/2014         Various       4P3008       4/2015         Various       4P3095J       6/2015         Various       4P3095K       6/2015	Various 4P2311 6/2015 Job Order Contracting for guard cable and guardrail repair at various locations in the urban Kansas City District.  Various 4P2312 6/2015 Job Order Contracting for guard cable and guardrail repair at various locations in the rural Kansas City District.  Various 4P2319 2/2012 Job Order Contracting for preventive maintenance on various bridges in the urban Kansas City District.  Various 4P2363 6/2014 Job Order Contracting for pavement repair on major routes at various locations in the urban Kansas City District.  Various 4P3008 4/2015 Job Order Contracting for pavement repair at various major route locations in the urban Kansas City District.  Various 4P3095J 6/2015 Various pavement marking improvements at various primary route locations in the urban Kansas City District.  Various 4P3095K 6/2015 Job Order Contracting for structural sign repair at various locations in the urban Kansas City District.	Various       4P2311       6/2015       Job Order Contracting for guard cable and guardrail repair at various locations in the urban Kansas City District.         Various       4P2312       6/2015       Job Order Contracting for guard cable and guardrail repair at various locations in the rural Kansas City District.         Various       4P2319       2/2012       Job Order Contracting for preventive maintenance on various bridges in the urban Kansas City District.         Various       4P2363       6/2014       Job Order Contracting for pavement repair on major routes at various locations in the urban Kansas City District.         Various       4P3008       4/2015       Job Order Contracting for pavement repair at various major route locations in the urban Kansas City District.         Various       4P3095J       6/2015       Various pavement marking improvements at various primary route locations in the urban Kansas City District.         Various       4P3095K       6/2015       Job Order Contracting for structural sign repair at various locations in the urban Kansas City District.         Various       4P3097       6/2015       Job Order Contracting for fence repair at various locations in the urban Kansas City District.	Various 4P2311 6/2015 Job Order Contracting for guard cable and guardrail repair at various locations in the urban kansas City District.  Various 4P2312 6/2015 Job Order Contracting for guard cable and guardrail repair at various locations in the rural Kansas City District.  Various 4P2319 2/2012 Job Order Contracting for preventive maintenance on various bridges in the urban kansas City District.  Various 4P2363 6/2014 Job Order Contracting for pavement repair on major routes at various locations in the urban kansas City District.  Various 4P3008 4/2015 Job Order Contracting for pavement repair at various major route locations in the urban kansas City District.  Various 4P3095 6/2015 Various pavement marking improvements at various primary route locations in the urban kansas City District.  Various 4P3095K 6/2015 Job Order Contracting for structural sign repair at various locations in the urban kansas City District.  Various 4P3097 6/2015 Job Order Contracting for structural sign repair at various locations in the urban kansas City District.

 $<sup>{\</sup>bf *Includes\ preliminary\ engineering,\ right\ of\ way,\ utilities,\ construction,\ and\ construction\ engineering.}$ 

10/23/2015 **MoDOT** Page 36 of 99

(Dollars are in Thousands)

						ars are iii iiio	
County	Route	Job No.	Award Date	Description of Improvement / Location	Estimate *	Project Cost at Award *	Cost through SFY 2015
Various	Various	4Q2269B	6/2014	KC Scout Intelligent Transportation System (ITS) operational and device upgrades at various locations in the urban Kansas City District.	\$1,342	\$1,485	\$1,414
Various	Various	4Q2306B	6/2015	ITS improvements along various interstate routes in the Kansas City District.	\$731	\$729	\$0
Boone	163	5S2230	2/2014	Pavement improvements from I-70 to Rte. 740 in Columbia.	\$924	\$850	\$1,023
Boone	163	5S3011	2/2014	Pavement improvements from Rte. 740 to Rte. K.	\$1,675	\$1,463	\$1,766
Boone	63	5P0738	6/2011	Construction of a new interchange at Rte. H intersection.	\$15,758	\$11,283	\$12,511
Boone	63	5P2233	6/2014	Safety improvements at various median crossovers from the Rte. 124 north intersection to Rte. 763.	\$1,624	\$1,679	\$1,694
Boone	63	5P3008	12/2013	Pavement improvements from Rte. 54 to near Rte. WW in Columbia.	\$10,608	\$6,886	\$7,054
Boone	63	5P3031B	12/2013	Safety improvements from Rte. Y to south of Peterson Lane at Ashland.	\$1,979	\$2,643	\$2,776

 $<sup>{\</sup>bf *Includes\ preliminary\ engineering,\ right\ of\ way,\ utilities,\ construction,\ and\ construction\ engineering.}$ 

10/23/2015 **MoDOT** Page 37 of 99

(Dollars are in Thousands)

				(DOIN		
Route	Job No.	Award Date	Description of Improvement / Location	Estimate *	Project Cost at Award *	Cost through SFY 2015
63	5P3067	10/2013	Pavement repair from Rte. WW to Rte. 763 in Columbia. Includes Rte. 63 Connector and a portion of Rte. PP.	\$388	\$355	\$286
70	5S2231	3/2014	Pavement improvements from Creasy Springs Road to I-70 in Columbia.	\$1,013	\$940	\$962
740	5\$0842	2/2013	Construct additional lanes to reduce congestion and improve safety from Bernadette Drive to Rte. TT (Broadway) in Columbia.	\$6,142	\$6,633	\$7,678
740	5S0842B	2/2013	Construct additional lanes to reduce congestion and improve safety from I-70 Drive NE to Bernadette Drive. Includes the I-70 interchange ramps.	\$4,177	\$5,122	\$5,133
740	5S0842C	2/2013	Construct additional lanes and acquire R/W to reduce congestion and improve safety from I-70 Drive to Worley. Includes construction on Bernadette and Fairview on local system.	\$6,211	\$4,162	\$4,207
763	5S2232	3/2014	Pavement improvements from Big Bear Boulevard to Bus. 70 in Columbia.	\$497	\$335	\$338
В	5S2186	6/2014	Bridge improvements over Bus. 70, 0.3 mile south of I-70 in Columbia.	\$832	\$1,186	\$1,289
E	5S2182	3/2015	Bridge improvements from 0.1 mile north of Perche Creek to 0.5 mile north of the Columbia city limits.	\$1,218	\$702	\$753
	740 740 740 763	63 5P3067  70 5S2231  740 5S0842  740 5S0842B  740 5S0842C  763 5S2232  B 5S2186	63 5P3067 10/2013  70 5S2231 3/2014  740 5S0842 2/2013  740 5S0842B 2/2013  740 5S0842C 2/2013  763 5S2232 3/2014  B 5S2186 6/2014	63 5P3067 10/2013 Pavement repair from Rte. WW to Rte. 763 in Columbia. Includes Rte. 63 Connector and a portion of Rte. PP.  70 5S2231 3/2014 Pavement improvements from Creasy Springs Road to I-70 in Columbia.  740 5S0842 2/2013 Construct additional lanes to reduce congestion and improve safety from Bernadette Drive to Rte. TT (Broadway) in Columbia.  740 5S0842B 2/2013 Construct additional lanes to reduce congestion and improve safety from I-70 Drive NE to Bernadette Drive. Includes the I-70 interchange ramps.  740 5S0842C 2/2013 Construct additional lanes and acquire R/W to reduce congestion and improve safety from I-70 Drive to Worley. Includes construction on Bernadette and Fairview on local system.  740 5S0842C 3/2014 Pavement improvements from Big Bear Boulevard to Bus. 70 in Columbia.  8 5S2186 6/2014 Bridge improvements over Bus. 70, 0.3 mile south of I-70 in Columbia.	Pavement repair from Rte. WW to Rte. 763 in Columbia. Includes Rte. 63 Connector and a portion of Rte. PP.  70 \$52231 3/2014 Pavement improvements from Creasy Springs Road to I-70 in Columbia. \$1,013  740 \$580842 2/2013 Construct additional lanes to reduce congestion and improve safety from Bernadette Drive to Rte. TT (Broadway) in Columbia.  740 \$580842B 2/2013 Construct additional lanes to reduce congestion and improve safety from I-70 Drive NE to Bernadette Drive. Includes the I-70 interchange ramps.  740 \$580842C 2/2013 Construct additional lanes and acquire R/W to reduce congestion and improve safety from I-70 Drive to Worley. Includes construction on Bernadette and Fairview on local system.  740 \$580842C 2/2013 Pavement improvements from Big Bear Boulevard to Bus. 70 in Columbia. \$4,211  750 \$580842C 3/2014 Pavement improvements from Big Bear Boulevard to Bus. 70 in Columbia. \$4,97  8582182 3/2015 Bridge improvements from 0.1 mile north of Perche Creek to 0.5 mile north of the	SP3067   10/2013   Pavement repair from Rte. WW to Rte. 763 in Columbia. Includes Rte. 63 Connector and a portion of Rte. PP.   \$388   \$355

 $<sup>{\</sup>bf *Includes\ preliminary\ engineering,\ right\ of\ way,\ utilities,\ construction,\ and\ construction\ engineering.}$ 

10/23/2015 **MoDOT** Page 38 of 99

(Dollars are in Thousands)

(Donars are in Thousands)								
County	Route	Job No.	Award Date	Description of Improvement / Location	Estimate *	Project Cost at Award *	Cost through SFY 2015	
Boone	F	5L1500G	5/2015	Pavement improvements from Rte. 63 to Rte. 124 at Harrisburg.	\$744	\$781	\$77	
Boone	00	5S2226	3/2015	Bridge improvements over Hinkson Creek, 1 mile east of Hallsville.	\$528	\$668	\$554	
Boone	PP	5\$3077	5/2015	Pavement improvements from the end of state maintenance to south of Hanover Boulevard in Columbia.	\$260	\$303	\$292	
Boone	UU	5S2227	3/2015	Bridge improvements over Sugar Branch, 2 miles south of I-70.	\$686	\$673	\$389	
Boone	ww	5L1400C	11/2013	Pavement and shoulder improvements on Rtes. WW, J, and F from Columbia to Fulton.	\$3,089	\$3,228	\$3,028	
Boone	ww	5P2236B	2/2014	Preventative maintenance on bridges A3432, A3433, A3434, A3435, A3436, A3437, A3438 and A3439 in Columbia.	\$2,177	\$3,365	\$3,775	
Boone	Z	5S2194	3/2013	Pavement, shoulder, intersection and bridge improvements from St. Charles Road to I-70 east of Columbia. Project involves bridge L0909.	\$2,488	\$2,599	\$2,651	
Callaway	54	5P0958	11/2013	Pavement improvements on westbound lanes near Auxvasse from Audrain County line to crossover at Old Rte. 54.	\$1,217	\$806	\$905	

 $<sup>{\</sup>bf *Includes\ preliminary\ engineering,\ right\ of\ way,\ utilities,\ construction,\ and\ construction\ engineering.}$ 

10/23/2015 **MoDOT** Page 39 of 99

(Dollars are in Thousands)

(Dollars are ill Triousalius)							
County	Route	Job No.	Award Date	Description of Improvement / Location	Estimate *	Project Cost at Award *	Cost through SFY 2015
Callaway	54	5P0959	11/2013	Pavement improvements on eastbound lanes near Auxvasse from the crossover at Old Rte. 54 to the Audrain County line.	\$1,245	\$786	\$859
Callaway	54	5P3078	3/2014	Safety improvements from west of Rte. FF to east of County Road 148.	\$1,654	\$1,891	\$2,166
Callaway	DD	5L1500B	7/2014	Pavement improvements from Rte. D in Audrain County to I-70 in Callaway County.	\$616	\$689	\$639
Callaway	MM	5\$3061	11/2013	Pavement improvements from end of state maintenance to Rte. J.	\$226	\$549	\$528
Callaway	NN	5\$3062	11/2013	Pavement improvements from Rte. 54 at Fulton to end of state maintenance.	\$309	\$479	\$443
Camden	5	5P2187	11/2014	Capacity improvements from Lake Road 5-36 to Jet Ski Road, 0.3 mile north of the Hurricane Deck School.	\$1,419	\$1,864	\$1,169
Camden	5	5P2210	11/2012	Pavement improvements from Rte. 135 in Laurie to the Niangua Bridge near Camdenton over Lake of the Ozarks.	\$3,097	\$1,927	\$2,016
Camden	54	5P2206	11/2012	Pavement improvements from 0.1 mile west of Old Rte. 5 to the Niangua Bridge 2.5 miles west of Camdenton.	\$1,205	\$853	\$892

 $<sup>{\</sup>bf *Includes\ preliminary\ engineering,\ right\ of\ way,\ utilities,\ construction,\ and\ construction\ engineering.}$ 

10/23/2015 **MoDOT** Page 40 of 99

(Dollars are in Thousands)

Route 7	<b>Job No.</b> 5P2211B	Award Date	Description of Improvement / Location	Estimate *	Project Cost at Award *	Cost through SFY 2015
7	5P2211B					3F 1 2013
		2/2014	Pavement improvement from Benton County to Rte. 5 near Sunrise Beach.	\$2,131	\$2,748	\$2,793
A	5S2200	4/2015	Bridge improvements over Boer Creek, 3.5 miles west of Richland.	\$313	\$387	\$54
A	5S3009D	10/2014	Pavement improvements from Rte. 54 to Rte. 7. Includes Rte. 7 and Rte. T in Camden County.	\$999	\$908	\$15
KK	5\$3068	11/2013	Pavement improvements from 0.1 mile south of Rte. 54 to Osage Beach Parkway.	\$47	\$48	\$43
Y	5L1500D	11/2014	Pavement and shoulder improvements from Rte. 54 to state maintenance ends. Includes pavement improvements on Rte. D and Rte. J in Camden County and Rte. D in Laclede County.	\$2,099	\$2,750	\$2,408
179	5L3075B	5/2015	Pavement improvements from Rte. Z to 0.2 mile north of West Main Street in Jefferson City. Project includes Rte. T from Rte. 179 to north of Rte. 50.	\$235	\$225	\$1
179	5P2237D	11/2013	Pavement improvements from near Missouri Boulevard to Rte. 54 in Jefferson City.	\$1,465	\$1,486	\$1,610
50	5P0820D	10/2014	Interchange at Lafayette Street and capacity improvements from Monroe St. to Clark Ave. and improve Lafayette St. between Miller & McCarty St.	\$24,384	\$24,182	\$10,046
	A KK Y 179	A 5S3009D  KK 5S3068  Y 5L1500D  179 5L3075B	A 5S3009D 10/2014  KK 5S3068 11/2013  Y 5L1500D 11/2014  179 5L3075B 5/2015  179 5P2237D 11/2013	A 5S3009D 10/2014 Pavement improvements from Rte. 54 to Rte. 7. Includes Rte. 7 and Rte. T in Camden County.  KK 5S3068 11/2013 Pavement improvements from 0.1 mile south of Rte. 54 to Osage Beach Parkway.  Y 5L1500D 11/2014 Pavement and shoulder improvements from Rte. 54 to state maintenance ends. Includes pavement improvements on Rte. D and Rte. J in Camden County and Rte. D in Laclede County.  179 5L3075B 5/2015 Pavement improvements from Rte. Z to 0.2 mile north of West Main Street in Jefferson City. Project includes Rte. T from Rte. 179 to north of Rte. 50.  179 5P2237D 11/2013 Pavement improvements from near Missouri Boulevard to Rte. 54 in Jefferson City.	A 5S3009D 10/2014 Pavement improvements from Rte. 54 to Rte. 7. Includes Rte. 7 and Rte. T in \$999  KK 5S3068 11/2013 Pavement improvements from 0.1 mile south of Rte. 54 to Osage Beach Parkway. \$47  Y 5L1500D 11/2014 Pavement and shoulder improvements from Rte. 54 to state maintenance ends. Includes pavement improvements on Rte. D and Rte. J in Camden County and Rte. D in Laclede County. \$2,099  179 5L3075B 5/2015 Pavement improvements from Rte. Z to 0.2 mile north of West Main Street in Jefferson City. Project includes Rte. T from Rte. 179 to north of Rte. 50.  179 5P2237D 11/2013 Pavement improvements from near Missouri Boulevard to Rte. 54 in Jefferson City. \$1,465	A 5S3009D 10/2014 Pavement improvements from Rte. 54 to Rte. 7. Includes Rte. 7 and Rte. T in \$999 \$908  KK 5S3068 11/2013 Pavement improvements from 0.1 mile south of Rte. 54 to Osage Beach Parkway. \$47 \$48  Y 5L1500D 11/2014 Pavement and shoulder improvements from Rte. 54 to state maintenance ends. Includes pavement improvements on Rte. D and Rte. J in Camden County and Rte. D in Laclede County.  179 5L3075B 5/2015 Pavement improvements from Rte. Z to 0.2 mile north of West Main Street in Jefferson City. Project includes Rte. T from Rte. 179 to north of Rte. 50.  179 5P2237D 11/2013 Pavement improvements from near Missouri Boulevard to Rte. 54 in Jefferson City. \$1,465 \$1,486

 $<sup>{\</sup>bf *Includes\ preliminary\ engineering,\ right\ of\ way,\ utilities,\ construction,\ and\ construction\ engineering.}$ 

10/23/2015 **MoDOT** Page 41 of 99

(Dollars are in Thousands)

50 54 Clark Ave.	Job No.  5P3007B  5P2237C  5P3015B	5/2015 11/2013	Pavement improvements on the eastbound and westbound lanes from west of Eastland Drive to Liberty Road in Jefferson City.  Pavement improvements on the westbound lanes from 0.4 mile west of Rte. 17 near Eugene to the bridge over Old Tuscumbia Road near Eldon.	\$1,460 \$2,458	Project Cost at Award * \$1,387	\$1,550
54 Clark	5P2237C		Eastland Drive to Liberty Road in Jefferson City.  Pavement improvements on the westbound lanes from 0.4 mile west of Rte. 17 near			
Clark		11/2013		\$2,458	\$1,426	\$1,550
	5P3015B					
		10/2014	Bridge improvements at Clark Avenue over Rte. 50 in Jefferson City.	\$693	\$730	\$35
D	5\$2199	2/2014	Bridge improvements over the Moreau River, 2.5 miles south of Rte. C south of Lohman. Project involves bridge P0969.	\$1,150	\$1,456	\$1,509
179	5\$3007E	4/2015	Pavement improvements from Rte. 98 in Cooper County to Rte. 87 in Moniteau County.	\$1,180	\$1,271	\$373
41	5S2197	2/2014	Bridge improvements over the Lamine River, 1.5 miles north of I-70 near Boonville. Project involves bridge K0236.	\$2,982	\$2,762	\$2,918
5	5P3074D	6/2015	Pavement improvements at the I-70 interchange at Booneville.	\$766	\$1,035	\$47
70	0l3001G	4/2015	Job Order Contracting for pavement repair in Cooper, Boone and Callaway Counties.	\$273	\$275	\$2
	179 41 5	179 5S3007E  41 5S2197  5 5P3074D	179 5S3007E 4/2015  41 5S2197 2/2014  5 5P3074D 6/2015	Lohman. Project involves bridge P0969.  179	Lohman. Project involves bridge P0969.  179	Lohman. Project involves bridge P0969.  179

 $<sup>{\</sup>bf *Includes\ preliminary\ engineering,\ right\ of\ way,\ utilities,\ construction,\ and\ construction\ engineering.}$ 

10/23/2015 **MoDOT** Page 42 of 99

(Dollars are in Thousands)

(Donars are in Thousands)							
County	Route	Job No.	Award Date	Description of Improvement / Location	Estimate *	Project Cost at Award *	Cost through SFY 2015
Cooper	70	513005	9/2014	Pavement improvements in the eastbound and westbound lanes east of Boonville from Rte. 87 to Boone County.	\$1,783	\$2,128	\$365
Cooper	87	5S3012	2/2013	Pavement and shoulder improvements from I-70 to Rte. O in California.	\$4,198	\$4,222	\$4,683
Crawford	С	5\$3007C	5/2015	Pavement improvements from Rte. 19 to Old Rte. 66 at Bourbon. Includes Rte. CC in Crawford County and Rte. A in Washington County.	\$1,827	\$2,118	\$4
Dent	19	5L1400B	11/2013	Pavement and shoulder improvements from Salem to Rte. KK in Shannon County.	\$2,703	\$2,794	\$2,623
Dent	В	5\$3063	11/2013	Pavement improvements from Rte. 19 to Rte. 72.	\$467	\$657	\$579
Dent	НН	5L1400D	11/2013	Pavement improvements from Rte. 32 to County Road 6190.	\$171	\$173	\$173
Dent	J	9\$2248	2/2014	Pavement improvements from Rte. 32 north to Rte. 32 south.	\$788	\$854	\$1,090
Gasconade	19	5P3006	6/2014	Capacity improvements from Krausetown Road to Rte. 19 north junction in Owensville.	\$1,402	\$1,259	\$1,372

 $<sup>{\</sup>bf *Includes\ preliminary\ engineering,\ right\ of\ way,\ utilities,\ construction,\ and\ construction\ engineering.}$ 

10/23/2015 **MoDOT** Page 43 of 99

(Dollars are in Thousands)

					ars are in tho	,
Route	Job No.	Award Date	Description of Improvement / Location	Estimate *	Project Cost at Award *	Cost through SFY 2015
E	5S3035	12/2014	Pavement improvements from Rte. 19 to Rte. H.	\$346	\$376	\$2
Н	5\$2203	4/2014	Bridge improvements near Herman over Little Berger Creek and over Fork Creek, 1.3 miles north of Rte. Z and 1.5 miles south of Rte. Z.	\$1,820	\$1,198	\$1,281
Т	5S3009B	10/2014	Pavement improvements from Rte. 50 to state maintenance ends. Project includes Rte. D and Rte. N in Gasconade and Osage Counties and Rte. M in Maries County.	\$790	\$1,079	\$12
A	2S2206	2/2015	Bridge improvements over Moniteau Creek 0.1 mile north of Rte. CC near Fayette.	\$706	\$371	\$371
E	2\$0430	2/2015	Bridge improvements over Adams Fork 0.6 mile west of Rte. 5.	\$614	\$751	\$789
32	5S3006C	4/2014	Pavement and shoulder improvements from Lebanon to Rte. P in Long Lane.	\$2,084	\$2,844	\$2,676
44	0130010	5/2015	Job Order Contracting for pavement repair in Laclede, Pulaski, Phelps and Crawford Counties.	\$546	\$553	\$3
44	2l2165Q	4/2013	Job Order Contracting for asphalt pavement repair in Laclede, Pulaski, Phelps and Crawford Counties.	\$366	\$385	\$1,184
	E H A E 32	E 5S3035  H 5S2203  T 5S3009B  A 2S2206  E 2S0430  32 5S3006C	E 5S3035 12/2014  H 5S2203 4/2014  T 5S3009B 10/2014  A 2S2206 2/2015  E 2S0430 2/2015  32 5S3006C 4/2014  44 0I3001O 5/2015	E 5S3035 12/2014 Pavement improvements from Rte. 19 to Rte. H.  H 5S2203 4/2014 Bridge improvements near Herman over Little Berger Creek and over Fork Creek, 1.3 miles north of Rte. Z and 1.5 miles south of Rte. Z.  T 5S3009B 10/2014 Pavement improvements from Rte. 50 to state maintenance ends. Project includes Rte. D and Rte. N in Gasconade and Osage Counties and Rte. M in Maries County.  A 2S2206 2/2015 Bridge improvements over Moniteau Creek 0.1 mile north of Rte. CC near Fayette.  E 2S0430 2/2015 Bridge improvements over Adams Fork 0.6 mile west of Rte. 5.  32 5S3006C 4/2014 Pavement and shoulder improvements from Lebanon to Rte. P in Long Lane.  44 0I30010 5/2015 Job Order Contracting for pavement repair in Laclede, Pulaski, Phelps and Crawford Counties.	E 5S3035 12/2014 Pavement improvements from Rte. 19 to Rte. H. \$346  H 5S2203 4/2014 Bridge improvements near Herman over Little Berger Creek and over Fork Creek, 1.3 miles north of Rte. Z and 1.5 miles south of Rte. Z.  T 5S3009B 10/2014 Pavement improvements from Rte. 50 to state maintenance ends. Project includes Rte. D and Rte. N in Gasconade and Osage Counties and Rte. M in Maries County.  A 2S2206 2/2015 Bridge improvements over Moniteau Creek 0.1 mile north of Rte. CC near Fayette. \$706  E 2S0430 2/2015 Bridge improvements over Adams Fork 0.6 mile west of Rte. 5. \$614  32 5S3006C 4/2014 Pavement and shoulder improvements from Lebanon to Rte. P in Long Lane. \$2,084  44 0l30010 5/2015 Job Order Contracting for pavement repair in Laclede, Pulaski, Phelps and Crawford Counties.	E         5S3035         12/2014         Pavement improvements from Rte. 19 to Rte. H.         \$346         \$376           H         5S2203         4/2014         Bridge improvements near Herman over Little Berger Creek and over Fork Creek, 1.3 miles north of Rte. Z and 1.5 miles south of Rte. Z.         \$1,820         \$1,198           T         5S3009B         10/2014         Pavement improvements from Rte. 50 to state maintenance ends. Project includes Rte. D and Rte. N in Gasconade and Osage Counties and Rte. M in Maries County.         \$790         \$1,079           A         2S2206         2/2015         Bridge improvements over Moniteau Creek 0.1 mile north of Rte. CC near Fayette.         \$706         \$371           E         2S0430         2/2015         Bridge improvements over Adams Fork 0.6 mile west of Rte. 5.         \$614         \$751           32         5S3006C         4/2014         Pavement and shoulder improvements from Lebanon to Rte. P in Long Lane.         \$2,084         \$2,844           44         0I3001O         5/2015         Job Order Contracting for pavement repair in Laclede, Pulaski, Phelps and Crawford Counties.         \$366         \$385

 $<sup>{\</sup>bf *Includes\ preliminary\ engineering,\ right\ of\ way,\ utilities,\ construction,\ and\ construction\ engineering.}$ 

10/23/2015 **MoDOT** Page 44 of 99

(Dollars are in Thousands)

(Dollars are in Thousands)								
County	Route	Job No.	Award Date	Description of Improvement / Location	Estimate *	Project Cost at Award *	Cost through SFY 2015	
Laclede	44	2l2165R	4/2013	Job Order Contracting for concrete pavement repair in Laclede, Pulaski, Phelps and Crawford Counties.	\$166	\$165	\$347	
Laclede	44	513095	7/2014	Pavement improvements in the westbound lanes from east of the Gasconade River to west of Bear Creek. Two disconnected sections.	\$770	\$783	\$785	
Laclede	44	812200	4/2012	Pavement improvements through the urban limits of Lebanon.	\$2,542	\$2,172	\$2,239	
Laclede	44	812202	4/2012	Pavement improvements on the westbound lanes between the Gasconade River and Bear Creek.	\$977	\$923	\$965	
Laclede	44	812436	4/2012	Pavement and drainage improvements on the eastbound lanes at the Morgan Street interchange in Lebanon.	\$386	\$426	\$460	
Laclede	44	8L1300N	4/2014	Pavement improvements from Rte. Y north 0.4 mile in Conway.	\$48	\$24	\$359	
Laclede	64	5\$3006D	3/2014	Pavement and shoulder improvements from Bennett Springs to Rte. 5.	\$1,805	\$1,415	\$1,197	
Laclede	AC	8S2406	4/2014	Bridge improvements over the Osage Fork east of Lebanon.	\$635	\$540	\$632	

 $<sup>{\</sup>bf *Includes\ preliminary\ engineering,\ right\ of\ way,\ utilities,\ construction,\ and\ construction\ engineering.}$ 

10/23/2015 **MoDOT** Page 45 of 99

(Dollars are in Thousands)

					12011	ars are in Tho	<del>uoumuo)</del>
County	Route	Job No.	Award Date	Description of Improvement / Location	Estimate *	Project Cost at Award *	Cost through SFY 2015
Laclede	F	8S2367	5/2015	Railroad crossing improvements in Sleeper.	\$229	\$401	\$122
Maries	63	5P3010C	2/2015	Pavement improvements from north of the Gasconade River to 1 mile north of Rte. FF.	\$1,756	\$1,761	\$62
Maries	68	5L1500E	11/2014	Pavement and shoulder improvements from Rte. 63 to St. James.	\$2,058	\$2,065	\$1,606
Maries	С	5\$2225	4/2014	Bridge improvements over Peavine Creek 5.5 miles southeast of Belle.	\$480	\$511	\$578
Miller	17	5L1701E	12/2012	Pavement and shoulder improvements from Iberia to Waynesville.	\$3,115	\$2,540	\$2,472
Miller	17	5P3016	7/2013	Pavement and shoulder improvements from Rte. 52 north junction to Iberia.	\$2,082	\$2,682	\$2,734
Miller	42	5\$3009C	10/2014	Pavement improvements from Osage Beach to Rte. 133 in Maries County. Includes Rte. 134 in Miller County from Rte. 42 to Camden County.	\$751	\$785	\$58
Miller	52	5\$3013	7/2013	Pavement and shoulder improvements from Rte. 54 to Rte. 17.	\$1,367	\$1,384	\$1,261

 $<sup>{\</sup>bf *Includes\ preliminary\ engineering,\ right\ of\ way,\ utilities,\ construction,\ and\ construction\ engineering.}$ 

10/23/2015 **MoDOT** Page 46 of 99

(Dollars are in Thousands)

Route 54	<b>Job No.</b> 5P3065	Award Date	Description of Improvement / Location	Estimate *	Project Cost at Award *	Cost through
54	5P3065				at Award	SFY 2015
	31 3003	11/2013	Pavement improvements from Hayes Drive to Rte. 54 east Junction in Eldon. Includes portion of Rte. 52.	\$496	\$650	\$737
54	5S3064	11/2013	Pavement improvements from the Bagnell Dam to Rte. 54.	\$50	\$182	\$165
Р	5\$3007B	4/2015	Pavement improvements from Rte. 87 to east of Shaw Road in Olean.	\$82	\$92	\$8
Y	5L1500C	4/2015	Pavement and shoulder improvements from Eldon to state maintenance ends in Morgan County.	\$1,840	\$1,926	\$28
50	5P2229	12/2013	Pavement improvements from the east city limit of Tipton to 4.2 miles west of Rte. 87 near California.	\$1,915	\$1,545	\$1,591
50	5\$3059	12/2013	Pavement improvements from Rte. 50 west junction to Russellville Road in California.	\$459	\$470	\$481
87	5\$3088	4/2015	Pavement and shoulder improvements from Rte. 50 to Rte. 54.	\$2,872	\$3,142	\$34
K	5\$3060	12/2013	Pavement improvements from Rte. 50 to end of state maintenance.	\$169	\$216	\$223
	P Y 50 50	P 5S3007B  Y 5L1500C  50 5P2229  50 5S3059  87 5S3088	P 5S3007B 4/2015  Y 5L1500C 4/2015  50 5P2229 12/2013  50 5S3059 12/2013  87 5S3088 4/2015	P 5S3007B 4/2015 Pavement improvements from Rte. 87 to east of Shaw Road in Olean.  Y 5L1500C 4/2015 Pavement and shoulder improvements from Eldon to state maintenance ends in Morgan County.  50 5P2229 12/2013 Pavement improvements from the east city limit of Tipton to 4.2 miles west of Rte. 87 near California.  50 5S3059 12/2013 Pavement improvements from Rte. 50 west junction to Russellville Road in California.  87 5S3088 4/2015 Pavement and shoulder improvements from Rte. 50 to Rte. 54.	P 5S3007B 4/2015 Pavement improvements from Rte. 87 to east of Shaw Road in Olean. \$82  Y 5L1500C 4/2015 Pavement and shoulder improvements from Eldon to state maintenance ends in Morgan County. \$1,840  50 5P2229 12/2013 Pavement improvements from the east city limit of Tipton to 4.2 miles west of Rte. 87 near California. \$1,915  50 5S3059 12/2013 Pavement improvements from Rte. 50 west junction to Russellville Road in California. \$459  87 5S3088 4/2015 Pavement and shoulder improvements from Rte. 50 to Rte. 54. \$2,872	P         5S3007B         4/2015         Pavement improvements from Rte. 87 to east of Shaw Road in Olean.         \$82         \$92           Y         5L1500C         4/2015         Pavement and shoulder improvements from Eldon to state maintenance ends in Morgan County.         \$1,840         \$1,926           50         5P2229         12/2013         Pavement improvements from the east city limit of Tipton to 4.2 miles west of Rte. 87 near California.         \$1,915         \$1,545           50         5S3059         12/2013         Pavement improvements from Rte. 50 west junction to Russellville Road in California.         \$459         \$470           87         5S3088         4/2015         Pavement and shoulder improvements from Rte. 50 to Rte. 54.         \$2,872         \$3,142

 $<sup>{\</sup>bf *Includes\ preliminary\ engineering,\ right\ of\ way,\ utilities,\ construction,\ and\ construction\ engineering.}$ 

10/23/2015 **MoDOT** Page 47 of 99

(Dollars are in Thousands)

					•	ars are iii iiio	
County	Route	Job No.	Award Date	Description of Improvement / Location	Estimate *	Project Cost at Award *	Cost through SFY 2015
Morgan	135	5S3007F	11/2014	Pavement and shoulder improvements from Rte. 52 to Rte. 5.	\$3,095	\$3,243	\$1,038
Morgan	5	5P2160	11/2012	Pavement improvements from the Rte. 52 west junction in Versailles to 0.2 mile south of Rte. TT north junction.	\$1,404	\$1,543	\$1,496
Morgan	5	5P2209	11/2012	Pavement improvements from 0.2 mile south of Rte. TT north Junction to Rte. 135 in Laurie.	\$3,652	\$2,762	\$2,788
Osage	50	5P0951B	9/2012	Grading, bridges, paving and right of way acquisition for four-lane roadway from Rte. 63 junction to County Road 604 west of Linn.	\$40,984	\$34,544	\$35,572
Osage	Y	5S3001	5/2015	Bridge improvements over Third Creek 4 miles north of Belle.	\$286	\$392	\$51
Phelps	63	5P3057	6/2014	ADA improvements in Rolla, Camdenton, and Fayette.	\$796	\$1,204	\$1,326
Phelps	72	9P2208	3/2013	Pavement improvements near Rolla from Rte. 63 South to County Road 5220.	\$2,560	\$2,644	\$2,807
Phelps	8	9P2221	12/2014	Bridge replacement over Dry Fork Creek, approximately 0.7 mile north of Rte. 68.	\$2,457	\$2,739	\$2,092

 $<sup>{\</sup>bf *Includes\ preliminary\ engineering,\ right\ of\ way,\ utilities,\ construction,\ and\ construction\ engineering.}$ 

10/23/2015 **MoDOT** Page 48 of 99

(Dollars are in Thousands)

						usanus
Route	Job No.	Award Date	Description of Improvement / Location	Estimate *	Project Cost at Award *	Cost through SFY 2015
D	5P2235B	4/2014	Grading, paving and curve improvements near the BNSF Railroad.	\$1,385	\$1,055	\$1,069
D	9\$2220	4/2014	Bridge improvements over the BNSF Railroad near Jerome.	\$794	\$989	\$1,030
0	5\$3072	12/2013	Preventative maintenance from Rte. 72 to Rte. C in Dent County. Includes Rtes. F and H in Crawford County, Rte. P in Dent County, Rte. C in Dent and Texas Counties,	\$2,152	\$1,671	\$1,270
28	5P3087	4/2014	Pavement replacement near bridge H0088 over Jones Creek Branch.	\$174	\$205	\$220
7	5L1701B	12/2012	Pavement and shoulder improvements from Richland to I-44.	\$1,134	\$1,078	\$1,081
D	5S3007D	5/2015	Pavement improvements from Rte. 28 to Phelps County. Includes Rte. D in Phelps County and Rte. HH and Rte. BB in Pulaski County.	\$1,125	\$1,070	\$5
Y	9S0588	5/2015	Pavement improvements near St. Robert from the end of state maintenance to I-44.	\$862	\$621	\$7
Various	5B0800	7/2009	Design-Build Safe and Sound Project. Includes 554 bridge replacement projects around the state.	\$495,500	\$537,933	\$536,855
	D D O Y	D 5P2235B  D 9S2220  O 5S3072  28 5P3087  7 5L1701B  D 5S3007D  Y 9S0588	D 5P2235B 4/2014  D 9S2220 4/2014  O 5S3072 12/2013  28 5P3087 4/2014  7 5L1701B 12/2012  D 5S3007D 5/2015  Y 9S0588 5/2015	D 5P2235B 4/2014 Grading, paving and curve improvements near the BNSF Railroad.  D 9S2220 4/2014 Bridge improvements over the BNSF Railroad near Jerome.  O 5S3072 12/2013 Preventative maintenance from Rte. 72 to Rte. C in Dent County. Includes Rtes. F and H in Crawford County, Rte. P in Dent County, Rte. C in Dent and Texas Counties,  28 5P3087 4/2014 Pavement replacement near bridge H0088 over Jones Creek Branch.  7 5L1701B 12/2012 Pavement and shoulder improvements from Richland to I-44.  D 5S3007D 5/2015 Pavement improvements from Rte. 28 to Phelps County. Includes Rte. D in Phelps County and Rte. HH and Rte. BB in Pulaski County.  Y 9S0588 5/2015 Pavement improvements near St. Robert from the end of state maintenance to I-44.	D 5P2235B 4/2014 Grading, paving and curve improvements near the BNSF Railroad. \$1,385  D 9S2220 4/2014 Bridge improvements over the BNSF Railroad near Jerome. \$794  O 5S3072 12/2013 Preventative maintenance from Rte. 72 to Rte. C in Dent County. Includes Rtes. F and H in Crawford County, Rte. P in Dent County, Rte. C in Dent and Texas Counties.  28 5P3087 4/2014 Pavement replacement near bridge H0088 over Jones Creek Branch. \$174  7 5L1701B 12/2012 Pavement and shoulder improvements from Richland to I-44. \$1,134  D 5S3007D 5/2015 Pavement improvements from Rte. 28 to Phelps County. Includes Rte. D in Phelps County and Rte. HH and Rte. BB in Pulaski County.  Y 9S0588 5/2015 Pavement improvements near St. Robert from the end of state maintenance to I-44. \$862	D         5P2235B         4/2014         Grading, paving and curve improvements near the BNSF Railroad.         \$1,385         \$1,055           D         9S2220         4/2014         Bridge improvements over the BNSF Railroad near Jerome.         \$794         \$989           O         5S3072         12/2013         Preventative maintenance from Rte. 72 to Rte. C in Dent County. Includes Rtes. F and H in Crawford County, Rte. P in Dent County, Rte. C in Dent and Texas Counties.         \$2,152         \$1,671           28         5P3087         4/2014         Pavement replacement near bridge H0088 over Jones Creek Branch.         \$174         \$205           7         5L1701B         12/2012         Pavement and shoulder improvements from Richland to I-44.         \$1,134         \$1,078           D         5S3007D         5/2015         Pavement improvements from Rte. 28 to Phelps County. Includes Rte. D in Phelps         \$1,125         \$1,070           Yarious         59088         5/2015         Pavement improvements near St. Robert from the end of state maintenance to I-44.         \$862         \$621           Various         580800         7/2009         Design-Build Safe and Sound Project. Includes \$54 bridge replacement projects         \$495,500         \$537,933

 $<sup>{\</sup>bf *Includes\ preliminary\ engineering,\ right\ of\ way,\ utilities,\ construction,\ and\ construction\ engineering.}$ 

10/23/2015 **MoDOT** Page 49 of 99

(Dollars are in Thousands)

Route	Job No.	Award Date	December of Immercement II continu	F - 11 1 - *	D!	
	JOD NO.	Award Date	Description of Improvement / Location	Estimate *	Project Cost at Award *	Cost through SFY 2015
Various	5P3002	6/2014	Job Order Contracting for guard cable and guardrail repair in the northern portion of the Central District.	\$556	\$550	\$596
Various	5P3003	4/2015	Job Order Contracting for guard cable and guardrail repair at various locations in the northern portion of the Central District.	\$550	\$564	\$3
Various	5P3032	4/2015	Chevron installation on curves at various locations in the Central District.	\$958	\$933	\$19
Various	5P3096	10/2014	Flood repairs at various bridge locations in the Central District.	\$1,248	\$1,134	\$1,102
Various	9P2239	6/2014	Job Order Contracting for guard cable and guardrail repair in the southern portion of the Central District.	\$557	\$575	\$736
Various	9P2264O	2/2014	Signing and striping improvements at various intersections in the Central District.	\$192	\$139	\$166
185	5S3046	3/2015	Pavement and shoulder improvements from Rte. AA to Rte. 8 at Potosi.	\$313	\$306	\$18
AA	5L1500F	5/2015	Pavement improvements from Rte. 8 to Rte. 185. Includes Rte. U from Rte. 8 to Rte. M.	\$1,051	\$839	\$3
	Various  Various  Various  185	Various         5P3003           Various         5P3032           Various         5P3096           Various         9P2239           Various         9P2264O           185         5S3046	Various       5P3003       4/2015         Various       5P3032       4/2015         Various       5P3096       10/2014         Various       9P2239       6/2014         Various       9P2264O       2/2014         185       5S3046       3/2015	the Central District.  Various 5P3003 4/2015 Job Order Contracting for guard cable and guardrail repair at various locations in the northern portion of the Central District.  Various 5P3032 4/2015 Chevron installation on curves at various locations in the Central District.  Various 5P3096 10/2014 Flood repairs at various bridge locations in the Central District.  Various 9P2239 6/2014 Job Order Contracting for guard cable and guardrail repair in the southern portion of the Central District.  Various 9P2264O 2/2014 Signing and striping improvements at various intersections in the Central District.  185 5S3046 3/2015 Pavement and shoulder improvements from Rte. AA to Rte. 8 at Potosi.	the Central District.  Various 5P3003 4/2015 Job Order Contracting for guard cable and guardrail repair at various locations in the \$550  Various 5P3032 4/2015 Chevron installation on curves at various locations in the Central District. \$958  Various 5P3096 10/2014 Flood repairs at various bridge locations in the Central District. \$1,248  Various 9P2239 6/2014 Job Order Contracting for guard cable and guardrail repair in the southern portion of the Central District. \$1,248  Various 9P22640 2/2014 Signing and striping improvements at various intersections in the Central District. \$192  185 5S3046 3/2015 Pavement and shoulder improvements from Rte. AA to Rte. 8 at Potosi. \$313	Various       5P3002       6/2014       Job Order Contracting for guard cable and guardrail repair in the northern portion of the Central District.       \$556       \$550         Various       5P3003       4/2015       Job Order Contracting for guard cable and guardrail repair at various locations in the northern portion of the Central District.       \$550       \$564         Various       5P3003       4/2015       Chevron installation on curves at various locations in the Central District.       \$958       \$933         Various       5P3096       10/2014       Flood repairs at various bridge locations in the Central District.       \$1,248       \$1,134         Various       9P2239       6/2014       Job Order Contracting for guard cable and guardrail repair in the southern portion of the Central District.       \$575       \$575         Various       9P22640       2/2014       Signing and striping improvements at various intersections in the Central District.       \$192       \$139         185       5S3046       3/2015       Pavement and shoulder improvements from Rte. AA to Rte. 8 at Potosi.       \$313       \$306         AA       5L1500F       5/2015       Pavement improvements from Rte. 8 to Rte. 185. Includes Rte. U from Rte. 8 to Rte.       \$1,051       \$839

 $<sup>{\</sup>bf *Includes\ preliminary\ engineering,\ right\ of\ way,\ utilities,\ construction,\ and\ construction\ engineering.}$ 

10/23/2015 **MoDOT** Page 50 of 99

(Dollars are in Thousands)

						ars are ili ilio	
County	Route	Job No.	Award Date	Description of Improvement / Location	Estimate *	Project Cost at Award *	Cost through SFY 2015
Franklin	100	6P1994	2/2013	Widen two lanes to five lanes from west of High Street to west of Rte. 47.	\$10,799	\$8,507	\$8,408
Franklin	100	6S2227	11/2014	Intersection improvements at Rte. MM in Gray Summit.	\$541	\$625	\$636
Franklin	185	6S3010F	3/2015	Pavement improvements from Rte. 100 to Rte. AC.	\$1,507	\$1,292	\$1,205
Franklin	47	6P2348	3/2015	Bridge improvements over Flat Creek.	\$4,032	\$3,645	\$1,197
Franklin	47	6P3019	4/2014	Pavement, shoulders and curve improvements from Rte. 30 to Washington County line.	\$3,478	\$2,590	\$2,453
Franklin	A	6S2194	2/2014	Pavement, shoulder and curve improvements from Rte. 100 to Rte. 47.	\$4,433	\$2,969	\$2,121
Franklin	AT	6S2205	12/2014	Pavement improvements from Rte. 50 to Rte. 100.	\$2,129	\$1,819	\$371
Franklin	Т	6S2228	2/2015	Safety improvements at various locations on Rte. T and Rte. V.	\$696	\$966	\$860

 $<sup>{\</sup>bf *Includes\ preliminary\ engineering,\ right\ of\ way,\ utilities,\ construction,\ and\ construction\ engineering.}$ 

10/23/2015 **MoDOT** Page 51 of 99

(Dollars are in Thousands)

				(DOII)		
Route	Job No.	Award Date	Description of Improvement / Location	Estimate *	Project Cost at Award *	Cost through SFY 2015
ww	6S3010G	3/2015	Pavement improvements from I-44 outer road to end of state maintenance.	\$631	\$549	\$553
21	6P3102	3/2015	Bridge painting at Old Rte. 21/Shady Valley, West Four Ridge Road, and Old Rte. 21/Schenk Road.	\$331	\$323	\$7
61	6S2093	10/2014	Bridge improvements over Glaize Creek south of Rte. M.	\$1,775	\$2,110	\$1,310
67	6P1862	2/2015	Pavement improvements from Rte. A to Rte. JJ and on Rte. 61 from the Rte. 61/67 split to Airport Road.	\$6,679	\$5,319	\$3,040
В	6S3019	4/2014	Pavement, shoulders, and curve improvements from Rte. 30 to Rte. 21.	\$4,302	\$4,445	\$4,023
FF	6\$3011	3/2014	Pavement, shoulders and curve improvements from Rte. 109 to Rte. F.	\$1,905	\$1,964	\$1,865
MM	6S2027B	3/2014	Add turn lanes at Rtes. 30/MM/W, relocate Dulin Creek Road intersection to the east, and construct a new connection to Rte. 30 at Raetta/Wild Cherry Road.	\$4,131	\$4,728	\$4,979
MM	6S2167	3/2014	Pavement improvements from Geerdes Road to Rte. 30 and Rte. W from Rte. 30 to 0.4 mile north of Rte. 30.	\$469	\$655	\$647
	WW 21 61 67 B	WW 6S3010G  21 6P3102  61 6S2093  67 6P1862  B 6S3019  FF 6S3011  MM 6S2027B	WW 6S3010G 3/2015  21 6P3102 3/2015  61 6S2093 10/2014  67 6P1862 2/2015  B 6S3019 4/2014  FF 6S3011 3/2014  MM 6S2027B 3/2014	WW 6S3010G 3/2015 Pavement improvements from I-44 outer road to end of state maintenance.  21 6P3102 3/2015 Bridge painting at Old Rte. 21/Shady Valley, West Four Ridge Road, and Old Rte. 21/Schenk Road.  61 6S2093 10/2014 Bridge improvements over Glaize Creek south of Rte. M.  67 6P1862 2/2015 Pavement improvements from Rte. A to Rte. JJ and on Rte. 61 from the Rte. 61/67 split to Airport Road.  B 6S3019 4/2014 Pavement, shoulders, and curve improvements from Rte. 30 to Rte. 21.  MM 6S2027B 3/2014 Add turn lanes at Rtes. 30/MM/W, relocate Dulin Creek Road intersection to the east, and construct a new connection to Rte. 30 art Raetta/Wild Cherry Road.  MM 6S2167 3/2014 Pavement improvements from Geerdes Road to Rte. 30 and Rte. W from Rte. 30 to	WW 6S3010G 3/2015 Pavement improvements from I-44 outer road to end of state maintenance. \$631  21 6P3102 3/2015 Bridge painting at Old Rte. 21/Shady Valley, West Four Ridge Road, and Old Rte. \$331  61 6S2093 10/2014 Bridge improvements over Glaize Creek south of Rte. M. \$1,775  67 6P1862 2/2015 Pavement improvements from Rte. A to Rte. JJ and on Rte. 61 from the Rte. 61/67 split to Airport Road.  B 6S3019 4/2014 Pavement, shoulders, and curve improvements from Rte. 30 to Rte. 21. \$4,302  FF 6S3011 3/2014 Pavement, shoulders and curve improvements from Rte. 109 to Rte. F. \$1,905  MM 6S2027B 3/2014 Add turn lanes at Rtes. 30/MM/W, relocate Dulin Creek Road intersection to the east, and construct a new connection to Rte. 30 at Raetta/Wild Cherry Road.  MM 6S2167 3/2014 Pavement improvements from Geerdes Road to Rte. 30 and Rte. W from Rte. 30 to \$469	WW         6S3010G         3/2015         Pavement improvements from I-44 outer road to end of state maintenance.         \$631         \$549           21         6P3102         3/2015         Bridge painting at Old Rte. 21/Shady Valley, West Four Ridge Road, and Old Rte.         \$331         \$323           61         6S2093         10/2014         Bridge improvements over Glaize Creek south of Rte. M.         \$1,775         \$2,110           67         6P1862         2/2015         Pavement improvements from Rte. A to Rte. JJ and on Rte. 61 from the Rte. 61/67 split to Airport Road.         \$6,679         \$5,319           B         6S3019         4/2014         Pavement, shoulders, and curve improvements from Rte. 30 to Rte. 21.         \$4,302         \$4,445           FF         6S3011         3/2014         Pavement, shoulders and curve improvements from Rte. 109 to Rte. F.         \$1,905         \$1,964           MM         6S2027B         3/2014         Add turn lanes at Rtes. 30/MM/W, relocate Dulin Creek Road intersection to the east, and construct a new connection to Rte. 30 at Raetta/Wild Cherry Road.         \$4,131         \$4,728           MM         6S2167         3/2014         Pavement improvements from Geerdes Road to Rte. 30 and Rte. W from Rte. 30 to         \$469         \$655

 $<sup>{\</sup>bf *Includes\ preliminary\ engineering,\ right\ of\ way,\ utilities,\ construction,\ and\ construction\ engineering.}$ 

10/23/2015 **MoDOT** Page 52 of 99

(Dollars are in Thousands)

(Dollars are in Thousands)									
County	Route	Job No.	Award Date	Description of Improvement / Location	Estimate *	Project Cost at Award *	Cost through SFY 2015		
Jefferson	NN	6S3005	3/2015	Bridge improvements over Dutch Creek.	\$623	\$700	\$281		
Jefferson	PP	6S3021	6/2013	Pavement, shoulder, and curve improvements from Twin Rivers Road to Rte. 30.	\$997	\$1,059	\$1,011		
Jefferson	W	6S2207	6/2013	Shoulder improvements along two disconnected sections of Rte. W from 0.4 mile north of Rte. 30 to Rte. FF/109; geometric improvements at LaFarge Dr.; and construct left-turn lanes at Twin Rivers Rd., Winnifred Dr., and Byrnesville Rd.	\$6,623	\$7,822	\$7,500		
Jefferson	W	6\$2207B	6/2014	Pavement improvements from south of White Oak School Road to south of Mid-America Drive.	\$862	\$964	\$1,216		
Jefferson	W	6S2207C	6/2014	Pavement improvements in three sections from 0.4 mile north of Rte. 30 to south of Mid-America Dr.; from south of White Oak School Rd. to south of Twin River Rd.; 1000' north of La Farge Dr. to Rte. FF/109 and Rte. 109 from Rte. W/FF to Meramec River.	\$2,599	\$3,346	\$3,181		
Jefferson	Y	6S3010E	2/2015	Pavement, shoulders and curve improvements from Rte. 30 to Rte. 21.	\$4,090	\$4,310	\$615		
Jefferson	Z	3S2009L	3/2014	Pavement, shoulder and curve improvements from east of I-55 to Rte. A.	\$2,738	\$2,919	\$2,628		
St. Charles	364	6U1028	2/2013	Page Avenue extension from Mid Rivers Mall Drive to I-64 (Rte. 40/61).	\$123,506	\$124,186	\$123,729		

 $<sup>{\</sup>bf *Includes\ preliminary\ engineering,\ right\ of\ way,\ utilities,\ construction,\ and\ construction\ engineering.}$ 

10/23/2015 **MoDOT** Page 53 of 99

(Dollars are in Thousands)

370 61	Job No. 6P3006 6P2416	7/2014 7/2013	Description of Improvement / Location  Lighting improvements at Truman Road interchange.	Estimate * \$142	Project Cost at Award * \$116	Cost through SFY 2015 \$108
				\$142	\$116	\$108
61	6P2416	7/2013				
			Pavement improvements from I-70 to the Lincoln County line.	\$1,905	\$1,725	\$1,674
64	612384	6/2015	Pavement improvements on the eastbound lanes from Rte. 94 to the Missouri River.	\$857	\$677	\$18
64	613106	6/2015	Pavement repairs on two discontinuous sections of the eastbound lanes from 0.5 mile east of I-70 to west of Lake St. Louis Blvd; and from 1 mile east of Rte. DD to 0.5 mile west of Rte. K.	\$217	\$178	\$17
64	6P2275	4/2014	Pavement improvements (westbound lanes only) from east of Rte. DD to west of Rte. N.	\$546	\$582	\$579
64	6S3074	8/2014	Ramp, intersection and outer road improvements at Rte. K and Rte. 94.	\$321	\$514	\$659
70	612276	12/2014	Pavement improvements from Rte. K to Rte. C.	\$3,604	\$2,960	\$412
70	612324	11/2011	Bridge improvements at Fifth Street (westbound only).	\$784	\$359	\$351
	64	64 6P2275 64 6S3074 70 6l2276	64 6P2275 4/2014 64 6S3074 8/2014 70 6I2276 12/2014	east of I-70 to west of Lake St. Louis Blvd; and from 1 mile east of Rte. DD to 0.5 mile west of Rte. K.  64 6P2275 4/2014 Pavement improvements (westbound lanes only) from east of Rte. DD to west of Rte. N.  64 6S3074 8/2014 Ramp, intersection and outer road improvements at Rte. K and Rte. 94.  70 6I2276 12/2014 Pavement improvements from Rte. K to Rte. C.	east of I-70 to west of Lake St. Louis Blvd; and from 1 mile east of Rte. DD to 0.5 mile west of Rte. K.  64 6P2275 4/2014 Pavement improvements (westbound lanes only) from east of Rte. DD to west of Rte. N.  64 6S3074 8/2014 Ramp, intersection and outer road improvements at Rte. K and Rte. 94.  70 6I2276 12/2014 Pavement improvements from Rte. K to Rte. C. \$3,604	east of I-70 to west of Lake St. Louis Blvd; and from 1 mile east of Rte. DD to 0.5 mile west of Rte. K.  64 6P2275 4/2014 Pavement improvements (westbound lanes only) from east of Rte. DD to west of Rte. N.  64 6S3074 8/2014 Ramp, intersection and outer road improvements at Rte. K and Rte. 94.  70 6I2276 12/2014 Pavement improvements from Rte. K to Rte. C.  \$3,604 \$2,960

 $<sup>{\</sup>bf *Includes\ preliminary\ engineering,\ right\ of\ way,\ utilities,\ construction,\ and\ construction\ engineering.}$ 

10/23/2015 **MoDOT** Page 54 of 99

(Dollars are in Thousands)

Route 70	<b>Job No.</b> 6l2412	Award Date 2/2013	Description of Improvement / Location	Estimate *	Project Cost at Award *	Cost through SFY 2015
70	612412	2/2013	lateral and a improvement of Mid Divers Mall Drive and Dtc. 70			
			Interchange improvements at Mid Rivers Mall Drive and Rte. 79.	\$10,961	\$10,342	\$11,688
70	6l2412B	2/2013	Construct a fifth lane on westbound I-70 from Mid Rivers Mall Drive to Rte. 79.	\$5,655	\$3,697	\$3,422
70	6S3010B	2/2013	Pavement improvements on outer roads of I-70.	\$606	\$500	\$640
94	3S2009K	2/2015	Shoulder and curve improvements from Rte. H/Rte. 94 intersection to Rte. H/J intersection.	\$2,457	\$2,447	\$470
94	6P2329	3/2015	Pavement, shoulder and curve improvements from Rte. 47 to Rte. D.	\$9,608	\$7,920	\$583
94	6P2330	3/2015	Raise grade and add shoulders from 0.7 mile west of Terry Road to Terry Road.	\$1,575	\$1,017	\$183
D	6S2192C	6/2013	Pavement, shoulder and curve improvements from Rte. Z to Rte. 94.	\$1,251	\$1,781	\$1,634
D	6S3018	6/2013	Pavement, shoulder, and curve improvements from Rte. T to Rte. Z.	\$3,104	\$2,491	\$2,517
	70 94 94 D	70 6S3010B  94 3S2009K  94 6P2329  94 6P2330  D 6S2192C	70 6S3010B 2/2013  94 3S2009K 2/2015  94 6P2329 3/2015  94 6P2330 3/2015  D 6S2192C 6/2013	70 6S3010B 2/2013 Pavement improvements on outer roads of I-70.  94 3S2009K 2/2015 Shoulder and curve improvements from Rte. H/Rte. 94 intersection to Rte. H/J intersection.  94 6P2329 3/2015 Pavement, shoulder and curve improvements from Rte. 47 to Rte. D.  94 6P2330 3/2015 Raise grade and add shoulders from 0.7 mile west of Terry Road to Terry Road.  D 6S2192C 6/2013 Pavement, shoulder and curve improvements from Rte. Z to Rte. 94.	70 6S3010B 2/2013 Pavement improvements on outer roads of I-70. \$606  94 3S2009K 2/2015 Shoulder and curve improvements from Rte. H/Rte. 94 intersection to Rte. H/J intersection. \$2,457  94 6P2329 3/2015 Pavement, shoulder and curve improvements from Rte. 47 to Rte. D. \$9,608  94 6P2330 3/2015 Raise grade and add shoulders from 0.7 mile west of Terry Road to Terry Road. \$1,575  D 6S2192C 6/2013 Pavement, shoulder and curve improvements from Rte. Z to Rte. 94. \$1,251	70       6S3010B       2/2013       Pavement improvements on outer roads of I-70.       \$606       \$500         94       3S2009K       2/2015       Shoulder and curve improvements from Rte. H/Rte. 94 intersection to Rte. H/J intersection.       \$2,457       \$2,447         94       6P2329       3/2015       Pavement, shoulder and curve improvements from Rte. 47 to Rte. D.       \$9,608       \$7,920         94       6P2330       3/2015       Raise grade and add shoulders from 0.7 mile west of Terry Road to Terry Road.       \$1,575       \$1,017         D       6S2192C       6/2013       Pavement, shoulder and curve improvements from Rte. Z to Rte. 94.       \$1,251       \$1,781

 $<sup>{\</sup>bf *Includes\ preliminary\ engineering,\ right\ of\ way,\ utilities,\ construction,\ and\ construction\ engineering.}$ 

10/23/2015 **MoDOT** Page 55 of 99

(Dollars are in Thousands)

Route	Job No.	Award Date	Description of Improvement / Location	Estimate *	Project Cost	Cost through
			2000 paon or improvement, 2000 m	201111010	at Award *	SFY 2015
DD	6S2310B	6/2013	Pavement, shoulder and curve improvements from 2 miles north of Rte. D to Rte. 94.	\$2,115	\$1,886	\$2,118
N	6S2328	4/2014	Pavement, shoulder, and curve improvements from Rte. Z to Sommers Road.	\$4,050	\$2,693	\$1,201
N	6S3028	4/2014	Shoulder and curve improvements from Rte. T to Rte. Z.	\$3,492	\$3,934	\$3,934
P	6S2088	3/2015	Replace culverts east and west of Parr Road intersection.	\$1,037	\$1,108	\$512
Various	6l3011	4/2013	Job Order Contracting for guardrail repair on various routes and various locations throughout St. Charles County.	\$288	\$286	\$308
Various	6S3058	4/2015	Job Order Contracting for guardrail repair at various locations in St. Charles County.	\$328	\$322	\$1
Z	6S2322	6/2013	Pavement and shoulder improvements from I-70 to Rte. D.	\$2,752	\$2,738	\$2,790
Z	6S3047	6/2015	Intersection improvements at I-70 westbound ramps and north outer road.	\$1,342	\$1,081	\$116
	N N P Various	N 6S2328  N 6S3028  P 6S2088  Various 6I3011  Various 6S3058  Z 6S2322	N 6S2328 4/2014  N 6S3028 4/2014  P 6S2088 3/2015  Various 6I3011 4/2013  Various 6S3058 4/2015  Z 6S2322 6/2013	N 6S2328 4/2014 Pavement, shoulder, and curve improvements from Rte. Z to Sommers Road.  N 6S3028 4/2014 Shoulder and curve improvements from Rte. T to Rte. Z.  P 6S2088 3/2015 Replace culverts east and west of Parr Road intersection.  Various 6I3011 4/2013 Job Order Contracting for guardrail repair on various routes and various locations throughout St. Charles County.  Various 6S3058 4/2015 Job Order Contracting for guardrail repair at various locations in St. Charles County.  Z 6S2322 6/2013 Pavement and shoulder improvements from I-70 to Rte. D.	N 6S2328 4/2014 Pavement, shoulder, and curve improvements from Rte. Z to Sommers Road. \$4,050  N 6S3028 4/2014 Shoulder and curve improvements from Rte. T to Rte. Z. \$3,492  P 6S2088 3/2015 Replace culverts east and west of Parr Road intersection. \$1,037  Various 6I3011 4/2013 Job Order Contracting for guardrail repair on various routes and various locations throughout St. Charles County. \$288  Various 6S3058 4/2015 Job Order Contracting for guardrail repair at various locations in St. Charles County. \$328  Z 6S2322 6/2013 Pavement and shoulder improvements from I-70 to Rte. D. \$2,752	N         6S2328         4/2014         Pavement, shoulder, and curve improvements from Rte. Z to Sommers Road.         \$4,050         \$2,693           N         6S3028         4/2014         Shoulder and curve improvements from Rte. T to Rte. Z.         \$3,492         \$3,934           P         6S2088         3/2015         Replace culverts east and west of Parr Road intersection.         \$1,037         \$1,108           Various         6I3011         4/2013         Job Order Contracting for guardrail repair on various routes and various locations throughout St. Charles County.         \$288         \$286           Various         6S3058         4/2015         Job Order Contracting for guardrail repair at various locations in St. Charles County.         \$328         \$322           Z         6S2322         6/2013         Pavement and shoulder improvements from I-70 to Rte. D.         \$2,752         \$2,738

 $<sup>{\</sup>bf *Includes\ preliminary\ engineering,\ right\ of\ way,\ utilities,\ construction,\ and\ construction\ engineering.}$ 

10/23/2015 **MoDOT** Page 56 of 99

(Dollars are in Thousands)

Route	Job No.	Award Date	Description of Improvement / Location	Estimate *	Project Cost	Cost through
			2000 piloti oi improvenienti accountini	Louinato	at Award *	SFY 2015
100	6S2085	6/2014	Pavement improvements from Rte. 141 to Westglen Farms Drive.	\$9,454	\$11,522	\$7,174
100	6S2429	6/2014	Great Street improvements from Rte. 141 to Westglen Farms Drive.	\$5,975	\$6,616	\$2,635
100	6S3082	7/2014	Installation of flashing yellow arrows to existing traffic signals on Rtes. 100, 366, 340 and 61/67.	\$528	\$393	\$366
109	6S2046B	6/2013	Intersection improvements at Pond Grover Loop.	\$647	\$530	\$651
109	6S2046C	6/2013	Widen from three to five lanes with bicycle and pedestrian facilities from Rte. 100 to Clayton Road.	\$5,473	\$4,630	\$5,077
109	6\$3073	3/2015	Capacity improvements to add dual left turn lanes at 4th Street.	\$378	\$183	\$37
115	6S2428	4/2014	Great Street improvements from Hanley Road to Rte. U.	\$13,833	\$12,335	\$7,212
141	6P3016	6/2014	Add eastbound and westbound dual left turn lanes at the I-64 intersection.	\$3,687	\$4,333	\$2,683
	100 100 109 109	100 6S2429  100 6S3082  109 6S2046B  109 6S3073  115 6S2428	100 6S2429 6/2014  100 6S3082 7/2014  109 6S2046B 6/2013  109 6S2046C 6/2013  109 6S3073 3/2015  115 6S2428 4/2014	100 6S2429 6/2014 Great Street improvements from Rte. 141 to Westglen Farms Drive.  100 6S3082 7/2014 Installation of flashing yellow arrows to existing traffic signals on Rtes. 100, 366, 340 and 61/67.  109 6S2046B 6/2013 Intersection improvements at Pond Grover Loop.  109 6S2046C 6/2013 Widen from three to five lanes with bicycle and pedestrian facilities from Rte. 100 to Clayton Road.  109 6S3073 3/2015 Capacity improvements to add dual left turn lanes at 4th Street.	100       6S2429       6/2014       Great Street improvements from Rte. 141 to Westglen Farms Drive.       \$5,975         100       6S3082       7/2014       Installation of flashing yellow arrows to existing traffic signals on Rtes. 100, 366, 340 and 61/67.       \$528         109       6S2046B       6/2013       Intersection improvements at Pond Grover Loop.       \$647         109       6S2046C       6/2013       Widen from three to five lanes with bicycle and pedestrian facilities from Rte. 100 to Clayton Road.       \$5,473         109       6S3073       3/2015       Capacity improvements to add dual left turn lanes at 4th Street.       \$378         115       6S2428       4/2014       Great Street improvements from Hanley Road to Rte. U.       \$13,833	100   6S2429   6/2014   Great Street improvements from Rte. 141 to Westglen Farms Drive.   \$5,975   \$6,616     100   6S3082   7/2014   Installation of flashing yellow arrows to existing traffic signals on Rtes. 100, 366, 340   \$528   \$393     109   6S2046B   6/2013   Intersection improvements at Pond Grover Loop.   \$647   \$530     109   6S2046C   6/2013   Widen from three to five lanes with bicycle and pedestrian facilities from Rte. 100 to Clayton Road.   \$4,630     109   6S3073   3/2015   Capacity improvements to add dual left turn lanes at 4th Street.   \$378   \$183     115   6S2428   4/2014   Great Street improvements from Hanley Road to Rte. U.   \$13,833   \$12,335

 $<sup>{\</sup>bf *Includes\ preliminary\ engineering,\ right\ of\ way,\ utilities,\ construction,\ and\ construction\ engineering.}$ 

10/23/2015 **MoDOT** Page 57 of 99

(Dollars are in Thousands)

	(Dollars are III Thousands)									
County	Route	Job No.	Award Date	Description of Improvement / Location	Estimate *	Project Cost at Award *	Cost through SFY 2015			
St. Louis	141	6S3007	3/2015	Pavement improvements from Clayton Road to I-64 south outer road.	\$955	\$1,019	\$77			
St. Louis	141	6U0807C	6/2014	Add auxiliary lanes and turn lanes from Rte. 40/I-64 to St. Luke's Hospital Drive.	\$2,991	\$3,622	\$2,582			
St. Louis	170	612382	6/2014	Pavement improvements from I-270 to Rte. D.	\$5,668	\$6,183	\$3,854			
St. Louis	170	613014	4/2014	Pavement and bridge improvements from Rte. D to north of I-64.	\$4,081	\$4,257	\$2,805			
St. Louis	180	6S3009	4/2015	Pedestrian improvements and ADA accommodations near Rte. 67.	\$178	\$280	\$77			
St. Louis	231	6P2291	3/2015	Installation of lighting facilities at Fine Road.	\$135	\$59	\$16			
St. Louis	270	6l1896B	3/2015	Demolition of pedestrian bridge over I-270 at McCluer High School between Rte. N and Washington Street.	\$136	\$153	\$6			
St. Louis	270	6l1896C	3/2015	Bridge rehabilitation at the Rte. N interchange.	\$1,889	\$1,818	\$96			

 $<sup>{\</sup>bf *Includes\ preliminary\ engineering,\ right\ of\ way,\ utilities,\ construction,\ and\ construction\ engineering.}$ 

10/23/2015 **MoDOT** Page 58 of 99

(Dollars are in Thousands)

				(DOING		
Route	Job No.	Award Date	Description of Improvement / Location	Estimate *	Project Cost at Award *	Cost through SFY 2015
270	6l2010D	3/2012	Capacity and pavement improvements, pavement and shoulder widening and soundwalls from north of I-44 to south of Rte. 100.	\$12,963	\$12,435	\$14,861
270	6l2233B	3/2015	Bridge rehabilitation at the Rte. AC interchange.	\$1,608	\$1,684	\$81
270	6l3013	12/2014	Pavement improvements from I-70 to I-170.	\$3,995	\$4,865	\$669
270	6l3107	6/2015	Pavement improvements from Rte. D to I-255.	\$264	\$261	\$0
270	613108	6/2015	High friction surface treatment on westbound Rte. 364 to southbound I-270 ramp and eastbound Rte. 364 to northbound I-270 ramp.	\$181	\$154	\$0
270	6P2376	6/2014	Intersection improvements at the entrance ramp from Dunn Road to westbound I-270 west of Bellefontaine Road.	\$1,366	\$1,377	\$1,437
30	6Q3076	9/2014	Installation of Intelligent Transportation Systems devices between I-270 and Rte. B/NN.	\$1,022	\$817	\$341
30	6S3081	7/2014	Installation of flashing yellow arrows to existing traffic signals on Rtes. 30, 231, 180, 47 and 50.	\$565	\$475	\$412
	270 270 270 270 270	270 6I2010D  270 6I2233B  270 6I3013  270 6I3107  270 6I3108  270 6P2376  30 6Q3076	270 6l2010D 3/2012  270 6l2233B 3/2015  270 6l3013 12/2014  270 6l3107 6/2015  270 6l3108 6/2015  270 6P2376 6/2014  30 6Q3076 9/2014	270 6I2233B 3/2015 Bridge rehabilitation at the Rte. AC interchange.  270 6I3013 12/2014 Pavement improvements from I-70 to I-170.  270 6I3107 6/2015 Pavement improvements from Rte. D to I-255.  270 6I3108 6/2015 High friction surface treatment on westbound Rte. 364 to southbound I-270 ramp and eastbound Rte. 364 to northbound I-270 ramp.  270 6P2376 6/2014 Intersection improvements at the entrance ramp from Dunn Road to westbound I-270 west of Bellefontaine Road.  30 6Q3076 9/2014 Installation of Intelligent Transportation Systems devices between I-270 and Rte. B/NN.	270   612010D   3/2012   Capacity and pavement improvements, pavement and shoulder widening and soundwalls from north of I-44 to south of Rte. 100.   \$12,963	270   6 2010D   3/2012   Capacity and pavement improvements, pavement and shoulder widening and soundwalls from north of I-44 to south of Rte. 100.   \$12,963   \$12,435     270   6 2233B   3/2015   Bridge rehabilitation at the Rte. AC interchange.   \$1,608   \$1,608   \$1,684     270   6 3013   12/2014   Pavement improvements from I-70 to I-170.   \$3,995   \$4,865     270   6 3107   6/2015   Pavement improvements from Rte. D to I-255.   \$264   \$261     270   6 3108   6/2015   High friction surface treatment on westbound Rte. 364 to southbound I-270 ramp and eastbound Rte. 364 to northbound I-270 ramp.   \$1,366   \$1,377     270   6P2376   6/2014   Intersection improvements at the entrance ramp from Dunn Road to westbound I-270   \$1,366   \$1,377     30   6O3076   9/2014   Installation of Intelligent Transportation Systems devices between I-270 and Rte.   \$1,022   \$817     30   6O3076   7/2014   Installation of Intelligent Transportation Systems devices between I-270 and Rte.   \$1,022   \$817     30   6O3076   7/2014   Installation of Intelligent Transportation Systems devices between I-270 and Rte.   \$1,022   \$817     30   6O3076   7/2014   Installation of Intelligent Transportation Systems devices between I-270 and Rte.   \$1,022   \$817     30   6O3076   7/2014   Installation of Intelligent Transportation Systems devices between I-270 and Rte.   \$1,022   \$817     30   6O3076   7/2014   Installation of Intelligent Transportation Systems devices between I-270 and Rte.   \$1,022   \$817     30   6O3076   7/2014   Installation of Intelligent Transportation Systems devices between I-270 and Rte.   \$1,022   \$817     30   6O3076   7/2014   Installation of Intelligent Transportation Systems devices between I-270 and Rte.   \$1,022   \$1,022   \$1,022   \$1,023   \$1,023   \$1,023   \$1,023   \$1,023   \$1,023   \$1,023   \$1,033   \$1

 $<sup>{\</sup>bf *Includes\ preliminary\ engineering,\ right\ of\ way,\ utilities,\ construction,\ and\ construction\ engineering.}$ 

10/23/2015 **MoDOT** Page 59 of 99

(Dollars are in Thousands)

340 340	Job No. 6P2422 6P2422B	3/2014 3/2014	Description of Improvement / Location  Pavement improvements from Rte. 67 to east of Dielman Road.	Estimate * \$921	Project Cost at Award * \$937	Cost through SFY 2015 \$1,077
			Pavement improvements from Rte. 67 to east of Dielman Road.	\$921	\$937	\$1,077
340	6P2422B	3/2014			1	
			ADA and sidewalk improvements from Warson Road to Dielman Industrial Drive.	\$1,478	\$1,161	\$1,149
340	6S1872	4/2015	Pavement improvements from Ballas Road to Rte. 67 (Lindbergh Boulevard).	\$4,541	\$3,848	\$161
340	6S1872B	4/2015	Add raised medians, lighting and landscaping between New Ballas Rd. and Craig Rd.	\$410	\$550	\$1
340	6S2426	3/2015	Pavement improvements from I-170 to Ferguson Avenue.	\$1,482	\$1,463	\$254
340	6\$3014	3/2015	Capacity improvements to add dual left turn lanes along northbound Rte. 340 at the westbound I-64 on-ramp.	\$741	\$461	\$154
364	6P3002	4/2015	Bridge improvements at the Creve Coeur Lake.	\$2,467	\$1,894	\$204
44	611891	5/2015	Improvements on eastbound and westbound bridges over the Meramec River.	\$3,017	\$2,250	\$128
	364	364 6P3002	364 6P3002 4/2015	westbound İ-64 on-ramp.  364 6P3002 4/2015 Bridge improvements at the Creve Coeur Lake.	westbound I-64 on-ramp.  364 6P3002 4/2015 Bridge improvements at the Creve Coeur Lake. \$2,467	westbound i-64 on-ramp.  364 6P3002 4/2015 Bridge improvements at the Creve Coeur Lake. \$2,467 \$1,894

 $<sup>{\</sup>bf *Includes\ preliminary\ engineering,\ right\ of\ way,\ utilities,\ construction,\ and\ construction\ engineering.}$ 

10/23/2015 **MoDOT** Page 60 of 99

(Dollars are in Thousands)

						ars are iii iiio	
County	Route	Job No.	Award Date	Description of Improvement / Location	Estimate *	Project Cost at Award *	Cost through SFY 2015
St. Louis	44	612168	4/2014	Bridge painting and maintenance improvements at four locations from Mraz overpass to Rte. 141.	\$2,861	\$3,004	\$3,037
St. Louis	44	6l3034B	6/2015	Pavement and bridge improvements from Murdoch Avenue to Hampton Avenue.	\$17,977	\$11,192	\$398
St. Louis	44	613105	9/2014	Bridge repair and painting at Maritz Entrance.	\$868	\$707	\$742
St. Louis	44	6Q2039	4/2014	ITS operation and expansion on I-44, add Dynamic Message Sign on I-70 near Rte. 370 and add uninterrupted power supplies to ITS communication nodes throughout the St. Louis District.	\$3,475	\$2,561	\$2,036
St. Louis	50	6S3103	5/2015	Concrete bridge deck overlay replacement over BNSF Railroad 0.2 mile west of I-55.	\$732	\$617	\$19
St. Louis	61	6S3104	5/2015	Epoxy polymer bridge deck overlay over I-255.	\$240	\$237	\$7
St. Louis	64	612381	9/2014	Pavement improvements from Rte. 340 to Ballas Road.	\$5,297	\$9,273	\$553
St. Louis	64	612434	9/2014	Capacity improvements from Rte. 340 to I-270.	\$27,561	\$26,664	\$7,997

 $<sup>{\</sup>bf *Includes\ preliminary\ engineering,\ right\ of\ way,\ utilities,\ construction,\ and\ construction\ engineering.}$ 

10/23/2015 **MoDOT** Page 61 of 99

(Dollars are in Thousands)

Route 64	<b>Job No.</b> 613056	Award Date	Description of Improvement / Location	Estimate *	Project Cost at Award *	Cost through
64	613056				at Award	SFY 2015
	013030	12/2013	Replace bridge at Chesterfield Parkway West. Economic Development project for capacity improvement for RGA development.	\$6,105	\$4,729	\$4,729
64	6P1436	7/2012	Construct new Boone Bridge and improve capacity from Rte. 94 to Spirit of St. Louis Boulevard.	\$130,615	\$132,793	\$102,417
64	6Q3084	9/2014	Installation of dynamic message signs on I-64 between Rte. 340 and Mason and on I-44 between Jamison and Rte. 109.	\$934	\$705	\$588
67	6S1957	3/2015	Pavement improvements from Elm Grove to south of Norfolk Southern Railroad overpass.	\$1,594	\$624	\$48
67	6S3080	9/2014	Signal improvements from Quailways Drive to Litzinger Road.	\$624	\$574	\$189
70	612004	11/2011	Bridge improvements at Earth City Expressway.	\$998	\$730	\$728
70	612005	11/2011	Bridge improvements on westbound Blanchette Bridge over the Missouri River.	\$68,134	\$71,482	\$70,634
70	612232	3/2015	Bridge improvements at the I-270 directional interchanges.	\$11,476	\$8,899	\$577
	64 67 70	64 6Q3084 67 6S1957 67 6S3080 70 6I2004	64 6Q3084 9/2014 67 6S1957 3/2015 67 6S3080 9/2014 70 6I2004 11/2011 70 6I2005 11/2011	Boulevard.  64 6Q3084 9/2014 Installation of dynamic message signs on I-64 between Rte. 340 and Mason and on I-44 between Jamison and Rte. 109.  67 6S1957 3/2015 Pavement improvements from Elm Grove to south of Norfolk Southern Railroad overpass.  67 6S3080 9/2014 Signal improvements from Quailways Drive to Litzinger Road.  70 6I2004 11/2011 Bridge improvements at Earth City Expressway.  70 6I2005 11/2011 Bridge improvements on westbound Blanchette Bridge over the Missouri River.	Boulevard.  64 6Q3084 9/2014 Installation of dynamic message signs on I-64 between Rte. 340 and Mason and on I- 44 between Jamison and Rte. 109.  67 6S1957 3/2015 Pavement improvements from Elm Grove to south of Norfolk Southern Railroad overpass.  67 6S3080 9/2014 Signal improvements from Quailways Drive to Litzinger Road.  70 6I2004 11/2011 Bridge improvements at Earth City Expressway.  \$998  70 6I2005 11/2011 Bridge improvements on westbound Blanchette Bridge over the Missouri River. \$68,134	Boulevard.  64 6Q3084 9/2014 Installation of dynamic message signs on I-64 between Rte. 340 and Mason and on I- 44 between Jamison and Rte. 109.  67 6S1957 3/2015 Pavement improvements from Elm Grove to south of Norfolk Southern Railroad overpass.  67 6S3080 9/2014 Signal improvements from Quailways Drive to Litzinger Road.  574 \$574  70 6I2004 11/2011 Bridge improvements at Earth City Expressway.  588,134 \$71,482

 $<sup>{\</sup>bf *Includes\ preliminary\ engineering,\ right\ of\ way,\ utilities,\ construction,\ and\ construction\ engineering.}$ 

10/23/2015 **MoDOT** Page 62 of 99

(Dollars are in Thousands)

Route	Job No.	Award Date	Description of Improvement / Location	Estimate *	Project Cost at Award *	Cost through SFY 2015
70	612383	3/2015	Pavement improvements from Fee Fee Road to east of I-170.	\$3,008	\$2,010	\$116
D	6S3008	5/2015	Capacity improvements to add eastbound and westbound auxiliary lane from Schuetz Road to Ball Drive.	\$3,100	\$3,427	\$152
James S. McDonnel I Blvd.	6S3085	7/2014	Signal and intersection improvements at McDonnell Boulevard and Brown Road.	\$265	\$296	\$406
Kress Road	6S2046D	6/2013	Pond-Grover Loop Road extension west of Rte. 109.	\$1,453	\$715	\$743
U	6S2432	3/2014	Pavement improvements from West Florissant Avenue to Woodrow Avenue.	\$666	\$751	\$820
100	6S1823	3/2015	Pavement and ADA facilities improvements from Spring Avenue east to I-55.	\$1,201	\$1,163	\$75
115	6S3016	3/2014	Replace signals and upgrade signal detection at various intersections from Kingshighway to Goodfellow in the city of St. Louis.	\$1,776	\$1,178	\$1,171
180	6S3043	4/2014	ADA improvements from the St. Louis City limits to Rte. D.	\$626	\$499	\$451
	James S. McDonnel I Blvd.  Kress Road  U  100	70 6I2383  D 6S3008  James S. McDonnel I Blvd.  Kress Road  U 6S2432  100 6S1823	70 6I2383 3/2015  D 6S3008 5/2015  James S. McDonnel I Blvd.  Kress Road 6S2046D 6/2013  U 6S2432 3/2014  100 6S1823 3/2015	70 6l2383 3/2015 Pavement improvements from Fee Fee Road to east of I-170.  D 6S3008 5/2015 Capacity improvements to add eastbound and westbound auxiliary lane from Schuetz Road to Ball Drive.  James S. McDonnel I Blvd.  Kress Road 6S2046D 6/2013 Pond-Grover Loop Road extension west of Rte. 109.  U 6S2432 3/2014 Pavement improvements from West Florissant Avenue to Woodrow Avenue.  100 6S1823 3/2015 Pavement and ADA facilities improvements from Spring Avenue east to I-55.  115 6S3016 3/2014 Replace signals and upgrade signal detection at various intersections from Kingshighway to Goodfellow in the city of St. Louis.	70 6l2383 3/2015 Pavement improvements from Fee Fee Road to east of I-170. \$3,008  D 6S3008 5/2015 Capacity improvements to add eastbound and westbound auxiliary lane from Schuetz Road to Ball Drive. \$3,100  James S. 6S3085 7/2014 Signal and intersection improvements at McDonnell Boulevard and Brown Road. \$265  Kress Road 6S2046D 6/2013 Pond-Grover Loop Road extension west of Rte. 109. \$1,453  U 6S2432 3/2014 Pavement improvements from West Florissant Avenue to Woodrow Avenue. \$666  100 6S1823 3/2015 Pavement and ADA facilities improvements from Spring Avenue east to I-55. \$1,201  115 6S3016 3/2014 Replace signals and upgrade signal detection at various intersections from \$1,776	At Award *

 $<sup>{\</sup>bf *Includes\ preliminary\ engineering,\ right\ of\ way,\ utilities,\ construction,\ and\ construction\ engineering.}$ 

10/23/2015 **MoDOT** Page 63 of 99

(Dollars are in Thousands)

44 44	<b>Job No.</b> 6l2413	Award Date 7/2013	Description of Improvement / Location  Infrastructure improvements related to Jefferson National Expansion Memorial Park from Poplar St. Br. to Broadway and Memorial Dr. from Illinois ramps to Washington Ave.	<b>Estimate</b> * \$23,157	Project Cost at Award * \$16,932	Cost through SFY 2015 \$15,973
		7/2013	from Poplar St. Br. to Broadway and Memorial Dr. from Illinois ramps to Washington	\$23,157	\$16,932	\$15,973
44	6l2413B					
		7/2013	Rebuild I-70 ramps with Washington Avenue and city street improvements from Washington Avenue to MLK Bridge.	\$13,995	\$16,118	\$14,304
44	613032	8/2014	Bridge rehabilitation over I-44 at Compton Avenue.	\$2,008	\$2,338	\$2,202
44	6l3034C	6/2015	Pavement and bridge improvements from Hampton Avenue to west of Kingshighway Boulevard.	\$3,474	\$4,235	\$29
55	6l3026B	4/2014	Bridge improvements on the westbound Poplar Street bridge over the Mississippi River.	\$6,385	\$9,865	\$7,467
64	611248	12/2012	Replace Newstead Ave., Tower Grove Ave., Taylor Ave. and Boyle Ave. bridges, pavement improvements, auxiliary lanes at Tower Grove Ave. and add ramps from Kingshighway to Sarah St.	\$26,436	\$21,533	\$22,478
64	6l2377B	4/2014	Replace Poplar Street Bridge interchange.	\$27,101	\$20,505	\$17,100
D	6P3042	4/2014	Signal and ADA improvements from St. Louis City limits to Tucker Avenue.	\$884	\$674	\$801
	55 64	44 6I3034C  55 6I3026B  64 6I1248	44 6I3034C 6/2015  55 6I3026B 4/2014  64 6I1248 12/2012  64 6I2377B 4/2014	44 6I3034C 6/2015 Pavement and bridge improvements from Hampton Avenue to west of Kingshighway Boulevard.  55 6I3026B 4/2014 Bridge improvements on the westbound Poplar Street bridge over the Mississippi River.  64 6I1248 12/2012 Replace Newstead Ave., Tower Grove Ave., Taylor Ave. and Boyle Ave. bridges, pavement improvements, auxiliary lanes at Tower Grove Ave. and add ramps from Kingshighway to Sarah St.  64 6I2377B 4/2014 Replace Poplar Street Bridge interchange.	44 6I3034C 6/2015 Pavement and bridge improvements from Hampton Avenue to west of Kingshighway \$3,474  55 6I3026B 4/2014 Bridge improvements on the westbound Poplar Street bridge over the Mississippi River. \$6,385  64 6I1248 12/2012 Replace Newstead Ave., Tower Grove Ave., Taylor Ave. and Boyle Ave. bridges, pavement improvements, auxiliary lanes at Tower Grove Ave. and add ramps from Kingshighway to Sarah St.  64 6I2377B 4/2014 Replace Poplar Street Bridge interchange. \$27,101	44 6l3034C 6/2015 Pavement and bridge improvements from Hampton Avenue to west of Kingshighway \$3,474 \$4,235  55 6l3026B 4/2014 Bridge improvements on the westbound Poplar Street bridge over the Mississippi \$6,385 \$9,865  64 6l1248 12/2012 Replace Newstead Ave., Tower Grove Ave., Taylor Ave. and Boyle Ave. bridges, pavement improvements, auxiliary lanes at Tower Grove Ave. and add ramps from Kingshighway to Sarah St.  64 6l2377B 4/2014 Replace Poplar Street Bridge interchange. \$27,101 \$20,505

 $<sup>{\</sup>bf *Includes\ preliminary\ engineering,\ right\ of\ way,\ utilities,\ construction,\ and\ construction\ engineering.}$ 

10/23/2015 **MoDOT** Page 64 of 99

(Dollars are in Thousands)

			<del>-</del>		ars are in Tho	,
Route	Job No.	Award Date	Description of Improvement / Location	Estimate *	Project Cost at Award *	Cost through SFY 2015
D	6S2212	5/2015	Safety and signal improvements at 14th Street, Jefferson Street, Martin Luther King Drive and Pendleton.	\$1,508	\$1,133	\$125
D	6S2213	5/2015	Signal, lighting and ADA facilities improvements at Hamilton Avenue, Goodfellow Boulevard and Whittier Street.	\$1,229	\$669	\$62
D	6S3079	3/2015	Replace signals and upgrade signal detection at various intersections from Grand Boulevard to Kingshighway Boulevard.	\$2,337	\$1,388	\$152
Various	0 3001	3/2015	Job Order Contracting for concrete pavement repair at various interstate locations in the St. Louis District.	\$643	\$660	\$340
Various	0l3001J	3/2015	Job Order Contracting for asphalt pavement repair at various interstate locations in Franklin and Jefferson Counties.	\$643	\$660	\$0
Various	0l3001K	3/2015	Job Order Contracting for asphalt pavement repair at various interstate locations in St. Charles and St. Louis Counties and St. Louis City.	\$857	\$880	\$8
Various	2l2165K	3/2013	Job Order Contracting for pavement repair (concrete) at various interstate locations in the St. Louis metro area.	\$643	\$660	\$1,695
Various	613003	6/2014	Job Order Contracting for guard cable repair on various routes and locations in the St. Louis District.	\$577	\$573	\$237
	D D Various Various Various	D 6S2212  D 6S2213  D 6S3079  Various 0I3001I  Various 0I3001K  Various 2I2165K	D 6S2212 5/2015  D 6S2213 5/2015  D 6S3079 3/2015  Various 0I3001I 3/2015  Various 0I3001J 3/2015  Various 2I2165K 3/2013	D 6S2212 5/2015 Safety and signal improvements at 14th Street, Jefferson Street, Martin Luther King Drive and Pendleton.  D 6S2213 5/2015 Signal, lighting and ADA facilities improvements at Hamilton Avenue, Goodfellow Boulevard and Whittier Street.  D 6S3079 3/2015 Replace signals and upgrade signal detection at various intersections from Grand Boulevard to Kingshighway Boulevard.  Various 0I30011 3/2015 Job Order Contracting for concrete pavement repair at various interstate locations in the St. Louis District.  Various 0I3001J 3/2015 Job Order Contracting for asphalt pavement repair at various interstate locations in Franklin and Jefferson Counties.  Various 0I3001K 3/2015 Job Order Contracting for asphalt pavement repair at various interstate locations in St. Charles and St. Louis Counties and St. Louis City.  Various 6I3003 6/2014 Job Order Contracting for guard cable repair on various routes and locations in the St.	D 6S2212 5/2015 Safety and signal improvements at 14th Street, Jefferson Street, Martin Luther King Drive and Pendleton.  D 6S2213 5/2015 Signal, lighting and ADA facilities improvements at Hamilton Avenue, Goodfellow \$1,229  D 6S3079 3/2015 Replace signals and upgrade signal detection at various intersections from Grand Boulevard to Kingshighway Boulevard.  Various 0l30011 3/2015 Job Order Contracting for concrete pavement repair at various interstate locations in the St. Louis District.  Various 0l3001J 3/2015 Job Order Contracting for asphalt pavement repair at various interstate locations in Franklin and Jefferson Counties.  Various 0l3001K 3/2015 Job Order Contracting for asphalt pavement repair at various interstate locations in St. Charles and St. Louis Counties and St. Louis City.  Various 6l3003 6/2014 Job Order Contracting for pavement repair (concrete) at various interstate locations in \$643	D 6S2212 5/2015 Safety and signal improvements at 14th Street, Jefferson Street, Martin Luther King Drive and Pendleton.  D 6S2213 5/2015 Signal, lighting and ADA facilities improvements at Hamilton Avenue, Goodfellow Boulevard and Whittier Street.  D 6S3079 3/2015 Replace signals and upgrade signal detection at various intersections from Grand Boulevard to Kingshighway Boulevard.  Various 0l30011 3/2015 Job Order Contracting for concrete pavement repair at various interstate locations in the St. Louis District.  Various 0l3001J 3/2015 Job Order Contracting for asphalt pavement repair at various interstate locations in Franklin and Jefferson Counties.  Various 0l3001K 3/2015 Job Order Contracting for asphalt pavement repair at various interstate locations in St. \$860  Various 0l3001K 3/2015 Job Order Contracting for asphalt pavement repair at various interstate locations in St. \$867 \$880  Various 0l3001K 3/2015 Job Order Contracting for asphalt pavement repair at various interstate locations in St. \$867 \$880  Various 0l3001K 3/2013 Job Order Contracting for pavement repair (concrete) at various interstate locations in \$643 \$660  Various 6l3003 6/2014 Job Order Contracting for guard cable repair on various routes and locations in the St. \$577 \$573

 $<sup>{\</sup>bf *Includes\ preliminary\ engineering,\ right\ of\ way,\ utilities,\ construction,\ and\ construction\ engineering.}$ 

10/23/2015 **MoDOT** Page 65 of 99

(Dollars are in Thousands)

Various  Various	<b>Job No.</b> 613004 613005	Award Date 6/2014	Job Order Contracting for fence repair on various routes and locations in the St. Louis District.	Estimate * \$420	Project Cost at Award *	Cost through SFY 2015 \$148
		6/2014		\$420	\$414	\$148
Various	613005					
	013003	4/2013	Job Order Contracting for guardrail repair at various routes and various locations throughout Franklin and Jefferson Counties.	\$446	\$446	\$361
Various	6P2353B	3/2013	Job Order Contracting for pavement improvements (non-interstate/concrete) at various locations in the St. Louis District.	\$552	\$550	\$1,093
Various	6P2354	3/2014	Job Order Contracting for bridge maintenance on various routes in the St. Louis District.	\$2,230	\$2,327	\$1,651
Various	6P3003	3/2015	Job Order Contracting for asphalt pavement improvements (non-interstate) at various locations in the St. Louis District.	\$1,345	\$1,375	\$8
Various	6P3003B	3/2015	Job Order Contracting for concrete pavement improvements (non-interstate) at various locations in the St. Louis District.	\$810	\$825	\$17
Various	6P3069	4/2014	Job Order Contracting for guardrail repair at various routes and various locations throughout St. Louis City and St. Louis County.	\$975	\$979	\$878
Various	6Q3001	8/2014	ITS improvements at various locations and various counties.	\$1,785	\$554	\$428
	Various  Various  Various	Various 6P2354  Various 6P3003  Various 6P3003B  Various 6P3069	Various       6P2354       3/2014         Various       6P3003       3/2015         Various       6P3003B       3/2015         Various       6P3069       4/2014	Various       6P2353B       3/2013       Job Order Contracting for pavement improvements (non-interstate/concrete) at various locations in the St. Louis District.         Various       6P2354       3/2014       Job Order Contracting for bridge maintenance on various routes in the St. Louis District.         Various       6P3003       3/2015       Job Order Contracting for asphalt pavement improvements (non-interstate) at various locations in the St. Louis District.         Various       6P3003B       3/2015       Job Order Contracting for concrete pavement improvements (non-interstate) at various locations in the St. Louis District.         Various       6P3069       4/2014       Job Order Contracting for guardrail repair at various routes and various locations throughout St. Louis City and St. Louis County.	Various       6P2353B       3/2013       Job Order Contracting for pavement improvements (non-interstate/concrete) at various   \$552         Various       6P2354       3/2014       Job Order Contracting for bridge maintenance on various routes in the St. Louis   \$2,230         Various       6P3003       3/2015       Job Order Contracting for asphalt pavement improvements (non-interstate) at various   \$1,345         Various       6P3003B       3/2015       Job Order Contracting for concrete pavement improvements (non-interstate) at various   \$810         Various       6P3069       4/2014       Job Order Contracting for guardrail repair at various routes and various locations   \$975         Various       6P3069       4/2014       Job Order Contracting for guardrail repair at various routes and various locations   \$975	Various       6P2353B       3/2013       Job Order Contracting for pavement improvements (non-interstate/concrete) at various       \$552       \$550         Various       6P2354       3/2014       Job Order Contracting for bridge maintenance on various routes in the St. Louis       \$2,230       \$2,327         Various       6P3003       3/2015       Job Order Contracting for asphalt pavement improvements (non-interstate) at various locations in the St. Louis District.       \$1,345       \$1,375         Various       6P3003B       3/2015       Job Order Contracting for concrete pavement improvements (non-interstate) at various locations in the St. Louis District.       \$825         Various       6P3069       4/2014       Job Order Contracting for guardrail repair at various routes and various locations       \$975       \$979

 $<sup>{\</sup>bf *Includes\ preliminary\ engineering,\ right\ of\ way,\ utilities,\ construction,\ and\ construction\ engineering.}$ 

10/23/2015 **MoDOT** Page 66 of 99

(Dollars are in Thousands)

					ars are in Tho	
Route	Job No.	Award Date	Description of Improvement / Location	Estimate *	Project Cost at Award *	Cost through SFY 2015
Various	6Q3077	9/2014	ITS improvements at various locations and various counties.	\$3,868	\$1,273	\$1,578
Various	6Q3088	6/2015	Upgrade central traffic signal control system at various signalized intersections throughout the St. Louis District.	\$3,445	\$2,532	\$161
Various	6S3052	4/2015	Job Order Contracting for guardrail repair at various locations in Franklin and Jefferson Counties.	\$500	\$499	\$0
Various	6S3075	8/2014	Improve signal detection along various routes throughout the St. Louis District.	\$590	\$587	\$549
Various	9P2264C	10/2013	Improve guardrail on divided highway medians at various bridge locations within the St. Louis District.	\$1,582	\$866	\$790
Various	9P2264P	2/2014	Signing and striping improvements at various intersections in the St. Louis District.	\$214	\$194	\$202
60	7P2204B	3/2015	ADA improvements at various locations on Rte. 60 from Eisenhower Street to Rte. 37 in Monett.	\$94	\$102	\$17
49	7P0797U	2/2014	Construct 1st Street overpass over I-49.	\$2,933	\$2,914	\$3,294
	Various  Various  Various  Various  Various  60	Various         6Q3077           Various         6Q3088           Various         6S3052           Various         6S3075           Various         9P2264C           Various         9P2264P           60         7P2204B	Various         6Q3077         9/2014           Various         6Q3088         6/2015           Various         6S3052         4/2015           Various         6S3075         8/2014           Various         9P2264C         10/2013           Various         9P2264P         2/2014           60         7P2204B         3/2015	Various       6Q3077       9/2014       ITS improvements at various locations and various counties.         Various       6Q3088       6/2015       Upgrade central traffic signal control system at various signalized intersections throughout the St. Louis District.         Various       6S3052       4/2015       Job Order Contracting for guardrail repair at various locations in Franklin and Jefferson Counties.         Various       6S3075       8/2014       Improve signal detection along various routes throughout the St. Louis District.         Various       9P2264C       10/2013       Improve guardrail on divided highway medians at various bridge locations within the St. Louis District.         Various       9P2264P       2/2014       Signing and striping improvements at various intersections in the St. Louis District.         60       7P2204B       3/2015       ADA improvements at various locations on Rte. 60 from Eisenhower Street to Rte. 37 in Monett.	Various       6Q3077       9/2014       ITS improvements at various locations and various counties.       \$3,868         Various       6Q3088       6/2015       Upgrade central traffic signal control system at various signalized intersections throughout the St. Louis District.       \$3,445         Various       6S3052       4/2015       Job Order Contracting for guardrail repair at various locations in Franklin and Jefferson Counties.       \$500         Various       6S3075       8/2014       Improve signal detection along various routes throughout the St. Louis District.       \$590         Various       9P2264C       10/2013       Improve guardrail on divided highway medians at various bridge locations within the St. Louis District.       \$1,582         Various       9P2264P       2/2014       Signing and striping improvements at various intersections in the St. Louis District.       \$214         60       7P2204B       3/2015       ADA improvements at various locations on Rte. 60 from Eisenhower Street to Rte. 37 in Monett.       \$94	Various       6Q3077       9/2014       ITS improvements at various locations and various counties.       \$3,868       \$1,273         Various       6Q3088       6/2015       Upgrade central traffic signal control system at various signalized intersections throughout the St. Louis District.       \$3,445       \$2,532         Various       6S3052       4/2015       Job Order Contracting for guardrail repair at various locations in Franklin and Jefferson Counties.       \$500       \$499         Various       6S3075       8/2014       Improve signal detection along various routes throughout the St. Louis District.       \$590       \$587         Various       9P2264C       10/2013       Improve guardrail on divided highway medians at various bridge locations within the St. Louis District.       \$1,582       \$866         Various       9P2264P       2/2014       Signing and striping improvements at various intersections in the St. Louis District.       \$214       \$194         60       7P2204B       3/2015       ADA improvements at various locations on Rte. 60 from Eisenhower Street to Rte. 37 in Monett.       \$94       \$102

 $<sup>{\</sup>bf *Includes\ preliminary\ engineering,\ right\ of\ way,\ utilities,\ construction,\ and\ construction\ engineering.}$ 

10/23/2015 **MoDOT** Page 67 of 99

(Dollars are in Thousands)

(Dollars are III Thousands)						
Route	Job No.	Award Date	Description of Improvement / Location	Estimate *	Project Cost at Award *	Cost through SFY 2015
18	7S2231C	10/2014	Pavement improvements on various sections from Rte. Y to I-49.	\$982	\$1,006	\$68
49	7I0797B	6/2014	Roadway improvements to the West Outer Road south of Rte. AA.	\$233	\$253	\$279
49	7P0797X	10/2014	West outer road improvements on various sections from Rte. 18 in Adrian to Rte. F in Passaic.	\$1,280	\$1,345	\$664
49	7P2175B	10/2013	Pavement improvements on various sections from Rtes. A/B in Cass County to Rtes. A/B in Bates County.	\$12,729	\$12,456	\$12,689
49	7P2199	10/2014	Pavement improvements on various sections from Rtes. A/B in Bates County to Rte. 54 in Vernon County.	\$6,987	\$6,913	\$3,987
52	7P3020	12/2014	Safety improvements on various sections from I-49 to Appleton City.	\$880	\$942	\$820
Н	7\$3042	12/2014	Bridge improvements on Rte. H over Mound Branch and on Rte. B over Mission Branch.	\$1,846	\$1,613	\$722
V	7S3042C	10/2014	Bridge improvements on Rte. V over Walnut Creek and on Rte. H over Clear Creek.	\$1,022	\$1,094	\$354
	18 49 49 49 52	18 7S2231C  49 7I0797B  49 7P0797X  49 7P2175B  49 7P2199  52 7P3020  H 7S3042	18 7S2231C 10/2014  49 7I0797B 6/2014  49 7P0797X 10/2014  49 7P2175B 10/2013  49 7P2199 10/2014  52 7P3020 12/2014  H 7S3042 12/2014	782231C 10/2014 Pavement improvements on various sections from Rte. Y to I-49.  49 710797B 6/2014 Roadway improvements to the West Outer Road south of Rte. AA.  49 7P0797X 10/2014 West outer road improvements on various sections from Rte. 18 in Adrian to Rte. F in Passaic.  49 7P2175B 10/2013 Pavement improvements on various sections from Rtes. A/B in Cass County to Rtes. A/B in Bates County.  49 7P2199 10/2014 Pavement improvements on various sections from Rtes. A/B in Bates County to Rte. 54 in Vernon County.  52 7P3020 12/2014 Safety improvements on various sections from I-49 to Appleton City.  H 7S3042 12/2014 Bridge improvements on Rte. H over Mound Branch and on Rte. B over Mission Branch.	Route         Job No.         Award Date         Description of Improvement / Location         Estimate *           18         7S2231C         10/2014         Pavement improvements on various sections from Rte. Y to I-49.         \$982           49         7I0797B         6/2014         Roadway improvements to the West Outer Road south of Rte. AA.         \$233           49         7P0797X         10/2014         West outer road improvements on various sections from Rte. 18 in Adrian to Rte. F in Passaic.         \$1,280           49         7P2175B         10/2013         Pavement improvements on various sections from Rtes. A/B in Cass County to Rtes. A/B in Bates County.         \$12,729           49         7P2199         10/2014         Pavement improvements on various sections from Rtes. A/B in Bates County to Rte. 54 in Vernon County.         \$6,987           52         7P3020         12/2014         Safety improvements on various sections from I-49 to Appleton City.         \$880           H         7S3042         12/2014         Bridge improvements on Rte. H over Mound Branch and on Rte. B over Mission Branch.         \$1,846	RouteJob No.Award DateDescription of Improvement / LocationEstimate*Project Cost at Award*18752231C10/2014Pavement improvements on various sections from Rte. Y to I-49.\$982\$1,00649710797B6/2014Roadway improvements to the West Outer Road south of Rte. AA.\$233\$253497P0797X10/2014West outer road improvements on various sections from Rte. 18 in Adrian to Rte. F in Passaic.\$1,280\$1,345497P2175B10/2013Pavement improvements on various sections from Rtes. A/B in Cass County to Rtes. A/B in Bates County.\$12,729\$12,456497P219910/2014Pavement improvements on various sections from Rtes. A/B in Bates County to Rte. 54 in Vernon County.\$6,997\$6,913527P302012/2014Safety improvements on various sections from I-49 to Appleton City.\$880\$942H7S304212/2014Bridge improvements on Rte. H over Mound Branch and on Rte. B over Mission\$1,846\$1,613

 $<sup>{\</sup>bf *Includes\ preliminary\ engineering,\ right\ of\ way,\ utilities,\ construction,\ and\ construction\ engineering.}$ 

10/23/2015 **MoDOT** Page 68 of 99

(Dollars are in Thousands)

Route 65	<b>Job No.</b> 7P3026	Award Date 11/2013	Description of Improvement / Location	Estimate *	Project Cost at Award *	Cost through SFY 2015
65	7P3026	11/2012				
		11/2013	Pavement improvements on various sections from the Osage River to 0.2 mile south of Rte. MM.	\$1,618	\$1,446	\$1,560
7	5P2211	2/2014	Pavement improvements on various sections from Rte. 65 to Camden County.	\$2,253	\$2,468	\$2,473
215	7P2224	5/2015	Bridge improvements over Stockton Lake (Sac River).	\$10,524	\$9,053	\$153
54	7P2206	12/2014	Pavement improvements on various sections from east of Rte. 32 to Rte. MM in St. Clair County.	\$3,856	\$3,835	\$85
125	7\$3027	11/2013	Pavement and safety improvements on various sections from the Ozarks Transportation Organization boundary to Rte. 14.	\$556	\$466	\$456
125	8P2292	11/2013	Safety improvements on various sections between Smyrna Road and the Ozarks Transportation Organization boundary.	\$245	\$305	\$289
14	8P3021	3/2014	ADA accommodations at various locations from Rte. M in Nixa to Rte. W in Ozark.	\$278	\$313	\$259
14	8S2414	11/2013	Safety improvements 0.8 mile west of Nixa.	\$314	\$310	\$346
	125 125	125 7S3027 125 8P2292 14 8P3021	54 7P2206 12/2014  125 7S3027 11/2013  125 8P2292 11/2013  14 8P3021 3/2014	7P2206 12/2014 Pavement improvements on various sections from east of Rte. 32 to Rte. MM in St. Clair County.  125 7S3027 11/2013 Pavement and safety improvements on various sections from the Ozarks Transportation Organization boundary to Rte. 14.  125 8P2292 11/2013 Safety improvements on various sections between Smyrna Road and the Ozarks Transportation Organization boundary.  14 8P3021 3/2014 ADA accommodations at various locations from Rte. M in Nixa to Rte. W in Ozark.	7P2206 12/2014 Pavement improvements on various sections from east of Rte. 32 to Rte. MM in St. Clair County. \$3,856  125 7S3027 11/2013 Pavement and safety improvements on various sections from the Ozarks Transportation Organization boundary to Rte. 14. \$556  125 8P2292 11/2013 Safety improvements on various sections between Smyrna Road and the Ozarks Transportation Organization boundary. \$245  14 8P3021 3/2014 ADA accommodations at various locations from Rte. M in Nixa to Rte. W in Ozark. \$278	7P2206 12/2014 Pavement improvements on various sections from east of Rte. 32 to Rte. MM in St. \$3,856 \$3,835  125 7S3027 11/2013 Pavement and safety improvements on various sections from the Ozarks Transportation Organization boundary to Rte. 14.  125 8P2292 11/2013 Safety improvements on various sections from the Ozarks Transportation Organization boundary. \$245 \$305

 $<sup>{\</sup>bf *Includes\ preliminary\ engineering,\ right\ of\ way,\ utilities,\ construction,\ and\ construction\ engineering.}$ 

10/23/2015 **MoDOT** Page 69 of 99

(Dollars are in Thousands)

						ars are iii iiio	
County	Route	Job No.	Award Date	Description of Improvement / Location	Estimate *	Project Cost at Award *	Cost through SFY 2015
Christian	14	8S2416	11/2013	Safety improvements 1 mile east of Rte. N.	\$268	\$264	\$297
Christian	14	8S2443	11/2013	Pavement improvements on various sections from 1.6 miles west of Rte. M to 0.2 mile west of Rte. M in Nixa.	\$240	\$185	\$189
Christian	60	7P3039B	3/2015	ADA improvements at various locations in Billings.	\$31	\$60	\$8
Christian	65	7P3006	11/2013	Pavement improvements on various sections of the southbound lanes from the Ozarks Transportation Organization boundary n/o Rte. EE.	\$887	\$761	\$779
Christian	65	7P3020B	12/2014	Safety improvements to various curves at Saddlebrooke.	\$215	\$198	\$0
Christian	65	7P3032	2/2015	Preventive maintenance on various bridges in the rural Southwest District.	\$4,046	\$1,413	\$23
Christian	65	8P2156	6/2013	Bridge improvement for northbound bridge over Farmer's Branch, 1.5 miles north of Rte. J.	\$3,314	\$3,447	\$3,196
Christian	65	8P2356	6/2015	Interchange improvements at Rtes. CC and J in Ozark.	\$8,368	\$7,693	\$694

 $<sup>{\</sup>bf *Includes\ preliminary\ engineering,\ right\ of\ way,\ utilities,\ construction,\ and\ construction\ engineering.}$ 

10/23/2015 **MoDOT** Page 70 of 99

(Dollars are in Thousands)

Route	Job No.	Award Date	Description of Improvement / Location	Estimate *	Project Cost at Award *	Cost through SFY 2015
65	8S2266	11/2013	Pavement improvements on various sections of South Street in Ozark from Rte. 65 to Rte. 14 and on Rte. F from the end of route to Rte. 65.	\$669	\$628	\$651
CC	8S0736B	3/2014	Intersection improvements at Cheyenne Road in Nixa.	\$1,550	\$1,334	\$1,683
CC	8S0736C	3/2014	Roadway improvements from Cheyenne Road to Rolling Hills Road in Fremont Hills.	\$2,428	\$2,021	\$2,370
NN	8S2267	9/2014	Pavement improvements on various sections from Rte. J to Rte. 14 in Ozark.	\$587	\$665	\$559
ZZ	8S2277	11/2013	Pavement improvements on various sections from County Road 194 to Rte. 14.	\$632	\$526	\$562
32	8S2465	4/2014	Pavement improvements on various sections from east of Rte. 65 to Rte. P.	\$1,063	\$1,007	\$943
64	7P3022	3/2014	Safety improvements on various sections from Rte. 65 to Rte. 64A.	\$913	\$969	\$775
64	8L1300H	3/2014	Pavement improvements on various sections from Rte. 65 to Rte. 64A.	\$1,228	\$1,345	\$1,269
	65  CC  CC  NN  ZZ  32	65 8S2266  CC 8S0736B  CC 8S0736C  NN 8S2267  ZZ 8S2277  32 8S2465  64 7P3022	65 8S2266 11/2013  CC 8S0736B 3/2014  CC 8S0736C 3/2014  NN 8S2267 9/2014  ZZ 8S2277 11/2013  32 8S2465 4/2014  64 7P3022 3/2014	852266 11/2013 Pavement improvements on various sections of South Street in Ozark from Rte. 65 to Rte. 14 and on Rte. F from the end of route to Rte. 65.  CC 850736B 3/2014 Intersection improvements at Cheyenne Road in Nixa.  CC 850736C 3/2014 Roadway improvements from Cheyenne Road to Rolling Hills Road in Fremont Hills.  NN 852267 9/2014 Pavement improvements on various sections from Rte. J to Rte. 14 in Ozark.  ZZ 852277 11/2013 Pavement improvements on various sections from County Road 194 to Rte. 14.  32 852465 4/2014 Pavement improvements on various sections from east of Rte. 65 to Rte. P.  64 7P3022 3/2014 Safety improvements on various sections from Rte. 65 to Rte. 64A.	65	A

 $<sup>{\</sup>bf *Includes\ preliminary\ engineering,\ right\ of\ way,\ utilities,\ construction,\ and\ construction\ engineering.}$ 

10/23/2015 **MoDOT** Page 71 of 99

(Dollars are in Thousands)

						ars are iii iiio	
County	Route	Job No.	Award Date	Description of Improvement / Location	Estimate *	Project Cost at Award *	Cost through SFY 2015
Dallas	65	7P2212	12/2013	Pavement improvements on various sections of the northbound lanes from Rte. AA to Rte. EE.	\$2,505	\$1,196	\$1,198
Dallas	65	8P2290	3/2015	Replace nonstandard guardrail, installation of guardrail, guard cable and/or access restraint cable at various locations between Rte. EE and the Pomme de Terre River.	\$164	\$101	\$5
Dallas	В	7\$3036	11/2014	Bridge improvements on Rte. B over Dousinbury Creek and Rte. 32 over Four Mile Creek.	\$1,921	\$1,464	\$476
Dallas	D	8L1300M	10/2014	Pavement improvements on various sections from Rte. 65 to Rte. 73.	\$597	\$557	\$15
Greene	125	7\$3041	2/2015	Railroad crossing grade separation 0.1 mile south of Rte. D.	\$2,943	\$3,156	\$1,122
Greene	125	8S2426	11/2013	Turn-lane improvements at Washington Avenue in Strafford.	\$740	\$572	\$727
Greene	125	8S3028	11/2013	Pavement and safety improvements on various sections from Rte. 60 to Smyrna Road.	\$717	\$610	\$586
Greene	13	8P2263B	10/2013	Pavement improvements on various sections from Rte. WW to north of I-44 in Springfield.	\$2,795	\$2,996	\$3,044

 $<sup>{\</sup>bf *Includes\ preliminary\ engineering,\ right\ of\ way,\ utilities,\ construction,\ and\ construction\ engineering.}$ 

10/23/2015 **MoDOT** Page 72 of 99

(Dollars are in Thousands)

Route	Job No.	Award Date	Description of Improvement / Location	Estimate *	Project Cost	Cost through
			· ·		at Award *	SFY 2015
13	8P3005	11/2014	Pavement improvements on various sections of Kansas Expressway from north of I-44 to Rte. 60 (James River Freeway).	\$1,978	\$2,006	\$67
13	8P3042	6/2014	Pavement improvements on various sections of Kansas Expressway from I-44 to Mt. Vernon Street in Springfield.	\$1,999	\$2,355	\$639
160	8P2264D	9/2014	Pavement improvements on various sections of West Bypass from Rte. 413 (Sunshine Street) to Rte. 60 (James River Freeway) in Springfield.	\$793	\$821	\$441
160	8P3011	11/2014	Pavement improvements on various sections of West Bypass from I-44 to Rte. 413 (Sunshine Street).	\$1,658	\$1,461	\$46
160	8S0690	2/2014	Intersection improvements on Campbell Avenue at Plainview Road.	\$1,330	\$951	\$1,175
160	8S0690B	2/2015	Intersection and outer road improvements at Campbell Avenue and Plainview Road intersection in Springfield.	\$2,469	\$1,181	\$571
360	7P3020C	12/2014	Safety improvements on the James River Freeway westbound ramp to I-44.	\$104	\$98	\$10
413	8S3003	10/2013	Pavement improvements on various sections of Sunshine Street from Rte. 360 (James River Freeway) to Rte. 13 (Kansas Expressway) in Springfield.	\$1,841	\$1,520	\$1,521
	160 160 160 160	13 8P3042  160 8P2264D  160 8P3011  160 8S0690  160 8S0690B  360 7P3020C	13 8P3042 6/2014  160 8P2264D 9/2014  160 8P3011 11/2014  160 8S0690 2/2014  160 8S0690B 2/2015  360 7P3020C 12/2014	to Rte. 60 (James River Freeway).  13 8P3042 6/2014 Pavement improvements on various sections of Kansas Expressway from I-44 to Mt. Vernon Street in Springfield.  160 8P2264D 9/2014 Pavement improvements on various sections of West Bypass from Rte. 413 (Sunshine Street) to Rte. 60 (James River Freeway) in Springfield.  160 8P3011 11/2014 Pavement improvements on various sections of West Bypass from I-44 to Rte. 413 (Sunshine Street).  160 8S0690 2/2014 Intersection improvements on Campbell Avenue at Plainview Road.  160 8S0690B 2/2015 Intersection and outer road improvements at Campbell Avenue and Plainview Road intersection in Springfield.  360 7P3020C 12/2014 Safety improvements on the James River Freeway westbound ramp to I-44.	to Rte. 60 (James River Freeway).  13 8P3042 6/2014 Pavement improvements on various sections of Kansas Expressway from I-44 to Mt. \$1,999  160 8P2264D 9/2014 Pavement improvements on various sections of West Bypass from Rte. 413 \$793  160 8P3011 11/2014 Pavement improvements on various sections of West Bypass from I-44 to Rte. 413 \$1,658  160 8P3011 11/2014 Pavement improvements on various sections of West Bypass from I-44 to Rte. 413 \$1,658  160 8S0690 2/2014 Intersection improvements on Campbell Avenue at Plainview Road. \$1,330  160 8S0690B 2/2015 Intersection and outer road improvements at Campbell Avenue and Plainview Road \$2,469  160 7P3020C 12/2014 Safety improvements on the James River Freeway westbound ramp to I-44. \$104	to Rte. 60 (James River Freeway).  13 8P3042 6/2014 Pavement improvements on various sections of Kansas Expressway from I-44 to Mt. \$1,999 \$2,355  160 8P2264D 9/2014 Pavement improvements on various sections of West Bypass from Rte. 413 \$793 \$821  160 8P3011 11/2014 Pavement improvements on various sections of West Bypass from Rte. 413 \$1,658 \$1,461  160 8P3011 11/2014 Pavement improvements on various sections of West Bypass from I-44 to Rte. 413 \$1,658 \$1,461  160 8S0690 2/2014 Intersection improvements on Campbell Avenue at Plainview Road. \$1,330 \$951  160 8S0690B 2/2015 Intersection and outer road improvements at Campbell Avenue and Plainview Road intersection in Springfield. \$1,181  360 7P3020C 12/2014 Safety improvements on the James River Freeway westbound ramp to I-44. \$104 \$98

 $<sup>{\</sup>bf *Includes\ preliminary\ engineering,\ right\ of\ way,\ utilities,\ construction,\ and\ construction\ engineering.}$ 

10/23/2015 **MoDOT** Page 73 of 99

(Dollars are in Thousands)

Route 413	<b>Job No.</b> 8S3025	Award Date	Description of Improvement / Location	Estimate *	Project Cost at Award *	Cost through
413	00005				at Awaru	SFY 2015
	653025	3/2015	ADA accommodations at various locations on Rte. 413 (Sunshine Street), Rte. 744 (Kearney Street), Rte. 13 (Kansas Expressway) and Loop 44 (Chestnut Expressway).	\$622	\$636	\$70
44	2l2166O	3/2014	Job Order Contracting for pavement repair in the Ozarks Transportation Organization area.	\$216	\$220	\$40
44	8P2264C	11/2014	Pavement improvements on various sections of Chestnut Expressway from College Street to Rte. 13 (Kansas Expressway) in Springfield.	\$447	\$409	\$16
60	8P0683	6/2014	Roadway improvements from County Road 243 to east of Rogersville.	\$37,271	\$33,100	\$14,760
60	8P0683D	4/2015	Interchange improvements at Rtes. NN/J.	\$13,803	\$11,307	\$2,390
60	8P3004	10/2013	Pavement improvements on various sections from Rte. 174 to Rtes. 360/60 (James River Freeway) interchange in Republic.	\$1,685	\$1,454	\$1,484
65	7P2212B	9/2014	Pavement improvements on various sections of the northbound lanes from Rte. KK in Greene County to Rte. AA in Dallas County.	\$1,780	\$1,937	\$50
65	8P2263C	11/2013	Pavement improvements on various sections of the southbound lanes from south of Rte. 60 to the Ozarks Transportation Organization boundary.	\$2,318	\$2,624	\$2,600
	60 60 65	44 8P2264C 60 8P0683 60 8P0683D 60 8P3004 65 7P2212B	44 8P2264C 111/2014  60 8P0683 6/2014  60 8P0683D 4/2015  60 8P3004 10/2013  65 7P2212B 9/2014	area.  44 8P2264C 11/2014 Pavement improvements on various sections of Chestnut Expressway from College Street to Rte. 13 (Kansas Expressway) in Springfield.  60 8P0683 6/2014 Roadway improvements from County Road 243 to east of Rogersville.  60 8P0683D 4/2015 Interchange improvements at Rtes. NN/J.  60 8P3004 10/2013 Pavement improvements on various sections from Rte. 174 to Rtes. 360/60 (James River Freeway) interchange in Republic.  65 7P2212B 9/2014 Pavement improvements on various sections of the northbound lanes from Rte. KK in Greene County to Rte. AA in Dallas County.	area.  44 8P2264C 11/2014 Pavement improvements on various sections of Chestnut Expressway from College \$447  5treet to Rte. 13 (Kansas Expressway) in Springfield.  60 8P0683 6/2014 Roadway improvements from County Road 243 to east of Rogersville. \$37,271  60 8P0683D 4/2015 Interchange improvements at Rtes. NN/J. \$13,803  60 8P3004 10/2013 Pavement improvements on various sections from Rte. 174 to Rtes. 360/60 (James River Freeway) interchange in Republic. \$1,780  65 7P2212B 9/2014 Pavement improvements on various sections of the northbound lanes from Rte. KK in Greene County to Rte. AA in Dallas County. \$1,780	area.  44 8P2264C 11/2014 Pavement improvements on various sections of Chestnut Expressway from College \$447 \$409  60 8P0683 6/2014 Roadway improvements from County Road 243 to east of Rogersville. \$37,271 \$33,100  60 8P0683D 4/2015 Interchange improvements at Rtes. NN/J. \$13,803 \$11,307  60 8P3004 10/2013 Pavement improvements on various sections from Rte. 174 to Rtes. 360/60 (James River Freeway) interchange in Republic. \$1,454  65 7P2212B 9/2014 Pavement improvements on various sections of the northbound lanes from Rte. KK in Greene County to Rte. AA in Dallas County.

 $<sup>{\</sup>bf *Includes\ preliminary\ engineering,\ right\ of\ way,\ utilities,\ construction,\ and\ construction\ engineering.}$ 

10/23/2015 **MoDOT** Page 74 of 99

(Dollars are in Thousands)

					(DOM	ars are iii iiio	,
County	Route	Job No.	Award Date	Description of Improvement / Location	Estimate *	Project Cost at Award *	Cost through SFY 2015
Greene	65	8P3001	10/2013	Pavement improvements on various sections of Glenstone Avenue in Springfield from Walnut Street to Battlefield Road.	\$1,278	\$1,323	\$1,447
Greene	65	8P3006	9/2014	Pavement improvements on various sections of the northbound lanes from Rte. KK to I-44.	\$1,939	\$2,144	\$62
Greene	65	8P3013	2/2014	Roadway improvements on various sections of Glenstone Ave. from Battlefield Road to Rte. 60 (James River Freeway).	\$13,633	\$9,074	\$9,433
Greene	65	8P3035B	10/2014	Pavement improvements on various sections at the Rte. D (Sunshine Street) interchange in Springfield.	\$376	\$355	\$8
Greene	65	8S3024	3/2014	ADA and pedestrian accommodations at various locations of Glenstone Avenue (Bus. 65) from Walnut Street to Battlefield Road, and on Sunshine Street (Rte. D) from Glenstone Avenue to Blackman Road.	\$786	\$977	\$1,096
Greene	65	8S3026	3/2015	ADA accommodations at various locations of Chestnut Expressway from 0.1 mile west of Loop 44 (Glenstone Avenue) to Belcrest Avenue in Springfield.	\$327	\$341	\$78
Greene	65	8S3034	10/2014	Pavement improvements on various sections of Chestnut Expressway from 0.1 mile west of Loop 44 (Glenstone Avenue) to Belcrest Avenue in Springfield.	\$554	\$566	\$35
Greene	65	8U0500	9/2014	Bridge and interchange improvements at Battlefield Road in Springfield.	\$13,885	\$12,664	\$6,485

 $<sup>{\</sup>bf *Includes\ preliminary\ engineering,\ right\ of\ way,\ utilities,\ construction,\ and\ construction\ engineering.}$ 

10/23/2015 **MoDOT** Page 75 of 99

(Dollars are in Thousands)

					(DOIN	nousanus)	
County	Route	Job No.	Award Date	Description of Improvement / Location	Estimate *	Project Cost at Award *	Cost through SFY 2015
Greene	744	8P3010	11/2014	Pavement improvements on various sections of Kearney Street from Springfield-Branson National Airport to west of Rte. 13 (Kansas Expressway).	\$985	\$1,052	\$44
Greene	744	8P3035C	3/2015	ADA accommodations at various locations on Kearney Street from west of Loop 44 (Glenstone Avenue) to Mulroy Road in Springfield.	\$974	\$676	\$14
Greene	744	8S2449	11/2013	Safety improvements on Kearney Street at Mustard Way and Mulroy Road in Springfield.	\$889	\$832	\$806
Greene	744	8\$3002	12/2014	Pavement improvements on various sections of Kearney Street from east of Loop 44 (Glenstone Avenue) in Springfield to Mulroy Road and on Mulroy Road from Rte. OO to I-44.	\$1,177	\$1,442	\$91
Greene	В	8S2396	2/2014	Bridge improvements over I-44 west of Springfield.	\$2,655	\$2,351	\$2,477
Greene	D	8P2263	10/2013	Pavement improvements on various sections of Sunshine St. from Bus. 65 (Glenstone Ave.) to Blackman Rd. in Springfield.	\$1,003	\$1,046	\$1,071
Greene	M	8S1300	11/2013	Pavement improvements on various sections from Rte. 60 to e/o Rte. FF.	\$322	\$449	\$460
Greene	00	8P2265	11/2013	Pavement improvements on various sections from Rte. 744 (Mulroy Road) to 0.2 mi. east of County Road 249.	\$785	\$850	\$808
ı		1					

 $<sup>{\</sup>bf *Includes\ preliminary\ engineering,\ right\ of\ way,\ utilities,\ construction,\ and\ construction\ engineering.}$ 

10/23/2015 **MoDOT** Page 76 of 99

(Dollars are in Thousands)

					(201	usarius)	
County	Route	Job No.	Award Date	Description of Improvement / Location	Estimate *	Project Cost at Award *	Cost through SFY 2015
Greene	00	8S2340	11/2013	Pavement improvements on various sections from 1 mile west of Paradise Road to Rte. B in Northview.	\$558	\$646	\$591
Greene	Т	8S2407	9/2014	Bridge improvements over I-44 at the Rtes. N/T interchange.	\$2,201	\$2,202	\$769
Greene	ZZ	8S1300B	11/2013	Pavement improvements on various sections from south of Rte. M to County Road 194.	\$365	\$342	\$352
Henry	13	4P1892	3/2014	Bridge improvements over Truman Lake.	\$3,177	\$3,043	\$3,017
Henry	18	7S3042B	12/2014	Bridge improvements on Rte. 18 over Camp Branch and on Rte. D over Gallinipper Creek.	\$1,066	\$600	\$263
Henry	52	7S3042D	10/2014	Bridge improvements on Rte. 52 over Marshall's Creek and on Rte. C over Tebo Creek.	\$1,465	\$1,272	\$0
Henry	Р	7S3016	6/2014	Pavement improvements on various sections from Rte. 18 to end of route.	\$861	\$712	\$519
Hickory	254	8L1300P	12/2014	Pavement improvements on various sections from Rte. 83 to Rte. 64.	\$716	\$743	\$17

 $<sup>{\</sup>bf *Includes\ preliminary\ engineering,\ right\ of\ way,\ utilities,\ construction,\ and\ construction\ engineering.}$ 

10/23/2015 **MoDOT** Page 77 of 99

(Dollars are in Thousands)

										(Donars are in Thousands)
County	Route	Job No.	Award Date	Description of Improvement / Location	Estimate *	Project Cost at Award *	Cost through SFY 2015			
Hickory	254	8S2408	12/2013	Bridge improvements over Pomme de Terre River in Hermitage.	\$893	\$738	\$771			
Hickory	65	8P2456	3/2014	Turn-lane improvements at various locations from Rte. 54 to Rte. 73.	\$1,242	\$1,306	\$1,286			
Jasper	171	7P0820	2/2014	Intersection improvements at Rte. 43 (Main Street) in Airport Drive.	\$3,919	\$3,065	\$3,136			
Jasper	171	7P2198	10/2013	Ramp improvements at Rte. HH in Carterville.	\$3,833	\$2,088	\$2,380			
Jasper	249	7S2232B	12/2014	Repair slides from Rte. 171 in Carterville to Zora Street.	\$536	\$597	\$43			
Jasper	37	7P2226D	11/2014	Safety and pavement improvements on various sections from Joplin Avenue in Sarcoxie to 0.1 mile west of County Road 1075 in Monett.	\$2,095	\$2,484	\$49			
Jasper	44	712181	10/2014	Roadway and bridge improvements from east of Rte. 249 to Rte. 66.	\$11,107	\$9,144	\$4,802			
Lawrence	14	8S2444	11/2013	Pavement improvements on various sections from Rte. 60 in Marionville to 1 mile east of Rte. N.	\$1,768	\$1,919	\$1,865			

 $<sup>{\</sup>bf *Includes\ preliminary\ engineering,\ right\ of\ way,\ utilities,\ construction,\ and\ construction\ engineering.}$ 

10/23/2015 **MoDOT** Page 78 of 99

(Dollars are in Thousands)

			1		(20//	iousarius)	
County	Route	Job No.	Award Date	Description of Improvement / Location	Estimate *	Project Cost at Award *	Cost through SFY 2015
Lawrence	39	7P2207	12/2014	Pavement improvements on various sections from Lewis Shaw Drive to Rte. 60 in Aurora.	\$695	\$652	\$607
Lawrence	39	7P2207B	3/2015	ADA improvements on various sections of Rte. 39 and Bus. Rte. 60 (Olive Street, Church Street and Elliott Avenue) in Aurora.	\$511	\$611	\$197
Lawrence	39	7S2231B	12/2014	Pavement improvements on various sections from Rte. 174 to Water Street in Mount Vernon.	\$138	\$150	\$113
Lawrence	39	7S2231E	3/2015	ADA improvements at various locations from Rte. 174 to Water Street in Mount Vernon.	\$84	\$91	\$34
Lawrence	60	7S2208	12/2014	Pavement improvements on various sections from 1.6 miles west of Rte. 39 to Rte. 60 in Aurora.	\$657	\$452	\$463
Lawrence	97	7S2210D	3/2015	ADA improvements at various locations on Rte. 37 and Rte. 97 (Commercial Street, Elm Street and Madison Street) in Pierce City.	\$343	\$228	\$28
McDonald	E	7P2226C	12/2014	Safety and pavement improvements on various sections from Rte. 76 to the Arkansas State line.	\$1,338	\$1,548	\$33
Newton	44	2I2166N	3/2014	Job Order Contracting for pavement repair from the Oklahoma State line to Rte. 360 in Greene County.	\$216	\$220	\$188

 $<sup>{\</sup>bf *Includes\ preliminary\ engineering,\ right\ of\ way,\ utilities,\ construction,\ and\ construction\ engineering.}$ 

10/23/2015 **MoDOT** Page 79 of 99

(Dollars are in Thousands)

44 60	Job No. 7l2214 7P2178	10/2013 2/2015	Pavement improvements on various sections from the Oklahoma State line to Bus. 71 in Joplin.  Roadway improvements and frontage roads 0.3 mile east of Kodiak Road in Neosho.	\$4,688 \$7,289	Project Cost at Award * \$4,562	Cost through SFY 2015 \$4,842
60			in Joplin.			
	7P2178	2/2015	Roadway improvements and frontage roads 0.3 mile east of Kodiak Road in Neosho.	\$7,289	\$2.425	
60					ψυ,4ου	\$836
	7P2179	2/2015	Roadway improvements 0.3 mile east of Bus. 71 in Neosho.	\$1,435	\$1,165	\$314
60	7P2201	9/2014	Pavement improvements on various sections from the Oklahoma State line to I-49.	\$1,795	\$2,020	\$56
60	7P2202	9/2014	Pavement improvements on various sections from I-49 to Rte. E in Granby.	\$1,878	\$1,924	\$33
60	7P2203	10/2014	Pavement improvements on various sections from Rte. E (Main Street) in Granby to 0.8 mile west of Rtes. M/W.	\$468	\$444	\$418
60	7P2203B	3/2015	ADA improvements at various locations from Rte. E (Main Street) to Park Street in Granby.	\$23	\$67	\$66
60	7P2204	10/2014	Pavement improvements on various sections from 0.8 mile west of Rtes. M/W in Newton County to Rte. 37 in Barry County.	\$1,869	\$1,609	\$1,370
	60	60 7P2202 60 7P2203 60 7P2203B	60 7P2202 9/2014  60 7P2203 10/2014  60 7P2203B 3/2015	60 7P2202 9/2014 Pavement improvements on various sections from I-49 to Rte. E in Granby.  60 7P2203 10/2014 Pavement improvements on various sections from Rte. E (Main Street) in Granby to 0.8 mile west of Rtes. M/W.  60 7P2203B 3/2015 ADA improvements at various locations from Rte. E (Main Street) to Park Street in Granby.  60 7P2204 10/2014 Pavement improvements on various sections from 0.8 mile west of Rtes. M/W in	60 7P2202 9/2014 Pavement improvements on various sections from I-49 to Rte. E in Granby. \$1,878  60 7P2203 10/2014 Pavement improvements on various sections from Rte. E (Main Street) in Granby to 0.8 mile west of Rtes. M/W.  60 7P2203B 3/2015 ADA improvements at various locations from Rte. E (Main Street) to Park Street in \$23 Granby.	60 7P2202 9/2014 Pavement improvements on various sections from I-49 to Rte. E in Granby. \$1,878 \$1,924  60 7P2203 10/2014 Pavement improvements on various sections from Rte. E (Main Street) in Granby to 0.8 mile west of Rtes. M/W.  60 7P2203B 3/2015 ADA improvements at various locations from Rte. E (Main Street) to Park Street in \$23 \$67  60 7P2204 10/2014 Pavement improvements on various sections from 0.8 mile west of Rtes. M/W in \$1,869 \$1,609

 $<sup>{\</sup>bf *Includes\ preliminary\ engineering,\ right\ of\ way,\ utilities,\ construction,\ and\ construction\ engineering.}$ 

10/23/2015 **MoDOT** Page 80 of 99

(Dollars are in Thousands)

					(2011)	iousarius)	
County	Route	Job No.	Award Date	Description of Improvement / Location	Estimate *	Project Cost at Award *	Cost through SFY 2015
Newton	60	7P2205	11/2014	Pavement improvements on various sections from Rte. 60 to Hickory Creek.	\$965	\$1,004	\$530
Newton	60	7P2205B	3/2015	ADA improvements at various locations on Bus. 60 (Neosho Boulevard, Coler Street and College Street) from Rte. 60 to Hickory Creek.	\$411	\$614	\$87
Newton	Hale McGinty	703068	2/2015	Parking expansion and circulation improvements at Neosho Middle School. To be let in combination with 7P2178 and 7P2179.	\$409	\$249	\$65
Newton	HH	7\$2231	11/2014	Pavement improvements on various sections of Rte. A from Rte. D to Rte. 86; Rte. D from Rte. 59 to Meadows Drive; and Rte. HH from Rte. TT to Rte. 86.	\$2,836	\$3,052	\$1,072
Polk	13	7P3005	10/2013	Pavement improvements on various sections from 565th Road to Rte. WW north of Springfield.	\$2,129	\$2,292	\$2,275
Polk	215	7S3036B	9/2014	Bridge improvements over the Pomme de Terre River.	\$499	\$463	\$185
Polk	32	7P2226B	10/2014	Safety improvements on various sections from 0.3 mile east of Rte. D in Bolivar to 0.1 mile west of Rte. 65 in Buffalo.	\$766	\$653	\$17
Polk	32	8P2270B	11/2013	Pavement improvements on various sections from Rte. 13 to Rte. D in Bolivar.	\$791	\$655	\$702

 $<sup>{\</sup>bf *Includes\ preliminary\ engineering,\ right\ of\ way,\ utilities,\ construction,\ and\ construction\ engineering.}$ 

10/23/2015 **MoDOT** Page 81 of 99

(Dollars are in Thousands)

					(DOIN	ousanus)	
County	Route	Job No.	Award Date	Description of Improvement / Location	Estimate *	Project Cost at Award *	Cost through SFY 2015
Polk	64	7S3023	3/2014	Safety improvements on various sections from Rte. D in Bolivar to Rte. 65 in Louisburg.	\$454	\$430	\$344
Polk	64	8S2342	3/2014	Pavement improvements on various sections from Rte. D to Rte. 65 in Louisburg.	\$564	\$697	\$689
Polk	83	8P2270C	11/2013	Pavement improvements on various sections of Springfield Avenue from Rte. 32 to Drake Street in Bolivar.	\$213	\$184	\$198
Polk	83	8S2283	11/2013	Pavement improvements on various sections of Springfield Avenue from Drake Street to Rte. 13 in Bolivar.	\$454	\$557	\$560
Polk	D	8S2343	10/2014	Pavement and safety improvements on various sections from Rte. 64 to Rte. 32 in Bolivar.	\$1,657	\$1,660	\$122
St. Clair	13	7P0428I	9/2013	Roadway improvements at Rte. 82 in Osceola.	\$9,843	\$6,851	\$7,235
St. Clair	13	7P3001	11/2013	Pavement improvements on various sections from n/o Rte UU in St. Clair County to 565th Road in Polk County.	\$8,270	\$9,684	\$10,000
St. Clair	52	7\$3002	12/2014	Railroad crossing improvements at MNA Railway on 3rd Street and Rte. 52 (4th Street) in Appleton City.	\$184	\$209	\$39

 $<sup>{\</sup>bf *Includes\ preliminary\ engineering,\ right\ of\ way,\ utilities,\ construction,\ and\ construction\ engineering.}$ 

10/23/2015 **MoDOT** Page 82 of 99

(Dollars are in Thousands)

Route 13	<b>Job No.</b> 8P2249	Award Date	Description of Improvement / Location	Estimate *	Project Cost at Award *	Cost through SFY 2015
13	8P2249				at / tira: a	SF 1 2013
		6/2015	Bridge improvements over Table Rock Lake.	\$11,341	\$9,160	\$85
76	8P2419	6/2014	Roadway improvements from Rte. 265 to Rte. 465.	\$3,000	\$2,815	\$2,822
160	8S2271	11/2014	Pavement improvements on various sections of Rte. 160 from Rte. O to Rte. 125 south junction and on Rte. 125 from Rte. 76 to the Arkansas State line.	\$2,368	\$2,997	\$15
Various	7S3069	2/2015	Chip seal pavement improvements at various locations in the Southwest District.	\$2,006	\$2,134	\$872
Various	7S3070	3/2015	Chip seal pavement improvements at various locations in the Southwest District.	\$1,037	\$1,088	\$1
Various	8P2239	4/2014	Job Order Contracting for guardrail and guard cable repair throughout the rural Southwest District.	\$322	\$278	\$924
Various	8P2242	4/2014	Job Order Contracting for guardrail and guard cable repair in the urban Southwest District.	\$195	\$192	\$405
Various	8S3045	2/2015	Chip seal pavement improvements at various locations in the urban Southwest District.	\$68	\$92	\$0
	160  Various  Various  Various	160 8S2271  Various 7S3069  Various 7S3070  Various 8P2239  Various 8P2242	160 8S2271 11/2014  Various 7S3069 2/2015  Various 7S3070 3/2015  Various 8P2239 4/2014  Various 8P2242 4/2014	160 8S2271 11/2014 Pavement improvements on various sections of Rte. 160 from Rte. O to Rte. 125 south junction and on Rte. 125 from Rte. 76 to the Arkansas State line.  Various 7S3069 2/2015 Chip seal pavement improvements at various locations in the Southwest District.  Various 7S3070 3/2015 Chip seal pavement improvements at various locations in the Southwest District.  Various 8P2239 4/2014 Job Order Contracting for guardrail and guard cable repair throughout the rural Southwest District.  Various 8P2242 4/2014 Job Order Contracting for guardrail and guard cable repair in the urban Southwest District.	160 8S2271 11/2014 Pavement improvements on various sections of Rte. 160 from Rte. O to Rte. 125 \$2,368 south junction and on Rte. 125 from Rte. 76 to the Arkansas State line.  Various 7S3069 2/2015 Chip seal pavement improvements at various locations in the Southwest District. \$2,006  Various 7S3070 3/2015 Chip seal pavement improvements at various locations in the Southwest District. \$1,037  Various 8P2239 4/2014 Job Order Contracting for guardrail and guard cable repair throughout the rural \$322  Various 8P2242 4/2014 Job Order Contracting for guardrail and guard cable repair in the urban Southwest \$195	160 8S2271 11/2014 Pavement improvements on various sections of Rte. 160 from Rte. O to Rte. 125 \$2,368 \$2,997 south junction and on Rte. 125 from Rte. 76 to the Arkansas State line.  Various 7S3069 2/2015 Chip seal pavement improvements at various locations in the Southwest District. \$2,006 \$2,134  Various 7S3070 3/2015 Chip seal pavement improvements at various locations in the Southwest District. \$1,037 \$1,088  Various 8P2239 4/2014 Job Order Contracting for guardrail and guard cable repair throughout the rural \$322 \$278  Various 8P2242 4/2014 Job Order Contracting for guardrail and guard cable repair in the urban Southwest \$195 \$192

 $<sup>{\</sup>bf *Includes\ preliminary\ engineering,\ right\ of\ way,\ utilities,\ construction,\ and\ construction\ engineering.}$ 

10/23/2015 **MoDOT** Page 83 of 99

(Dollars are in Thousands)

(Dollars are in Thousands								
County	Route	Job No.	Award Date	Description of Improvement / Location	Estimate *	Project Cost at Award *	Cost through SFY 2015	
arious	Various	9P2264Q	2/2014	Signing and striping improvements at various intersections in the urban Southwest District.	\$126	\$76	\$65	
arious	Various	9P2264R	2/2014	Signing and striping improvements at various intersections in the rural Southwest District.	\$555	\$405	\$559	
ernon	49	2l2166X	3/2014	Job Order Contracting for pavement repair from Rte. 54 in Vernon County to I-44 in Jasper County.	\$162	\$165	\$119	
ernon	49	7P0797W	9/2014	West outer road improvements on various sections from Talley Bend Road to Rebel Road.	\$900	\$508	\$454	
ernon	49	7P0797Y	10/2014	East outer road improvements on various sections from Caton Road near Arthur to the east outer road of I-49 near Horton.	\$1,289	\$1,706	\$1,740	
ernon	49	7P2200	11/2014	Pavement improvements on various sections from Rte. 54 to Rte. 160.	\$9,037	\$8,559	\$309	
ernon	В	7P2225	2/2014	Bridge improvements at various locations in Barton, Dade and Vernon Counties.	\$2,115	\$1,566	\$1,214	
/ebster	44	2I2166P	3/2014	Job Order Contracting for pavement repair in Webster County.	\$109	\$110	\$0	
/ebster	44	2 2166	P	P 3/2014	Job Order Contracting for pavement repair in Webster County.	P 3/2014 Job Order Contracting for pavement repair in Webster County. \$109	P 3/2014 Job Order Contracting for pavement repair in Webster County. \$109 \$110	

 $<sup>{\</sup>bf *Includes\ preliminary\ engineering,\ right\ of\ way,\ utilities,\ construction,\ and\ construction\ engineering.}$ 

10/23/2015 **MoDOT** Page 84 of 99

(Dollars are in Thousands)

					(Dollars are III Thousanus)			
County	Route	Job No.	Award Date	Description of Improvement / Location	Estimate *	Project Cost at Award *	Cost through SFY 2015	
Webster	44	812359	10/2013	Pavement improvements on various sections of the westbound lanes from Rte. 38 to Rte. B.	\$1,871	\$1,929	\$1,844	
Bollinger	34	0P0922	8/2012	Grading, paving, drainage and build bridge 0.6 mile west of Rte. ZZ at Glen Allen to 1 mile east of Rte. ZZ. Project involves bridge F0747R.	\$4,127	\$3,875	\$3,980	
Bollinger	34	0P2196	2/2014	Pavement improvements from Rte. 51 in Marble Hill to Rte. 72/34 intersection.	\$10,735	\$11,362	\$5,072	
Bollinger	34	0P2210	8/2012	Safety improvements at various locations from Rte. MM to Rte. 51.	\$2,245	\$2,937	\$3,333	
Bollinger	34	0P2285	8/2012	Grading, paving and curve improvements from 1.6 miles east of Rte. DD to 0.5 mile west of Rte. ZZ.	\$3,669	\$4,359	\$4,682	
Bollinger	34	0P2295	4/2015	Pavement improvements from east of Rte. DD to Rte. 67.	\$7,351	\$6,452	\$119	
Bollinger	51	0S2262	2/2013	Pavement and shoulder improvements from Marble Hill city limits to Rte. 60.	\$9,225	\$7,034	\$6,961	
Bollinger	51	9P3006	6/2015	Bridge improvements over Little Whitewater River.	\$1,888	\$1,863	\$302	

 $<sup>{\</sup>bf *Includes\ preliminary\ engineering,\ right\ of\ way,\ utilities,\ construction,\ and\ construction\ engineering.}$ 

10/23/2015 **MoDOT** Page 85 of 99

(Dollars are in Thousands)

						ars are ili ilio	
County	Route	Job No.	Award Date	Description of Improvement / Location	Estimate *	Project Cost at Award *	Cost through SFY 2015
Bollinger	С	0S2254	4/2012	Pavement improvements from Rte. 51 to Rte. 91.	\$529	\$487	\$477
Bollinger	С	0S2291	4/2012	Install shoulders and rumble stripes from Rte. 25 to Rte. 51.	\$870	\$466	\$459
Butler	142	9\$3007	6/2015	Bridge improvements 3.1 miles west of Rte. 67 (Hart Ditch).	\$438	\$596	\$87
Butler	158	9\$3008	6/2015	Bridge improvements 0.7 mile west of Rte. BB (drainage ditch).	\$410	\$242	\$30
Butler	51	9S3014H	2/2015	Pavement improvements from Rte. 53 to Arkansas State line.	\$667	\$621	\$9
Butler	51	9\$30141	2/2015	Pavement improvements from Rte. B to Rte. 53.	\$992	\$915	\$29
Butler	60	0P2274	4/2015	Intersection improvements at Oak Grove Road and Bus. 67 in Poplar Bluff.	\$942	\$1,308	\$62
Butler	60	9P3083	4/2015	Intersection improvements at Township Line Road and Rte. 60 near Poplar Bluff.	\$502	\$278	\$26

 $<sup>{\</sup>bf *Includes\ preliminary\ engineering,\ right\ of\ way,\ utilities,\ construction,\ and\ construction\ engineering.}$ 

10/23/2015 **MoDOT** Page 86 of 99

(Dollars are in Thousands)

					(Dollars are III Thousands)			
County	Route	Job No.	Award Date	Description of Improvement / Location	Estimate *	Project Cost at Award *	Cost through SFY 2015	
Butler	67	0P0959	6/2012	Capacity improvements 1.5 miles south of Rte. M to 1 mile south of Rte. 160.	\$27,518	\$24,091	\$24,874	
Butler	67	0P2273	4/2012	Construction of interchange at Rte. 67 and Oak Grove Road in Poplar Bluff.	\$7,506	\$6,443	\$6,781	
Butler	67	9P3003	4/2015	Pavement improvements from 0.5 mile south of Rte. 60 east in Poplar Bluff to 6.5 miles north of Rte. 60 east.	\$2,567	\$2,008	\$17	
Butler	PP	0\$0919	5/2015	Intersection improvements 1.5 miles west of Poplar Bluff at County Road 441 (Township Line Road).	\$1,459	\$1,580	\$616	
Butler	PP	0S2294	2/2015	Bridge improvements over Pike Creek in Poplar Bluff.	\$1,896	\$1,929	\$1,732	
Butler	PP	9S3066	2/2015	Pavement improvements from end of two lane section to bridge over Pike Creek in Poplar Bluff.	\$547	\$641	\$598	
Butler	WW	9\$3062	2/2015	Pavement improvements from Union Pacific Railroad bridge to Rte. 53 in Poplar Bluff.	\$357	\$377	\$323	
Cape Girardeau	177	0S2303	3/2014	Pavement improvements from Rte. 61 to Rte. J.	\$3,439	\$1,829	\$1,878	

 $<sup>{\</sup>bf *Includes\ preliminary\ engineering,\ right\ of\ way,\ utilities,\ construction,\ and\ construction\ engineering.}$ 

10/23/2015 **MoDOT** Page 87 of 99

(Dollars are in Thousands)

						ars are in Tho	<del>uourruo,</del>
County	Route	Job No.	Award Date	Description of Improvement / Location	Estimate *	Project Cost at Award *	Cost through SFY 2015
Cape Girardeau	25	9S3014K	3/2015	Pavement improvements from Rte. 34 in Jackson to Rte. K.	\$431	\$593	\$128
Cape Girardeau	61	0P2304	3/2014	Pavement improvements from Rte. 177 to I-55 near Jackson.	\$744	\$506	\$516
Cape Girardeau	61	9\$3005	5/2015	Bridge improvements over Hughes Creek.	\$1,054	\$1,003	\$308
Cape Girardeau	61	9\$3081	3/2014	Widen left turn lane along Rte. 61 from Deerwood Lane to Cane Creek Road in Jackson.	\$487	\$414	\$513
Cape Girardeau	77	9P3061	3/2015	Pavement improvements from Rte. 25 north of Chaffee to County Road 264.	\$1,358	\$753	\$47
Cape Girardeau	00	0S2256	4/2012	Pavement improvements from Rte. 34 to Rte. Z.	\$1,109	\$1,580	\$1,839
Cape Girardeau	W	0S2302	3/2014	Pavement improvements from Rte. 177 to LaSalle Avenue near Cape Girardeau.	\$333	\$858	\$810
Cape Girardeau	Y	9\$3053	3/2015	Pavement improvements from Rte. 61 near Jackson to Rte. V.	\$840	\$457	\$16

 $<sup>{\</sup>bf *Includes\ preliminary\ engineering,\ right\ of\ way,\ utilities,\ construction,\ and\ construction\ engineering.}$ 

10/23/2015 **MoDOT** Page 88 of 99

(Dollars are in Thousands)

					(20)	ars are ili Tiloi	usunus
County	Route	Job No.	Award Date	Description of Improvement / Location	Estimate *	Project Cost at Award *	Cost through SFY 2015
Cape Girardeau	Z	0S2255	4/2012	Pavement improvements from Rte. F to Rte. 25.	\$724	\$587	\$686
Carter	21	9P3019	7/2013	Pavement improvements from Rte. 60 to Rte. 160.	\$5,521	\$4,445	\$4,626
Douglas	14	8S2460	11/2014	Pavement improvements west of Rte. 5 in Ava.	\$56	\$117	\$0
Douglas	14	8S2464	11/2014	Pavement, drainage and pedestrian improvements from 12th Avenue to Washington Avenue in Ava.	\$1,634	\$1,455	\$774
Douglas	5	8P2454	4/2015	Pavement improvements from south of Rte. A in Douglas County to Rte. 160 in Gainesville.	\$2,091	\$2,277	\$2
Dunklin	412	9P3077	12/2014	Intersection improvements from Rte. 84 to Rte. VV in Kennett.	\$7,404	\$7,827	\$1,916
Dunklin	412	9\$3010	6/2015	Intersection improvements at Rte. 412 and Rte. 25, Rte. 412 and Rte. 84 in Kennett, Rte. 164 and Rte. 61, Rte. 164 and I-55 in Steele, Rte. 61 and Rte. HH in Sikeston.	\$3,408	\$4,198	\$195
Dunklin	62	9P3100	2/2015	Bridge replacement over Union Pacific Railroad in Campbell.	\$1,803	\$1,997	\$698

 $<sup>{\</sup>bf *Includes\ preliminary\ engineering,\ right\ of\ way,\ utilities,\ construction,\ and\ construction\ engineering.}$ 

10/23/2015 **MoDOT** Page 89 of 99

(Dollars are in Thousands)

Route 101	<b>Job No.</b> 9P2245D	Award Date	Description of Improvement / Location	Estimate *	Project Cost at Award *	Cost through SFY 2015
101	9P2245D					3F1 2013
		12/2013	Pavement improvements from Rte. 160 to Arkansas State line.	\$1,105	\$1,026	\$1,056
63	9P2177	11/2011	Capacity improvements to complete four-lane undivided roadway from Rte. 160 to Bus. 63 South.	\$6,154	\$7,869	\$7,922
K	9P2245E	12/2013	Pavement improvements from Rte. KK to Rte. 63.	\$869	\$761	\$743
105	0P2268	12/2010	Pavement improvements from Rte. 62 to I-57 in Charleston.	\$1,166	\$803	\$686
57	913005	11/2014	Pavement improvements from 4 miles south of Rte. 105 to 2.5 miles north of Rte. 105.	\$1,585	\$1,340	\$20
62	0S2189	12/2010	Pavement improvements from Marshall Street to I-57 in Charleston.	\$1,780	\$885	\$829
С	9\$3004	3/2015	Bridge improvements 0.3 mile west of Rte. 105 (Lateral Ditch #4).	\$592	\$645	\$133
61	0S2287	4/2013	Pavement improvements from Sikeston to New Madrid.	\$2,828	\$3,560	\$3,544
	K 105	K 9P2245E  105 0P2268  57 9I3005  62 0S2189  C 9S3004	K 9P2245E 12/2013  105 0P2268 12/2010  57 9I3005 11/2014  62 0S2189 12/2010  C 9S3004 3/2015	Bus. 63 South.  K 9P2245E 12/2013 Pavement improvements from Rte. KK to Rte. 63.  105 0P2268 12/2010 Pavement improvements from Rte. 62 to I-57 in Charleston.  57 9I3005 11/2014 Pavement improvements from 4 miles south of Rte. 105 to 2.5 miles north of Rte. 105.  62 0S2189 12/2010 Pavement improvements from Marshall Street to I-57 in Charleston.  C 9S3004 3/2015 Bridge improvements 0.3 mile west of Rte. 105 (Lateral Ditch #4).	Bus. 63 South.  K 9P2245E 12/2013 Pavement improvements from Rte. KK to Rte. 63. \$869  105 0P2268 12/2010 Pavement improvements from Rte. 62 to I-57 in Charleston. \$1,166  57 9I3005 11/2014 Pavement improvements from 4 miles south of Rte. 105 to 2.5 miles north of Rte. 105. \$1,585  62 0S2189 12/2010 Pavement improvements from Marshall Street to I-57 in Charleston. \$1,780  C 9S3004 3/2015 Bridge improvements 0.3 mile west of Rte. 105 (Lateral Ditch #4). \$592	Bus. 63 South.

 $<sup>{\</sup>bf *Includes\ preliminary\ engineering,\ right\ of\ way,\ utilities,\ construction,\ and\ construction\ engineering.}$ 

10/23/2015 **MoDOT** Page 90 of 99

(Dollars are in Thousands)

Route	Job No.	A				
nouto	JOB NO.	Award Date	Description of Improvement / Location	Estimate *	Project Cost at Award *	Cost through SFY 2015
61	9S3085	6/2014	Geometric improvements and new signalized intersection from 0.1 mile south of Rte. 60 to 0.4 mile south of Rte. 60 in Sikeston.	\$898	\$840	\$1,015
Н	9\$3031	2/2014	Pavement improvements from beginning of state maintenance to Rte. 61 near Matthews.	\$552	\$462	\$468
Т	9\$3030	12/2014	Pavement improvements from Rte. 61 to the end of state maintenance.	\$965	\$628	\$7
19	9S3014Q	2/2015	Pavement improvements from Rte. 160 to Rte. 63.	\$1,227	\$1,333	\$0
P	9S3014C	2/2015	Pavement improvements from Rte. M to Rte. 160.	\$917	\$808	\$3
95	8S2171	12/2013	Bridge improvement over Pond Fork south of Rte. D.	\$1,153	\$854	\$1,017
164	9S3014F	12/2014	Pavement improvements from I-55 east of Steele to Rte. D.	\$498	\$450	\$16
55	913003	11/2014	Pavement improvements from Hayti to Matthews.	\$7,914	\$10,505	\$75
	H T 19 95	H 9S3031  T 9S3030  19 9S3014Q  P 9S3014C  95 8S2171  164 9S3014F	H 9S3031 2/2014  T 9S3030 12/2014  19 9S3014Q 2/2015  P 9S3014C 2/2015  95 8S2171 12/2013  164 9S3014F 12/2014	H 9S3031 2/2014 Pavement improvements from beginning of state maintenance to Rte. 61 near Matthews.  T 9S3030 12/2014 Pavement improvements from Rte. 61 to the end of state maintenance.  19 9S3014Q 2/2015 Pavement improvements from Rte. 160 to Rte. 63.  P 9S3014C 2/2015 Pavement improvements from Rte. M to Rte. 160.  95 8S2171 12/2013 Bridge improvement over Pond Fork south of Rte. D.	H   9S3031   2/2014   Pavement improvements from beginning of state maintenance to Rte. 61 near   \$552     T   9S3030   12/2014   Pavement improvements from Rte. 61 to the end of state maintenance.   \$965     T   9S3014Q   2/2015   Pavement improvements from Rte. 160 to Rte. 63.   \$1,227     P   9S3014Q   2/2015   Pavement improvements from Rte. 160 to Rte. 63.   \$1,227     P   9S3014C   2/2015   Pavement improvements from Rte. M to Rte. 160.   \$917     95   8S2171   12/2013   Bridge improvement over Pond Fork south of Rte. D.   \$1,153     164   9S3014F   12/2014   Pavement improvements from I-55 east of Steele to Rte. D.   \$498	61         9S3085         6/2014         Geometric improvements and new signalized intersection from 0.1 mile south of Rte. 60 to 0.4 mile south of Rte. 60 in Sikeston.         \$898         \$840           H         9S3031         2/2014         Pavement improvements from beginning of state maintenance to Rte. 61 near Matthews.         \$552         \$462           T         9S3030         12/2014         Pavement improvements from Rte. 61 to the end of state maintenance.         \$965         \$628           19         9S3014Q         2/2015         Pavement improvements from Rte. 160 to Rte. 63.         \$1,227         \$1,333           P         9S3014C         2/2015         Pavement improvements from Rte. M to Rte. 160.         \$917         \$808           95         8S2171         12/2013         Bridge improvement over Pond Fork south of Rte. D.         \$1,153         \$854           164         9S3014F         12/2014         Pavement improvements from I-55 east of Steele to Rte. D.         \$498         \$450

 $<sup>{\</sup>bf *Includes\ preliminary\ engineering,\ right\ of\ way,\ utilities,\ construction,\ and\ construction\ engineering.}$ 

10/23/2015 **MoDOT** Page 91 of 99

(Dollars are in Thousands)

						usanusj
Route	Job No.	Award Date	Description of Improvement / Location	Estimate *	Project Cost at Award *	Cost through SFY 2015
55	9P2244B	2/2015	Pavement improvements northbound from 3.9 miles south of Rte. 84 to 0.3 mile south of Rte. 84.	\$4,425	\$5,902	\$795
55	9S3029	12/2014	Pavement improvements on outer road from Rte. T to Rte. A.	\$359	\$231	\$3
A	9S3014E	12/2014	Pavement improvements from Rte. EE to I-55.	\$1,048	\$818	\$12
51	0P2293	2/2014	Pavement improvements from McBride to Perryville.	\$1,811	\$952	\$979
21	9P0582	7/2013	Pavement improvements from Rte. 106 to Rte. 34.	\$3,150	\$3,816	\$3,727
34	0P2306	3/2015	Pavement improvements from the Reynolds County line to Piedmont.	\$4,242	\$3,656	\$49
160	9P2222	6/2014	Roadway improvements from Rte. JJ in Ripley County to Rte. 67 in Butler County.	\$9,799	\$9,325	\$4,431
55	010943	6/2010	Construct outer road connection from Rte. K in Scott City north to existing outer road south of Rte. AB.	\$5,844	\$6,302	\$8,028
	55 55 A 51 21 34 160	55 9P2244B  55 9S3029  A 9S3014E  51 0P2293  21 9P0582  34 0P2306  160 9P2222	55 9P2244B 2/2015  55 9S3029 12/2014  A 9S3014E 12/2014  51 0P2293 2/2014  21 9P0582 7/2013  34 0P2306 3/2015  160 9P2222 6/2014	9P2244B 2/2015 Pavement improvements northbound from 3.9 miles south of Rte. 84 to 0.3 mile south of Rte. 84.  9S3029 12/2014 Pavement improvements on outer road from Rte. T to Rte. A.  A 9S3014E 12/2014 Pavement improvements from Rte. EE to I-55.  51 0P2293 2/2014 Pavement improvements from McBride to Perryville.  21 9P0582 7/2013 Pavement improvements from Rte. 106 to Rte. 34.  34 0P2306 3/2015 Pavement improvements from the Reynolds County line to Piedmont.  160 9P2222 6/2014 Roadway improvements from Rte. JJ in Ripley County to Rte. 67 in Butler County.	S5   S2029   12/2014   Pavement improvements northbound from 3.9 miles south of Rte. 84 to 0.3 mile south of Rte. 84.   \$4,425	55         9P2244B         2/2015         Pavement improvements northbound from 3.9 miles south of Rte. 84 to 0.3 mile south of Rte. 84.         \$4,425         \$5,902           55         9S3029         12/2014         Pavement improvements on outer road from Rte. T to Rte. A.         \$359         \$231           A         9S3014E         12/2014         Pavement improvements from Rte. EE to I-55.         \$1,048         \$818           51         0P2293         2/2014         Pavement improvements from McBride to Perryville.         \$1,811         \$952           21         9P0582         7/2013         Pavement improvements from Rte. 106 to Rte. 34.         \$3,150         \$3,816           34         0P2306         3/2015         Pavement improvements from the Reynolds County line to Piedmont.         \$4,242         \$3,656           160         9P2222         6/2014         Roadway improvements from Rte. JJ in Ripley County to Rte. 67 in Butler County.         \$9,799         \$9,325           55         010943         6/2010         Construct outer road connection from Rte. K in Scott City north to existing outer road         \$5,844         \$6,302

 $<sup>{\</sup>bf *Includes\ preliminary\ engineering,\ right\ of\ way,\ utilities,\ construction,\ and\ construction\ engineering.}$ 

10/23/2015 **MoDOT** Page 92 of 99

(Dollars are in Thousands)

		1			(Donars are in Triousanus)			
County	Route	Job No.	Award Date	Description of Improvement / Location	Estimate *	Project Cost at Award *	Cost through SFY 2015	
Scott	55	010956B	11/2014	Demolition of structures at the intersections of I-55 and Rte. PP, Rte. 60 and Rte. 21 south, 1 mile south of Rte. 63 and Rte. Z and on Edwards Street in Sikeston.	\$171	\$141	\$168	
Scott	55	012179	12/2012	Pavement improvements from Rte. 77 to I-57.	\$12,578	\$9,472	\$9,509	
Scott	55	013001S	4/2015	Job Order Contracting for concrete pavement repair from Rte. 60 in Scott County to the Arkansas State line and all of I-155.	\$136	\$140	\$2	
Scott	55	0l3001T	4/2015	Job Order Contracting for asphalt pavement repair from Rte. 60 in Scott County to the Arkansas State line and all of I-155.	\$136	\$140	\$2	
Scott	55	2l2165U	4/2013	Job Order Contracting for pavement repair (concrete only) from Rte. 60 in Scott County to the Arkansas State line and all of I-155.	\$136	\$138	\$461	
Scott	55	2l2166V	3/2014	Job Order Contracting for pavement repair (asphalt) from Rte. 60 in Scott County to the Arkansas State line and all of I-155.	\$136	\$138	\$0	
Scott	55	913004	11/2014	Pavement improvements from Scott City to Fruitland.	\$5,152	\$6,671	\$1,386	
Scott	61	0S2286	4/2013	Pavement improvements from Rte. 77 to Sikeston.	\$1,470	\$1,850	\$1,855	
		1						

 $<sup>{\</sup>bf *Includes\ preliminary\ engineering,\ right\ of\ way,\ utilities,\ construction,\ and\ construction\ engineering.}$ 

10/23/2015 **MoDOT** Page 93 of 99

(Dollars are in Thousands)

Route 62	<b>Job No.</b> 9S3014P	Award Date 3/2015	Description of Improvement / Location	Estimate *	Project Cost at Award *	Cost through SFY 2015
62	9S3014P	3/2015				00
			Pavement improvements from Rte. AA in Scott County to Rte. B in Mississippi County.	\$1,000	\$946	\$16
77	9S3014J	3/2015	Pavement improvements from Rte. 61 to Rte. D.	\$1,082	\$965	\$25
D	9S3014M	3/2015	Pavement improvements from Rte. 77 to Rte. N.	\$418	\$255	\$219
К	9\$3094	4/2015	Widening to accommodate two-way left turn lane from Crites Street to Chester Street in Scott City.	\$514	\$438	\$24
N	9S3014N	3/2015	Pavement improvements from Rte. D to Charleston.	\$839	\$555	\$488
N	9S3014O	3/2015	Pavement improvements from the beginning of state maintenance to Rte. E.	\$755	\$529	\$17
PP	9S3014L	3/2015	Pavement improvements from Rte. 61 to Rte. N.	\$663	\$359	\$245
106	9P2245B	7/2013	Pavement improvements from Rte. H to Rte. 21.	\$4,118	\$4,150	\$3,719
10	6	6 9P2245B	6 9P2245B 7/2013	6 9P2245B 7/2013 Pavement improvements from Rte. H to Rte. 21.	6 9P2245B 7/2013 Pavement improvements from Rte. H to Rte. 21. \$4,118	6 9P2245B 7/2013 Pavement improvements from Rte. H to Rte. 21. \$4,118 \$4,150

 $<sup>{\</sup>bf *Includes\ preliminary\ engineering,\ right\ of\ way,\ utilities,\ construction,\ and\ construction\ engineering.}$ 

10/23/2015 **MoDOT** Page 94 of 99

(Dollars are in Thousands)

					(2011)	ars are in Tho	uourrao,
nty Rou	ute	Job No.	Award Date	Description of Improvement / Location	Estimate *	Project Cost at Award *	Cost through SFY 2015
n 19	ЭВ	9P3101	2/2015	Intersections and roadway improvements on County Road 19B and County Road 250.	\$13,954	\$10,679	\$2,482
n 99	9	9S3014B	2/2015	Pavement improvements from Rte. 60 to Rte. 160.	\$1,563	\$1,286	\$644
cois 8	3	9P3090	2/2014	Widen for turn lane at the intersection of Rte. 8 and Hunt Street in Leadwood.	\$63	\$75	\$92
cois Colun	mbia St.	0S2182	4/2014	Pavement and sidewalk improvements from Westmount Drive to Rte. 32 in Farmington.	\$1,933	\$1,514	\$1,744
cois H	<b>-</b>	0S2283	4/2014	Pavement improvements from Rte. W to Rte. DD.	\$754	\$594	\$608
cois C	0	0S2290	2/2014	Pavement improvements from Rte. 32 in Leadington to Dalton Street in Park Hills.	\$61	\$61	\$66
cois P	0	0S2299	2/2014	Pavement improvements from the east junction of Rte. 8 to the west junction of Rte. 8 in Desloge.	\$207	\$162	\$179
cois Z	Z	0S2284	2/2014	Pavement improvements from Rte. 8 to Bus. 32 in Park Hills.	\$226	\$144	\$159
cois Z	<u>Z</u>		0S2284	0S2284 2/2014			

 $<sup>{\</sup>bf *Includes\ preliminary\ engineering,\ right\ of\ way,\ utilities,\ construction,\ and\ construction\ engineering.}$ 

10/23/2015 **MoDOT** Page 95 of 99

(Dollars are in Thousands)

					120	ars are ili ilio	acarrac)
County	Route	Job No.	Award Date	Description of Improvement / Location	Estimate *	Project Cost at Award *	Cost through SFY 2015
Ste. Genevieve	55	012180	12/2013	Pavement improvements from Rte. M to Rte. 51.	\$10,257	\$9,806	\$10,167
Ste. Genevieve	55	0l3001Q	4/2015	Job Order Contracting for concrete pavement repair from the Jefferson County line to Rte. 60 in Scott County and all of I-57 in Mississippi County.	\$136	\$140	\$2
Ste. Genevieve	55	0l3001R	4/2015	Job Order Contracting for asphalt pavement repair from the Jefferson County line to Rte. 60 in Scott County and all of I-57 in Mississippi County.	\$136	\$140	\$2
Ste. Genevieve	55	2l2165S	4/2013	Job Order Contracting for pavement improvements (concrete only) from Rte. 32 in Ste. Genevieve County to Rte. 60 in Scott County, and all of I-57 in Mississippi County.	\$136	\$138	\$411
Ste. Genevieve	55	2l2166T	3/2014	Job Order Contracting for pavement repair (asphalt) from the Jefferson County line to Rte. 60 in Scott County, and all of I-57 in Mississippi County.	\$136	\$138	\$0
Stoddard	114	9\$3054	6/2014	Pavement improvements from Rte. 25 to Rte. 60 and on city streets in Dexter.	\$4,246	\$3,616	\$1,946
Stoddard	60	9P3095	6/2014	Improve intersections at Stoddard County Road 785 and Rtes. 60 and 114.	\$621	\$679	\$661
Stoddard	AF	9S3052	2/2014	Pavement improvements from the beginning of state maintenance to Rte. 25.	\$349	\$264	\$242

 $<sup>{\</sup>bf *Includes\ preliminary\ engineering,\ right\ of\ way,\ utilities,\ construction,\ and\ construction\ engineering.}$ 

10/23/2015 **MoDOT** Page 96 of 99

(Dollars are in Thousands)

Route	Job No.	A Dete	B 1 (1 (1 (1 (1 (1 (1 (1 (1 (1 (1 (1 (1 (		I	
itouto	JUD NO.	Award Date	Description of Improvement / Location	Estimate *	Project Cost at Award *	Cost through SFY 2015
E	9S3041	2/2014	Pavement improvements from Rte. 25 in Bloomfield to Rte. N.	\$551	\$592	\$565
Z	9P2245C	2/2014	Pavement improvements from Rte. 25 to Rte. 153.	\$643	\$587	\$573
63	9P2203	6/2015	Pavement improvements from the bridge over Brushy Creek to just north of bridge over Indian Creek in Houston.	\$1,853	\$2,057	\$102
Various	9P2217	3/2014	ADA improvements at various locations in various counties in the Southeast District.	\$284	\$702	\$631
Various	9P2264H	11/2014	Improve guardrail on divided highways at various bridge locations within the Southeast District.	\$1,139	\$1,472	\$9
Various	9P2264S	2/2014	Signing and striping improvements at various intersections in the Southeast District.	\$310	\$124	\$150
Various	9P3009	6/2013	Job Order Contracting for guard cable and guardrail repair throughout the Southeast District.	\$272	\$270	\$841
Various	9P3073	4/2015	Job Order Contracting for guard cable and guardrail repair at various locations in the Southeast District.	\$270	\$275	\$5
	Z 63 Various Various Various	Z 9P2245C  63 9P2203  Various 9P2217  Various 9P2264H  Various 9P2264S  Various 9P3009	Z 9P2245C 2/2014  63 9P2203 6/2015  Various 9P2217 3/2014  Various 9P2264H 11/2014  Various 9P2264S 2/2014  Various 9P3009 6/2013	Z 9P2245C 2/2014 Pavement improvements from Rte. 25 to Rte. 153.  63 9P2203 6/2015 Pavement improvements from the bridge over Brushy Creek to just north of bridge over Indian Creek in Houston.  Various 9P2217 3/2014 ADA improvements at various locations in various counties in the Southeast District.  Various 9P2264H 11/2014 Improve guardrail on divided highways at various bridge locations within the Southeast District.  Various 9P2264S 2/2014 Signing and striping improvements at various intersections in the Southeast District.  Various 9P3009 6/2013 Job Order Contracting for guard cable and guardrail repair throughout the Southeast District.  Various 9P3073 4/2015 Job Order Contracting for guard cable and guardrail repair at various locations in the	Z 9P2245C 2/2014 Pavement improvements from Rte. 25 to Rte. 153. \$643  63 9P2203 6/2015 Pavement improvements from the bridge over Brushy Creek to just north of bridge \$1,853 over Indian Creek in Houston.  Various 9P2217 3/2014 ADA improvements at various locations in various counties in the Southeast District. \$284  Various 9P2264H 11/2014 Improve guardrail on divided highways at various bridge locations within the Southeast District. \$1,139  Various 9P2264S 2/2014 Signing and striping improvements at various intersections in the Southeast District. \$310  Various 9P3009 6/2013 Job Order Contracting for guard cable and guardrail repair throughout the Southeast District.	E 9S3041 2/2014 Pavement improvements from Rte. 25 in Bloomfield to Rte. N. \$551 \$592  Z 9P2245C 2/2014 Pavement improvements from Rte. 25 to Rte. 153. \$643 \$587  63 9P2203 6/2015 Pavement improvements from the bridge over Brushy Creek to just north of bridge \$1,853 \$2,057  Various 9P2217 3/2014 ADA improvements at various locations in various counties in the Southeast District. \$284 \$702  Various 9P2264H 11/2014 Improve guardrail on divided highways at various bridge locations within the Southeast District. \$1,139 \$1,472  Various 9P2264S 2/2014 Signing and striping improvements at various intersections in the Southeast District. \$310 \$124  Various 9P3009 6/2013 Job Order Contracting for guard cable and guardrail repair throughout the Southeast \$272 \$270  Various 9P3073 4/2015 Job Order Contracting for guard cable and guardrail repair at various locations in the

 $<sup>{\</sup>bf *Includes\ preliminary\ engineering,\ right\ of\ way,\ utilities,\ construction,\ and\ construction\ engineering.}$ 

10/23/2015 **MoDOT** Page 97 of 99

(Dollars are in Thousands)

County	Route	Job No.	Award Date	Description of Improvement / Location	Estimate *	Project Cost at Award *	Cost through SFY 2015
Wayne	A	9S3014R	3/2015	Pavement improvements from Rte. 49 to Rte. 67.	\$639	\$603	\$0
Wayne	Z	9S3013	4/2015	Bridge improvements over McGee Creek.	\$682	\$736	\$368
Wright	60	8P2393	12/2013	Signal and interchange ramp improvements at Rte. 95 in Mountain Grove.	\$1,046	\$1,194	\$1,284

10/23/2015 **MoDOT** Page 98 of 99

(Dollars are in Thousands)

County	Route	Job No.	Award Date	Description of Improvement / Location	Estimate *	Project Cost at Award *	Cost through SFY 2015
Total Count of Projects: 779						\$2,874,444	\$2,173,393

The completion date of a project is determined by the date the final transaction has been made on a project. This date is determined by the Controller's office and is captured in the construction database, Site Manager.

The completion date of a project is determined by , the field "LASTMODDATE' from site manager, which is determined by FMS. A project is not considered to be completed until the final approval.

Estimate: Estimate is the sum of preliminary engineering, construction engineering, construction contingencies, right of way incidentals, right of way acquired, utilities, and construction estimate.

Award Cost: Award cost is the sum of the award cost plus 10% (for the construction engineering and construction contingencies) and the actual costs of both right of way and preliminary engineering.

10/23/2015 **MoDOT** Page 99 of 99

AVIATION							
County	Airport	Project No.	Award Year	Description	STIP Estimate	<b>Award Cost</b>	Cost thru SFY15
Gentry	Albany	AIR 096-04A	2009	Master Plan/Airport Layout Plan	108,000	40,500	C
Douglas	Ava	AIR 106-102A	2010	Land acquisition	90,000	96,255	34,017
Camden	Camdenton	14-045B-1	2014	Land acquisition	540,000	518,200	383,172
Statewide	Commercial Service		2010	Air service promotion	2,000,000	2,000,000	1,657,027
Statewide	Commercial Service		2015	Air service promotion	2,000,000	2,000,000	26,292
Crawford	Cuba	AIR 126-59A	2012	Land Acquisition	75,000	63,900	63,900
St. Francois	Farmington	AIR 086-61C	2008	Land acquisition	665,000	484,200	406,477
St. Francois	Farmington	11-061C-1	2011	Land Acquisition	1,567,218	1,186,953	1,156,484
Madison	Fredericktown	13-069A-1	2013	Airfield pavement maintenance	1,305,000	1,213,476	1,058,497
Camden	Grand Glaize	13-045A-1	2013	Land acquisition and building demolition	616,391	567,828	563,956
Callaway	Jefferson City	13-040B-2/AIR 136-40B- 1	2014	Runway rehabilitation, runway lighting improvements, Taxiway B construction	6,840,000	6,510,107	450,101
Adair	Kirksville	14-028A-1	2014	Runway lighting improvements	593,725	622,797	621,776
Jackson	Lee's Summit	11-109A-1 AIR 116-109A	2011	Design runway 18/36 extension and widening	585,000	455,537	301,575
Jackson	Lee's Summit	11-109A-2 AIR 116-109A1	2011	Land acquisition	4,436,026	2,988,488	2,940,114
Lincoln	Lincoln County	AIR 076-53A	2007	Airport feasibility and site selection study, Airport Master Plan	180,000	180,000	126,450
Lincoln	Lincoln County	AIR 096-53A	2009	Airport master plan	171,000	45,000	97,900
Macon	Macon	10-031A-1 10-031A-1A 10-031A-1B 10-031A-1C 10-031A-2	2010	Acquire land, extend and widen runway, grading	4,074,894	4,443,338	4,388,431
Mississippi	Mississippi County (Charleston)	AIR 136-078A	2013	Airfield Lighting Improvements	477,000	414,827	413,338
Randolph	Moberly	13-034A-1	2014	Reconstruct Runway 5/23	1,530,000	1,564,019	236,600
Barry	Monett	13-098B-1/AIR 136-98B	2013	Land acquisition and land acq services	2,260,901	1,562,038	
Buchanan	St. Joseph (Rosecrans)	14-012A-1	2014	Master Plan and Airport Layout Plan Update	315,000	317,484	
Saint Louis	Saint Louis (Spirit)	AIR 096-113A1	2009	Land acquisition	1,542,800	213,300	161,586
Pettis	Sedalia	10-020A-2/AIR 136-20A	2013	Reconstruct Runway 18/36	4,750,000	3,415,241	3,175,829
Greene	Springfield-Branson	AIR 126-092A1	2012	Construct General aviation apron	5,175,000	5,077,822	
Putnam	Unionville	AIR 096-24A	2009	Airport Layout Plan	58,500	54,000	
Washington	Washington County (Potosi)	13-060A-1	2013	Airport Master Plan, Airport Layout Plan Update	270,000	258,112	
Pulaski	Waynesville (US Army)	11-057B-1	2012	Fuel storage facility	598,500	599,070	508,068
				AVIATION TOTAL	42,824,955	36,892,492	25,433,265

The STIP estimate reflects the federal and state funding share programmed for the aviation project.

MoDOT aviation also administers a general aviation airport entitlement program. MoDOT acts as a pass through agency for these funds.

RAIL							
County	DOT#	URO Case No.	Award Year	Description	STIP Estimate	Award Cost	Cost thru SFY 15
Adair	005 081U	13-111	2014	Install new lights and gates	200,000	238,389	199,718
Marion	063 536E	14-22	2015	Install new lights and gates	200,000	79,709	0
Holt	070 158D	11-40	2013	Install new lights, gates and surfaces	200,000	430,594	215,016
Monroe	072 697Y	13-85	2013	Install new lights, gates and surface	200,000	236,294	170,960
Clay	079 365D 483	12-38	2014	Install new lights and gates; new roadway and surfaces	200,000	68,266	0
Platte	095 192G	14-18	2014	Install new lights, gates and surface; roadway improvements at crossing	200,000	277,445	161,881
Buchanan	095 232C	14-16	2015	Install new lights, gates and surface	200,000	270,574	0
Audrain	293 315L	13-78	2013	Install new lights and gates	200,000	253,050	142,779
Audrain	293 347S	13-77	2014	Install new lights and gates	144,000	269,100	140,042
Audrain	293 349F	13-76	2014	Install new lights and gates, roadway improvements	144,000	355,631	219,874
Howard	293 423H	13-75	2013	Upgrade lights from incandescent to LEDs, install new surface	200,000	152,618	87,479
Lafayette	293 556A	13-34	2014	Install new lights, gates and cantilevers	200,000	319,050	9,661
Lafayette	293 565Y	13-74	2013	Install new lights and gates	200,000	294,500	184,573
Jackson	293 576L	12-37	2014	Install new lights and gates	100,000	107,250	43,372
Bates	329 876F	13-41	2013	Install new lights, gates and cantilevers	200,000	383,000	
Bates	329 880V	13-42	2014	Install new lights and gates	200,000	324,450	
Bates	329 904G	13-73	2013	Install new lights and gates	200,000	280,000	219,738
Vernon	329 929C	13-43	2013	Install new lights and gates	200,000	228,800	161,243
Vernon	329 937U	13-72	2013	Install new lights and gates	200,000	313,300	
Vernon	329 956Y	13-44	2013	Install new lights and gates	200,000	317,500	239,097
Barton	329 972H	13-45	2013	Install new lights and gates	200,000	310,350	
Barton	329 981G	13-46	2013	Install new lights and gates	200,000	332,460	
McDonald	330 155C	13-71	2014	Install new lights, gates and cantilevers	200,000	339,750	
McDonald	330 156J	13-50	2014	Install new lights and gates	200,000	304,650	
St Louis City	424 787X	13-132	2015	Install new lights and gates	100,000	111,300	
St Louis City	424 792U	13-133	2015	Install new lights and gates	100,000	113,096	
St Louis City	424 793B	13-134	2015	Install new lights and gates	100,000	98,962	5,130
St Louis City	424 855W	14-7	2015	Install new lights and gates	200,000	194,030	
St Louis City	424 862G	13-136	2015	Install new lights and gates	100,000	116,603	
St Louis City	424 863N	13-137	2015	Install new lights and gates	100,000	113,206	
St Louis City	424 866J	13-138	2015	Install new lights and gates	100,000	122,079	
St Louis City	424 904R	13-135	2015	Install new lights, gates and surface	100,000	147,431	6,091
Jasper	434 795S	13-114	2014	Install new lights and gates	200,000	258,506	
Stone	435 074V	13-116	2014	Install new lights, gates and cantilevers	200,000	318,424	21,240
Stone	435 075C	13-115	2015	Install new lights, gates, cantilevers and surface; roadway improvements at crossing	200,000	458,703	0
Cass	443 025U	10-19	2011	Install new lights and gates	200,000	268,159	171,984
Bates	443 041D	13-117	2014	Install new lights and gates	200,000	252,176	

Vernon	443 184B	13-118	2014	Install new lights and gates	200,000	286,213	24,243
Greene	445 067M	14-19	2017	Install new lights, cantilevers, circuitry and	200,000	225,710	11,429
			2015	surface			
Wayne	446 037Y	13-52	2014	Install new lights, gates, cantilevers and surface; roadway improvements at crossing	200,000	480,407	14,606
Butler	446 318H	13-1	2013	Install new lights and gates	250,000	450,494	261,115
St Francois	446 448E	13-119	2014	Install new lights and gates	200,000	347,174	277,532
St. Louis	480 292W	07-0017	2011	Install new lights and gates	230,000	212,355	140,154
Boone	480 800J	10-36		Upgrade lights from incandescent to LEDs;	175,000	114,000	2,532
2000			2013	install new signal bungalow & foundations	,,,,,,,,,,,,,,,,,,,,,,,,,,,,,,,,,,,,	,000	_,00_
Montgomery	483 617N	10-77	2014	Install new lights and gates	200,000	274,856	196,353
Audrain	483 646Y	13-79	2014	Install new lights and gates	200,000	295,868	0
Audrain	483 648M	13-80	2014	Install new lights and gates	200,000	247,829	0
Ray	483 837J	13-95	2014	Install new lights and gates	150,000	219,966	0
Ray	483 842F	13-96	2014	Install new lights and gates	150,000	203,111	150,286
Ray	483 850X	13-97	2014	Install new lights and gates	150,000	295,574	218,895
Jefferson	663 876X	13-105	2014	Install new lights, gates, cantilever and surface	200,000	276,173	193,191
Ste Genevieve	663 928M	13-87	2014	Upgrade lights from incandescent to LEDs, install new surfaces	150,000	103,706	37,611
Greene	664 097H	13-124	2014	Install new lights, gates and cantilevers	200,000	268,470	196,317
Greene	664 251D	13-140	2014	New surface	30,800	30,800	0
Pemiscot	665 542W	13-81	2014	Install new lights, gates and surface	200,000	416,166	386,158
New Madrid	665 580F	13-82	2014	Install new lights, gates and surface	200,000	236,312	185,251
Scott	665 634J	13-83	2014	Install new lights, gates and surface	200,000	361,311	209,020
Scott	665 641U	10-66	2012	Install new lights and gates	200,000	366,397	333,848
Greene	667 612R	14-31		Construct grade sepration to replace existing at grade crossing	2,500,000	2,751,873	900,083
Wright	667 694A	13-106	2015	Permanently close crossing	200,000	30,000	0
Oregon	667 813G	12-11	2012	Install new lights and gates	200,000	355,368	373,940
Newton	668 373W	13-130		Install new lights, gates, cantilevers and	200,000	414,432	302,060
			2014	surface; roadway improvements at crossing			
Newton	668 384J	13-121	2014	Install new lights, gates and surface	200,000	376,978	304,982
Newton	668 400R	13-122	2014	Install new lights, gates and surface	200,000	267,254	179,754
Jasper	669 557A	09-40A	2013	Roadway improvements at crossing	100,000	20,000	0
Jasper	672 795W	13-48	2014	Install new crossbucks with yield signs and new surface	25,000	56,377	48,550
Pulaski	673 042U	11-52	2013	Install new lights and gates	200,000	306,756	214,879
Laclede	673 163S	09-65	2015	Install new lights, gates, cantilevers and	300,000	412,803	96,138
				surface; realign roadway			
Laclede	673 195X	13-37	2013	Install new lights and gates	200,000	233,146	169,433
Lawrence	673 307U	07-0027	2014	Install new lights and gates	200,000	220,589	140,154
Lawrence	673 308B	07-0028	2015	Permanently close crossing	50,000	75,000	0
Stoddard	788 965M	13-107	2014	Install new lights and gates	200,000	253,005	227,534

				RAIL TOTAL	15,448,800	20,735,419	9,357,387
				crossings in state			
			2015	all BNSF Railway Nebraska Division passive			
Various	Various	14-2		Install crossbuck, stop-yield and ENS signs at	100,000	49,953	0
				crossings in state			
			2014	all Kansas City Southern Railway passive			
Various	Various	14-11		Install crossbuck, stop-yield and ENS signs at	100,000	111,896	0
			2014	Pacific Railroad passive crossings in state			
Various	Various	14-9	2014	Install stop-yield and ENS signs at all Union	100,000	27,693	21,032

TRANSIT							
County	Transit Agency	Project/Purchase No.	Award Year	Description	STIP Estimate	Award Cost	Cost thru SFY15
Howell	City of West Plains	MO-04-0127	2015	City of West Plains Transit Facility	434,300	434,300	41,629
				TRANSIT TOTAL	434,300	434,300	41,629

County	Port Authority	Project/Purchase No.	Award Year	Description	STIP Estimate	Award Cost	Cost thru SFY15
Jefferson	Jefferson County Port Authority	WCI15000071	2015	Property acquisition	485,000	485,000	485,000
Jackson	Port Authority of Kansas City, Missouri	WCI15000011	2015	Rail connection and repair	579,672	579,672	579,672
Lewis	Lewis County Regional Port Authority	WCI15000161	2015	Terminal improvements	49,664	49,664	49,664
Mississippi	Mississippi County Port Authority	WCI15000091	2015	Ferry improvements	31,040	31,040	31,040
Ste. Genevieve	New Bourbon Regional Port Authority	WCI15000121	2015	Access road improvements	194,000	194,000	194,000
New Madrid	New Madrid County Port Authority	WCI15000101	2015	Property acquisition	579,672	579,672	579,672
Scott	Southeast Missouri Regional Port Authority	WCI15000141	2015	Rail improvements	411,280	411,280	411,280
Buchanan	St. Joseph Regional Port Authority	WCI1500081	2015	Terminal improvements	579,672	579,672	579,672
<u> </u>	+	<del> </del>		WATERWAYS TOTAL	2,910,000	2,910,000	2,910,000

FREIGHT							
County	Entity	Project/Purchase No.	Award Year	Description	STIP Estimate	Award Cost	Cost thru SFY15
Greene	BNSF RR	FRE15000501	2015	Switch and track improvements	261,000	261,000	261,000
St. Louis City	City of St. Louis Port Authority	FRE15000051	2015	North dock repairs	389,000	389,000	389,000
	•		•	FREIGHT TOTAL	650,000	650,000	650,000

Mode	Mode Total	STIP Estimate	Award Cost	Cost thru SFY15
AVIATION	AVIATION TOTAL	\$42,824,955.00	\$36,892,492.00	\$25,433,265.00
RAIL	RAIL TOTAL	\$15,448,800.00	\$20,735,418.99	\$9,357,386.64
TRANSIT	TRANSIT TOTAL	\$434,300.00	\$434,300.00	\$41,629.00
WATERWAYS	WATERWAYS TOTAL	\$2,910,000.00	\$2,910,000.00	\$2,910,000.00
FREIGHT	FREIGHT TOTAL	\$650,000.00	\$650,000.00	\$650,000.00
	Division Totals	\$62,268,055.00	\$61,622,210.99	\$38,392,280.64

#### Program Estimates Compared to Costs of Projects Completed in 2015 RSMo 21.795.2(5,6)

#### Introduction

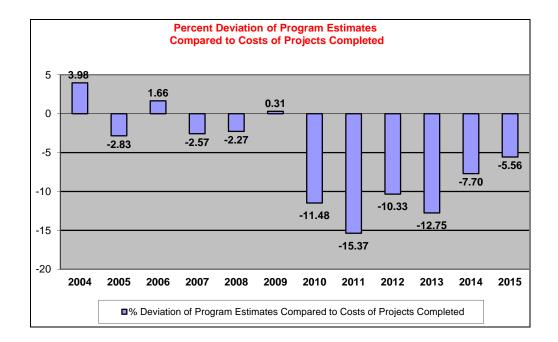
The information in this section is in accordance with the following sections of the reporting statute. "(5) The current status as to completion, by project, of the fifteen-year road and bridge program adopted in 1992. The first written report submitted pursuant to this section shall include the original cost estimate, updated estimate and final completed cost by project. Each written report submitted thereafter shall include the cost estimate at the time the project was placed on the most recent five-year highway and bridge construction plan and the final completed cost by project; (6) The reasons for cost increases or decreases exceeding five million dollars or ten percent relative to cost estimates and final completed costs for projects in the state highway and bridge construction program or any other projects relating to other modes of transportation completed in the preceding state fiscal year. Cost increases or decreases shall be determined by comparing the cost estimate at the time the project was placed on the most recent fiveyear highway and bridge construction plan and the final completed cost by project. The reasons shall include the amounts resulting from inflation, department-wide design changes, changes in project scope, federal mandates, or other factors;" Section 21.795.2(5) and (6), RSMo (A.L. 2012 H.B. 1402)

The programmed cost estimates and completed costs are compared in this section. Included in the estimate and award costs are costs for preliminary engineering (developing the roadway and bridge plans), right of way, construction engineering (inspecting the project during construction), utilities and construction. The programmed cost from the most recent Five-Year Highway and Bridge Schedule is compared with the total cost of each project completed in fiscal year 2015. Explanations are provided for projects that indicate a difference of more than 10 percent or \$5 million between the programmed cost estimate and the actual amount spent on the project.

A total of 349 projects were completed in fiscal year 2015. The project estimates equaled \$1,542,292,000. The actual cost to complete these projects is \$1,456,588,000, which is a savings of \$85,704,000 or 5.56 percent less than the project estimate. The historical deviations over the last twelve years are shown below.

Most of the projects completed in fiscal year 2015 were awarded in fiscal years 2012, 2013 and 2014. Projects in fiscal year 2012 were awarded for substantially less than the programmed amount, but projects awarded in fiscal years 2013 and 2014 were much closer to the programmed values.

For projects completed in the five-year period from 2011-2015, final costs of \$6.189 billion were 9.94 percent, or \$683 million, less than the programmed cost of \$6.872 billion.



For other modes of transportation, the estimate for capital projects completed in state fiscal year 2015 equaled \$46,117,218. The actual cost to complete these projects is \$39,881,375, which is a savings of \$6,235,843 or 13.52 percent less than the project estimate. These numbers do not include operating assistance for the other modes, such as Amtrak, State Transit Assistance Program, Missouri Elderly and Handicapped Transportation Assistance Program and traffic control tower operating assistance.

# Program Estimates Compared to Costs of Projects Completed in SFY 2015 RSMo 21.795.2(5,6) KEY

County location of project		Job number used to track project costs					Project 6 from th recent p	e most rogram	<b>Thousands</b> )	Percent difference between estimate and cost to complete
		Job	Award						Cost to	Percent
County	Route	Number	Date	Des	scription of Location	on/Improvement	Estin	nate	Complete	Difference
				Reas	son(s):					\$ Difference
	1		! ! !			1				
	Route location of project		Month and year in which work was started		Project descrip	tion and location			Project cost to complete	Dollar difference between estimate and cost to complete

Reason for increase or decrease, if cost to complete varies from estimate by more than 10% or \$5 million

# Program Estimates Compared to Costs of Projects Completed SFY 2015 RSMo.21.795.2(5,6)

(Dollars in Thousands)

County	Route	Job Number	SFY Award Date	Description of Improvement / Location	Estimate		Cost to Complete	Percent Difference
Andrew	59	1P2216	7/2013	Resurface roadway and shoulder improvements from Loop 29 at Country Club		\$696	<i>\$783</i>	12.50%
				Village to County Line Road in St. Joseph. Project also includes reconstruction of the intersection at Loop 29.	PE:	\$30	\$39	\$ Difference
				the intersection at EOOp 23.	CE Inc:	\$43	\$50	\$87
					CN:	\$623	\$693	
		Completion			RW Inc:	\$0	\$0	
		12/19/2014	Reason(s):	* The cost estimate deviated from the actual cost due to changes made to the	RW:	\$0	\$0	CN Award
		12/19/2014		project during construction, recent changes in market prices for project components and higher than expected design cost.	Utilities:	\$0	\$0	Cost + Cont. \$655
				components and major than emperced costs.	NonContract:	\$0	\$0	,
					Other:		\$0	
					Budget Transfer:		\$0	
Andrew	ВВ	1S3037J	12/2013	Pavement treatment from Rte. P to Rte. 169 near King City.		<i>\$351</i>	\$301	-14.25%
					PE:	\$16	\$0	\$ Difference
					CE Inc:	\$21	\$9	-\$50
					CN:	\$314	\$292	
		Completion		* The cost estimate deviated from the actual cost due to lower than expected	RW Inc:	\$0	\$0	
		3/5/2015	Reason(s):	engineering costs, recent changes in market prices for project components and	RW:	\$0	\$0	CN Award
		3/3/2013		changes made to the project during construction.	Utilities:	\$0	\$0	Cost + Cont. \$299
					NonContract:	\$0	\$0	
					Other:		\$0	
					Budget Transfer:		\$0	
Atchison	136	1P3021	4/2012	Road repair and resurfacing work due to flooding from near Missouri River		<i>\$1,037</i>	\$1,223	17.94%
				bridge to G Avenue, near Phelps City.	PE:	\$20	\$0	\$ Difference \$186
					CE Inc:	\$65	\$109	<b>3186</b>
					CN: RW Inc:	\$952 \$0	\$1,113 \$0	
		Completion	Reason(s):	* The cost estimate deviated from the actual cost due to changing conditions	RW:	\$0 \$0	\$0	CN Award
		1/6/2015		after the estimate was established and higher than expected inspection costs.	Utilities:	\$0	\$0	Cost + Cont. \$1,277
					NonContract:	\$0	\$0	φ1,2//
					Other:		\$0	
					Budget Transfer:		\$0	

# Program Estimates Compared to Costs of Projects Completed SFY 2015 RSMo.21.795.2(5,6)

(Dollars in Thousands)

County	Route	Job Number	SFY Award Date	Description of Improvement / Location	Estimate		Cost to Complete	Percent Difference
Atchison	29	112207	12/2012	Pavement and shoulder improvements from Rte. 111 to Rte. W near Corning.		\$4,514	<b>\$4,318</b>	-4.34%
					PE:	\$121	\$21	\$ Difference
					CE Inc:	\$282	\$226	-\$196
					CN:	\$4,111	\$4,071	
		Completion			RW Inc:	\$0	\$0	
		8/7/2014	Reason(s):	* The project cost to complete was within +/- 10 percent of the estimate.	RW:	\$0	\$0	CN Award
		0///2014			Utilities:	\$0	\$0	Cost + Cont. \$4,263
					NonContract:	\$0	\$0	7 3,200
					Other:		\$0	
					Budget Transfer:		\$0	
Atchison	29	2I2164B	5/2012	Job Order Contracting for pavement repair from the Iowa State line to Rte. K in		\$268	\$221	-17.54%
				Andrew County.	PE:	\$0	\$0	\$ Difference
					CE Inc:	\$18	\$15	-\$47
					CN:	\$250	\$206	
		Completion			RW Inc:	\$0	\$0	
		Completion 7/7/2014	Reason(s):	* The cost estimate deviated from the actual cost due to this being a Job Order	RW:	\$0	\$0	CN Award
		7/7/2014		Contracting project. The need for repairs was not as high as estimated.	Utilities:	\$0	\$0	Cost + Cont. \$377
					NonContract:	\$0	\$0	7011
					Other:		\$0	
					Budget Transfer:		\$0	
Atchison	D	153020	4/2012	Resurface roadways from damage due to flooding in Atchison County on Rte. D,		\$645	<b>\$</b> 501	-22.33%
				Rte. E, and on Rte. U near the cities of Rock Port and Phelps City.	PE:	\$10	\$0	\$ Difference
					CE Inc:	\$41	\$22	-\$144
					CN: RW Inc:	\$594	<i>\$479</i> <i>\$0</i>	
		Completion	Reason(s):	* The cost estimate deviated from the actual cost due to changing conditions	RW:	\$0 \$0	\$0 \$0	CN Award
		1/6/2015	. (Cusoff(s).	after the estimate was established, changes made to project during construction	Utilities:	\$0 \$0	\$0 \$0	Cost + Cont.
				and lower than expected inspection costs.	NonContract:	\$0	\$0 \$0	\$526
					Other:	40	\$0	
					Budget Transfer:		\$0	

# Program Estimates Compared to Costs of Projects Completed SFY 2015 RSMo.21.795.2(5,6)

(Dollars in Thousands)

County	Route	Job Number	SFY Award Date	Description of Improvement / Location	Estimate		Cost to Complete	Percent Difference
Atchison	ММ	1S3037C	12/2013	Pavement treatment from Rte. 46 to end of state maintenance.		<i>\$272</i>	\$233	-14.34%
		<b>Completion</b> 3/5/2015	Reason(s):	* The cost estimate deviated from the actual cost due to competition among contractors and lower than expected engineering costs.	PE:	\$12	\$0	\$ Difference -\$39 CN Award Cost + Cont. \$162
					CE Inc:	\$17	\$8	
					CN:	\$243	\$225	
					RW Inc:	\$0	\$0	
					RW:	\$0	\$0	
					Utilities:	\$0	\$0	
					NonContract:	\$0	\$0	
					Other:		\$0	
					Budget Transfer:		\$0	
Atchison	V	1S3037B	12/2013	Pavement treatment on entire route in the county.		\$329	\$288	-12.46%
		<b>Completion</b> 3/5/2015	Reason(s):	* The cost estimate deviated from the actual cost due to changes made to project during construction and lower than expected engineering costs.	PE:	\$15	\$0	\$ Difference
					CE Inc:	\$20	\$10	-\$41  CN Award  Cost + Cont.  \$318
					CN:	\$294	<i>\$278</i>	
					RW Inc:	\$0	\$0	
					RW:	\$0	\$0	
					Utilities:	\$0	\$0	
					NonContract:	\$0	\$0	
					Other:		\$0	
					Budget Transfer:		\$0	
Buchanan	169	1P2215  Completion 12/18/2014	4/2013  Reason(s):	Resurfacing and shoulder improvements from Rte. FF, in St. Joseph, to Clay County near Trimble. \$816,000 Repeat Offender, \$136,000 Open Container, and \$12,000 High Risk Rural Roads funds.  * The cost estimate deviated from the actual cost due to changing conditions after the estimate was established and changes made to the project during construction.		\$3,689	\$4,104	11.25%
					PE:	<i>\$165</i>	\$25	\$ Difference
					CE Inc:	\$226	\$199	\$415
					CN: RW Inc:	\$3,297 \$0	\$3,880 \$0	CN Award Cost + Cont. \$3,626
					RW:	\$0 \$0	\$0 \$0	
					Utilities:	\$0	\$0	
					NonContract:	\$1	\$0	
					Other:		\$0	
					Budget Transfer:		\$0	

County	Route	Job Number	SFY Award Date	Description of Improvement / Location	Estimate		Cost to Complete	Percent Difference
Buchanan	Α	153038	3/2014	Resurfacing and shoulder improvements from Rte. 169 to Rte. 371 near St.		\$1,348	<i>\$1,377</i>	2.15%
				Joseph.	PE:	\$60	\$16	\$ Difference
					CE Inc:	\$83	<i>\$57</i>	\$29
					CN:	\$1,205	\$1,305	
		Commission			RW Inc:	\$0	\$0	
		Completion	Reason(s):	* The project cost to complete was within +/- 10 percent of the estimate.	RW:	\$0	\$0	CN Award
		3/19/2015		The project cost to complete was within 17- 10 percent of the estimate.	Utilities:	\$0	\$0	Cost + Cont. \$1,263
					NonContract:	\$0	\$0	\$1,203
					Other:		\$0	
					Budget Transfer:		\$0	
Buchanan	JJ	1L1400B	11/2013	Thin lift overlay from Rte. V to Rte. HH near Dekalb.		\$594	<i>\$515</i>	-13.30%
					PE:	\$6	\$0	\$ Difference
				CE Inc:	\$38	\$14	-\$79	
				CN:	\$550	\$502		
	Completion			RW Inc:	\$0	\$0		
		Reason(s):	* The cost estimate deviated from the actual cost due to performing projects in combination.	* The cost estimate deviated from the actual cost due to performing projects in	RW:	\$0	\$0	CN Award
		2/4/2015		combination.	Utilities:	\$0	\$0	Cost + Cont. \$523
				NonContract:	\$0	\$0	\$523	
					Other:		\$0	
					Budget Transfer:		\$0	
Buchanan	MM	1L1400C	11/2013	Thin lift overlay from Rte. H to Rte. 116 near Agency.		\$600	\$442	-26.33%
					PE:	\$6	\$0	\$ Difference
					CE Inc:	\$38	\$11	-\$158
					CN:	\$556	\$431	
		Completion	Donson(s):	* The cost estimate deviated from the actual cost due to performing projects in	RW Inc:	\$0	\$0	CN Award
		2/4/2015	Reason(s):	combination.	RW: Utilities:	\$0 \$0	\$0 \$0	Cost + Cont.
					NonContract:	\$0 \$0	\$0 \$0	\$447
					Other:	Þυ	\$0 \$0	
					Budget Transfer:		\$0 \$0	

Route	Job Number	SFY Award Date	Description of Improvement / Location	Estimate		Cost to Complete	Percent Difference
V	1L1400D	11/2013	Thin lift overlay from city limits of St. Joseph to Rte. JJ.		\$132	\$98	-25.76%
				PE:	\$2	\$0	\$ Difference
				CE Inc:	\$8	<i>\$5</i>	-\$34
				CN:	\$122	\$92	
	Commission			RW Inc:	\$0	\$0	
	•	Reason(s):		RW:	\$0	\$0	CN Award
	2/4/2015		Combination.	Utilities:	\$0	\$0	Cost + Cont. \$109
				NonContract:	\$0	\$0	\$105
				Other:		\$0	
				Budget Transfer:		\$0	
33	1L1300B	4/2013	Thin lift overlay from Rte. 116, in Lathrop, to Rte. PP near Holt.		\$462	<b>\$</b> 439	-4.98%
				PE:	\$4	\$0	\$ Difference
				CE Inc:	\$29	\$31	-\$23
				CN:	\$429	\$408	
	Completion 11/18/2014  Reason(s):			RW Inc:	\$0	\$0	
		eason(s): * The project cost to complete was within +/- 10 percent of the estimate.	RW:	\$0	\$0	CN Award	
	11/18/2014			Utilities:	\$0	\$0	Cost + Cont. \$412
				NonContract:	\$0		\$412
				Other:			
				Budget Transfer:		\$0	
33	1P2219B	7/2013	Improvements to pedestrian ramps, crosswalks and sidewalks for ADA		\$158	\$77	-51.27%
			compliance along Rte. 33 within the city limits of Lathrop.	PE:	\$30	\$6	\$ Difference
				CE Inc:	\$3	\$1	-\$81
	Completion	D (-).	*The cost estimate desirable forms the cost of the state				CN Award
	8/21/2014	keason(s):					Cost + Cont.
							\$74
					ÞU		
				Budget Transfer:		\$0 \$0	
	V 33	Completion 2/4/2015  Completion 11/18/2014  Completion 11/18/2014  Completion Completion	Route         Job Number         Date           V         1L1400D         11/2013           Completion 2/4/2015         Reason(s):           33         1L1300B         4/2013           Completion 11/18/2014         Reason(s):           33         1P2219B         7/2013           Completion Reason(s):         Reason(s):	Route   Job Number   Date   Description of Improvement / Location	Route         Job Number         Date         Description of Improvement / Location         Estimate           V         1L1400D         11/2013         Thin lift overlay from city limits of 5t. Joseph to Rte. JJ.         PE:         CE Inc:         CN:           Completion 2/4/2015         Reason(s):         * The cost estimate deviated from the actual cost due to performing projects in combination.         RW! nc:         RW! nc:         RW! nc:         RW! nc:         RW! nc:         RW!         Utilities:         NonContract:         Other:         Budget Transfer:         EE inc:         CC!         CC!         RW! inc:         RW! inc:         RW! inc:         RW! inc:         RW! inc:         RW!         Utilities:         NonContract:         Other:         Budget Transfer:         DE:         CE inc:         CC!         CC!         CC!         RW!         Utilities:         NonContract:         Other:         DE:         CE inc:         CC!         CC!         CC!         RW!         CC!         CC!         CC!         RW!         DE:         CE inc:         CC!         CC!         CC!         RW!         CC!         CC!	Note   Job Number   Date   Description of Improvement / Location   Stimate	Note   Job Number   Oate   Description of Improvement / Location   Estimate   Complete

152153  Completion 11/18/2014	4/2013  Reason(s):  7/2013	Resurface driving lanes and shoulders from Rte. 69 South intersection to I-35 in Cameron.  * The cost estimate deviated from the actual cost due to competition among contractors.  Pavement improvements from Rte. 69 (north) to Clinton County line near	PE: CE Inc: CN: RW Inc: RW: Utilities: NonContract: Other: Budget Transfer:	\$577 \$41 \$31 \$505 \$0 \$0 \$0	\$463 \$35 \$43 \$386 \$0 \$0 \$0 \$0 \$0	-19.76%  \$ Difference -\$114  CN Award Cost + Cont. \$364
11/18/2014		* The cost estimate deviated from the actual cost due to competition among contractors.	CE Inc: CN: RW Inc: RW: Utilities: NonContract: Other:	\$31 \$505 \$0 \$0 \$0 \$0	\$43 \$386 \$0 \$0 \$0 \$0 \$0	-\$114  CN Award Cost + Cont.
11/18/2014		contractors.	CN: RW Inc: RW: Utilities: NonContract: Other:	\$505 \$0 \$0 \$0 \$0	\$386 \$0 \$0 \$0 \$0 \$0	CN Award Cost + Cont.
11/18/2014		contractors.	RW Inc: RW: Utilities: NonContract: Other:	\$0 \$0 \$0 \$0	\$0 \$0 \$0 \$0 \$0	Cost + Cont.
11/18/2014		contractors.	RW: Utilities: NonContract: Other:	\$0 \$0 \$0	\$0 \$0 \$0 \$0	Cost + Cont.
11/18/2014		contractors.	Utilities: NonContract: Other:	\$0 \$0	\$0 \$0 \$0	Cost + Cont.
	7/2013		NonContract: Other:	\$0	\$0 \$0	
110922	7/2013	Pavement improvements from Rte. 69 (north) to Clinton County line near	Other:	,	\$0 \$0	<b>430</b> 4
110922	7/2013	Pavement improvements from Rte. 69 (north) to Clinton County line near				
110922	7/2013	Pavement improvements from Rte. 69 (north) to Clinton County line near	Budget Transfer:		\$0	
110922	7/2013	Pavement improvements from Rte. 69 (north) to Clinton County line near				
				\$6,015	\$7,038	17.01%
		Cameron.	PE:	\$269	\$14	\$ Difference
			CE Inc:	\$369	\$266	\$1023
			CN:	\$5,377	\$6,757	
Camplakian	oletion		RW Inc:	\$0	\$0	
Completion	Reason(s):	* The cost estimate deviated from the actual cost due to changes made to project during construction and additional requirement after the estimates were	RW:	\$0	\$0	CN Award
3/19/2015		established.	Utilities:	\$0	\$0	Cost + Cont. \$5,866
			NonContract:	\$0	\$0	\$3,000
			Other:		\$0	
			Budget Transfer:		\$0	
112221	2/2013	Pavement rehabilitation from Rte. C near Pattonsburg to south of the Rte. 69		\$5,444	\$3,903	-28.31%
		intersection.	PE:	\$101	\$9	\$ Difference
			CE Inc:	\$343		-\$1541
Completion	Paggan(s):	* The sect estimate deviated from the actual sect due to changing conditions				CN Award
3/19/2015	reason(s):					Cost + Cont.
		and the state of t				\$1,955
				ÞU		
	Completion	Completion Reason(s):	Completion  Reason(s):  * The cost estimate deviated from the actual cost due to changing conditions	Completion 3/19/2015  Reason(s):  * The cost estimate deviated from the actual cost due to changing conditions after the estimate was established and lower than expected engineering costs.  * The cost estimate deviated from the actual cost due to changing conditions after the estimate was established and lower than expected engineering costs.  * Utilities:  NonContract: Other:	Completion 3/19/2015  Reason(s):  intersection.  PE: \$101 CE Inc: \$343 CN: \$5,000 RW Inc: \$0 RW Inc: \$0 RW: \$0 NonContract: \$0 NonContract: \$0	intersection.  PE: \$101 \$9 CE Inc: \$343 \$247 CN: \$5,000 \$3,648 Reason(s):  * The cost estimate deviated from the actual cost due to changing conditions after the estimate was established and lower than expected engineering costs.  * The cost estimate deviated from the actual cost due to changing conditions after the estimate was established and lower than expected engineering costs.  * Utilities: \$0 NonContract: \$0 Other: \$0

County	Route	Job Number	SFY Award Date	Description of Improvement / Location	Estimate		Cost to Complete	Percent Difference
Daviess	35	2I2165E	4/2013	Job Order Contracting for pavement repair from Rte. 6 in Daviess County near		\$270	\$0	-100.00%
				Winston to Rte. 92 in Clay County near Kearney.	PE:	\$2	\$0	\$ Difference
					CE Inc:	\$18	\$0	-\$270
					CN:	\$250	\$0	
		Completion			RW Inc:	\$0	\$0	
		Completion 7/7/2014	Reason(s):	* The cost estimate deviated from the actual cost due to this being a Job Order	RW:	\$0	\$0	CN Award
		////2014		Contracting project. The need for repairs was not as high as estimated.	Utilities:	\$0	\$0	Cost + Cont. \$250
					NonContract:	\$0	\$0	7230
					Other:		\$0	
					Budget Transfer:		\$0	
Daviess	СС	152204	3/2014	Replace bridge deck over Marrowbone Creek near Hamilton. Project involves		\$312	\$410	31.41%
				bridge R0423.	PE:	\$12	\$24	\$ Difference
					CE Inc:	\$19	\$35	\$98
				CN:	\$281	\$351		
		Completion	* The cost estimate deviated from the actual cost due to changes made to project during construction, higher than expected engineering costs and	* The cost estimate deviated from the actual cost due to changes made to	RW Inc:	\$0	\$0	
		1		RW:	\$0	\$0	CN Award	
		4///2013		changing conditions after the estimate was established.	Utilities:	\$0	\$0	Cost + Cont. \$307
					NonContract:	\$0	\$0	7
					Other:		\$0	
					Budget Transfer:		\$0	
Daviess	Р	152210	3/2014	Replace bridge deck over Little Muddy Creek near Jameson. Project involves		\$207	\$252	21.74%
				bridge A1925.	PE:	\$8	\$11	\$ Difference
					CE Inc:	\$13	\$29	\$45
					CN:	\$186	\$212	
		Completion	Reason(s):	* The cost estimate deviated from the actual cost due to additional requirements	RW Inc: RW:	\$0 #0	\$0 \$0	CN Award
		4/7/2015	iveasoni(s).	after the estimate was established and higher than expected inspection costs.	Utilities:	\$0 \$0	\$0 \$0	Cost + Cont.
				, ,,,,,,,,,,,,,,,,,,,,,,,,,,,,,,,,,,,,,	NonContract:	\$0 \$0	\$0	\$211
					Other:	40	\$0	
					Budget Transfer:		\$0	

County	Route	Job Number	SFY Award Date	Description of Improvement / Location	Estimate		Cost to Complete	Percent Difference
Dekalb	36	1L1300C	4/2013	Thin lift overlay from Ensign Trace Road to Rte. 69 (Walnut Street) in Cameron.		\$64	\$69	7.81%
					PE:	\$1	\$0	\$ Difference
					CE Inc:	\$4	\$10	<b>\$</b> 5
					CN:	\$59	\$58	
		Completion			RW Inc:	\$0	\$0	
		11/18/2014	Reason(s):	* The project cost to complete was within +/- 10 percent of the estimate.	RW:	\$0	\$0	CN Award Cost + Cont.
		11,10,2011			Utilities:	\$0	\$0	\$59
					NonContract:	\$0	\$0	
					Other:		\$0	
					Budget Transfer:		\$0	
Dekalb	6	1P3027	2/2013	Resurfacing and shoulder improvements from Rte. 31, north intersection, to Rte.		\$3,400	\$3,263	-4.03%
				69 near Altamont. Shoulder improvements provided through Statewide Safety funds: \$816,000 Repeat Offender, \$18,000 Open Container, and \$4,000 High Risk	PE:	\$120	\$0	\$ Difference
				Rural Roads funds.	CE Inc:	\$211	\$158	-\$137
					CN:	\$3,069	\$3,104	
		Completion	Reason(s):		RW Inc:	\$0	\$0	
		6/19/2015		RW:	\$0	\$0	CN Award Cost + Cont.	
		0, 13, 2013		* The project cost to complete was within +/- 10 percent of the estimate.	Utilities:	\$0	\$0	\$3,177
					NonContract:	\$0	\$0	
					Other:		\$0	
					Budget Transfer:		\$0	
Dekalb	69	1P2214	4/2013	Resurface roadway from Pence Road to Loop 35 South intersection in Cameron.		\$1,112	\$965	-13.22%
					PE:	\$60	\$52	\$ Difference
					CE Inc:	\$82	\$67	-\$147
					CN: RW Inc:	\$970 \$0	\$846 \$0	
		Completion	Reason(s):	* The cost estimate deviated from the actual cost due to competition among	RW:	\$0 \$0	\$0	CN Award
		11/18/2014		contractors and lower than expected inspection costs.	Utilities:	\$0	\$0	Cost + Cont. \$854
					NonContract:	\$0	\$0	<i>ψΟJ4</i>
					Other:		\$0	
					Budget Transfer:		\$0	

County	Route	Job Number	SFY Award Date	Description of Improvement / Location	Estimate		Cost to Complete	Percent Difference
Gentry	136	152198	4/2013	Resurface roadway through Albany from Rte. 136 on the west side to Rte. 136 on		\$876	<i>\$730</i>	-16.67%
				the north side. Project also includes work on sidewalks for ADA compliance.	PE:	\$26	\$37	\$ Difference
					CE Inc:	\$42	\$91	-\$146
					CN:	\$605	\$565	
		Completion			RW Inc:	\$199	\$24	
		Completion	Reason(s):	* The cost estimate deviated from the actual cost due to lower than expected	RW:	\$4	\$12	CN Award
		12/5/2014		right of way costs and competition among contractors.	Utilities:	\$0	\$0	Cost + Cont. \$514
					NonContract:	\$0	\$0	4314
					Other:		\$0	
					Budget Transfer:		\$0	
Gentry	85	150877	4/2013	Pavement reconstruction with curbs, gutters and sidewalks from Bus. 136, in			·	20.400
Gentry	63	130677	4/2013	downtown Albany, to the bridge over Town Branch south of the business district.		\$1,371	\$1,771	29.18%
				\$185,000 from Albany.	PE:	\$42	\$159	\$ Difference \$400
					CE Inc:	\$71	\$230	
					CN:	\$1,034	\$1,341	
		Completion			RW Inc:	\$59	\$26	CAL Assessed
		12/5/2014	Reason(s):	* The cost estimate deviated from the actual cost due to higher than expected engineering costs, changing conditions after the estimate was established and	RW:	\$15	\$5	CN Award Cost + Cont.
				recent changes in market prices for project components.	Utilities:	\$150	\$10	\$1,305
					NonContract:	\$0	\$0	
					Other:		\$0	
					Budget Transfer:		\$0	
Gentry	В	1L1400F	11/2013	Thin lift overlay from Rte. 169 to end of route near Stanberry.		<i>\$633</i>	\$574	-9.32%
					PE:	\$6	\$0	\$ Difference -\$59
					CE Inc:	\$40	\$8	-\$59
					CN:	\$587	\$566	
		Completion	Reason(s):	* The project cost to complete was within +/- 10 percent of the estimate.	RW Inc: RW:	\$0 \$0	\$0 \$0	CN Award
		1/6/2015	1130011(3).	p. sjest est to complete has mann in to percent of the estimate.	Utilities:	\$0 \$0	\$0	Cost + Cont.
					NonContract:	\$0	\$0	\$588
					Other:	7-	\$0	
					Budget Transfer:		\$0	

County	Route	Job Number	SFY Award Date	Description of Improvement / Location	Estimate		Cost to Complete	Percent Difference
Gentry	В	1S3037L	11/2013	Pavement treatment from Rte. B to end of state maintenance near Stanberry.		\$14	<b>\$</b> 26	85.71%
					PE:	\$1	\$3	\$ Difference
					CE Inc:	\$1	\$1	\$12
					CN:	\$12	\$21	
		Commission			RW Inc:	\$0	\$0	
		Completion	Reason(s):	* The cost estimate deviated from the actual cost due to additional requirements after estimates were established and higher than expected design cost.	RW:	\$0	\$0	CN Award
		1/6/2015		arter estimates were established and higher than expected design cost.	Utilities:	\$0	\$0	Cost + Cont. \$23
					NonContract:	\$0	\$0	723
					Other:		\$0	
					Budget Transfer:		\$0	
Gentry	P	1530371	12/2013	Pavement treatment from Rte. 85 to end of state maintenance near Albany.		\$365	\$321	-12.05%
					PE:	\$16	\$0	\$ Difference
	Co				CE Inc:	\$22	\$12	-\$44
					CN:	\$327	\$309	
		Completion		* The cost estimate deviated from the actual cost due to lower than expected	RW Inc:	\$0	\$0	CN Award Cost + Cont. \$314
			Reason(s):	·	RW:	\$0	\$0	
		3/3/2013			Utilities:	\$0	\$0	
					NonContract:	\$0	\$0	4311
					Other:		\$0	
					Budget Transfer:		\$0	
Harrison	35	113050	10/2013	Repair damaged bridge at County Road 245 overpass 3.4 miles north of Rte. N		<i>\$175</i>	\$299	70.86%
				near Eagleville. Project involves bridge A2288.	PE:	\$50	\$47	\$ Difference
					CE Inc:	\$8	\$18	\$124
					CN:	\$117	\$234	
		Completion	Reason(s):	* The cost estimate deviated from the actual cost due to additional requirements	RW Inc:	\$0 \$0	\$0 \$0	CN Award
		10/6/2014	iveasoli(s).	after estimates were established and changes made to project during	RW: Utilities:	\$0 \$0	\$0 \$0	Cost + Cont.
				construction.	NonContract:	\$0 \$0	\$0 \$0	\$219
					Other:	40	\$0 \$0	
					Budget Transfer:		\$0 \$0	

County	Route	Job Number	SFY Award Date	Description of Improvement / Location	Estimate	1	Cost to Complete	Percent Difference
Harrison	35	2I2164D	5/2012	Job Order Contracting for pavement repair from the Iowa State line to Rte. 6 in		\$268	\$1,309	388.43%
				Daviess County.	PE:	\$0	\$0	\$ Difference
					CE Inc:	\$18	<i>\$72</i>	\$1041
					CN:	\$250	\$1,237	
		Completion			RW Inc:	\$0	\$0	
		7/21/2014	Reason(s):	* The cost estimate deviated from the actual cost due to this being a Job Order	RW:	\$0	\$0	CN Award
		//21/2014		Contract that was extended for a maximum two year term.	Utilities:	\$0	\$0	Cost + Cont. \$387
					NonContract:	\$0	\$0	7507
					Other:		\$0	
					Budget Transfer:		\$0	
Harrison	W	1P2231	3/2014	Replace bridge deck over East Fork Big Creek 0.7 mile west of Rte. 69 near		\$664	<i>\$677</i>	1.96%
				Bethany. Project involves bridge A1370.	PE:	\$16	\$44	\$ Difference
					CE Inc:	\$42	\$50	\$13
					CN:	\$606	<i>\$583</i>	
		6			RW Inc:	\$0	\$0	
		Completion	Reason(s):	* The project cost to complete was within +/- 10 percent of the estimate.	RW:	\$0	\$0	CN Award
		4/7/2015		The project cost to complete was within 17 To percent of the estimate.	Utilities:	\$0	\$0	Cost + Cont. \$615
					NonContract:	\$0	\$0	\$015
					Other:		\$0	
					Budget Transfer:		\$0	
Holt	111	1S3019B	4/2012	Roadway repair and resurfacing work due to flooding from Craig, south to Rte.		\$1,800	\$1,021	-43.28%
				118 and from Rte. 159 south one mile.	PE:	\$80	\$0	\$ Difference
					CE Inc:	\$109	<i>\$51</i>	-\$779
					CN:	\$1,586	\$963	
		Completion	Reason(s):	* The cost estimate deviated from the actual cost due to changing conditions	RW Inc:	\$5 #20	\$7	CN Award
		1/6/2015	i/casoli(s):	after the estimate was established and lower than expected design costs.	RW: Utilities:	\$20 \$0	\$0 \$0	Cost + Cont.
				3000	NonContract:	\$0 \$0	\$0 \$0	\$939
					Other:	40	\$0 \$0	
					Budget Transfer:		\$0	

County	Route	Job Number	SFY Award Date	Description of Improvement / Location	Estimate		Cost to Complete	Percent Difference
Holt	59	153046	7/2013	Relocate intersection of County Road 147, 1.1 miles east of I-29 near Craig. Safe		<i>\$133</i>	\$232	74.44%
				and Sound funds.	PE:	\$10	\$0	\$ Difference
					CE Inc:	<i>\$7</i>	\$45	\$99
					CN:	\$109	\$167	
		Commission			RW Inc:	\$2	\$4	
		Completion	Reason(s):	* The cost estimate deviated from the actual cost due to additional requirements after estimates were established, higher than expected inspection costs and	RW:	<i>\$5</i>	\$16	CN Award
		3/5/2015		higher than expected right of way costs	Utilities:	\$0	\$0	Cost + Cont. \$165
					NonContract:	\$0	\$0	\$103
					Other:		\$0	
					Budget Transfer:		\$0	
Holt	P	153018	4/2012	Resurface sections of roadways due to flooding in Holt County on Rte. P (near				20.254
пош	r	153018	4/2012	Big Lake), Rte. 113 (near Mound City) and Rte. 159 (near Big Lake).		\$1,401	\$1,005	-28.27%
					PE:	\$13	\$0	\$ Difference -\$396
					CE Inc:	\$89	\$21	-\$550
					CN:	\$1,299	\$984	
		Completion		* The cost estimate deviated from the actual cost due to competition among	RW Inc:	\$0	\$0	
		1/6/2015	Reason(s):	contractors, lower than expected inspection costs and changes made to project	RW:	\$0	\$0	CN Award Cost + Cont.
				during construction.	Utilities:	\$0	\$0	\$1,032
					NonContract:	\$0	\$0	
					Other:		\$0	
					Budget Transfer:		\$0	
Linn	129	1P2219	9/2013	Improvements to sidewalks and pedestrian ramps in the towns of New Boston		\$403	\$290	-28.04%
				and Bucklin.	PE:	\$135	\$63	\$ Difference
					CE Inc:	\$12	\$16	-\$113
					CN:	\$181	\$182	
		Completion	December (s):	* The cost estimate deviated from the actual cost due to lower than expected	RW Inc:	\$0	\$22	CN Award
		3/5/2015	Reason(s):	design cost, lower than expected right of way costs and changing conditions	RW:	\$75	\$7	Cost + Cont.
				after the estimate was established.	Utilities: NonContract:	\$0 \$0	\$0 \$0	\$167
					Other:	Þυ	\$0 \$0	
					Budget Transfer:		\$0 \$0	
					- aaget mansier.		40	

County	Route	Job Number	SFY Award Date	Description of Improvement / Location	Estimate		Cost to Complete	Percent Difference
Linn	ww	2S2158	10/2013	Replace bridge over Clark Branch 0.8 mile west of Rte. ZZ near Marceline. Project		<b>\$435</b>	\$465	6.90%
				involves bridge T0806.	PE:	\$42	\$122	\$ Difference
					CE Inc:	\$25	\$20	\$30
					CN:	\$363	\$319	
		Completion			RW Inc:	\$4	\$0	
		11/5/2014	Reason(s):	* The project cost to complete was within +/- 10 percent of the estimate.	RW:	\$1	\$0	CN Award
		11/3/2014			Utilities:	\$0	\$5	Cost + Cont. \$328
					NonContract:	\$0	\$0	75-5
					Other:		\$0	
					Budget Transfer:		\$0	
Nodaway	136	1P3039	3/2014	Resurface roadway from Rte. 71 to 102 River Bridge in Maryville.		\$278	\$415	49.28%
					PE:	\$13	\$3	\$ Difference
					CE Inc:	\$17	\$11	\$137
					CN:	\$248	\$401	
		Completion		* The cost estimate deviated from the actual cost due to changing conditions	RW Inc:	\$0	\$0	
		4/21/2015	Reason(s):	after the estimate was established and changes made to the project during	RW:	\$0	\$0	CN Award
		4/21/2013		construction.	Utilities:	\$0	\$0	Cost + Cont. \$374
					NonContract:	\$0	\$0	, -
					Other:		\$0	
					Budget Transfer:		\$0	
Nodaway	46	153095	3/2014	Pavement improvements from Main Street (Bus 71) to Depot Street in Maryville.		<i>\$162</i>	\$186	14.81%
				\$31,099.60 STP-U and \$7,774.90 Maryville funds to pave shoulders on city portion of the route.	PE:	\$5	\$0	\$ Difference
				portion of the route.	CE Inc:	\$10	\$13	\$24
					CN: RW Inc:	\$147 \$0	\$174 \$0	
		Completion	Reason(s):	* The cost estimate deviated from the actual cost due to additional requirements	RW:	\$0 \$0	\$0	CN Award
		4/21/2015		after estimates were established, changes made to the project during	Utilities:	\$0	\$0	Cost + Cont. \$167
				construction and higher than expected inspection costs.	NonContract:	\$0	\$0	<b>DIO</b> /
					Other:		\$0	
					Budget Transfer:		\$0	

-	<b>Route</b> 71	Job Number 1P2226	<b>Date</b> 3/2014	Description of Improvement / Location	Estimate		Complete	Difference
			3/2014	Resurface roadway from Bus. 71 north intersection to south of Rte. V in		<i>\$3,758</i>	\$3,192	-15.06%
				Maryville.	PE:	\$131	\$7	\$ Difference
					CE Inc:	\$233	<i>\$154</i>	-\$566
					CN:	\$3,394	\$3,031	
		Completion			RW Inc:	\$0	\$0	
		<b>Completion</b> 4/21/2015	Reason(s):	* The cost estimate deviated from the actual cost due to competition among contractors, changes in market prices for project components and lower than	RW:	\$0	\$0	CN Award
		4/21/2015		expected engineering costs.	Utilities:	\$0	\$0	Cost + Cont. \$3,002
					NonContract:	\$0	\$0	7-,
					Other:		\$0	
					Budget Transfer:		\$0	
Nodaway A	AF	1S3037G	12/2013	Pavement treatment from Rte. P to Rte. B near Clyde.		<b>\$443</b>	\$477	7.67%
					PE:	\$20	\$0	\$ Difference
					CE Inc:	\$28	\$14	\$34
					CN:	\$395	\$463	
		Completion			RW Inc:	\$0	\$0	
		3/5/2015	Reason(s):	* The project cost to complete was within +/- 10 percent of the estimate.	RW:	\$0	\$0	CN Award
		3/3/2013			Utilities:	\$0	\$0	Cost + Cont. \$476
					NonContract:	\$0	\$0	,
					Other:		\$0	
					Budget Transfer:		\$0	
Nodaway FI	FF	1S3037D	12/2013	Pavement treatment from Rte. B to Rte. 71 near Maryville.		\$473	\$384	-18.82%
					PE:	\$21	\$3	\$ Difference
					CE Inc:	\$29	\$11	\$89
				* The cost estimate deviated from the actual cost due to lower than expected	CN: RW Inc:	\$423 \$0	\$371 \$0	
		Completion	Reason(s):	engineering costs, changes made to project after the estimates were established	RW:	\$0 \$0	\$0	CN Award
		3/5/2015		and changes made to project during construction.	Utilities:	\$0	\$0	Cost + Cont. \$388
					NonContract:	\$0	\$0	<i>\$300</i>
					Other:		\$0	
					Budget Transfer:		\$0	

County	Route	Job Number	SFY Award Date	Description of Improvement / Location	Estimate		Cost to Complete	Percent Difference
Nodaway	ММ	1S3037E	12/2013	Pavement treatment from Rte. 136 to end of state maintenance.		<i>\$176</i>	<i>\$179</i>	1.70%
					PE:	\$8	\$3	\$ Difference
					CE Inc:	\$11	\$6	<b>\$</b> 3
					CN:	\$157	\$171	
		Completion			RW Inc:	\$0	\$0	
		3/5/2015	Reason(s):	* The project cost to complete was within +/- 10 percent of the estimate.	RW:	\$0	\$0	CN Award
		3/3/2013			Utilities:	\$0	\$0	Cost + Cont. \$182
					NonContract:	\$0	\$0	7
					Other:		\$0	
					Budget Transfer:		\$0	
Nodaway	0	1L1400E	11/2013	Thin lift overlay from Rte. 46 to Rte. 169 near Ravenwood.		<i>\$788</i>	\$1,111	40.99%
					PE:	<i>\$7</i>	\$0	\$ Difference
				CE Inc:	\$50	\$45	\$323	
					CN:	\$731	\$1,066	
	Completion			RW Inc:	\$0	\$0		
		1/6/2015 Reason(s):	<b>Reason(s):</b> * The cost estimate deviated from the actual cost due to additional requirements after estimates were established.	RW:	\$0	\$0	CN Award Cost + Cont.	
		1/0/2013			Utilities:	\$0	\$0	\$1,109
					NonContract:	\$0	\$0	, ,
					Other:		\$0	
					Budget Transfer:		\$0	
Nodaway	V	152218	3/2014	Resurface roadway and shoulder improvements from Munn Avenue to the Rte.		<i>\$552</i>	<i>\$756</i>	36.96%
				71 intersection in Maryville.	PE:	\$25	\$14	\$ Difference
					CE Inc:	\$34	\$42	\$204
					CN: RW Inc:	\$493 \$0	\$699 \$0	
		Completion	Reason(s):	* The cost estimate deviated from the actual cost due to additional requirements	RW:	\$0	\$0	CN Award
		4/21/2015		after the estimate was established and changes made to the project during construction.	Utilities:	\$0	\$0	Cost + Cont. \$653
				Construction.	NonContract:	\$0	\$0	.p033
					Other:	\$0		
					Budget Transfer:		\$0	

County	Route	Job Number	SFY Award Date	Description of Improvement / Location	Estimate		Cost to Complete	Percent Difference
Various	Various	1P3066	0/2014	On call work zone law enforcement on various routes in the Northwest District.		<b>\$</b> 9	\$17	88.89%
					PE:	\$0	\$0	\$ Difference
					CE Inc:	\$0	\$0	\$8
					CN:	\$0	\$0	
		Completion		* The cost estimate deviated from the actual cost due to this being an on-call	RW Inc:	\$0	\$0	
		3/12/2015	Reason(s):	work zone enforcement project. The need for enforcement was higher than	RW:	\$0	\$0	CN Award
		3/12/2013		estimated.	Utilities:	\$0	\$0	Cost + Cont. \$0
					NonContract:	\$9	\$17	
					Other:		\$0	
					Budget Transfer:		\$0	
Various	Various	9P2264D	4/2014	Improve guardrail on divided highway medians at various bridge locations within		\$922	<i>\$1,372</i>	48.81%
				the Northwest District. Open Container funds.	PE:	\$64	\$75	\$ Difference
					CE Inc:	\$55	\$66	\$450
		Completion R			CN:	\$803	\$1,231	
			etion	Reason(s): * The cost estimate deviated from the actual cost due to changing conditions after the estimate was established.	RW Inc:	\$0	\$0	CN Award Cost + Cont. \$1,310
			Reason(s):		RW:	\$0	\$0	
		0/4/2013	6/4/2015		Utilities:	\$0	\$0	
					NonContract:	\$0	\$0	
					Other:		\$0	
					Budget Transfer:		\$0	
Worth	D	1S3037K	12/2013	Pavement treatment from Iowa State line to Rte. F near Sheridan.		\$46	<i>\$71</i>	54.35%
					PE:	\$1	\$6	\$ Difference \$25
					CE Inc:	\$3	\$5	\$25
					CN: RW Inc:	\$42 \$0	\$61 \$0	
		Completion	Reason(s):	* The cost estimate deviated from the actual cost due to additional requirements	RW:	\$0 \$0	\$0	CN Award
		3/5/2015	,,,,	after estimates were established and higher than expected design cost.	Utilities:	\$0	\$0	Cost + Cont.
					NonContract:	\$0	\$0	\$64
					Other:		\$0	
						Budget Transfer:		\$0

County	Route	Job Number	SFY Award Date	Description of Improvement / Location	Estimate		Cost to Complete	Percent Difference
Worth	F	1S3037F	12/2013	Pavement treatment from Rte. 46 to Iowa State line near Sheridan.		\$486	<i>\$513</i>	5.56%
					PE:	\$22	\$1	\$ Difference
					CE Inc:	\$30	\$11	\$27
					CN:	\$434	\$502	
		Completion			RW Inc:	\$0	\$0	
		3/5/2015	Reason(s):	* The project cost to complete was within +/- 10 percent of the estimate.	RW:	\$0	\$0	CN Award
		3/3/2013			Utilities:	\$0	\$0	Cost + Cont. \$521
					NonContract:	\$0	\$0	, -
					Other:		\$0	
					Budget Transfer:		\$0	
Worth	YY	1S3037H	12/2013	Pavement treatment from Rte. W to Rte. O near Gentry.		\$271	\$249	-8.12%
					PE:	\$12	\$2	\$ Difference
					CE Inc:	\$17	\$8	-\$22
					CN:	\$242	\$239	
		Completion			RW Inc:	\$0	\$0	
		3/5/2015	Reason(s):	* The project cost to complete was within +/- 10 percent of the estimate.	RW:	\$0	\$0	CN Award
		3/3/2013		Utilities:	\$0	\$0	Cost + Cont. \$257	
					NonContract:	\$0	\$0	\$237
					Other:		\$0	
					Budget Transfer:		\$0	
Adair	63	2P3016	6/2013	Construct median opening 2.1 miles north of Rte. KK, near Kirksville. \$16,700		\$109	<i>\$152</i>	39.45%
				from private entity.	PE:	\$2	\$0	\$ Difference
					CE Inc:	\$5	\$16	\$43
					CN:	\$102	\$136	
		Completion	Paggan(s):	* The cost estimate deviated from the actual cost due to additional requirements	RW Inc:	\$0	\$0	CN Award
		1/6/2015	Reason(s):	* The cost estimate deviated from the actual cost due to additional requirements after estimates were established and higher than expected inspection costs.	RW: Utilities:	\$0 \$0	\$0 \$0	Cost + Cont.
				and appeared in the composition and ingred than expected inspection costs.	NonContract:	\$0 \$0	\$0 \$0	\$139
					Other:	ÞU	\$0 \$0	\$0 \$0
					Budget Transfer:		\$0 \$0	

County	Route	Job Number	SFY Award Date	Description of Improvement / Location	Estimate		Cost to Complete	Percent Difference
Adair	J	3P2233L	4/2014	Replace bridge deck over North Fork of the South Fabius River 1.5 miles south of		<i>\$153</i>	\$237	54.90%
				Rte. A near Kirksville. Project involves bridge N0240. Let in required combination with 3P2233M and 2S2174.	PE:	\$2	\$29	\$ Difference
				That is 2255 m and 25217 h.	CE Inc:	\$10	\$7	\$84
					CN:	\$141	\$201	
		Camaniation			RW Inc:	\$0	\$0	
		Completion	Reason(s):	* The cost estimate deviated from the actual cost due to additional requirements	RW:	\$0	\$0	CN Award
		4/7/2015		after estimates were established and higher than expected design cost.	Utilities:	\$0	\$0	Cost + Cont. \$207
					NonContract:	\$0	\$0	
					Other:		\$0	
					Budget Transfer:		\$0	
Knox	156	350445	4/2013	Replace bridge over Salt River 2 miles east of Macon County line. Project involves	-	\$1,227	\$1,224	-0.24%
				bridge X0905.	PE:	\$131	\$208	\$ Difference
					CE Inc:	\$70	\$119	- <b>\$</b> 3
					CN:	\$1,026	\$897	
					RW Inc:	\$0	\$0	
		Completion	Reason(s):	* The project cost to complete was within +/- 10 percent of the estimate.	RW:	\$0	\$0	CN Award
		1/6/2015			Utilities:	\$0	\$0	Cost + Cont. \$920
					NonContract:	\$0	\$0	
					Other:	40	\$0	
					Budget Transfer:		\$0	
Lewis	В	352160	6/2013	Replace bridge over Wyaconda River 1.1 miles north of Bus. 61 in LaGrange.		\$1,105	\$1,034	-6.43%
				Project involves bridge J0982.	PE:	\$116	\$180	\$ Difference
					CE Inc:	\$62	\$84	
					CN:	\$910	\$768	
		Completion	_ ,		RW Inc:	\$1	\$0	CN Award
		2/4/2015	Reason(s):	* The project cost to complete was within +/- 10 percent of the estimate.	RW:	\$6	\$1	Cost + Cont.
					Utilities:	\$10	\$0	\$804
						<i>\$0</i>		
					NonContract: Other: Budget Transfer:	\$0		\$0 \$0 \$0

County	Route	Job Number	SFY Award Date	Description of Improvement / Location	Estimate	1	Cost to Complete	Percent Difference
Lincoln	47	2P3015	3/2013	Pavement treatment and shoulder improvements from Rte. A in Hawk Point to		\$943	\$1,329	40.93%
				0.2 mile north of I-70 in Warrenton.	PE:	\$10	\$5	\$ Difference
					CE Inc:	\$60	\$122	\$386
					CN:	\$873	\$1,202	
		Completion			RW Inc:	\$0	\$0	
		4/21/2015	Reason(s):	* The cost estimate deviated from the actual cost due to recent changes in market prices for project components and higher than expected inspection	RW:	\$0	\$0	CN Award
		4/21/2013		costs.	Utilities:	\$0	\$0	Cost + Cont. \$1,166
					NonContract:	\$0	\$0	
					Other:		\$0	
					Budget Transfer:		\$0	
Lincoln	47	2P3068	3/2014	Bridge maintenance over Rte. 61 at Troy. Project involves bridge A2604.		\$307	\$302	-1.63%
				\$205,000 District Operations funds.	PE:	\$2	\$0	\$ Difference
					CE Inc:	\$20	<i>\$57</i>	-\$5
		Completion			CN:	\$285	\$244	
			Completion 12/18/2014 Reason(s):	Reason(s):  * The project cost to complete was within +/- 10 percent of the estimate.	RW Inc:	\$0	\$0	CN Award Cost + Cont. \$232
		-			RW:	\$0	\$0	
		12/10/2014		The project cost to complete was within 17- to percent of the estimate.	Utilities:	\$0	\$0	
					NonContract:	\$0	\$0	
					Other:		\$0	
					Budget Transfer:		\$0	
Lincoln	47	3P2228G	8/2012	Pavement and shoulder improvements from Rte. 79 to 0.7 mile east of Rte. 61		\$1,824	\$1,625	-10.91%
				near Troy. \$20,000 Open Container and \$923,000 Repeat Offender funds.	PE:	\$5	\$0	\$ Difference
					CE Inc:	\$117	\$77	-\$199
					CN: RW Inc:	\$1,702	<i>\$1,548</i> <i>\$0</i>	
	7/21/2014 Reason(s):	Completion	Reason(s):	* The cost estimate deviated from the actual cost due to competition among	RW:	\$0 \$0	\$0 \$0	CN Award
		7/21/2014		contractors, lower than expected inspection costs and changes made to project	Utilities:	<i>\$0</i>	\$0 \$0	Cost + Cont.
				during construction.	NonContract:	\$0	\$0	₽1,302
				Other:		\$0		
			Budget Transfer:		\$0			

County	Route	Job Number	SFY Award Date	Description of Improvement / Location	Estimat	e	Cost to Complete	Percent Difference		
Lincoln	61	3P0749	7/2012	Construct interchange at South Lincoln Drive in Troy.		\$10,361	<i>\$9,275</i>	-10.48%		
					PE:	\$471	\$760	\$ Difference		
					CE Inc:	\$336	\$554	-\$1086		
					CN:	\$4,902	\$5,136			
		Completion			RW Inc:	\$44	\$69			
		Completion	Reason(s):	* The cost estimate deviated from the actual cost due to lower than expected right of way costs.	RW:	\$4,100	\$2,108	CN Award		
		12/5/2014		right of way costs.	Utilities:	\$506	\$648	Cost + Cont. \$5,129		
					NonContract:	\$2	\$0	43,123		
					Other:		\$0			
					Budget Transfer	··	\$0			
Lincoln	79	3P0459	3/2013	Bridge improvements over Lost Creek at south city limits of Elsberry. Project		\$1,354	\$1,390	2.66%		
				involves bridge K0334. Let in required combination with 3P2200.	PE:	\$290	\$337	\$ Difference		
					CE Inc:	\$68	\$115	\$ Dillerence \$36		
					CN:	\$991	\$930			
					RW Inc:	\$331 \$1	\$330 \$5			
		<b>Completion</b> 2/4/2015	Reason(s):		RW:	\$1 \$4	\$3	CN Award		
			2/4/2015	2/4/2015	2/4/2015	11000011(0)	* The project cost to complete was within +/- 10 percent of the estimate.	Utilities:		\$0 \$0
						<i>\$0</i>		\$903		
					NonContract:	\$0	\$0			
					Other:		\$0			
					Budget Transfer		\$0			
Macon	36	2P3077	5/2014	Emergency base and pavement replacement in the eastbound lanes 2.9 miles east of Rte. 63 near Macon.		\$231	\$106	-54.11%		
				east of Rec. 03 freat Macon.	PE: CE Inc:	\$2 \$15	\$0 \$14	\$ Difference -\$125		
					CN:	\$13 \$214	\$14 \$92			
		Completion			RW Inc:	\$0	\$0			
		12/18/2014	Reason(s):	* The cost estimate deviated from the actual cost due to changing conditions	RW:	\$0	\$0	CN Award Cost + Cont.		
		12/18/2014		after the estimate was established.	Utilities:	\$0	\$0	\$84		
					NonContract:	\$0	\$0			
					Other:		\$0			
					Budget Transfer	:	\$0			

County	Route	Job Number	SFY Award Date	Description of Improvement / Location	Estimate		Cost to Complete	Percent Difference	
Marion	168	3S2225	3/2013	Bridge improvements over South River and Rte. Z over North Fork North River.		<i>\$171</i>	<i>\$357</i>	108.77%	
				Project involves bridges A2127 and R0529.	PE:	\$4	\$6	\$ Difference	
					CE Inc:	\$11	\$35	\$186	
					CN:	\$156	\$316		
		Completion			RW Inc:	\$0	\$0		
		11/18/2014	Reason(s):	* The cost estimate deviated from the actual cost due to additional requirements after estimates were established, changes in market prices for project	RW:	\$0	\$0	CN Award	
		11/10/2014		components and higher than expected inspection costs.	Utilities:	\$0	\$0	Cost + Cont. \$326	
					NonContract:	\$0	\$0	,	
					Other:		\$0		
					Budget Transfer:		\$0		
Marion	24	2P3004	7/2012	Intersection improvements at County Road 344 north of Palmyra. \$732,000 from		\$820	\$804	-1.95%	
				Economic Development.	PE:	\$38	\$0	\$ Difference	
				CE Inc:	\$50	\$49	-\$16		
		Completion			CN:	\$732	<i>\$755</i>		
			Completion 12/5/2014  Reason(s):  * The project cost to complete was within +/- 10 percent of the estimate.		RW Inc:	\$0	\$0		
				Peacon(s):	RW:	\$0	\$0	CN Award	
		12/5/2014		Utilities:	\$0	\$0	Cost + Cont. \$793		
					NonContract:	\$0	\$0	4,33	
					Other:		\$0		
					Budget Transfer:		\$0		
Monroe	154	3S2190C	2/2013	Rehabilitate bridges on Rte. 154 over Elk Fork Salt River and over South Fork Salt		\$3,298	\$2,306	-30.08%	
				River in Monroe County and on Rte. J over Cannon Dam Reservoir and over Lick Creek in Ralls County. Project involves bridges A3731, A3732, A3670 and A3762.	PE:	\$140	\$49	\$ Difference	
				Creek in Rails County. Project involves bridges A5751, A5752, A5070 and A5702.	CE Inc:	\$203	\$312	-\$992	
					CN: RW Inc:	\$2,955	\$1,945 \$0		
		Completion	Reason(s):		RW:	\$0 \$0	\$0 \$0	CN Award	
		12/18/2014		* The cost estimate deviated from the actual cost due to competition among contractors and changes made to project during construction.	Utilities:	\$0 \$0	\$0 \$0	Cost + Cont.	
				contractors and changes made to project during construction.	NonContract:	\$0	\$0	\$2,244	
					Other:	* -	\$0		
						Budget Transfer		\$0	

County	Route	Job Number	SFY Award Date	Description of Improvement / Location	Estimate		Cost to Complete	Percent Difference
Montgomery	70	2I2165J	4/2013	Job Order Contracting for pavement repair from the Callaway County line to the		<i>\$537</i>	\$450	-16.20%
				St. Charles County line.	PE:	\$2	\$0	\$ Difference
					CE Inc:	\$35	\$30	-\$87
					CN:	\$500	\$420	
		Completion			RW Inc:	\$0	\$0	
		9/19/2014	Reason(s):	* The cost estimate deviated from the actual cost due to this being a Job Order	RW:	\$0	\$0	CN Award
		3/13/2014		Contracting project. The need for repairs was not as high as estimated.	Utilities:	\$0	\$0	Cost + Cont. \$500
					NonContract:	\$0	\$0	
					Other:		\$0	
					Budget Transfer:		\$0	
Pike	61	2P3011B	7/2014	Pavement improvements on southbound lanes from County Road 310 in Pike		\$940	\$850	-9.57%
				County to Rte. E in Lincoln County near Eolia.	PE:	\$12	\$8	\$ Difference
					CE Inc:	\$60	\$38	-\$90
		Completion			CN:	\$868	\$805	
			ompletion		RW Inc:	\$0	\$0	
		12/5/2014	Reason(s):	* The project cost to complete was within +/- 10 percent of the estimate.	RW:	\$0	\$0	CN Award
		12/3/2014	/5/2014		Utilities:	\$0	\$0	Cost + Cont. \$787
					NonContract:	\$0	\$0	
					Other:		\$0	
					Budget Transfer:		\$0	
Pike	61	3P0777	11/2012	Pavement improvements on northbound and southbound lanes from 0.5 mile		\$1,706	\$1,685	-1.23%
				south of Rte. 19 in Ralls County south to 0.7 mile south of Rte. UU in Pike County (3 disconnected sections).	PE:	\$31	\$35	\$ Difference
				(5 disconnected sections).	CE Inc:	\$108	\$88	
					CN: RW Inc:	\$1,567 \$0	\$1,562 \$0	
		Completion	Reason(s):		RW:	\$0 \$0	\$0	CN Award
		1/6/2015		* The project cost to complete was within +/- 10 percent of the estimate.	Utilities:	\$0	\$0	Cost + Cont. \$1,496
					NonContract:	\$0	\$0	ψ1, <del>4</del> 30
				Other:		\$0	50	
			Budget Transfer:		\$0			

County	Route	Job Number	SFY Award Date	Description of Improvement / Location	Estimate		Cost to Complete	Percent Difference
Pike	79	3P2200	3/2013	Replace bridge over Little Calumet Creek 2.3 miles north of Rte. N, near		\$1,556	\$1,145	-26.41%
				Clarksville. Project involves bridge K0315. Let in required combination with 3P0459.	PE:	\$166	\$108	\$ Difference
				31 0433.	CE Inc:	\$89	\$122	-\$411
					CN:	\$1,301	\$915	
		6			RW Inc:	\$0	\$0	
		Completion	Reason(s):	* The cost estimate deviated from the actual cost due to competition among	RW:	\$0	\$0	CN Award
		2/4/2015		contractors and lower than expected design costs.	Utilities:	\$0	\$0	Cost + Cont. \$875
					NonContract:	\$0	\$0	7075
					Other:		\$0	
					Budget Transfer:		\$0	
Ralls	61	2P3067	6/2014	Replace expansion joints on Rte. 61 in Ralls and Lincoln Co., Rte. 79 over Big		¢105		93.33%
Ratis	01	21 3007	0/2014	Calumet Creek, Rte. D over Rte. 61 in Pike Co., and Rte. 24 over South Fabius	0.5	<b>\$195</b>	<i>\$377</i>	
				River in Marion Co. Involves bridges A3900, K0317, A3574, A3789, and A2608.	PE:	\$2	\$0	\$ Difference \$182
				\$180,000 District Operations funds.	CE Inc:	,	\$60	-
		Completion			CN:	\$180	\$318	
				* The cost estimate deviated from the actual cost due to additional requirements	RW Inc:	\$0	\$0	CAL Assessed
		5/6/2015	Reason(s):		RW:	\$0	\$0	CN Award Cost + Cont.
			after estimates were established, higher than expected inspection costs and changes made to the project during construction.	Utilities:	\$0	\$0	\$294	
				changes made to the project during construction.	NonContract:	\$0	\$0	
					Other:		\$0	
					Budget Transfer:		\$0	
Randolph	63	3L1400G	10/2013	Pavement treatment from Carpenter Street to Rte. 63 near Moberly. Let in		\$160	<i>\$126</i>	-21.25%
				required combination with 3L1400B, 3L1400C, 3L1400D, 3L1400E, 3L1400F and 3L1400H.	PE:	\$2	\$0	\$ Difference -\$34
				32170011.	CE Inc:	\$10	\$4 #122	-\$34
					CN: RW Inc:	\$148 \$0	\$122 \$0	
		Completion	Reason(s):	* The cost estimate deviated from the actual cost due to competition among	RW:	\$0 \$0	\$0 \$0	CN Award
		2/19/2015		contractors, changes made to project during construction and lower than	Utilities:	\$0	\$0	Cost + Cont. \$128
				expected inspection costs.	NonContract:	\$0	\$0	\$120
					Other:		\$0	
					Budget Transfer:		\$0	

County	Route	Job Number	SFY Award Date	Description of Improvement / Location	Estimate		Cost to Complete	Percent Difference
Randolph	А	3L1400H	10/2013	Pavement treatment from Bus. 63 to Rte. B near Higbee. Let in required		\$284	\$182	-35.92%
				combination with 3L1400B, 3L1400C, 3L1400D, 3L1400E, 3L1400F and 3L1400G.	PE:	\$2	\$0	\$ Difference
					CE Inc:	\$18	\$6	-\$102
					CN:	\$264	<i>\$176</i>	
		Completion			RW Inc:	\$0	\$0	
		2/19/2015	Reason(s):	* The cost estimate deviated from the actual cost due to competition among	RW:	\$0	\$0	CN Award
		2/19/2015		contractors and lower than expected inspection costs.	Utilities:	\$0	\$0	Cost + Cont. \$185
					NonContract:	\$0	\$0	7.00
					Other:		\$0	
					Budget Transfer:		\$0	
Randolph	С	3L1400B	10/2013	Pavement treatment from the Macon County line to 0.1 mile north of Rte. JJ near		\$345	\$243	-29.57%
				Huntsville. Let in required combination with 3L1400C, 3L1400D, 3L1400E, 3L1400F, 3L1400G and 3L1400H.	PE:	\$2	\$0	\$ Difference
				SE1400F, SE1400G and SE1400H.	CE Inc:	\$22	\$7	-\$102
		Completion			CN:	\$321	\$237	
			mpletion		RW Inc:	\$0	\$0	
			Reason(s):	* The cost estimate deviated from the actual cost due to competition among	RW:	\$0	\$0	CN Award
		2/19/2015	2/19/2015	contractors and lower than expected inspection costs.	Utilities:	\$0	\$0	Cost + Cont. \$235
					NonContract:	\$0	\$0	
					Other:		\$0	
					Budget Transfer:		\$0	
Randolph	DD	3L1400D	10/2013	Pavement treatment from 3 miles south of Rte. Z to Rte. 24 near Moberly. Let in		<i>\$113</i>	\$83	-26.55%
				required combination with 3L1400B, 3L1400C, 3L1400E, 3L1400F, 3L1400G and	PE:	\$2	\$0	\$ Difference
				3L1400H.	CE Inc:	\$7	\$3	-\$30
					CN:	\$104	\$80	
		Completion			RW Inc:	\$0	\$0	CN Award
		2/19/2015	Reason(s):	* The cost estimate deviated from the actual cost due to competition among contractors, changes made to project during construction and lower than	RW:	\$0	\$0	Cost + Cont.
				expected inspection costs.	Utilities:	\$0	\$0	\$85
				anguage inspection costs.	NonContract:	\$0	\$0	50
					Other:		\$0	
					Budget Transfer:		\$0	

Route	Job Number	SFY Award Date	Description of Improvement / Location	Estimate		Cost to Complete	Percent Difference		
EE	3L1400E	10/2013	Pavement treatment from just east of Bus. 63 to Rte. 63 in Moberly. Let in		\$70	<b>\$</b> 52	-25.71%		
				PE:	\$2	\$0	\$ Difference		
			521.10011.	CE Inc:	\$4	\$4	-\$18		
				CN:	\$64	\$48			
	Completion			RW Inc:	\$0	\$0			
	•	Reason(s):	* The cost estimate deviated from the actual cost due to competition among	RW:	\$0	\$0	CN Award		
	2/19/2015		contractors and lower than expected design costs.	Utilities:	\$0	\$0	Cost + Cont. \$46		
				NonContract:	\$0	\$0	<i>9</i> 40		
				Other:		\$0			
				Budget Transfer:		\$0			
JJ	3L1400C	10/2013	Pavement treatment from 0.1 mile east of Rte. C in Huntsville to 0.1 mile west of	_	\$131	<b>\$</b> 91	-30.53%		
			Rte. 24 in Moberly. Let in required combination with 3L1400B, 3L1400D,	PE:	\$2	\$0	\$ Difference		
			3L1400E, 3L1400F, 3L1400G and 3L1400H.	CE Inc:	\$8		-\$40		
				CN:	\$121	\$84			
				RW Inc:	\$0				
	Completion 2/19/2015 Reason(s):	Reason(s):	RW:	\$0	\$0	CN Award			
		2/19/2015	2/19/2015	2/19/2015		contractors and changes made to project during construction.			\$0
							\$89		
					7-	,			
				Budget Transfer:		\$0			
M	3L1400F	10/2013	Pavement treatment from Bus. 63 to Rte. 63 in Moberly. Let in required	_	\$38	<b>\$</b> 33	-13.16%		
			combination with 3L1400B, 3L1400C, 3L1400D, 3L1400E, 3L1400G and 3L1400H.	PE:	\$2	\$0	\$ Difference		
				CE Inc:	\$2	\$7	\$5		
				CN:	\$34	\$26			
	Completion		* The cost estimate deviated from the actual cost due to competition among	RW Inc:	\$0		CN Award		
	2/19/2015	Reason(s):	contractors, changes made to project during construction and lower than				Cost + Cont.		
			expected design costs.				\$28		
				<i>\$0</i>					
	JJ	Completion 2/19/2015   State	Completion 2/19/2015   Reason(s):	Completion 2/19/2015  Reason(s): * The cost estimate deviated from the actual cost due to competition among contractors and lower than expected design costs.  # The cost estimate deviated from the actual cost due to competition among contractors and lower than expected design costs.  # The cost estimate deviated from the actual cost due to competition among contractors and lower than expected design costs.  # The cost estimate deviated from the actual cost due to competition among contractors and changes made to project during construction.  # The cost estimate deviated from the actual cost due to competition among contractors and changes made to project during construction.  # The cost estimate deviated from the actual cost due to competition among completion among contractors and changes made to project during construction and lower than eactual cost due to competition among contractors, changes made to project during construction and lower than	Completion 2/19/2015   Reason(s):   *The cost estimate deviated from the actual cost due to competition among contractors and lower than expected design costs.   *The cost estimate deviated from the actual cost due to competition among contractors and lower than expected design costs.   *The cost estimate deviated from the actual cost due to competition among contract: **Other: **Budget Transfer: **Design Contract Cost Cost Cost Cost Cost Cost Cost Cos	required combination with 3L1400B, 3L1400C, 3L1400D, 3L1400F, 3L1400G and 3L1400H.    Parameter   Para	Completion   2/19/2015   Reason(s):   *The cost estimate deviated from the actual cost due to competition among contractors and changes made to project during construction.   *The cost estimate deviated from the actual cost due to competition among contractors and changes made to project during construction among contractors.   *The cost estimate deviated from the actual cost due to competition among contractors and lower than expected design costs.   *The cost estimate deviated from the actual cost due to competition among contractors and changes made to project during construction.   **The cost estimate deviated from the actual cost due to competition among contractors and changes made to project during construction.   **The cost estimate deviated from the actual cost due to competition among contractors and changes made to project during construction.   **The cost estimate deviated from the actual cost due to competition among contractors and changes made to project during construction.   **The cost estimate deviated from the actual cost due to competition among contractors and changes made to project during construction.   **The cost estimate deviated from the actual cost due to competition among contractors and changes made to project during construction.   **The cost estimate deviated from the actual cost due to competition among contractors and changes made to project during construction and lower than expected design costs.   **The cost estimate deviated from the actual cost due to competition among contractors, changes made to project during construction and lower than expected design costs.   **The cost estimate deviated from the actual cost due to competition among contractors, changes made to project during construction and lower than expected design costs.   **The cost estimate deviated from the actual cost due to competition among contractors, changes made to project during construction and lower than expected design costs.   **The cost estimate deviated from the actual cost due to competition a		

County	Route	Job Number	SFY Award Date	Description of Improvement / Location	Estimate		Cost to Complete	Percent Difference				
Schuyler	С	252174	4/2014	Replace bridge over South Fork of North Fabius River 0.7 mile west of Rte. CC		\$646	\$811	25.54%				
				near Lancaster. Let in required combination with 3P2233L and 3P2233M. Project involves bridge P0234.	PE:	\$52	\$192	\$ Difference				
				involves bridge 1 0254.	CE Inc:	\$38	\$14	\$165				
					CN:	\$556	\$604					
		Completion			RW Inc:	\$0	\$0					
		4/7/2015	Reason(s):	* The cost estimate deviated from the actual cost due to higher than expected	RW:	\$0	\$0	CN Award				
		4///2015		design cost and additional requirements after the estimate was established.	Utilities:	\$0	\$0	Cost + Cont. \$590				
					NonContract:	\$0	\$0					
					Other:		\$0					
					Budget Transfer:		\$0					
Schuyler	Н	3P2233M	4/2014	Replace bridge deck over Elm Creek 0.7 mile north of Rte. W near Worthington.		<i>\$158</i>	\$268	69.62%				
				Project involves bridge P0115. Let in required combination with 3P2233L and 2S2174.	PE:	\$2	<i>\$27</i>	\$ Difference				
				232174.	CE Inc:	\$10	\$8	\$110				
		<b>Completion</b> 4/7/2015			CN:	\$146	\$233					
				(s):  * The cost estimate deviated from the actual cost due to additional requirements	RW Inc:	\$0	\$0					
			Reason(s):		RW:	\$0	\$0	CN Award				
			4/7/2015	4/7/2015	4///2015	4/7/2015	4/7/2015	1/7/2015	after estimates were established and higher than expected design cost.	Utilities:	\$0	\$0
					NonContract:	\$0	\$0	\$239				
					Other:		\$0					
					Budget Transfer:		\$0					
Scotland	Α	253020	3/2014	Replace bridge deck over North Fabius River 3 miles east of Rte. M near		\$547	<b>\$540</b>	-1.28%				
				Rutledge. Project involves bridge L0574. Let in required combination with 3P2233N.	PE:	\$27	\$36	\$ Difference				
				3F2233IN.	CE Inc:	\$33	\$12					
					CN:	\$487	\$492					
		Completion	Reason(s):		RW Inc: RW:	\$0 \$0	\$0 \$0	CN Award				
		5/6/2015	icason(s).	* The project cost to complete was within +/- 10 percent of the estimate.	Utilities:	\$0 \$0	\$0 \$0	Cost + Cont.				
			The project cost to complete was within +/- 10 percent of the estimate.	NonContract:	\$0	\$0	\$491					
				Other:	70	\$0						
								Budget Transfer:		\$0		

County	Route	Job Number	SFY Award Date	Description of Improvement / Location	Estimate		Cost to Complete	Percent Difference
Scotland	U	3P2233N	3/2014	Replace bridge deck over Bear Creek 0.9 mile east of Rte. RA near South Gorin.		\$266	\$356	33.83%
				Project involves bridge N0265. Let in required combination with 2S3020.	PE:	\$2	\$25	\$ Difference
					CE Inc:	<i>\$17</i>	\$14	\$90
					CN:	\$247	\$317	
		Commission			RW Inc:	\$0	\$0	
		Completion	Reason(s):	* The cost estimate deviated from the actual cost due to additional requirements	RW:	\$0	\$0	CN Award
		5/6/2015		after estimates were established and higher than expected design cost.	Utilities:	\$0	\$0	Cost + Cont. \$317
					NonContract:	\$0	\$0	4517
					Other:		\$0	
					Budget Transfer:		\$0	
Various	Various	2P3036	0/0	On-call work zone enforcement at various locations in the Northeast District.	-	\$40	\$7	-82.50%
					PE:	\$0	\$0	\$ Difference
					CE Inc:	\$0	\$0	-\$33
		Completion			CN:	\$0	\$0	
			letion	* The cost estimate deviated from the actual cost due to this being an on-call	RW Inc:	\$0	\$0	
			<b>Reason(s):</b> Work zone enforcement project. The need for enforcement was not as high as estimated.	RW:	\$0	\$0	CN Award	
		9/29/2014		estimated.	Utilities:	\$0	\$0	Cost + Cont. \$0
					NonContract:	\$40	\$7	
					Other:	7	\$0	
					Budget Transfer:		\$0	
Various	Various	9P2264E	6/2014	Improve guardrail on divided highway medians at various bridge locations within		\$490	\$489	-0.20%
				the Northeast District. Open Container funds.	PE:	\$17	\$4	\$ Difference
					CE Inc:	\$30	\$46	\$1
					CN:	\$443	\$439	
		Completion			RW Inc:	\$0	\$0	CN Award
		2/4/2015	Reason(s):	* The project cost to complete was within +/- 10 percent of the estimate.	RW:	\$0	\$0	Cost + Cont.
					Utilities:	\$0	\$0	\$525
					NonContract:	\$0	\$0	\$0 \$0
					Other:			
					Budget Transfer:		\$0	

County	Route	Job Number	SFY Award Date	Description of Improvement / Location	Estimate		Cost to Complete	Percent Difference
Warren	47	3P2194	3/2013	Pavement and shoulder improvements from 0.1 mile south of Rtes. M and MM in		\$3,344	<i>\$2,937</i>	-12.17%
				Warrenton to Missouri River Bridge in Washington (two disconnected sections).	PE:	\$99	\$82	\$ Difference
					CE Inc:	\$208	\$205	-\$407
					CN:	\$3,037	\$2,650	
		Completion			RW Inc:	\$0	\$0	
		6/4/2015	Reason(s):	* The cost estimate deviated from the actual cost due to changes made to the	RW:	\$0	\$0	CN Award
		6/4/2013		project during construction and competition among contractors.	Utilities:	\$0	\$0	Cost + Cont. \$2,853
					NonContract:	\$0	\$0	<del>4</del> =,555
					Other:		\$0	
					Budget Transfer:		\$0	
Warren	70	3L1300B	11/2012	Thin lift overlay from Rte. 47 in Warrenton to the St. Charles county line. Let in		<i>\$547</i>	\$524	-4.20%
				required combination with 2L1300G, 3L1300C and 3L1300D.	PE:	\$2	\$0	\$ Difference
					CE Inc:	\$35	\$18	-\$23
					CN:	\$510	\$506	
		Completion			RW Inc:	\$0	\$0	
		12/5/2014	Reason(s):	* The project cost to complete was within +/- 10 percent of the estimate.	RW:	\$0	\$0	CN Award
		12/3/2014			Utilities:	\$0	\$0	Cost + Cont. \$513
					NonContract:	\$0	\$0	7
					Other:		\$0	
					Budget Transfer:		\$0	
Warren	70	3L1300C	11/2012	Thin lift overlay from 0.6 mile east of Rte. 47 in Warrenton to the St. Charles		\$502	\$486	-3.19%
				County line. Let in required combination with 2L1300G, 3L1300B and 3L1300D.	PE:	\$2	\$0	\$ Difference
					CE Inc:	\$32	\$23	
					CN: RW Inc:	\$468 \$0	\$462 \$0	
		Completion	Reason(s):		RW:	\$0 \$0	\$0	CN Award
		12/5/2014		* The project cost to complete was within +/- 10 percent of the estimate.	Utilities:	\$0	\$0	Cost + Cont. \$511
					NonContract:	\$0	\$0	١١٧٦
					Other:		\$0	
					Budget Transfer:		\$0	

County	Route	Job Number	SFY Award Date	Description of Improvement / Location	Estimate		Cost to Complete	Percent Difference
Warren	F	3L1300D	11/2012	Thin lift overlay from begin state maintenance in Wright City to end of state		\$310	\$233	-24.84%
				maintenance in Innsbrook. Let in required combination with 2L1300G, 3L1300B and 3L1300C.	PE:	\$2	\$0	\$ Difference
				and selfsoot.	CE Inc:	\$20	\$14	-\$77
					CN:	\$288	\$218	
		Completion			RW Inc:	\$0	\$0	
		12/5/2014	Reason(s):	* The cost estimate deviated from the actual cost due to competition among	RW:	\$0	\$0	CN Award
		12/3/2014		contractors, changes made to project during construction and lower than expected engineering costs.	Utilities:	\$0	\$0	Cost + Cont. \$243
				expected engineering costs.	NonContract:	\$0	\$0	7-1-
					Other:		\$0	
					Budget Transfer:		\$0	
Warren	М	2L1300G	11/2012	Thin lift overlay from Rte. 47 in Warrenton to Rte. T. Let in required combination		\$692	\$568	-17.92%
				with 3L1300B, 3L1300C and 3L1300D.	PE:	\$2	\$0	\$ Difference
				CE Inc:	\$44	\$35	-\$124	
		Completion			CN:	\$646	\$533	
			Completion _		RW Inc:	\$0	\$0	
		12/5/2014	Reason(s):	* The cost estimate deviated from the actual cost due to changes made to	RW:	\$0	\$0	CN Award
		12/3/2014		project during construction and competition among contractors.	Utilities:	\$0	\$0	-17.92%  \$ Difference -\$124  3  0  CN Award Cost + Cont. \$617
					NonContract:	\$0	\$0	7211
					Other:		\$0	
					Budget Transfer:		\$0	
Cass	2	4S3031	4/2013	Pavement improvements, including shoulder additions, from Commercial Street		\$2,054	\$1,807	-12.03%
				in the city of Harrisonville to Rte. ZZ. \$602,000 Repeat Offender, \$59,000 Open Container, and \$15,000 High Risk Rural Roads funds.	PE:	<i>\$55</i>	\$0	\$ Difference
				Container, and \$15,000 riight Nok Kurat Koads runds.	CE Inc:	\$128	\$140	-\$247
					CN: RW Inc:	\$1,871 \$0	\$1,667 \$0	
		Completion	Reason(s):	* The cost estimate deviated from the actual cost due to competition among	RW:	\$0 \$0	\$0 \$0	CN Award
		9/5/2014		contractors, changes made to project during construction and lower than	Utilities:	<i>\$0</i>	\$0	Cost + Cont.
				expected design cost.	NonContract:	\$0	\$0	\$1,722
			Ext		Other:	• •	\$0	
					Budget Transfer:		\$0	

County	Route	Job Number	SFY Award Date	Description of Improvement / Location	Estimate	<u>.</u>	Cost to Complete	Percent Difference
Cass	49	4I3020B	4/2014	Slide repair along the southbound lanes south of 155th Street.		<i>\$178</i>	<i>\$503</i>	182.58%
					PE:	\$4	\$0	\$ Difference
					CE Inc:	\$11	\$16	\$325
					CN:	\$163	\$487	
		Completion		* The cost estimate deviated from the actual cost due to additional requirements	RW Inc:	\$0	\$0	
		6/4/2015	Reason(s):	after estimates were established and changes made to project during	RW:	\$0	\$0	CN Award
		0/4/2013		construction.	Utilities:	\$0	\$0	Cost + Cont. \$397
					NonContract:	\$0	\$0	
					Other:		\$0	
					Budget Transfer:		\$0	
Cass	49	4P1475Z	0/0	Payback from the Cost Share program in SFY 2015 to the Highway 71/291		\$3,700	\$3,700	0.00%
				Partners in Progress TDD for acceleration of 4P1475.	PE:	\$0	\$0	\$ Difference
					CE Inc:	\$0	\$0	\$0
					CN:	\$0	\$0	
		Completion			RW Inc:	\$0	\$0	
		7/17/2014	Reason(s):	* The project cost to complete was within +/- 10 percent of the estimate.	RW:	\$0	\$0	CN Award
		7/17/2014		.,	Utilities:	\$0	\$0	Cost + Cont. \$0
					NonContract:	\$3,700	\$3,700	
					Other:		\$0	
					Budget Transfer:		\$0	
Cass	58	4P3096D	6/2014	Sidewalk improvements from Towne Center Drive in Belton to Dean Avenue in		\$945	\$1,963	107.72%
				Raymore.	PE:	\$230	\$180	\$ Difference
					CE Inc:	\$46	\$123	\$1018
					CN:	\$669	\$1,661	
		Completion	Reason(s):	* The cost estimate deviated from the actual cost due to recent changes in	RW Inc: RW:	\$0 \$0	\$0 \$0	CN Award
		6/19/2015	icason(s).	market prices for project components and changes made to project during	Utilities:	\$0 \$0	\$0	Cost + Cont.
				construction.	NonContract:	\$0 \$0	\$0	\$1,516
					Other:	70	\$0	
					Budget Transfer:		\$0	

County	Route	Job Number	SFY Award Date	Description of Improvement / Location	Estimate	2	Cost to Complete	Percent Difference
Cass	7	4P2359	11/2012	Pavement improvements from Rte. 71 to Rte. B near Creighton.		<i>\$11,799</i>	\$12,833	8.76%
					PE:	\$223	<i>\$75</i>	\$ Difference
					CE Inc:	\$743	\$599	\$1034
					CN:	\$10,833	\$12,159	
		Commission			RW Inc:	\$0	\$0	
		Completion	Reason(s):	* The project cost to complete was within +/- 10 percent of the estimate.	RW:	\$0	\$0	CN Award
		12/5/2014			Utilities:	\$0	\$0	Cost + Cont. \$11,305
					NonContract:	\$0	\$0	<i>\$11,303</i>
					Other:		\$0	
					Budget Transfer:		\$0	
Cass	J	4P3096E	2/2014	Signal improvements at I-49 interchange in Peculiar.		\$214	\$219	2.34%
					PE:	\$60	\$40	\$ Difference
					CE Inc:	\$10	\$34	\$5
					CN:	\$144	\$144	
		Cl-#			RW Inc:	\$0	\$0	
		Completion	Reason(s):	* The project cost to complete was within +/- 10 percent of the estimate.	RW:	\$0	\$0	CN Award
		3/19/2015			Utilities:	\$0	\$0	Cost + Cont. \$133
					NonContract:	\$0	\$0	<i>\$133</i>
					Other:		\$0	
					Budget Transfer:		\$0	
Cass	Overpass	4S3073	4/2014	Bridge improvements over I-49. Project involves bridge A2292.		\$824	\$1,474	78.88%
	Rd.				PE:	\$45	\$62	\$ Difference
					CE Inc:	\$50	<i>\$173</i>	\$650
					CN:	\$729	\$1,239	
		Completion	D (-)	* The cost estimate deviated from the actual cost due to recent changes in	RW Inc:	\$0	\$0	CN Award
		3/19/2015	Reason(s):	market prices for project components and higher than expected inspection costs.	RW:	\$0	\$0	Cost + Cont.
				COSCS.	Utilities:	\$0	\$0	\$1,283
				NonContract:	\$0	\$0		
					Other:		\$0 \$0	
					Budget Transfer:		\$0	

County	Route	Job Number	SFY Award Date	Description of Improvement / Location	Estimate		Cost to Complete	Percent Difference
Cass	Υ	4S2391B	3/2012	Thin pavement treatments on various routes in Cass County.		\$1,448	\$2,144	48.07%
					PE:	\$5	\$0	\$ Difference
					CE Inc:	\$93	\$111	\$696
					CN:	\$1,350	\$2,033	
		Completion			RW Inc:	\$0	\$0	
		1/6/2015	Reason(s):	* The cost estimate deviated from the actual cost due to changes made to project during construction.	RW:	\$0	\$0	CN Award
		1/6/2015		project daming construction.	Utilities:	\$0	\$0	Cost + Cont. \$1,221
					NonContract:	\$0	\$0	77,227
					Other:		\$0	
					Budget Transfer:		\$0	
Cass	YY	4S3053	12/2013	Addition of shoulders and pavement improvements from Rte. Y to Rte. C.		\$772	\$779	0.91%
				\$419,000 Repeat Offender funds.	PE:	\$11	\$0	\$ Difference
				CE Inc:	\$49	\$54	A-7	
				CN:	\$712	<i>\$725</i>		
					RW Inc:	\$0	\$0	
		Completion	Reason(s):	* The project cost to complete was within +/- 10 percent of the estimate.	RW:	\$0	\$0	CN Award
		12/5/2014		The project cost to complete was within 17-10 percent of the estimate.	Utilities:	\$0	\$0	Cost + Cont. \$731
					NonContract:	\$0	\$0	١٤٦٦
					Other:		\$0	
					Budget Transfer:		\$0	
Clay	1	453077	0/0	Payment to North Kansas City to replace bridge south of 26th Avenue. Project		\$250	\$250	0.00%
				involves bridge K0369.	PE:	\$0	\$0	\$ Difference
					CE Inc:	\$0	\$0	\$0
					CN:	\$0	\$0	
		Completion	D(a).		RW Inc:	\$0	\$0	
		10/17/2014	Reason(s):	* The project cost to complete was within +/- 10 percent of the estimate.	RW:	\$0	\$0	CN Award
					Utilities:	\$0 \$250	\$0	Cost + Cont. \$0
					NonContract:	\$250	\$250	
					Other: Budget Transfer:		\$0 \$0	

County	Route	Job Number	SFY Award Date	Description of Improvement / Location	Estimat	e	Cost to Complete	Percent Difference
Clay	152	4S3002	2/2013	Intersection improvements, including sidewalk upgrades, at Church Road in		<i>\$193</i>	\$482	149.74%
				Kansas City.	PE:	\$15	\$7	\$ Difference
					CE Inc:	\$11	\$163	\$289
					CN:	<i>\$167</i>	\$312	
		Completion			RW Inc:	\$0	\$0	
		8/7/2014	Reason(s):	* The cost estimate deviated from the actual cost due to higher than expected inspection costs, additional requirements after estimates were established and	RW:	\$0	\$0	CN Award
		0///2014		changes made to project during construction.	Utilities:	\$0	\$0	Cost + Cont. \$251
					NonContract:	\$0	\$0	,
					Other:		\$0	
					Budget Transfer	<del>.</del>	\$0	
Clay	169	4S1670B	5/2012	Bridge improvements over the Missouri River levee within the limits of Kansas		\$4,81 <i>7</i>	\$4,469	-7.22%
				City. Involves bridge A4644.	PE:	\$404	\$114	\$ Difference
					CE Inc:	\$283	\$69	-\$348
					CN:	\$4,130	\$4,286	
		Completion			RW Inc:	\$0	\$0	
		12/18/2014	Reason(s):	* The project cost to complete was within +/- 10 percent of the estimate.	RW:	\$0	\$0	CN Award
		12/10/2014		The project cost to complete was waitin 17 To percent of the estimate.	Utilities:	\$0	\$0	Cost + Cont. \$5,431
					NonContract:	\$0	\$0	70,101
					Other:		\$0	
					Budget Transfer	<del>.</del>	\$0	
Clay	169	4U1165	11/2011	Construction of a new interchange at NW 96th Street and connecting into city		\$13,070	\$11,145	-14.73%
				streets at North Oak and North Summit Streets within Kansas City. Project is fully funded with MARC STP-Urban and Kansas City funds.	PE:	\$1,294	<i>\$1,337</i>	\$ Difference
				Tulided with WARC 311 -Orban and Kansas City funds.	CE Inc:	\$758	\$426	-\$1925
					CN: RW Inc:	\$10,466 \$22	<i>\$9,277</i> <i>\$11</i>	
		Completion	Reason(s):	* The cost estimate deviated from the actual cost due to competition among	RW:	\$205	\$11 \$51	CN Award
		6/5/2015	,,,,	contractors, lower than expected inspection costs and lower than expected	Utilities:	\$320	\$0	Cost + Cont.
				utility costs.	NonContract:	\$5	\$44	\$9,086
					Other:		\$0	
					Budget Transfer	<del>:</del>	\$0	

County	Route	Job Number	SFY Award Date	Description of Improvement / Location	Estimat	e	Cost to Complete	Percent Difference
Clay	169	4U1166	11/2011	Construction of a new interchange at NW 108th Street and city street		\$15,266	\$13,913	-8.86%
				connections to North Oak Street within Kansas City. Project is funded with MARC STP-Urban funds and Kansas City funds.	PE:	\$1,280	\$1,306	\$ Difference
				or Sun runus and runsus erg runus.	CE Inc:	\$922	\$754	-\$1353
					CN:	\$11,753	\$11,341	
		Completion			RW Inc:	\$60	\$82	
		6/5/2015	Reason(s):		RW:	\$945	\$430	CN Award
		0/3/2013		* The project cost to complete was within +/- 10 percent of the estimate.	Utilities:	\$301	\$0	Cost + Cont. \$11,237
					NonContract:	\$5	\$0	
					Other:		\$0	
					Budget Transfer	<del>.</del>	\$0	
Clay	169	4U1314B	5/2012	Pavement improvements, median drainage, and metal wall rehabilitation along		\$18,015	\$8,503	-52.80%
				northbound lanes from north of downtown airport to south of Rte. 9 interchange in North Kansas City.	PE:	\$1,839	\$1,552	\$ Difference
				interchange in North Kansas City.	CE Inc:	\$1,230	\$102	-\$9512
					CN:	\$14,790	\$6,826	
		Completion			RW Inc:	\$4	\$3	
		12/18/2014	Reason(s):	* The cost estimate deviated from the actual cost due to changing conditions	RW:	\$11	\$12	CN Award
		12/10/2014		after the estimate was established, changes made to project during construction and lower than expected inspection costs.	Utilities:	\$141	\$0	Cost + Cont. \$8.574
					NonContract:	\$0	\$4	
					Other:		\$0	
					Budget Transfer	<del>:</del>	\$0	
Clay	269	4P1601	0/0	Payment to the city of Kansas City in SFY 2012 to assume ownership and make		\$21,495	\$20,023	-6.85%
				improvements to the existing corridor from I-35 to Rte. 210.	PE:	\$95	\$23	\$ Difference
					CE Inc:	\$1,400	\$0	-\$1472
					CN: RW Inc:	\$20,000 \$0	\$20,000 \$0	
		Completion	Reason(s):	* The project cost to complete was within +/- 10 percent of the estimate.	RW:	<i>\$0</i>	\$0	CN Award
		11/26/2014		The project cost to complete was within +/- To percent of the estimate.	Utilities:	\$0	\$0	Cost + Cont. \$0
					NonContract:	\$0	\$0	
					Other:		\$0	
					Budget Transfer	<del>.</del>	\$0	

County	Route	Job Number	SFY Award Date	Description of Improvement / Location	Estima	te	Cost to Complete	Percent Difference
Clay	29	411507	12/2007	Reconstruct and widen the corridor including the bridge over the MO River from		\$253,837	\$270,124	6.42%
				Rte. 210 to north leg of downtown loop. Involves bridges L0791, A1130, A1131, A1133, L0734, L0781, L0788, L0789, L0790, and L0934. \$50 million in SAFETEA-	PE:	\$20,262	\$10,600	\$ Difference
				LU.	CE Inc:	\$14,140	\$2,710	\$16287
					CN:	\$206,035	\$247,970	
		Camaniation			RW Inc:	\$400	\$315	
		7/25/2014	Reason(s):	* The cost estimate deviated from the actual cost due to additional requirements	RW:	\$10,000	\$5,145	CN Award
		//25/2014		after estimates were established and changes made to project during construction.	Utilities:	\$3,000	\$3,365	Cost + Cont. \$236,040
				* The project cost to complete was within +/- 10 percent of the estimate.	NonContract:	\$0	\$18	<b>7</b> = <b>0 0 0 0</b>
					Other:		\$0	
					Budget Transfe	r:	\$0	
Clay	35	411690	7/2012	Construct a new overpass for Flintlock Rd connection over I-35 at Hughes Rd and		\$19,667	\$18,161	-7.66%
				Liberty Dr to 76th St in the city of Liberty. SAFETEA-LU Earmark Demo IDs 111 and 156 up to \$19.2 m. KCMO funding \$1.8 m. City of Liberty will reimburse	PE:	\$1,377	\$1,070	\$ Difference
				MoDOT for \$2.542 m in project costs.	CE Inc:	\$1,019	\$804	-\$1506
					CN:	\$14,851	\$11,561	
		Commission			RW Inc:	\$40	\$164	
		11/5/2014	Reason(s):		RW:	\$1,850	\$4,341	CN Award
		11/5/2014		* The project cost to complete was within +/- 10 percent of the estimate.	Utilities:	\$410	\$221	Cost + Cont. \$11,650
					NonContract:	\$120	\$0	<i>ϕ</i> , <i>σ σ</i>
					Other:		\$0	
					Budget Transfe	r:	\$0	
Clay	35	4I2006B	0/0	Planning study to provide a new interchange south of Rte. 92 at 19th Street		\$1,340	\$477	-64.40%
				within the city of Kearney. SAFETEA-LU Earmark Demo ID 128 and \$270,000 from the City of Kearney.	PE:	\$11	\$0	\$ Difference
				from the City of Rearney.	CE Inc:	\$0	\$0	-\$863
					CN: RW Inc:	\$1,329	\$477 \$0	
		Completion	Reason(s):		RW:	\$0 \$0	\$0	CN Award
		6/25/2015		* The cost estimate deviated from the actual cost due to changing conditions	Utilities:	<i>\$0</i>	\$0	CN Awara Cost + Cont. \$0
			after the estimate was established.	NonContract:	\$0	\$0	,	
					Other:		\$0	
					Budget Transfe	r:	\$0	

County	Route	Job Number	SFY Award Date	Description of Improvement / Location	Estimate	1	Cost to Complete	Percent Difference
Clay	N	4S1473	12/2013	Replace bridge over Fishing River 6 miles south of Excelsior Springs. Project		\$1,935	\$1,958	1.19%
				involves bridge K0647.	PE:	\$397	\$317	\$ Difference
					CE Inc:	\$99	\$183	\$23
					CN:	\$1,439	\$1,459	
		Completion			RW Inc:	\$0	\$0	
		3/5/2015	Reason(s):	* The project cost to complete was within +/- 10 percent of the estimate.	RW:	\$0	\$0	CN Award
		3/3/2013			Utilities:	\$0	\$0	Cost + Cont. \$1,527
					NonContract:	\$0	\$0	, ,-
					Other:		\$0	
					Budget Transfer:		\$0	
Jackson	150	4P2205	6/2008	Water line relocation from Colorado Street to east of White Street in Kansas City.		\$1,603	<i>\$1,772</i>	10.54%
				Project to be paid for by the City of Kansas City.	PE:	\$0	\$0	\$ Difference
					CE Inc:	\$103	\$18	\$169
					CN:	\$1,500	\$1,702	
		C			RW Inc:	\$0	\$0	
		Completion 6/19/2015	Reason(s):	* The cost estimate deviated from the actual cost due to additional requirements after estimates were established, higher than expected utility costs and changes	RW:	\$0	\$0	CN Award
		6/19/2015		made to project during construction.	Utilities:	\$0	\$52	Cost + Cont. \$1,675
					NonContract:	\$0	\$0	<i>\$1,075</i>
					Other:		\$0	
					Budget Transfer:		\$0	
Jackson	150	4P2225	6/2008	Installation of water line from US 71 to Lumpkins Fork Creek. Project to be paid		\$4,275	\$3,186	-25.47%
				for by the City of Kansas City.	PE:	\$0	\$0	\$ Difference
					CE Inc:	\$275	\$36	-\$1089
					CN:	\$4,000	\$3,151	
		Completion	Reason(s):	* The cost estimate deviated from the actual cost due to changing conditions	RW Inc:	\$0 \$0	\$0 \$0	CN Award
		6/19/2015	iveason(s).	after the estimate was established, lower than expected inspection costs and	Utilities:	\$0 \$0	\$0 \$0	Cost + Cont.
				changes made to project during construction.	NonContract:	\$0 \$0	\$0	<b>⊅</b> 3,200
					Other:	70	\$0	
					Budget Transfer:		\$0	

County	Route	Job Number	SFY Award Date	Description of Improvement / Location	Estimate	•	Cost to Complete	Percent Difference
Jackson	150	4P2251Y	0/0	Payback from the Cost Share program in SFY 2013 and SFY 2015 to KCS Railroad		\$2,741	\$2,740	-0.04%
				for the acceleration of 4P2251B.	PE:	\$0	\$0	\$ Difference
					CE Inc:	\$0	\$0	-\$1
					CN:	\$0	\$0	
		Completion			RW Inc:	\$0	\$0	
		7/15/2014	Reason(s):	* The project cost to complete was within +/- 10 percent of the estimate.	RW:	\$0	\$0	CN Award
		//15/2014		The project cost to complete has main 17 to percent of the estimate.	Utilities:	\$0	\$0	Cost + Cont. \$0
					NonContract:	\$2,741	\$2,740	
					Other:		\$0	
					Budget Transfer.	•	\$0	
Jackson	150	4P2251Z	0/0	Payback from the Cost Share program in SFY 2014 and 2015 to Kansas City for		\$9,727	\$7,684	-21.00%
				the acceleration of project 4P2251.	PE:	\$0	\$0	\$ Difference
					CE Inc:	\$0	\$0	-\$2043
					CN:	\$0	\$0	
		Commission			RW Inc:	\$0	\$0	
		7/15/2014	Reason(s):	* The cost estimate deviated from the actual cost due to changing conditions	RW:	\$0	\$0	CN Award
		//13/2014		after the estimate was established.	Utilities:	\$0	\$0	Cost + Cont. \$0
					NonContract:	\$9,727	\$7,684	
					Other:		\$0	
					Budget Transfer.		\$0	
Jackson	35	413016	4/2013	Bridge improvements at 12th Street in downtown Kansas City. Involves bridge		\$2,666	\$2,045	-23.29%
				A1135.	PE:	\$396	\$207	\$ Difference
					CE Inc:	\$146	\$48	-\$621
					CN:	\$2,124	\$1,789	
		Completion	Reason(s):	* The cost estimate deviated from the actual cost due to competition among	RW Inc: RW:	\$0	\$0 \$0	CN Award
		12/5/2014	icason(s).	contractors, recent changes in market prices for project components and lower	Utilities:	\$0 \$0	\$0	Cost + Cont.
				than expected engineering costs.	NonContract:	\$0 \$0	\$0	\$1,619
					Other:	40	\$0	
					Budget Transfer.		\$0	

	1\(\text{SIVIO.21.7}\) 33.2\(\text{J}\),0)							ouars in Thousands -
County	Route	Job Number	SFY Award Date	Description of Improvement / Location	Estimate	:	Cost to Complete	Percent Difference
Jackson	49	4P1429	6/2008	Interchange revisions, including widening to add lanes, replace bridges, and new		\$33,170	\$38,014	14.60%
				bridges at Rte. 150 in the cities of Grandview and Kansas City. Project involves bridges A0480, A0478, A0530, A0118 and A2461.	PE:	\$3,273	\$3,555	\$ Difference
					CE Inc:	\$1,778	\$1,703	\$4844
					CN:	\$27,057	\$30,277	
		Completion			RW Inc:	\$49	\$94	
		6/19/2015	Reason(s):	* The cost estimate deviated from the actual cost due to additional requirements	RW:	\$900	\$1,093	CN Award
		0/13/2013		after estimates were established and higher than expected utility costs.	Utilities:	\$113	\$1,106	Cost + Cont. \$31,268
					NonContract:	\$0	\$186	
					Other:		\$0	
					Budget Transfer:		\$0	
Jackson	7	4P2315	2/2013	Pavement improvements from Colbern Road to Rte. 50 and from Cass County		\$2,847	<i>\$2,376</i>	-16.54%
				Line to the city of Harrisonville.	PE:	<i>\$57</i>	\$36	\$ Difference
					CE Inc:	\$179	\$315	-\$471
					CN:	\$2,611	\$2,026	
		Completion			RW Inc:	\$0	\$0	
		1/6/2015	Reason(s):	* The cost estimate deviated from the actual cost due to changing conditions	RW:	\$0	\$0	CN Award
		170/2013		after the estimate was established.	Utilities:	\$0	\$0	Cost + Cont. \$1,939
					NonContract:	\$0	\$0	, ,===
					Other:		\$0	
					Budget Transfer:		\$0	
Jackson	78	4S1620	2/2013	Pavement, bridge and sidewalk improvements from I-435 to Rte. 291, Rte. 12		\$5,854	<i>\$4,731</i>	-19.18%
				sidewalk improvements at Winner Road and Rte. 24 geometric revisions at Manchester Rd. in the city of Independence. Project involves bridge A1647.	PE:	\$342	\$284	\$ Difference
				\$598,000 from Statewide Enhancement funds.	CE Inc:	\$354	\$95	-\$1123
					CN:	\$5,151	\$4,343	
		Completion	Reason(s):		RW Inc:	\$2 \$5	\$10 \$0	CN Award
		6/5/2015	icason(s).	* The cost estimate deviated from the actual cost due to competition among	Utilities:	\$0	\$0 \$0	Cost + Cont.
				contractors and lower than expected inspection costs.	NonContract:	\$0 \$0	\$0 \$0	\$4,442
					Other:	73	\$0	
					Budget Transfer:		\$0	
					Dauget Hanslet.		40	

County	Route	Job Number	SFY Award Date	Description of Improvement / Location	Estimat	:e	Cost to Complete	Percent Difference
Jackson	Grandvie	4S3003	3/2013	Bridge improvements over Rte. W in Kansas City. Involves bridge A2353.		<b>\$</b> 3,259	\$3,790	16.29%
	w Rd.				PE:	\$484	\$439	\$ Difference
					CE Inc:	<i>\$178</i>	\$396	\$531
					CN:	\$2,597	\$2,956	
		Completion			RW Inc:	\$0	\$0	
		3/5/2015	Reason(s):	* The cost estimate deviated from the actual cost due to changing conditions after the estimate was established and higher than expected inspection costs.	RW:	\$0	\$0	CN Award
		3/3/2013			Utilities:	\$0	\$0	Cost + Cont. \$3,047
					NonContract:	\$0	\$0	
					Other:		\$0	
					Budget Transfer	r:	\$0	
Jackson	Troost	400048	3/2010	Replace bridge over Brush Creek. To be awarded by Kansas City. State ARRA		\$13,000	\$8,863	-31.82%
	Ave.			funds-\$5M, MARC ARRA funds-\$8M, Kansas City funds-\$12.206M. Total cost- \$25.206M, cost reflects MoDOT and MARC's share. *Economic Recovery Project*	PE:	\$0	\$0	\$ Difference
				725120011, cost renetal incoording to an area and a second of the second	CE Inc:	\$0	\$0	-\$4137
					CN:	\$0	\$0	
		Completion			RW Inc:	\$0	\$0	
		12/15/2014	Reason(s):	* The cost estimate deviated from the actual cost due to changing conditions	RW:	\$0	\$0	CN Award
		12/13/2014		after the estimate was established.	Utilities:	\$0	\$0	Cost + Cont. \$9,889
					NonContract:	\$13,000	\$8,863	
					Other:		\$0	
					Budget Transfer	··	\$0	
Lafayette	13	3P3012	4/2013	Pavement improvements, including addition of shoulders, from Bus. 13 to I-70.		\$1,708	\$2,052	20.14%
				\$437,000 Repeat Offender funds.	PE:	\$54	\$0	\$ Difference
					CE Inc:	\$106	\$248	\$344
				* The cost estimate deviated from the estival cost due to changing conditions	CN: RW Inc:	\$1,548 \$0	\$1,804 \$0	
		Completion	Reason(s):	* The cost estimate deviated from the actual cost due to changing conditions after the estimate was established, recent changes in market prices for project	RW:	\$0 \$0	\$0	CN Award
		3/5/2015		components, higher than expected inspection costs and changes made to project	Utilities:	\$0 \$0	\$0	Cost + Cont.
				during construction.	NonContract:	\$0	\$0	\$1,706
				Other:	•	\$0		
					Budget Transfer	r:	\$0	

County	Route	Job Number	SFY Award Date	Description of Improvement / Location	Estimate		Cost to Complete	Percent Difference
Pettis	U	5S2150	2/2014	Bridge improvements over Flat Creek, 2.6 miles south of Rte. 50. Project involves		\$1,021	\$827	-19.00%
				bridge A2124.	PE:	\$90	\$27	\$ Difference
					CE Inc:	\$60	\$66	-\$194
					CN:	\$871	\$734	
		Commission			RW Inc:	\$0	\$0	
		Completion	Reason(s):	* The cost estimate deviated from the actual cost due to changing conditions after the estimate was established, lower than expected design cost and changes	RW:	\$0	\$0	CN Award
		12/5/2014		made to project during construction.	Utilities:	\$0	\$0	Cost + Cont. \$754
					NonContract:	\$0	\$0	7754
					Other:		\$0	
					Budget Transfer:		\$0	
Platte	152	453076	4/2014	Replace pipes just west of Platte Purchase Road.	-	\$58	\$83	43.10%
					PE:	\$6	\$0	\$ Difference
					CE Inc:	\$3	\$10	\$25
					CN:	\$49	\$74	
				* The cost estimate deviated from the actual cost due to additional requirements	RW Inc:	\$0	\$0	
		Completion	Reason(s):	after estimates were established, changes made to project during construction	RW:	\$0	\$0	CN Award
		4/21/2015		and higher than expected inspection costs.	Utilities:	\$0	\$0	Cost + Cont. \$65
					NonContract:	\$0	\$0	<i>\$65</i>
					Other:	70	\$0	
					Budget Transfer:		\$0	
Platte	29	4I2335Z	0/0	Payback from the Cost Share program in SFY 2015 to the TIF Commission of	zuaget manzren	\$4,727	\$4,727	0.00%
				Kansas City for the acceleration of project 4l2335.	PE:	\$0	\$0	\$ Difference
					CE Inc:	\$0	\$0	\$0
					CN:	\$0	\$0	
		Completion			RW Inc:	\$0	\$0	
		7/17/2014	Reason(s):	* The project cost to complete was within +/- 10 percent of the estimate.	RW:	\$0	\$0	CN Award
					Utilities:	\$0	\$0	Cost + Cont. \$0
					NonContract:	\$4,727	\$4,727	
					Other: Budget Transfer:		\$0 \$0	
					Duuget Halistel.		, p <i>U</i>	

County	Route	Job Number	SFY Award Date	Description of Improvement / Location	Estimate		Cost to Complete	Percent Difference
Platte	29	4P3096I	6/2014	Ramp improvements at Route 152 in Kansas City.		\$198	\$289	45.96%
					PE:	\$30	\$22	\$ Difference
					CE Inc:	\$11	\$22	\$91
					CN:	<i>\$157</i>	\$244	
		Clatia		* The cost estimate deviated from the actual cost due to conditions deteriorating	RW Inc:	\$0	\$0	
		Completion	Reason(s):	faster than expected, changes made to project during construction and higher	RW:	\$0	\$0	CN Award
		1/6/2015		than expected inspections costs.	Utilities:	\$0	\$0	Cost + Cont. \$230
					NonContract:	\$0	\$0	\$250
					Other:		\$0	
					Budget Transfer:		\$0	
Platte	435	4 2373	2/2013	Rehabilitate various bridges on I-435, I-635 and I-29 in Platte County. Project				10.459
riacce	433	412373	2/2013	involves bridges A3431, A3456, A3441, A2281, A2433, A2434, A2439.	95	\$3,483	\$3,847	10.45%
					PE:	\$155	\$67	\$ Difference \$364
					CE Inc:	\$214	\$255	
					CN:	\$3,113	\$3,525	
		Completion		* The cost estimate deviated from the actual cost due to changes made to	RW Inc:	\$0	\$0	CAL Assert
		7/21/2014	Reason(s):	project during construction, additional requirements after the estimate was	RW:	\$0	\$0	CN Award Cost + Cont.
				established and higher than expected inspection costs.	Utilities:	\$0	\$0	\$3,275
					NonContract:	\$1	\$0	
					Other:		\$0	
					Budget Transfer:		\$0	
Platte	92	4P1972	0/0	Payment to City of Platte City in SFY 2011 for geometric improvements at the		\$388	<i>\$362</i>	-6.70%
				intersections of Marshall and Hampton Roads. Cost share project with Platte City. MoDOT will pay 50% up to a maximum of \$385,100.	PE:	\$50	\$46	\$ Difference
				Will pay 30% up to a maximum or \$303,100.	CE Inc:	\$0	\$0	-\$26
					CN:	\$0	\$0	
		Completion	Reason(s):		RW Inc: RW:	\$0 \$8	\$0 \$0	CAL A
		10/27/2014	.cason(s).	* The project cost to complete was within +/- 10 percent of the estimate.	Utilities:	\$0 \$0	\$0 \$0	CN Award Cost + Cont. \$0
					NonContract:	\$330	\$316	2031 . 2011. 40
					Other:	4223	\$0	
					Budget Transfer:		\$0	

				1(31410.21.733.2(3,0)				oliars in Thousands,
County	Route	Job Number	SFY Award Date	Description of Improvement / Location	Estimate		Cost to Complete	Percent Difference
Platte	92	4P2152	6/2013	Bridge improvements over Rte. 45 in Beverly. Project involves bridge K0754.		\$4,354	<b>\$4,195</b>	-3.65%
					PE:	\$644	\$431	\$ Difference
					CE Inc:	\$233	\$95	-\$159
					CN:	\$3,373	\$3,623	
		Completion			RW Inc:	\$5	\$0	
		11/18/2014	Reason(s):	* The project cost to complete was within +/- 10 percent of the estimate.	RW:	\$20	\$5	CN Award
		11/10/2014			Utilities:	\$79	\$12	Cost + Cont. \$3,566
					NonContract:	\$0	\$29	
					Other:		\$0	
					Budget Transfer:		\$0	
Platte	FF	413020	4/2014	Repair slide at Northwest Bluff Drive in Parkville.		<i>\$505</i>	\$565	11.88%
					PE:	\$18	\$30	\$ Difference
					CE Inc:	\$29	\$11	\$60
					CN:	\$417	\$520	
		Completion		***	RW Inc:	\$6	\$1	
		6/4/2015	Reason(s):	* The cost estimate deviated from the actual cost due to additional requirements after estimates were established and higher than expected design cost.	RW:	\$35	\$2	CN Award
		0, 4, 2013			Utilities:	\$0	\$0	Cost + Cont. \$555
					NonContract:	\$0	\$0	
					Other:		\$0	
					Budget Transfer:		\$0	
Platte	М	4S3075	4/2014	Replace culvert 1.2 miles east of Dye Store Road.		\$239	<i>\$113</i>	-52.72%
					PE:	\$25	\$0	\$ Difference
					CE Inc:	\$14	\$19	-\$126
					CN:	\$200	\$94	
		Completion	Reason(s):	* The cost estimate deviated from the actual cost due to changing conditions	RW Inc: RW:	\$0 \$0	\$0 \$0	CN Award
		4/21/2015	icason(s).	after the estimate was established and lower than expected design cost.	Utilities:	\$0 \$0	\$0 \$0	Cost + Cont.
					NonContract:	\$0 \$0	\$0	\$85
					Other:	40	\$0	
					Budget Transfer:		\$0	

County	Route	Job Number	SFY Award Date	Description of Improvement / Location	Estimate		Cost to Complete	Percent Difference
Platte	N	4S1951	0/0	Payment to Platte City in SFY 2011 for roadway improvements from Rte. 92 to		<i>\$713</i>	<b>\$</b> 520	-27.07%
				the southern city limits of Platte City. Cost share project with Platte City. MoDOT will pay 50% up to a maximum of \$775,000.	PE:	\$63	\$1	\$ Difference
				witt pay 30% up to a maximum of \$777,000.	CE Inc:	\$0	\$0	-\$193
					CN:	\$0	\$0	
		Completion			RW Inc:	\$0	\$0	
		11/26/2014	Reason(s):	* The cost estimate deviated from the actual cost due to changing conditions	RW:	\$25	\$0	CN Award
		11/20/2014		after the estimate was established and lower than expected design and right of way costs.	Utilities:	\$0	\$0	Cost + Cont. \$0
				may costs.	NonContract:	\$625	\$519	
					Other:		\$0	
					Budget Transfer:		\$0	
Various	Various	2I2164F	5/2012	Job Order Contracting for asphalt repair at various interstate locations in the		\$1,080	<i>\$1,781</i>	64.91%
				urban Kansas City District.	PE:	\$10	\$1	\$ Difference
					CE Inc:	\$70	\$115	\$701
					CN:	\$1,000	\$1,665	
		Completion			RW Inc:	\$0	\$0	
		11/18/2014	Reason(s):	* The cost estimate deviated from the actual cost due to this being a Job Order	RW:	\$0	\$0	CN Award
		11/10/2014		Contract that was extended for a maximum two year term.	Utilities:	\$0	\$0	Cost + Cont. \$1,240
					NonContract:	\$0	\$0	
					Other:		\$0	
					Budget Transfer:		\$0	
Various	Various	2I2164G	5/2012	Job Order Contracting for preventive concrete pavement repair at various		\$1,080	\$1,761	63.06%
				interstate locations in the urban Kansas City District.	PE:	\$10	\$0	\$ Difference
					CE Inc:	\$70	\$267	\$681
					CN: RW Inc:	\$1,000 \$0	\$1,494 \$0	
		Completion	Reason(s):	* The cost estimate deviated from the actual cost due to this being a Job Order	RW:	\$0 \$0	\$0 \$0	CN Award
		12/5/2014	11000011(0)	Contract that was extended for a maximum two year term.	Utilities:	\$0	\$0	Cost + Cont.
					NonContract:	\$0	\$0	\$1,038
					Other:		\$0	
					Budget Transfer:		\$0	

County	Route	Job Number	SFY Award Date	Description of Improvement / Location	Estimate		Cost to Complete	Percent Difference
Various	Various	313006	0/0	On-call work zone enforcement in the rural Kansas City District.		\$12	<b>\$</b> 5	-58.33%
					PE:	\$2	\$0	\$ Difference
					CE Inc:	\$0	\$0	-\$7
					CN:	\$0	\$0	
		Clatia		* The cost estimate deviated from the actual cost due to this being an on-call	RW Inc:	\$0	\$0	
		Completion	Reason(s):	work zone enforcement project. The need for enforcement was not as high as	RW:	\$0	\$0	CN Award
		3/12/2015		estimated.	Utilities:	\$0	\$0	Cost + Cont. \$0
					NonContract:	\$10	\$5	
					Other:	,	\$0	
					Budget Transfer:		\$0	
Various	Various	411854	5/2012	Pavement repair on major routes at various locations in the urban Kansas City		¢542		63.10%
various	Vuilous	411054	3/2012	District.	0.5	<b>\$542</b>	\$884	
					PE:	\$8	\$0	\$ Difference \$342
					CE Inc:	\$34	\$35	45.12
					CN:	\$500	\$849	
		Completion		* The cost estimate deviated from the actual cost due to changes made to	RW Inc:	\$0	\$0	CALA I
		11/18/2014	Reason(s):	project during construction and additional requirements after the estimate was	RW:	\$0	\$0	CN Award Cost + Cont.
				established.	Utilities:	\$0	\$0	\$618
					NonContract:	\$0	\$0	
					Other:		\$0	
					Budget Transfer:		\$0	
Various	Various	413006	0/0	On-call work zone enforcement in the urban Kansas City District.		\$164	<b>\$</b> 32	-80.49%
					PE:	\$14	\$0	\$ Difference
					CE Inc:	\$0	\$0	-\$132
					CN:	\$0	\$0	
		Completion	December.	* The cost estimate deviated from the actual cost due to this being an on-call	RW Inc:	\$0	\$0	
		3/12/2015	Reason(s):	work zone enforcement project. The need for enforcement was not as high as estimated.	RW:	\$0	\$0	CN Award
				Connuccu.	Utilities:	\$0	\$0 #33	Cost + Cont. \$0
					NonContract:	\$150	\$32	
					Other: Budget Transfer:		\$0 \$0	
					Duuget Hanslet.		<b>⊅</b> U	

County	Route	Job Number	SFY Award Date	Description of Improvement / Location	Estimate		Cost to Complete	Percent Difference
Various	Various	4P1637	0/0	Coordination of regional traffic signals, Operation Green Light, metro wide.		\$285 \$285		0.00%
				Programmed amount is MoDOT's share of the local match paid to MARC on request, CMAQ-3300(497). Project is being led and constructed by MARC.	PE:	\$0	\$0	\$ Difference
				request, only to seek to your species some seek and constitution of the seek to seek t	CE Inc:	\$0	\$0	\$0
					CN:	\$285	\$285	-
		Completion			RW Inc:	\$0	\$0	
		Completion	Reason(s):		RW:	\$0	\$0	CN Award
		7/9/2014		* The project cost to complete was within +/- 10 percent of the estimate.	Utilities:	\$0	\$0	Cost + Cont. \$0
					NonContract:	\$0	\$0	
					Other:		\$0	
					Budget Transfer:		\$0	
Various	Various	4P1638	0/0	Coordination of regional traffic signals, Operation Green Light, metro wide.		\$282	\$282	0.00%
				Programmed amount is MoDOT's share of the local match paid to MARC on	PE:	\$0	\$0	
				request. CMAQ-3300(497). Project is being led and constructed by the Mid-America Regional Council.	CE Inc:	\$0 \$0	\$0 \$0	\$ Difference \$0
				America Regional Council.		,		
					CN:	\$0	\$0	
		Completion	Reason(s):		RW Inc:	\$0	\$0	
		7/9/2014	icason(s).	* The president cost to complete was within 1 / 10 persont of the actimate	RW:	\$0	\$0	CN Award Cost + Cont. \$0
				* The project cost to complete was within +/- 10 percent of the estimate.	Utilities:	\$0	\$0	COST + COM. \$0
					NonContract:	\$282	\$282	
					Other:		\$0	
					Budget Transfer:		\$0	
Various	Various	4P1994	6/2012	Job Order Contracting for guard cable and guardrail repair in the rural Kansas		<b>\$391</b>	<i>\$954</i>	143.99%
				City District.	PE:	\$9 #25	\$1	\$ Difference \$563
					CE Inc: CN:	\$25 \$357	<i>\$17</i> <i>\$786</i>	#303
					RW Inc:	\$337 \$0	\$0	
		Completion	Reason(s):	* The cost estimate deviated from the actual cost due to this being a Job Order	RW:	\$0	\$0	CN Award
		12/5/2014		Contract that was extended for a maximum two year term.	Utilities:	\$0	\$0	Cost + Cont. \$270
					NonContract:	\$0	\$0	4210
					Other:		\$0	
					Budget Transfer:		\$150	

County	Route	Job Number	SFY Award Date	Description of Improvement / Location	Estimate		Cost to Complete	Percent Difference
Various	Various	4P1995	6/2012	Job Order Contracting for guard cable and guardrail repair at various locations in		\$1,742	\$3,561	104.42%
				the urban Kansas City District.	PE:	\$27	\$1	\$ Difference
					CE Inc:	\$110	\$61	\$1819
					CN:	\$1,605	\$2,149	
		Completion			RW Inc:	\$0	\$0	
		10/6/2014	Reason(s):	* The cost estimate deviated from the actual cost due to this being a Job Order	RW:	\$0	\$0	CN Award
		10/0/2014		Contract that was extended for a maximum two year term.	Utilities:	\$0	\$0	Cost + Cont. \$1,495
					NonContract:	\$0	\$0	, ,
					Other:		\$0	
					Budget Transfer:		\$1,350	
Various	Various	4P2332	5/2012	On-call concrete pavement repair on various major routes in the urban Kansas		\$1,363	\$1,129	-17.17%
				City District.	PE:	\$40	\$0	\$ Difference
					CE Inc:	\$323	\$174	-\$234
					CN:	\$1,000	\$955	
		Completion			RW Inc:	\$0	\$0	
		12/5/2014	Reason(s):	* The cost estimate deviated from the actual cost due to this being an on-call	RW:	\$0	\$0	CN Award
		12/3/2014		repair project. The need for repairs was not as high as estimated.	Utilities:	\$0	\$0	Cost + Cont. \$1,070
					NonContract:	\$0	\$0	, ,
					Other:		\$0	
					Budget Transfer:		\$0	
Various	Various	4Q1572E	0/0	Operation Green Light CAD integration with KC Scout in Jackson, Cass, Clay and		<i>\$713</i>	\$0	-100.00%
				Platte counties. \$326,000 is from Special ITS Earmark ITS-0129(401). \$195,600 in Fiber Credits.	PE:	\$0	\$0	\$ Difference
				riber creates.	CE Inc:	\$46	\$0	-\$713
					CN: RW Inc:	\$667 \$0	\$0 \$0	
		Completion	Reason(s):	*The code objects do the discount forms the code of th	RW:	<i>\$0</i>	\$0	CN Award
		7/15/2014		* The cost estimate deviated from the actual cost due to expenses being charged to project 4Q1572F.	Utilities:	\$0	\$0	Cost + Cont. \$0
					NonContract:	\$0	\$0	
					Other:		\$0	
					Budget Transfer:		\$0	

County	Route	Job Number	SFY Award Date	Description of Improvement / Location	Estimate	e	Cost to Complete	Percent Difference
Various	Various	4Q1948	0/0	ITS operations at various locations in Jackson, Clay, and Platte counties. \$2.168		<i>\$5,123</i>	\$1,791	-65.04%
				million funded by KDOT.	PE:	\$0	\$0	\$ Difference
					CE Inc:	\$0	\$0	-\$3332
					CN:	\$5,123	\$1,791	
		Completion			RW Inc:	\$0	\$0	
		6/24/2015	Reason(s):	* The cost estimate deviated from the actual cost due to changing conditions	RW:	\$0	\$0	CN Award
		0/24/2013		after the estimate was established.	Utilities:	\$0	\$0	Cost + Cont. \$0
					NonContract:	\$0	\$0	
					Other:		\$0	
					Budget Transfer	•	\$0	
Various	Various	4Q1948B	9/2011	KC Scout ITS expansion on I-29, I-635, Rte. 169 and Rte. 9 in Platte and Clay		\$964	\$1,218	26.35%
				counties.	PE:	\$45	\$0	\$ Difference
					CE Inc:	\$59	\$13	\$254
					CN:	\$860	\$1,119	
		Completion			RW Inc:	\$0	\$0	
		6/5/2015	Reason(s):	* The cost estimate deviated from the actual cost due to additional requirements after estimates were established, changes made to project during construction	RW:	\$0	\$0	CN Award
		0/3/2013		and higher than expected non-contractual costs.	Utilities:	\$0	\$0	Cost + Cont. \$1,019
					NonContract:	\$0	\$86	
					Other:		\$0	
					Budget Transfer	•	\$0	
Various	Various	4Q1948C	9/2011	KC Scout ITS expansion along various routes in various counties in the Kansas		\$1,141	\$1,473	29.10%
				City District.	PE:	\$35	\$0	\$ Difference
					CE Inc:	<i>\$71</i>	\$18	\$332
					CN: RW Inc:	\$1,035 \$0	\$1,455 \$0	
		Completion	Reason(s):	* The cost estimate deviated from the actual cost due to additional requirements	RW:	\$0 \$0	\$0	CN Award
		6/5/2015		after estimates were established and changes made to project during construction.	Utilities:	\$0	\$0	Cost + Cont.
				construction.	NonContract:	\$0	\$0	\$1,330
					Other:		\$0	
					Budget Transfer	•	\$0	

County	Route	Job Number	SFY Award Date	Description of Improvement / Location	Estimate	1	Cost to Complete	Percent Difference
Various	Various	4Q2239	0/0	Motorist Assist operations and staff in the urban Kansas City District. These funds		\$1,590	<i>\$1,375</i>	-13.52%
				will be transferred to the District Operations budget.	PE:	\$0	\$0	\$ Difference
					CE Inc:	\$0	\$0	-\$215
					CN:	\$0	\$0	
		Completion			RW Inc:	\$0	\$0	
		12/1/2014	Reason(s):	* The cost estimate deviated from the actual cost due to changing conditions	RW:	\$0	\$0	CN Award
		12/1/2014		after the estimate was established.	Utilities:	\$0	\$0	Cost + Cont. \$0
					NonContract:	\$1,590	\$0	
					Other:		\$0	
					Budget Transfer:		\$1,375	
Various	Various	4Q2268	0/0	Motorist Assist operations and staff in the urban Kansas City District. These funds		\$1,606	\$1,467	-8.66%
				will be transferred to the district operations budget.	PE:	\$0	\$0	\$ Difference
					CE Inc:	\$0	\$0	-\$139
					CN:	\$0	\$0	
		Completion			RW Inc:	\$0	\$0	
		6/24/2015	Reason(s):	* The project cost to complete was within +/- 10 percent of the estimate.	RW:	\$0	\$0	CN Award
		0/24/2013			Utilities:	\$0	\$0	Cost + Cont. \$0
					NonContract:	\$1,606	\$0	
					Other:		\$0	
					Budget Transfer:		\$1,467	
Various	Various	9P2264F	9/2013	Improve guardrail on divided highway medians at various bridge locations within		\$1,160	\$1,288	11.03%
				the rural Kansas City District. Open Container funds.	PE:	\$35	\$7	\$ Difference
					CE Inc:	<i>\$72</i>	\$47	\$128
					CN: RW Inc:	\$1,053 \$0	\$1,234 \$0	
		Completion	Reason(s):	* The cost estimate deviated from the actual cost due to additional requirements	RW:	\$0 \$0	\$0 \$0	CN Award
		9/5/2014		after estimates were established.	Utilities:	\$0 \$0	\$0	Cost + Cont.
					NonContract:	\$0	\$0	\$1,263
					Other:		\$0	
					Budget Transfer:		\$0	

County	Route	Job Number	SFY Award Date	Description of Improvement / Location	Estimate		Cost to Complete	Percent Difference
Various	Various	9P2264I	9/2013	Improve guardrail on divided highway medians at various bridge locations in the		\$1,148	\$1,416	23.34%
				urban Kansas City District. Open Container funds.	PE:	\$22	\$0	\$ Difference
					CE Inc:	<i>\$72</i>	\$116	\$268
					CN:	\$1,054	\$1,300	
					RW Inc:	\$0	\$0	
		Completion	Reason(s):	* The cost estimate deviated from the actual cost due to additional requirements after estimates were established, changes made to project during construction	RW:	\$0	\$0	CN Award
		9/5/2014		and higher than expected inspection costs.	Utilities:	\$0	\$0	Cost + Cont. \$1,200
					NonContract:	\$0	\$0	\$1,200
					Other:		\$0	
					Budget Transfer:		\$0	
Boone	63	5P0964	12/2012	Pavement improvements on northbound lanes from 0.5 mile north of Rte. 124 to	-	\$2,441	\$1,116	-54.28%
				Randolph County near Sturgeon.	PE:	\$64	\$0	\$ Difference
					CE Inc:	\$153	\$114	-\$1325
					CN:	\$2,224	\$1,002	
				RW Inc:	\$0	\$0		
		Completion	Reason(s):	* The cost estimate deviated from the actual cost due to competition among	RW:	\$0	\$0	CN Award
		4/7/2015		contractors.	Utilities:	\$0	\$0	Cost + Cont.
					NonContract:	\$0	\$0	\$964
					Other:	40	\$0	
					Budget Transfer:		\$0	
Boone	K	5L1200H	5/2012	Pavement improvements from state maintenance ends to Rte. 163.	zuuget munsten	<i>\$367</i>	\$546	48.77%
Doone	K	36120011	3/2012	avenient improvements nom state maintenance ends to Rte. 103.	PE:	<b>\$2</b>	<b>\$346</b> \$14	\$ Difference
					CE Inc:	\$23	\$58	\$179
					CN:	\$342	\$474	
		Completion		* The cost estimate deviated from the actual cost due to additional requirements	RW Inc:	\$0	\$0	CN Award
		8/7/2014	Reason(s):	after estimates were established, changes made to project during construction and higher than expected inspection costs.	RW: Utilities:	\$0 \$0	\$0 \$0	Cost + Cont.
					NonContract:	\$0 \$0	\$0 \$0	\$421
					Other:	40	\$0	
					Budget Transfer:		\$0	

			SFY Award	1(3)(10.21.733.2(3,0)			Cost to	Percent
County	Route	Job Number	Date	Description of Improvement / Location	Estimat	te	Complete	Difference
Boone	K	5S2215	5/2012	Add shoulders on both sides of Rte. K for bicycle lanes from the Katy Trail in		\$2,078	\$2,341	12.66%
				McBaine to Rte. 163 in Columbia. \$1,522,000 Statewide Enhancement funds.	PE:	\$26	\$112	\$ Difference
					CE Inc:	\$74	\$304	\$263
					CN:	\$1,078	\$1,911	
		Completion		* The cost estimate deviated from the actual cost due to recent changes in	RW Inc:	<i>\$75</i>	\$6	
		8/7/2014	Reason(s):	market prices for project components, additional requirements after estimates	RW:	\$170	\$9	CN Award
		8///2014		were established, changes made to project during construction and higher than expected engineering costs.	Utilities:	\$655	\$0	Cost + Cont. \$1,663
				expected eligilieeting costs.	NonContract:	\$0	\$0	\$1,005
					Other:		\$0	
					Budget Transfe	r:	\$0	
Camden	5	5P2188	1/2012	Replace bridge over Lake of the Ozarks (Hurricane Deck). Project involves bridge		\$29,336	\$37,624	28.25%
				K0961.	PE:	\$2,625	\$4,556	\$ Difference
					CE Inc:	\$1,702	\$1,326	\$8288
					CN:	\$24,815	\$31,509	
					RW Inc:	\$9	\$7	
		Completion	Reason(s):	* The cost estimate deviated from the actual cost due to changing conditions	RW:	\$110	\$225	CN Award
		8/7/2014		after the estimate was established and higher than expected design cost.	Utilities:	\$775	\$0	Cost + Cont.
					NonContract:	\$0	\$0 \$0	\$32,682
					Other:	<i>\$0</i>	\$0 \$0	
					Budget Transfei	<b></b>	\$0 \$0	
					Duuget Transier			
Camden	54	5P3080	2/2014	Safety improvements at Key Largo Road and Osage Beach Parkway. \$99,318 Osage Beach funds.	D.C.	<b>\$600</b>	<b>\$576</b>	-4.00% \$ Difference
				osage beach rands.	PE: CE Inc:	\$39 \$36	<i>\$35</i> <i>\$83</i>	-\$24
					CN:	\$525	\$450	
		Completion			RW Inc:	\$0	\$0	
			Reason(s):	* The project cost to complete was within +/- 10 percent of the estimate.	RW:	\$0	\$0	CN Award
		11/5/2014		The project cost to complete was within +/- To percent of the estimate.	Utilities:	\$0	\$0	Cost + Cont. \$453
					NonContract:	\$0	\$8	ψ <del>4</del> 33
					Other:		\$0	
					Budget Transfe	r:	\$0	

County	Route	Job Number	SFY Award Date	Description of Improvement / Location	Estimate	<b>!</b>	Cost to Complete	Percent Difference
Cole	50	5P0820F	4/2014	Demolition of structure on Lafayette Street at Route 50 in Jefferson City.		\$94	\$47	-50.00%
					PE:	\$1	\$3	\$ Difference
					CE Inc:	\$13	\$8	-\$47
					CN:	\$80	\$37	
		Completion			RW Inc:	\$0	\$0	
		10/21/2014	Reason(s):	* The cost estimate deviated from the actual cost due to competition among contractors and lower than expected inspection costs.	RW:	\$0	\$0	CN Award
		10/21/2014			Utilities:	\$0	\$0	Cost + Cont. \$37
					NonContract:	\$0	\$0	70.
					Other:		\$0	
					Budget Transfer:		\$0	
Cole	В	550902	2/2013	Bridge improvements over the Osage River north of St. Thomas. Project involves		\$3,373	<i>\$3,248</i>	-3.71%
				bridge K0656.	PE:	\$330	\$61	\$ Difference
					CE Inc:	\$195	\$283	-\$125
					CN:	\$2,848	\$2,904	
		Constants			RW Inc:	\$0	\$0	
		Completion	Reason(s):	* The project cost to complete was within +/- 10 percent of the estimate.	RW:	\$0	\$0	CN Award
		7/7/2014		The project cost to complete was waitin 17 To percent of the estimate.	Utilities:	\$0	\$0	Cost + Cont. \$2,923
					NonContract:	\$0	\$0	42,323
					Other:		\$0	
					Budget Transfer:		\$0	
Cooper	135	5L1702D	3/2013	Pavement improvements from Rte. 41 to Rte. A.		\$286	<i>\$197</i>	-31.12%
					PE:	\$1	\$0	\$ Difference
					CE Inc:	\$18	\$25	\$89
					CN:	\$267	\$172	
		Completion	Passan(s):	* The cost estimate deviated from the actual cost due to competition among	RW Inc:	\$0	\$0	CN Award
		11/18/2014	Reason(s):	contractors.	RW: Utilities:	\$0 \$0	\$0 \$0	Cost + Cont.
					NonContract:	\$0 \$0	\$0 \$0	\$179
					Other:	Þυ	\$0 \$0	
					Budget Transfer:		\$0 \$0	

County	Route	Job Number	SFY Award Date	Description of Improvement / Location	Estimate		Cost to Complete	Percent Difference			
Cooper	70	2121651	4/2013	Job Order Contracting for pavement repair in Cooper, Boone and Callaway		\$269	\$666	147.58%			
				counties.	PE:	\$1	\$0	\$ Difference			
					CE Inc:	\$18	\$34	\$397			
					CN:	\$250	\$631				
		Completion			RW Inc:	\$0	\$0				
		Completion 6/4/2015	Reason(s):	* The cost estimate deviated from the actual cost due to this being a Job Order	RW:	\$0	\$0	CN Award			
		6/4/2015		Contract that was extended for a maximum two year term.	Utilities:	\$0	\$0	Cost + Cont. \$250			
					NonContract:	\$0	\$0	<i>\$250</i>			
					Other:		\$0				
					Budget Transfer:		\$0				
Crawford	19	5L1301	12/2012	Pavement and shoulder improvements from Cherryville to Salem.		\$3,181	<b>\$2,539</b>	-20.18%			
					PE:	\$4	\$6	\$ Difference			
					CE Inc:	\$204	\$101	-\$642			
				CN:	\$2,973	\$2,432					
		Completion 7/7/2014 Reason(s):	* The cost estimate deviated from the actual cost due to competition among	RW Inc:	\$0	\$0					
			· .		Reason(s):	Reason(s):	Reason(s):	contractors, performing projects in combination, changes made to project	RW:	\$0	\$0
		////2014		uring construction and lower than expected inspection costs.	Utilities:	\$0	\$0	Cost + Cont. \$2,553			
					NonContract:	\$0	\$0				
					Other:		\$0				
					Budget Transfer:		\$0				
Dent	32	5L1300B	12/2012	Pavement improvements from east of Salem to Rte. 72.		<i>\$637</i>	\$687	7.85%			
					PE:	\$15	\$5	\$ Difference			
					CE Inc:	\$40	\$43	\$50			
					CN:	\$582	\$639				
		Completion	Reason(s):	* The project cost to complete was within +/- 10 percent of the estimate.	RW Inc: RW:	\$0 \$0	\$0 \$0	CN Award			
		7/7/2014	icason(s).	The project cost to complete was main 17 To percent of the commute.	Utilities:	\$0 \$0	\$0 \$0	Cost + Cont.			
					NonContract:	\$0 \$0	\$0	\$666			
					Other: \$0						
					Budget Transfer:		\$0				

County	Route	Job Number	SFY Award Date	Description of Improvement / Location	Estimate		Cost to Complete	Percent Difference
Dent	32	5P3013	12/2012	Shoulder improvements from east of Salem to Rte. 72. Funded by Open		\$928	\$612	-34.05%
				Container Program Funds.	PE:	\$15	\$0	\$ Difference
					CE Inc:	\$59	\$36	-\$316
					CN:	\$854	\$575	
		Completion			RW Inc:	\$0	\$0	
		7/7/2014	Reason(s):	* The cost estimate deviated from the actual cost due to competition among	RW:	\$0	\$0	CN Award
		7/7/2014		contractors and performing projects in combination.	Utilities:	\$0	\$0	Cost + Cont. \$582
					NonContract:	\$0	\$0	, , , ,
					Other:		\$0	
					Budget Transfer:		\$0	
Dent	72	9S2242	12/2013	Roadway improvements from 2.3 miles east of Rte. 63 to Rte. 32 (two		\$1,800	\$1,442	-19.89%
				disconnected sections).	PE:	\$28	\$7	\$ Difference
					CE Inc:	\$82	\$55	-\$358
					CN:	\$1,690	\$1,380	
		Completion	Reason(s):	* The cost estimate deviated from the actual cost due to competition among contractors, changes made to project during construction and lower than	RW Inc:	\$0	\$0	
		4/7/2015				RW:	\$0	\$0
		4///2015		expected engineering costs.	Utilities:	\$0	\$0	Cost + Cont. \$1,433
					NonContract:	\$0	\$0	
					Other:		\$0	
					Budget Transfer:		\$0	
Gasconade	19	5P3017	12/2013	Pavement and shoulder improvements from Hermann to Drake. \$834,000 Repeat		\$2,612	\$2,459	-5.86%
				Offender funds.	PE:	\$5	\$23	\$ Difference
					CE Inc:	\$167	<i>\$175</i>	\$153
					CN:	\$2,440	\$2,261	
		Completion 4/7/2015  Reason(s): * The p		RW Inc:	\$0	\$0	CN Award	
			* The project cost to complete was within +/- 10 percent of the estimate.	RW:	\$0 #0	\$0	Cost + Cont.	
	4///2015			Utilities:	\$0 #0	\$0	\$2,279	
				NonContract:	\$0	\$0 \$0		
					\$0 \$0			
					buuget Hansiel.		50	

A	5S3037	12/2013					
			Streambank stabilization at Crider Creek.		\$363	\$214	-41.05%
				PE:	\$5	\$26	\$ Difference
				CE Inc:	\$22	\$32	-\$149
				CN:	\$326	\$156	
	Completion			RW Inc:	\$0	\$0	
	•	Reason(s):		RW:	\$10	\$1	CN Award
	11/10/2014			Utilities:	\$0	\$0	Cost + Cont. \$163
				NonContract:	\$0	\$0	,
				Other:		\$0	
				Budget Transfer:		\$0	
240	5L1702B	3/2013	Pavement improvements from Rte. 124 to Rte. 40.		\$305	\$215	-29.51%
				PE:	\$2	\$0	\$ Difference
				CE Inc:	\$19	\$19	-\$90
Completion			CN:	\$284	\$196		
	Completion	Reason(s):		RW Inc:	\$0	\$0	
			RW:	\$0	\$0	CN Award	
	11/10/2014			Utilities:	\$0	\$0	Cost + Cont. \$203
				NonContract:	\$0	\$0	4203
				Other:		\$0	
				Budget Transfer:		\$0	
5	5P3070	12/2013	Preventive maintenance from 0.6 mile east of Bus. 240 to Rte. 40. Includes Bus.		\$1,143	<i>\$907</i>	-20.65%
			240, Rte. W, Rte. B, and Rte. J in Cooper County.	PE:	\$25	\$0	\$ Difference
							-\$236
Completion 3/5/2015 Reason(s):	* The cost estimate deviated from the actual cost due to competition among				CN Award		
	keason(s):	contractors, changes made to project during construction, and lower than				Cost + Cont.	
			expected engineering costs.				0   \$917 0
					ÞU		
		Completion 11/18/2014 5 5P3070 Completion	11/18/2014   Reason(s):	Completion 11/18/2014  Reason(s):  * The cost estimate deviated from the actual cost due to competition among contractors.  * The cost estimate deviated from the actual cost due to competition among contractors.  * The cost estimate deviated from the actual cost due to competition among contractors.  * The cost estimate deviated from the actual cost due to competition among contractors.  * The cost estimate deviated from the actual cost due to competition among contractors, and Reason(s):  * The cost estimate deviated from the actual cost due to competition among contractors, changes made to project during construction, and lower than	* The cost estimate deviated from the actual cost due to competition among contractors.  **The cost estimate deviated from the actual cost due to competition among contract:  **Other:  **Budget Transfer:  **CE Inc:  **CE Inc:  **CN:  **RW Inc:  **RW Inc:  **RW Inc:  **RW Inc:  **Winc:  **Winc:  **Utilities:  **NonContract:  **Other:  **Budget Transfer:  **Dutilities:  **NonContract:  **Other:  **Budget Transfer:  **Dutilities:  **NonContract:  **Other:  **Budget Transfer:  **CE Inc:  **CN:  **W:  **Utilities:  **NonContract:  **Other:  **Budget Transfer:  **CE Inc:  **Completion  **The cost estimate deviated from the actual cost due to competition among contract:  **Other:  **Budget Transfer:  **CE Inc:  **Cother:  **Dutilities:  **NonContract:  **The cost estimate deviated from the actual cost due to competition among contractors, changes made to project during construction, and lower than  **The cost estimate deviated from the actual cost due to competition among contractors, changes made to project during construction, and lower than  **The cost estimate deviated from the actual cost due to competition among contractors, changes made to project during construction, and lower than	*The cost estimate deviated from the actual cost due to competition among contractors.  *The cost estimate deviated from the actual cost due to competition among contractors.  *The cost estimate deviated from the actual cost due to competition among contractors.  *The cost estimate deviated from the actual cost due to competition among contractors.  *The cost estimate deviated from the actual cost due to competition among contractors.  *The cost estimate deviated from the actual cost due to competition among contractors.  *The cost estimate deviated from the actual cost due to competition among contractors.  *The cost estimate deviated from the actual cost due to competition among contractors.  *The cost estimate deviated from the actual cost due to competition among contractors.  *The cost estimate deviated from the actual cost due to competition among contractors.  *The cost estimate deviated from the actual cost due to competition among contractors, changes made to project during construction, and lower than expected engineering costs.  *The cost estimate deviated from the actual cost due to competition among contractors, changes made to project during construction, and lower than expected engineering costs.  *The cost estimate deviated from the actual cost due to competition among contractors, changes made to project during construction, and lower than expected engineering costs.  *The cost estimate deviated from the actual cost due to competition among contractors, changes made to project during construction, and lower than expected engineering costs.	The cost estimate deviated from the actual cost due to competition among contractors.   The cost estimate deviated from the actual cost due to competition among contractors.   Since the contractors

County	Route	Job Number	SFY Award Date	Description of Improvement / Location	Estimate		Cost to Complete	Percent Difference									
Howard	87	5L1702C	3/2013	Pavement improvements from Rte. 240 to Rte. 40.		\$434	\$283	-34.79%									
					PE:	\$2	\$0	\$ Difference									
					CE Inc:	\$28	\$6	-\$151									
					CN:	\$404	\$277										
		Completion			RW Inc:	\$0	\$0										
		11/18/2014	Reason(s):	* The cost estimate deviated from the actual cost due to competition among contractors and lower than expected inspection costs.	RW:	\$0	\$0	CN Award									
		11/10/2014			Utilities:	\$0	\$0	Cost + Cont. \$286									
					NonContract:	\$0	\$0	, , , , , , , , , , , , , , , , , , , ,									
					Other:		\$0										
					Budget Transfer:		\$0										
Laclede	44	812159	6/2012	Intersection improvements and provide pedestrian accommodations at Rte. 5 in		<i>\$975</i>	\$1,468	50.56%									
				Lebanon. \$452,000 from the Interstate Maintenance Discretionary Program (Earmark). Project will be let with project 8P2374.	PE:	\$92	\$159	\$ Difference									
				(Lamiark). Project with be let with project of 2374.	CE Inc:	<i>\$57</i>	\$124	\$493									
					CN:	\$826	\$1,184										
		Cl-#			RW Inc:	\$0	\$0										
		7/21/2014	7/21/2014				-	•			Reason(s):	Reason(s):	* The cost estimate deviated from the actual cost due to additional requirements	RW:	\$0	\$0	CN Award
		//21/2014		after estimates were established and higher than expected engineering costs.	Utilities:	\$0	\$0	Cost + Cont. \$1,196									
					NonContract:	\$0	\$0	\$1,130									
					Other:		\$0										
					Budget Transfer:		\$0										
Laclede	5	5P2237B	12/2013	Pavement improvements from Rte. 64 to 0.6 mile south of I-44 in Lebanon.		\$1,055	\$907	-14.03%									
				\$80,000 Strategic Highway Research Program funds.	PE:	\$26	\$97	\$ Difference									
					CE Inc:	\$40	\$77	-\$148									
					CN:	\$989	\$734										
		Completion	etion	* The cost estimate deviated from the actual cost due to competition among	RW Inc:	\$0	\$0	CN Award									
		Reason(s):	* The cost estimate deviated from the actual cost due to competition among contractors and changes made to project during construction.	RW: Utilities:	\$0 \$0	\$0 \$0	Cost + Cont.										
				NonContract:	\$0 \$0	\$0 \$0	\$777										
						ÞU	\$0 \$0										
				Other:  Budget Tran	Budget Transfer:		\$0										

County	Route	Job Number	SFY Award Date	Description of Improvement / Location	Estimate	<b>:</b>	Cost to Complete	Percent Difference
Laclede	5	8P2285	4/2013	Bridge improvements over the Osage Fork and overflow in Evergreen. Project		\$3,893	\$2,934	-24.63%
				involves bridges J0881 and K0180.	PE:	\$395	\$484	\$ Difference
					CE Inc:	\$300	\$236	-\$959
					CN:	\$3,137	\$2,170	
		Completion			RW Inc:	\$0	\$11	
		8/7/2014	Reason(s):	* The cost estimate deviated from the actual cost due to competition among	RW:	\$61	\$33	CN Award
		8///2014		contractors and changes made to project during construction.	Utilities:	\$0	\$0	Cost + Cont. \$2,296
					NonContract:	\$0	\$0	7=,==0
					Other:		\$0	
					Budget Transfer		\$0	
Laclede	5	8P2374	6/2012	Bridge improvements over I-44 in Lebanon. Project involves bridge A3617. To be		\$955	\$767	-19.69%
				let in combination with 8I2159.	PE:	\$100	\$20	\$ Difference
					CE Inc:	<i>\$55</i>	\$72	-\$188
					CN:	\$800	\$674	
			Reason(s):	* The cost estimate deviated from the actual cost due to competition among contractors, performing projects in combination, lower thand expected design	RW Inc:	\$0	\$0	
		Completion				RW:	\$0	\$0
		7/21/2014		cost and changes made to project during construction.	Utilities:	\$0	\$0	Cost + Cont. \$701
					NonContract:	\$0	\$0	
					Other:	,	\$0	
					Budget Transfer		\$0	
Miller	42	5L1300F	7/2012	Shoulder improvements from Osage Beach to Iberia. \$1,000,000 transfer from		\$2,102	\$2,101	-0.05%
				Central District operating budget.	PE:	\$123	\$0	\$ Difference
					CE Inc:	<i>\$152</i>	\$268	
					CN:	\$1,827	\$1,833	
		Completion	etion Bassacci		RW Inc:	<i>\$0</i>	\$0	CN Award
		Peacon(c):	* The project cost to complete was within +/- 10 percent of the estimate.	RW: Utilities:	\$0 \$0	\$0 \$0	Cost + Cont.	
			1/0/2013		NonContract:	\$0 \$0	\$0 \$0	71,311
				Other:	Ψ0	\$0		
					Budget Transfer		\$0	

				1(3)(4)0.21.733.2(3,0)				ollars in Thousand	
County	Route	Job Number	SFY Award Date	Description of Improvement / Location	Estimate		Cost to Complete	Percent Difference	
Miller	U	5S3066	10/2013	Pavement improvements Rte. 42 to Rte. 17 at Crocker.		<i>\$607</i>	\$901	48.43%	
					PE:	\$11	\$0	\$ Difference	
					CE Inc:	\$38	\$68	\$294	
					CN:	\$558	\$833		
		Completion		* The cost estimate deviated from the actual cost due to recent changes in	RW Inc:	\$0	\$0		
		4/21/2015	Reason(s):	market prices for project components and higher than expected inspection	RW:	\$0	\$0	CN Award	
		4/21/2015		costs.	Utilities:	\$0	\$0	Cost + Cont. \$877	
					NonContract:	\$0	\$0	<i>\$077</i>	
					Other:		\$0		
					Budget Transfer:		\$0		
Moniteau	E	5S3071	12/2013	Preventive maintenance from Rte. 50 to Rte. C. Includes Rte. HH, CC, OO, and		\$993	\$764	-23.06%	
				AA.	PE:	\$23	\$0		
					CE Inc:	\$62	\$38	-\$229	
				CN:	\$908	\$726			
				RW Inc:	\$908	\$0			
		Completion 4/21/2015 Reason(s):	Reason(s):	Reason(s):	* The cost estimate deviated from the actual cost due to competition among	RW:	<i>\$0</i>	\$0 \$0	-23.06%  \$ Difference -\$229  CN Award Cost + Cont. \$748
			contractors, lower than expected engineering costs and changes made to project during construction.			,			
				during construction.	Utilities:	\$0	\$0	\$748	
					NonContract:	\$0	\$0		
					Other:		\$0		
					Budget Transfer:		\$0		
Osage	Old 50	5P2214	7/2014	Pavement improvements from east of the Maries River to County Road 604 west of Linn. Project to be completed for relinquishment of existing route to Osage		\$1,064	<b>\$949</b>	-10.81% \$ Difference	
				County.	PE: CE Inc:	\$30 \$57	\$21 \$40	-\$115	
					CN:	\$977	\$888		
		Completion			RW Inc:	\$0	\$0		
	Completion 3/5/2015	Reason(s):	* The cost estimate deviated from the actual cost due to changes made to	RW:	\$0	\$0	CN Award		
		3/5/2015		project during construction and lower than expected inspection costs.	Utilities:	\$0	\$0	Cost + Cont. \$999	
					NonContract:	\$0	\$0	0 \$333	
					Other:		\$0		
				Budget Transfer:		\$0			

County	Route	Job Number	SFY Award Date	Description of Improvement / Location	Estimate		Cost to Complete	Percent Difference
Phelps	44	513034	10/2013	Pavement and drainage improvements on the eastbound lanes in Rolla.		\$542	\$427	-21.22%
					PE:	\$6	\$0	\$ Difference
					CE Inc:	\$28	\$30	-\$115
					CN:	\$508	\$397	
		Completion			RW Inc:	\$0	\$0	
		7/7/2014	Reason(s):	* The cost estimate deviated from the actual cost due to competition among contractors.	RW:	\$0	\$0	CN Award
		////2014		Contractors	Utilities:	\$0	\$0	Cost + Cont. \$402
					NonContract:	\$0	\$0	7.02
					Other:		\$0	
					Budget Transfer:		\$0	
Phelps	44	513097	11/2014	Repair slide 0.3 mile east of Martin Springs interchange.		\$295	\$297	0.68%
					PE:	\$17	\$3	\$ Difference
					CE Inc:	\$18	\$4	\$2
	Campletian				CN:	\$255	\$288	
				RW Inc:	\$1	\$1		
		Completion	Reason(s):	* The project cost to complete was within +/- 10 percent of the estimate.	RW:	\$4	\$1	CN Award
		6/19/2015		Utilities:	\$0	\$0	Cost + Cont. \$327	
					NonContract:	\$0	\$0	\$321
					Other:		\$0	
					Budget Transfer:		\$0	
Phelps	44	5P2235C	3/2014	Safety improvements on the eastbound lanes near Rte. J and Rte. V. \$50,000		\$313	\$582	85.94%
				Highways for LIFE funds.	PE:	\$9	\$0	\$ Difference
					CE Inc:	\$18	\$27	\$269
					CN:	\$286	\$556	
		Completion	Dance (4)	*The cost of the desired formation of the cost of the	RW Inc:	\$0	\$0	CN Award
		1/6/2015	Reason(s):	* The cost estimate deviated from the actual cost due to changing conditions after the estimate was established.	RW:	\$0	\$0	Cost + Cont.
				arter the estimate was established.	Utilities:	\$0	\$0	\$575
					NonContract:	\$0		\$0
					Other: Budget Transfer:		\$0 \$0	
					Duuget Hanstel.		30	

County	Route	Job Number	SFY Award Date	Description of Improvement / Location	Estimate		Cost to Complete	Percent Difference
Phelps	D	952219	3/2013	Bridge improvements over the Gasconade River near Jerome. Project involves		\$610	<i>\$497</i>	-18.52%
				bridge A5215.	PE:	\$31	\$42	\$ Difference
					CE Inc:	<i>\$57</i>	\$74	-\$113
					CN:	\$522	\$382	
		Commission			RW Inc:	\$0	\$0	
		Completion	Reason(s):	* The cost estimate deviated from the actual cost due to competition among	RW:	\$0	\$0	CN Award
		7/21/2014		contractors and changes made to project during construction.	Utilities:	\$0	\$0	Cost + Cont. \$408
					NonContract:	\$0	\$0	<i>\$400</i>
					Other:		\$0	
					Budget Transfer:		\$0	
Phelps	V	5S3014	4/2013	Interchange improvements at the I-44 interchange. \$126,000 Cost Share and	-	\$582	<i>\$565</i>	-2.92%
				\$130,000 City of Rolla, and \$220,000 STP-U funds.	PE:	\$23	\$27	\$ Difference
					CE Inc:	\$33	\$42	-\$17
					CN:	\$496	\$493	
				RW Inc:	\$5	\$0		
		Completion	Reason(s):	*TI :	RW:	\$5	\$0	CN Award
		11/18/2014	* The project cost to complete was within +/- 10 percent of the estimate.	Utilities:	\$20	\$0	Cost + Cont.	
					NonContract:	\$0	\$4	\$488
					Other:	<i>\$0</i>	\$0	
					Budget Transfer:		\$0	
Pulaski	133	952247	2/2014	Intersection improvements at Rte. 7 north in Richland.	Dauget Hanster.	<i>\$125</i>	\$134	7.20%
i utaski	133	332247	2/2014	intersection improvements at ite. 7 north in itemand.	PE:	\$125 \$14	<b>\$134</b> \$1	\$ Difference
					CE Inc:	\$7	\$25	\$9
					CN:	\$104	\$108	
		Completion			RW Inc:	\$0	\$0	CN Award
		4/7/2015	Reason(s):	* The project cost to complete was within +/- 10 percent of the estimate.	RW:	\$0	\$0	CN Award Cost + Cont.
		7///2013			Utilities:	\$0	\$0	\$100
					NonContract:	\$0	\$0	
					Other:		\$0	
					Budget Transfer:		\$0	

County	Route	Job Number	SFY Award Date	Description of Improvement / Location	Estimate		Cost to Complete	Percent Difference
Saline	41	5L1702E	3/2013	Pavement improvements from Rte. TT to I-70.		\$314	<i>\$217</i>	-30.89%
					PE:	\$1	\$0	\$ Difference
					CE Inc:	\$20	\$17	-\$97
					CN:	\$293	\$200	
		Completion			RW Inc:	\$0	\$0	
		11/18/2014	Reason(s):	* The cost estimate deviated from the actual cost due to competition among contractors and changes made to project during construction.	RW:	\$0	\$0	CN Award
		11/10/2014		contractors and changes made to project daming construction.	Utilities:	\$0	\$0	Cost + Cont. \$210
					NonContract:	\$0	\$0	4-13
					Other:		\$0	
					Budget Transfer:		\$0	
Various	Various	5P3000	6/2012	Job Order Contracting for guard cable and guardrail repair in the northern		\$555	\$950	71.17%
				portion of the Central District.	PE:	\$10	\$0	\$ Difference
					CE Inc:	\$35	<i>\$175</i>	\$395
		Completion			CN:	\$510	<i>\$775</i>	
			Completion			RW Inc:	\$0	\$0
			* The cost estimate deviated from the actual cost due to this being a Job Order Contracting repair project. The need for repairs was higher than estimated.		RW:	\$0	\$0	CN Award
		3/3/2013		Utilities:	\$0	\$0	Cost + Cont. \$478	
					NonContract:	\$0	\$0	7
					Other:		\$0	
					Budget Transfer:		\$0	
Various	Various	5P3036	0/0	On-call work zone enforcement at various locations in the Central District.		\$21	<i>\$17</i>	-19.05%
					PE:	\$1	\$0	\$ Difference
					CE Inc:	\$0	\$0	-\$4
					CN:	\$0	\$0	
		Completion	Paggan(s):	* The cost estimate deviated from the actual cost due to this being an on-call	RW Inc:	\$0	\$0	
		3/12/2015	Reason(s):	work zone enforcement project. The need for enforcement was not as high as estimated.	RW:	\$0 \$0	\$0	CN Award
					Utilities:	\$0 \$20	\$0 \$17	Cost + Cont. \$0
					NonContract: Other:	\$20	\$17 \$0	
					Budget Transfer:		\$0 \$0	
					zaaget mansier.		40	

9P2238  Completion 8/21/2014	/arious (	7/2012	Job Order Contracting for guard cable and guardrail repair in the southern portion of the Central District.		\$555			
			portion of the Central District.			<i>\$1,322</i>	138.20%	
	(			PE:	\$10	\$0	\$ Difference	
	C			CE Inc:	\$35	<i>\$155</i>	\$767	
	C			CN:	\$510	\$1,167		
	'			RW Inc:	\$0	\$0		
0/21/2014		Reason(s):	* The cost estimate deviated from the actual cost due to this being a Job Order	RW:	\$0	\$0	CN Award	
			Contract that was extended for a maximum two year term.	Utilities:	\$0	\$0	Cost + Cont. \$478	
				NonContract:	\$0	\$0	<i>4</i> 0	
				Other:		\$0		
				Budget Transfer:		\$0		
9P2264B	/arious	9/2013	Improve guardrail on divided highway medians at various bridge locations within		<i>\$751</i>	\$960	27.83%	
			the Central District. Open Container funds.	PE:	\$28	\$12	\$ Difference	
				CE Inc:	\$46	\$228	\$209	
Completion				CN:	\$677	\$719		
			RW Inc:	\$0	\$0			
Completion			<b>Reason(s):</b> * The cost estimate deviated from the actual cost due to higher than expected	RW:	\$0	\$0	CN Award Cost + Cont. \$704	
12/18/2014	1		inspection costs and recent changes in market prices for project components.	Utilities:	\$0	\$0		
				NonContract:	\$0	\$0		
				Other:	,	\$0		
				Budget Transfer:		\$0		
5P3028	17	4/2014	Pavement improvements from Rte. 21 to the St. Francois County line.		<i>\$562</i>	\$602	7.12%	
				PE:	\$10	\$0	\$ Difference	
				CE Inc:	\$32	\$37	\$40	
					\$520	<i>\$565</i>		
Completion	(		A-TI		\$0		CN Award	
6/19/2015		keason(s):	* The project cost to complete was within +/- 10 percent of the estimate.				Cost + Cont.	
							\$568	
						\$0		
			Reason(s):	<b>Reason(s):</b> * The project cost to complete was within +/- 10 percent of the estimate.	COmpletion  Reason(s): * The project cost to complete was within +/- 10 percent of the estimate.  Reason(s): * The project cost to complete was within +/- 10 percent of the estimate.	Completion 6/19/2015  Reason(s):  * The project cost to complete was within +/- 10 percent of the estimate.  * The project cost to complete was within +/- 10 percent of the estimate.  * The project cost to complete was within +/- 10 percent of the estimate.  * The project cost to complete was within +/- 10 percent of the estimate.  * NonContract: Other:	Completion 6/19/2015       Reason(s):       * The project cost to complete was within +/- 10 percent of the estimate.       RW Inc: \$0 \$0 \$0 \$0 \$0 \$0 \$0 \$0 \$0 \$0 \$0 \$0 \$0	

County	Route	Job Number	SFY Award Date	Description of Improvement / Location	Estimate		Cost to Complete	Percent Difference		
Washington	47	5S3006B	4/2014	Pavement and shoulder improvements from Franklin County to Rte. 21. \$418,000		\$1,647	<i>\$1,665</i>	1.09%		
				Open Container and \$509,000 District Safety funds for shoulders.	PE:	\$4	\$0	\$ Difference		
					CE Inc:	\$86	<i>\$72</i>	\$18		
					CN:	\$1,557	\$1,592			
		6			RW Inc:	\$0	\$0			
		Completion	Reason(s):	* The project cost to complete was within +/- 10 percent of the estimate.	RW:	\$0	\$0	CN Award		
		6/19/2015		The project cost to complete was within 1/2 To percent of the estimate.	Utilities:	\$0	\$0	Cost + Cont. \$1,688		
					NonContract:	\$0	\$0	\$1,000		
					Other:		\$0			
					Budget Transfer:		\$0			
Franklin	E	6S3010H	6/2014	Pavement improvements from Rte. Y to Rte. H.		<i>\$712</i>	\$897	25.98%		
					PE:	\$54	\$13	\$ Difference		
					CE Inc:	\$42	\$41	\$185		
		Completion Reason(s):			CN:	\$616	\$843	-		
				RW Inc:	\$0	\$0				
					Reason(s):	Reason(s):	* The cost estimate deviated from the actual cost due to additional requirements	RW:	\$0	\$0
		11/5/2014		after estimates were established.	Utilities:	\$0	\$0	Cost + Cont. \$891		
					NonContract:	\$0 \$0	\$0			
					Other:	<i>\$0</i>	\$0 \$0			
					Budget Transfer:		\$0 \$0			
Jefferson	141	6P2360	2/2013	Pavement improvements south of I-55 to Rte. 61/67 and on Rte. 141 Outer Road	Duuget Hansier.	<i>\$546</i>	\$416	-23.81%		
Jenerson	141	0F 2300	2/2013	at Old Lemay Ferry Road.	PE:	<b>\$340</b> \$122	\$416 \$55	\$ Difference		
					CE Inc:	\$27	<i>\$118</i>	-\$130		
					CN:	\$396	\$244			
			* The cost estimate deviated from the actual cost due to competition among	RW Inc:	\$0	\$0	CN Award			
			Reason(s):	contractors, lower than expected design cost and changes made to project	RW:	\$0 #0	\$0	Cost + Cont.		
	1/6/2015			during construction.	Utilities: NonContract:	\$0 \$1	\$0 \$0	\$278		
				Other:	ДI	\$0 \$0				
					Budget Transfer:		\$0			

21	6P2312	1/2011				Complete	Difference
		1/2011	Pavement improvements from Rte. 141 to Old Rte. 21 (Schenk Road).		\$6,890	<b>\$4,975</b>	-27.79%
				PE:	\$150	\$49	\$ Difference
				CE Inc:	\$433	\$370	-\$1915
				CN:	\$6,307	\$4,555	
	Completion			RW Inc:	\$0	\$0	
	•	Reason(s):		RW:	\$0	\$0	CN Award
	1/6/2015		arter the estimate was established.	Utilities:	\$0	\$0	Cost + Cont. \$4,052
				NonContract:	\$0	\$0	<i>\$4,032</i>
				Other:		\$0	
				Budget Transfer:		\$0	
55	6Q2038	4/2013	ITS expansion on I-55 from Rte. M to Rte. 67; signal communication upgrades on		\$4.195	\$3.522	-16.04%
			Rte. 61/67 east of I-55; add uninterrupted power supplies throughout the St.	PE:			\$ Difference
			locations.				-\$673
Completion				CN:			
	Reaso	Reason(s):		RW:	\$0		CN Award Cost + Cont. \$2,123
	10/6/2014		* The cost estimate deviated from the actual cost due to changing conditions after the estimate was established and lower than expected engineering costs.	Utilities:	\$0	\$0	
				NonContract:	\$0	\$548	
				Other:		\$0	
				Budget Transfer:		\$397	
61	653013	2/2014	Northbound right turn lane improvements at Rte. 67 intersection. CMAQ funds		<b>\$</b> 159	\$113	-28.93%
			\$119,000.	PE:	\$22	\$11	\$ Difference
				CE Inc:	\$9	\$17	-\$46
	Completion	Paggan(s):	* The cost estimate deviated from the actual cost due to competition among				CN Award
	7/7/2014	reason(s):	contractors, performing projects in combination and lower than expected design				Cost + Cont.
		cost.				\$85	
					Þυ		
		Completion 10/6/2014  61 6S3013  Completion	1/6/2015   Reason(s):	after the estimate was established.    1/6/2015	Completion 1/6/2015 Reason(s):  * The cost estimate deviated from the actual cost due to changing conditions after the estimate was established.  * The cost estimate deviated from the actual cost due to changing conditions after the estimate was established.  * RW: Utilities: NonContract: Other: Budget Transfer:  Completion 10/6/2014  Reason(s):  * The cost estimate deviated from the actual cost due to changing conditions after the estimate was established and lower than expected engineering costs.  * The cost estimate deviated from the actual cost due to changing conditions after the estimate was established and lower than expected engineering costs.  * NonContract: Other: Budget Transfer:  61  653013  2/2014  Northbound right turn lane improvements at Rte. 67 intersection. CMAQ funds \$119,000.  * The cost estimate deviated from the actual cost due to competition. CMAQ funds \$119,000.  * The cost estimate deviated from the actual cost due to competition among contractors, performing projects in combination and lower than expected design to the latest and the cost estimate deviated from the actual cost due to competition among contractors, performing projects in combination and lower than expected design to the latest and the cost estimate deviated from the actual cost due to competition among contractors, performing projects in combination and lower than expected design to the latest and the cost estimate deviated from the actual cost due to competition among contractors, performing projects in combination and lower than expected design to the latest and the cost estimate deviated from the actual cost due to competition among contractors, performing projects in combination and lower than expected design to the latest and the cost estimate deviated from the actual cost due to competition among contractors, performing projects in combination and lower than expected design to the latest and the cost estimate deviated from the actual cost due to competition among contractors, performing projects in combination and	Completion 1/6/2015 Reason(s):  *The cost estimate deviated from the actual cost due to changing conditions after the estimate was established.  *The cost estimate was established.  *The cost estimate deviated from the actual cost due to changing conditions after the estimate was established.  *The cost estimate deviated from the actual cost due to changing conditions after the estimate was established and lower than expected engineering costs.  *The cost estimate deviated from the actual cost due to changing conditions after the estimate was established and lower than expected engineering costs.  *The cost estimate deviated from the actual cost due to changing conditions after the estimate was established and lower than expected engineering costs.  *NonContract: \$0 Other:  *Budget Transfer:  *The cost estimate deviated from the actual cost due to competition. CMAQ funds  \$119,000.  *The cost estimate deviated from the actual cost due to competition. CMAQ funds  \$119,000.  *The cost estimate deviated from the actual cost due to competition among contractors, performing projects in combination and lower than expected design contractors, performing projects in combination and lower than expected design contractors. \$0 Other:  **The cost estimate deviated from the actual cost due to competition among contractors, performing projects in combination and lower than expected design contractors, performing projects in combination and lower than expected design contractors. \$0 Other:  **The cost estimate deviated from the actual cost due to competition among contractors, performing projects in combination and lower than expected design contractors, performing projects in combination and lower than expected design contractors. \$0 Other:  **The cost estimate deviated from the actual cost due to competition among contractors, performing projects in combination and lower than expected design contractors. \$0 Other:  **The cost estimate deviated from the actual cost due to competition among contractors, performing projects in	Completion   1/6/2015   Reason(s):   *The cost estimate deviated from the actual cost due to changing conditions after the estimate was established.   *The cost estimate was established.   *The cost estimate deviated from the actual cost due to changing conditions after the estimate was established.   *The cost estimate deviated from the actual cost due to changing conditions after the estimate was established.   *The cost estimate deviated from the actual cost due to changing conditions after the estimate was established and lower than expected engineering costs.   *The cost estimate deviated from the actual cost due to changing conditions after the estimate was established and lower than expected engineering costs.   *The cost estimate deviated from the actual cost due to changing conditions after the estimate was established and lower than expected engineering costs.   *The cost estimate deviated from the actual cost due to changing conditions after the estimate was established and lower than expected engineering costs.   *The cost estimate deviated from the actual cost due to changing conditions after the estimate was established and lower than expected engineering costs.   *The cost estimate deviated from the actual cost due to competition among Collection among Contractors, performing projects in combination and lower than expected design contractors, performing projects in combination and lower than expected design contractors, performing projects in combination and lower than expected design contractors, performing projects in combination and lower than expected design contractors.   *The cost estimate deviated from the actual cost due to competition among contractors, performing projects in combination and lower than expected design contractors.   *The cost estimate deviated from the actual cost due to competition among contractors.   *The cost estimate deviated from the actual cost due to competition among contractors.   *The cost estimate deviated from the actual cost due to competition among contr

County	Route	Job Number	SFY Award Date	Description of Improvement / Location	Estimate		Cost to Complete	Percent Difference
Jefferson	67	6P3015	2/2014	Southbound left turn lane improvements at Rte. CC intersection. CMAQ funds		<i>\$163</i>	\$184	12.88%
				\$123,000.	PE:	\$22	\$12	\$ Difference
					CE Inc:	\$9	\$29	\$21
					CN:	\$132	\$142	
		Completion			RW Inc:	\$0	\$0	
		7/7/2014	Reason(s):	* The cost estimate deviated from the actual cost due to higher than expected inspection costs, changes made to project during construction and additional	RW:	\$0	\$0	CN Award
		7///2014		requirements after estimates were established.	Utilities:	\$0	\$0	Cost + Cont. \$135
					NonContract:	\$0	\$0	
					Other:		\$0	
					Budget Transfer:		\$0	
Jefferson	С	6S3003	3/2014	Bridge improvements over Dry Creek. Project involves bridge R0465.		\$714	<i>\$670</i>	-6.16%
					PE:	\$90	\$3	\$ Difference
					CE Inc:	\$40	<i>\$117</i>	-\$44
					CN:	\$584	<i>\$551</i>	
		Completion	Completion	ion		RW Inc:	\$0	\$0
		4/7/2015	Reason(s):	* The project cost to complete was within +/- 10 percent of the estimate.	RW:	\$0	\$0	CN Award
		4///2013			Utilities:	\$0	\$0	Cost + Cont. \$561
					NonContract:	\$0	\$0	·
					Other:		\$0	
					Budget Transfer:		\$0	
St. Charles	370	6P2126	2/2014	Pavement improvements from I-70 to Elm Point Industrial Drive.		\$1,190	\$998	-16.13%
					PE:	\$190	\$36	\$ Difference -\$192
					CE Inc: CN:	\$64	\$120 \$842	-\$192
				* The cost estimate deviated from the actual cost due to lower than expected	RW Inc:	\$936 \$0	\$842 \$0	
		Completion	Reason(s):	design costs, changes made to project during construction and changing	RW:	\$0	\$0	CN Award
		12/5/2014		conditions after the estimate was established.	Utilities:	\$0	\$0	Cost + Cont. \$891
					NonContract:	\$0	\$0	0
					Other:		\$0	
					Budget Transfer:		\$0	

County	Route	Job Number	SFY Award Date	Description of Improvement / Location	Estimate	e	Cost to Complete	Percent Difference
St. Charles	67	6P2031	2/2014	Bridge painting on the Lewis Bridge over the Missouri River. Project involves		\$3,727	\$2,208	-40.76%
				bridge A3047.	PE:	\$455	\$15	\$ Difference
					CE Inc:	\$210	\$140	-\$1519
					CN:	\$3,062	\$2,053	
		Completion			RW Inc:	\$0	\$0	
		12/18/2014	Reason(s):	* The cost estimate deviated from the actual cost due to recent changes in market prices for project components, competition among contractors and	RW:	\$0	\$0	CN Award
		12/10/2014		lower than expected design cost.	Utilities:	\$0	\$0	Cost + Cont. \$2,003
					NonContract:	\$0	\$0	7-,
					Other:		\$0	
					Budget Transfer		\$0	
St. Charles	70	6I2412C	0/0	Payback from the Cost Share program in SFY 2015 to St. Charles County for the		\$3,334	\$3,334	0.00%
				acceleration of 6I2412B. \$3,334,406 Cost Share.	PE:	\$0	\$0	\$ Difference
					CE Inc:	\$0	\$0	\$0
					CN:	\$0	\$0	
	Completie	Completion			RW Inc:	\$0	\$0	
		7/17/2014	Reason(s):	* The project cost to complete was within +/- 10 percent of the estimate.	RW:	\$0	\$0	CN Award
		//1//2014			Utilities:	\$0	\$0	Cost + Cont. \$0
					NonContract:	\$3,334	\$3,334	
					Other:		\$0	
					Budget Transfer	:	\$0	
St. Charles	79	6P2201	4/2012	Add left-turn lanes at Rte. Y, Hackmann Road, Vomund Road, and Dyer Road.		<i>\$1,735</i>	\$1,842	6.17%
					PE:	<i>\$75</i>	\$112	\$ Difference
					CE Inc:	\$107	\$221	\$107
					CN:	\$1,552	\$1,509	
		Completion	Reason(s):	* The project cost to complete was within +/- 10 percent of the estimate.	RW Inc: RW:	\$0 \$0	\$0 \$0	CN Award
		1/6/2015	iveason(s).	The project cost to complete was within 17- to percent of the estimate.	Utilities:	\$0 \$0	\$0 \$0	Cost + Cont.
					NonContract:	\$0 \$1	\$0 \$0	\$1,501
					Other:	μ,	\$0 \$0	
					Budget Transfer		\$0	

County	Route	Job Number	SFY Award Date	Description of Improvement / Location	Estimat	te	Cost to Complete	Percent Difference				
St. Charles	79	6P2362	4/2012	Pavement improvements from I-70 to 0.75 mile south of the Lincoln County line.		\$1,619	\$1,405	-13.22%				
					PE:	\$60	\$37	\$ Difference				
					CE Inc:	\$100	\$50	-\$214				
					CN:	\$1,459	\$1,318					
		Completion			RW Inc:	\$0	\$0					
		1/6/2015	Reason(s):	* The cost estimate deviated from the actual cost due to changes made to project during construction and lower than expected engineering costs.	RW:	\$0	\$0	CN Award Cost + Cont. \$1,731				
		17072013			Utilities:	\$0	\$0					
					NonContract:	\$0	\$0					
					Other:		\$0					
					Budget Transfer	r:	\$0					
St. Charles	94	6S1953	0/0	Intersection improvement from an existing three-way to a four-way at West Clay.		\$851	\$845	-0.71%				
				MoDOT Cost Share project with the City of St. Charles. MoDOT's share is a maximum of \$290,050. Project will be designed and let by the City -	PE:	<i>\$5</i>	\$0	\$ Difference				
				STP-5414(609) STP funds \$554,565.	CE Inc:	\$0	\$0	-\$6				
		Completion			CN:	\$845	\$845					
					RW Inc:	\$0	\$0					
			10/27/2014			•	•	Reason(s):	):	RW:	\$1	\$0
		10/2//2014	/2014	* The project cost to complete was within +/- 10 percent of the estimate.	Utilities:	\$0	\$0	Cost + Cont. \$845				
					NonContract:	\$0	\$0	,				
					Other:		\$0					
					Budget Transfer	r:	\$0					
St. Charles	94	6U1028P	9/2009	Extend Page Ave. from Rte. 94 (0.3 mile west of Harvester) to 0.6 mile east of		\$20,745	\$23,816	14.80%				
				Central School Rd. at Woodstream. \$245,000 '08 Appropriation. *Economic Recovery Project*	PE:	\$458	\$166	\$ Difference				
				Recovery Project	CE Inc:	\$1,287	\$1,714	\$3071				
					CN: RW Inc:	\$18,757 \$0	\$20,912 \$0					
		Completion	Reason(s):	* The cost estimate deviated from the actual cost due to additional requirements	RW:	\$0 \$0	\$0	CN Award				
		11/5/2014		after estimates were established and higher than expected utility and inspections	Utilities:	<i>\$243</i>	\$1,018	Cost + Cont. \$21 146				
				costs.	NonContract:	\$0	\$7	\$7 \$0				
					Other:		\$0					
					Budget Transfer	r:	\$0					

County	Route	Job Number	SFY Award Date	Description of Improvement / Location	Estimat	e	Cost to Complete	Percent Difference
St. Charles	94	6U1028Q	9/2009	Extend Page Ave. from 0.6 mile east of Central School Road at Woodstream to		\$26,713	\$22,769	-14.76%
				0.3 mile west of Central School Road. *Economic Recovery Project*	PE:	\$1,100	\$32	\$ Difference
					CE Inc:	\$1,613	<i>\$547</i>	-\$3944
					CN:	\$23,500	\$21,901	
		Commission			RW Inc:	\$0	\$0	
		Completion	Reason(s):	* The cost estimate deviated from the actual cost due to lower than expected	RW:	\$0	\$0	CN Award
		11/5/2014		engineering costs and changes made to project during construction.	Utilities:	\$500	\$278	Cost + Cont. \$23,675
					NonContract:	\$0	\$11	423,073
					Other:		\$0	
					Budget Transfer	<del>:</del>	\$0	
St. Louis	109	6S2198	7/2012	Pavement improvements from south of Rte. 100 to the Meramec River.		\$5,691	<i>\$4,295</i>	-24.53%
					PE:	\$675	\$293	\$ Difference
					CE Inc:	\$322	<i>\$379</i>	-\$1396
					CN:	\$4,694	\$3,624	
		Completion	Completion		RW Inc:	\$0	\$0	
		7/7/2014	Reason(s):	* The cost estimate deviated from the actual cost due to competition among contractors and lower than expected design cost.	RW:	\$0	\$0	CN Award
		////2014		contractors and tower than expected design cost.	Utilities:	\$0	\$0	Cost + Cont. \$3,700
					NonContract:	\$0	\$0	43,700
					Other:		\$0	
					Budget Transfer	;	\$0	
St. Louis	109	6S2198B	4/2013	Slide repair .1 mile north of Hidden Forrest Drive.		\$1,176	\$698	-40.65%
					PE:	\$90	\$0	\$ Difference
					CE Inc:	\$67	\$147	-\$478
					CN:	\$969	<i>\$551</i>	
		Completion	D (-)	* The cost estimate deviated from the actual cost due to competition among	RW Inc:	\$0	\$0	CN Award
		7/21/2014	Reason(s):	contractors and lower than expected design and right of way costs.	RW:	<i>\$50</i>	\$0	Cost + Cont.
					Utilities: NonContract:	\$0 \$0		\$0 \$0 \$0
					Other:	<i>\$0</i>	\$0 \$0	
					Budget Transfer		\$0 \$0	

County	Route	Job Number	SFY Award Date	Description of Improvement / Location	Estima	ite	Cost to Complete	Percent Difference
St. Louis	141	6Q3002	9/2013	ITS expansion from Rte. 340 to Rte. 370. CMAQ funds \$2,246,000.		\$2,808	\$2,227	-20.69%
					PE:	\$240	\$317	\$ Difference
					CE Inc:	\$168	\$261	-\$581
					CN:	\$1,183	\$1,237	
		Completion			RW Inc:	\$0	\$0	
		4/7/2015	Reason(s):	* The cost estimate deviated from the actual cost due to lower than expected non-contractual costs.	RW:	\$0	\$0	CN Award
		4///2013			Utilities:	\$0	\$0	Cost + Cont. \$1,218
					NonContract:	\$1,217	\$0	
					Other:		\$0	
					Budget Transfe	er:	\$412	
St. Louis	141	6U0807	2/2010	Relocate/construct Rte. 141 from Rte. 40 to Rte. 340, (Olive Blvd). In		\$100,804	\$92,445	-8.29%
				cooperation with St. Louis County, construct Rte. 141 from Rte. 340 (Olive Blvd) to Rte. 364 (Page Ave.) \$3M County, \$2.88M SAFETEA-LU and \$245K '08	PE:	\$8,032	\$8,580	\$ Difference
				earmarks. *Economic Recovery Project*	CE Inc:	\$3,417	\$3,479	-\$8359
					CN:	\$49,791	\$48,007	
		Completion			RW Inc:	\$120	\$674	
		11/5/2014	Reason(s):	* The cost estimate deviated from the actual cost due to lower than expected	RW:	\$35,444	\$28,011	CN Award
		11/3/2014		right of way costs and changing conditions after the estimate was established.	Utilities:	\$4,000	\$3,602	Cost + Cont. \$45,826
				* The project cost to complete was within +/- 10 percent of the estimate.	NonContract:	\$0	\$92	, 2,2
					Other:		\$0	
					Budget Transfe	er:	\$0	
St. Louis	141	6U0807D	2/2010	Relocate the Metropolitan St. Louis Sewer District (MSD) sewer facilities from		\$9,836	\$10,352	5.25%
				north of St. Luke's Hospital Drive to north of Rte. AB. Funded by MSD.	PE:	\$400	\$301	\$ Difference
					CE Inc:	\$401	\$127	\$516
					CN: RW Inc:	\$8,934 \$0	\$9,923 \$0	
		Completion	Reason(s):	* The project cost to complete was within ±/ 10 persont of the estimate	RW:	\$101	\$0	CN Award
		11/5/2014		* The project cost to complete was within +/- 10 percent of the estimate.	Utilities:	\$0	\$0	Cost + Cont. \$10.085
					NonContract:	\$0	\$0	\$0 \$0
					Other:		\$0	
					Budget Transfe	er:	\$0	

County	Route	Job Number	SFY Award Date	Description of Improvement / Location	Estimate		Cost to Complete	Percent Difference		
St. Louis	170	612424	0/0	Payment to the City of Clayton for signal improvements at Ladue Road. MoDOT		\$305	\$267	-12.46%		
				maximum contribution \$5,837. CMAQ funds \$279,412.	PE:	\$0	\$0	\$ Difference		
					CE Inc:	\$20	\$0	-\$38		
					CN:	\$285	\$267			
		Completion			RW Inc:	\$0	\$0			
		7/8/2014	Reason(s):	* The cost estimate deviated from the actual cost due to changing conditions	RW:	\$0	\$0	CN Award		
		7/0/2014		after the estimate was established and lower than expected inspection costs.	Utilities:	\$0	\$0	Cost + Cont. \$0		
					NonContract:	\$0	\$0			
					Other:		\$0			
					Budget Transfer:		\$0			
St. Louis	255	613037	9/2013	Bridge improvements on Jefferson Barracks Bridge. Project involves bridge		\$352	<i>\$467</i>	32.67%		
				A4936. \$150,000 IDOT funds.	PE:	\$31	\$0	\$ Difference		
					CE Inc:	\$21	<i>\$76</i>	\$115		
		<b>Completion</b> 9/5/2014			CN:	\$300	\$391			
			Reason(s):	<b>Reason(s):</b> * The cost estimate deviated from the actual cost due to additional requirements	RW Inc:	\$0	\$0	CN Award Cost + Cont. \$391		
					RW:	\$0	\$0			
		3/3/2014		after estimates were established and higher than expected inspection costs.	Utilities:	\$0	\$0			
					NonContract:	\$0	\$0	,		
					Other:		\$0			
					Budget Transfer:		\$0			
St. Louis	270	612130	3/2011	Pavement improvements on I-270 from east of I-170 to west of I-170 and west of		\$1,508	\$1,470	-2.52%		
				Lilac to east of Bellefontaine Road and Rte. 67 from Cinder Road to south of the Missouri River Bridge.	PE:	\$125	\$61	\$ Difference		
				ivilissouri river bridge.	CE Inc:	\$89	\$123			
					CN: RW Inc:	\$1,294 \$0	<i>\$1,287</i> <i>\$0</i>			
		Completion	Reason(s):		RW:	\$0 \$0	\$0 \$0	CN Award		
		7/21/2014	,,,,	* The project cost to complete was within +/- 10 percent of the estimate.	Utilities:	\$0	\$0	Cost + Cont.		
					NonContract:	\$0	\$0	\$1,290		
					Other:		\$0			
							Budget Transfer:		\$0	

County	Route	Job Number	SFY Award Date	Description of Improvement / Location	Estimate	e	Cost to Complete	Percent Difference
St. Louis	366	6S2427	12/2013	Pavement improvements from Geyer Road to Grant Road.		\$1,754	<i>\$1,755</i>	0.06%
					PE:	\$130	\$158	\$ Difference
					CE Inc:	\$101	\$123	<b>\$1</b>
					CN:	\$1,473	\$1,475	
		Completion			RW Inc:	\$0	\$0	
		3/5/2015	Reason(s):	* The project cost to complete was within +/- 10 percent of the estimate.	RW:	\$0	\$0	CN Award Cost + Cont. \$1,670
		3/3/2013			Utilities:	\$50	\$0	
					NonContract:	\$0	\$0	7.,070
					Other:		\$0	
					Budget Transfer.	•	\$0	
St. Louis	370	6P2367E	2/2014	Re-stripe Rte. 370 back to original configuration prior to the Blanchette Bridge		\$223	\$230	3.14%
				closure including bike lanes from Earth City Expressway to Rte. 94.	PE:	\$25	\$9	\$ Difference
					CE Inc:	<i>\$7</i>	\$72	\$7
					CN:	\$191	\$149	
					RW Inc:	\$0	\$0	
		Completion	Reason(s):	* The project cost to complete was within +/- 10 percent of the estimate.	RW:	\$0	\$0	CN Award
		10/6/2014		The project cost to complete was within +/- To percent of the estimate.	Utilities:	\$0	\$0	Cost + Cont. \$177
					NonContract:	\$0	\$0	<b>⊅</b> 1//
					Other:	7.	\$0	
					Budget Transfer.	•	\$0	
St. Louis	44	612278	3/2013	Pavement improvements from the Franklin County line to east of Six Flags Road.		<i>\$1,799</i>	\$1,406	-21.85%
					PE:	\$193	\$113	\$ Difference
					CE Inc:	\$103	\$128	-\$393
					CN:	\$1,503	\$1,165	
		Completion		* The cost estimate deviated from the actual cost due to competition among	RW Inc:	\$0	\$0	CN Award
		4/7/2015	Reason(s):	contractors and lower than expected design cost.	RW:	\$0	\$0	Cost + Cont.
					Utilities:	\$0	\$0	\$1,148
					NonContract:	\$0	\$0	\$0 \$0
					Other:			
					Budget Transfer.	•	\$0	

Route	Job Number	SFY Award Date	Description of Improvement / Location	Estimate		Cost to Complete	Percent Difference
44	612417	2/2014	Pavement improvements from west of I-270 to west of Bowles Avenue.		\$1,527	\$825	-45.97%
				PE:	\$115	\$82	\$ Difference
				CE Inc:	\$84	\$110	-\$702
				CN:	\$1,228	\$632	
	Completion		* The cost estimate deviated from the actual cost due to a value engineering	RW Inc:	\$0	\$0	
	•	Reason(s):	study (cost savings), changing conditions after the estimate was established and	RW:	\$0	\$0	CN Award Cost + Cont. \$622
	10/6/2014		lower than expected non-contractual costs.	Utilities:	\$0	\$0	
				NonContract:	\$100	\$0	7022
				Other:		\$0	
				Budget Transfer:		\$0	
44	613015	10/2014	Repair slide near Rock Hill Road.	-		\$494	-40.12%
				PE:	\$65	<i>\$75</i>	\$ Difference
				CE Inc:			-\$331
				CN:			
	Completion	Reason(s):	* The cost estimate deviated from the actual cost due to changing conditions	RW Inc:	\$1		CN Award
				RW:	\$5	\$0	
	4///2015		than expected inspection costs.	Utilities:	\$100	\$0	Cost + Cont. \$407
				NonContract:	\$0		\$407
				Other:	, -		
				Budget Transfer:		\$0	
61	6S3015	4/2014	Add dual left turn lanes at the Rte. 100 intersection. CMAQ funds \$278,000.		\$383	\$391	2.09%
				PE:	\$31	<i>\$52</i>	\$ Difference
				CE Inc:	\$23		\$8
				-			
	Completion	D (-)	*The ansiest and the annual state and the st				CN Award
	10/6/2014	keason(s):	The project cost to complete was within +/- To percent of the estimate.				Cost + Cont.
							\$289
					ÞU		
				Budget Transfer:		\$0 \$0	
	44	44 612417  Completion 10/6/2014  44 613015  Completion 4/7/2015  Completion	Completion   Reason(s):	Completion 10/6/2014  Reason(s):  10/2014  Reason(s):  * The cost estimate deviated from the actual cost due to a value engineering study (cost savings), changing conditions after the estimate was established and lower than expected non-contractual costs.  Repair slide near Rock Hill Road.  * The cost estimate deviated from the actual cost due to changing conditions after the estimate was established and lower than expected inspection costs.  * The cost estimate deviated from the actual cost due to changing conditions after the estimate was established, lower than expected utility costs and lower than expected inspection costs.  Add dual left turn lanes at the Rte. 100 intersection. CMAQ funds \$278,000.  Completion  Reason(s):  * The project cost to complete was within +/- 10 percent of the estimate.	Completion 10/6/2014   Pavement improvements from west of I-270 to west of Bowles Avenue.   PE: CE Inc: CN: RW Inc: RW.	Completion 10/6/2014   Reason(s):   The cost estimate deviated from the actual cost due to a value engineering study (cost savings), changing conditions after the estimate was established and lower than expected non-contractual costs.   Size   RW Inc.   Size   Add	

County	Route	Job Number	SFY Award Date	Description of Improvement / Location	Estimate		Cost to Complete	Percent Difference
St. Louis	64	613023	7/2013	Install travel time detection devices at I-170 and I-270 interchanges. CMAQ funds		<b>\$</b> 311	<b>\$159</b>	-48.87%
				\$250,000.	PE:	\$24	\$26	\$ Difference
					CE Inc:	\$18	\$15	-\$152
					CN:	\$168	\$118	
		C			RW Inc:	\$0	\$0	
		Completion	Reason(s):	* The cost estimate deviated from the actual cost due to lower than expected non-contractual costs and changing conditions after the estimate was	RW:	\$0	\$0	CN Award
		6/4/2015		established.	Utilities:	\$0	\$0	Cost + Cont. \$113
					NonContract:	\$101	\$1	<i>\$113</i>
					Other:		\$0	
					Budget Transfer:		\$0	
St. Louis	64	6Q2342C	0/0	ITS operations, MoDOT staff, equipment maintenance and Transportation	-	\$830	\$830	0.00%
				Management Center (TMC) operations at the TMC building.	PE:	\$0	\$0	\$ Difference
					CE Inc:	\$0	\$0	\$ Difference \$0
					CN:	\$0	\$0	
		Completion 12/31/2014	Reason(s):		RW Inc:	\$0	\$0	
				RW:	\$0	\$0	CN Award	
				* The project cost to complete was within +/- To percent of the estimate.	Utilities:	\$0	\$0	Cost + Cont. \$0
				NonContract:	\$830	<i>\$734</i>	·	
					Other:	7.5.5	\$0	
					Budget Transfer:		\$96	
St. Louis	64	6Q2342D	0/0	ITS operations, contract staffing and professional services at the Transportation		\$2,000	\$2,135	6.75%
				Management Center (TMC) building.	PE:	\$0	\$0	\$ Difference
					CE Inc:	\$0	\$0	\$135
					CN:	\$0	\$0	
		Completion	_		RW Inc:	\$0	\$0	
		12/31/2014	Reason(s):	* The project cost to complete was within +/- 10 percent of the estimate.	RW:	\$0	\$0	CN Award
					Utilities:	\$0	\$0	Cost + Cont. \$0
					NonContract:	\$2,000	\$2,135	
					Other:		\$0 \$0	
					Budget Transfer:		\$0	

County	Route	Job Number	SFY Award Date	Description of Improvement / Location	Estimate		Cost to Complete	Percent Difference
St. Louis	64	6S3090B	5/2014	Urgent repair to retaining wall on I-64 north outer road west of I-270.		<i>\$565</i>	\$741	31.15%
					PE:	\$10	\$0	\$ Difference
					CE Inc:	\$35	\$70	\$176
					CN:	\$510	\$663	
		Completion		* The cost estimate deviated from the actual cost due to conditions deteriorating	RW Inc:	\$0	\$8	
		11/5/2014	Reason(s):	faster than expected, additional requirements after estimates were established	RW:	\$10	\$0	CN Award
		11/5/2014		and higher than expected inspection costs.	Utilities:	\$0	\$0	Cost + Cont. \$695
					NonContract:	\$0	\$0	7000
					Other:		\$0	
					Budget Transfer:		\$0	
St. Louis	В	6S2229	4/2013	Pavement improvements from Rte. 180 to Rte. 67 and on Rte. 180 from west of		<i>\$1,715</i>	\$1,316	-23.27%
				I-270 to McKelvey Road.	PE:	<i>\$175</i>	\$113	\$ Difference
					CE Inc:	\$99	\$91	-\$399
					CN:	\$1,440	\$1,112	
		Completion Reason	Completion 8/21/2014 Reason(s):	<b>Reason(s):</b> * The cost estimate deviated from the actual cost due to competition among	RW Inc:	\$0	\$0	
					RW:	\$0	\$0	CN Award
		8/21/2014		contractors and lower than expected design cost.	Utilities:	\$0	\$0	Cost + Cont. \$1,116
					NonContract:	\$1	\$0	\$1,110
					Other:		\$0	
					Budget Transfer:		\$0	
St. Louis	D	6S3055	12/2013	Install hybrid signalized pedestrian crossing between Sims Avenue and Dielman		\$114	\$289	153.51%
				Road.	PE:	\$2	\$36	\$ Difference
					CE Inc:	<i>\$7</i>	\$84	\$175
					CN:	\$103	\$163	
		Completion	D (-)	* The cost estimate deviated from the actual cost due to higher than expected	RW Inc:	\$0	\$0	CN Award
		10/6/2014	Reason(s):	engineering costs, redesigns and additional requirements after the estimates	RW:	\$0 #0	\$0	Cost + Cont.
				were established.	Utilities:	<i>\$0</i>	\$0	\$162
					NonContract:	\$2	\$7	7
				Other: Budget Transfer:		\$0 \$0		
					Duuget Halister.		, p <i>U</i>	

County	Route	Job Number	SFY Award Date	Description of Improvement / Location	Estimate	2	Cost to Complete	Percent Difference		
St. Louis	South	600011	0/0	Bicycle and pedestrian facilities at the South County Riverfront in Lemay. Non-		\$2,880	\$2,880	0.00%		
	County Riverfron			state SAFETEA-LU earmark - \$2.88 million for engineering and construction in 2008. St. Louis County is the project sponsor.	PE:	\$0	\$0	\$ Difference		
	t			2000. St. Louis county is the project sponsor.	CE Inc:	\$0	\$0	\$0		
					CN:	\$2,880	\$2,880			
		Commission			RW Inc:	\$0	\$0			
		Completion	Reason(s):		RW:	\$0	\$0	CN Award		
		1/12/2015		* The project cost to complete was within +/- 10 percent of the estimate.	Utilities:	\$0	\$0	Cost + Cont. \$0		
					NonContract:	\$0	\$0			
					Other:		\$0			
					Budget Transfer:		\$0			
St. Louis	Various	6S3017	8/2013	Add vehicle detection to various traffic signal locations on various routes in			·	46.000		
St. Louis	various	633017	0/2013	north St. Louis County. CMAQ funds \$946,000.		\$1,182	\$638	-46.02%		
					PE:	\$92	\$29	\$ Difference -\$544		
					CE Inc:	\$70	\$64	-\$344		
					CN:	\$1,020	\$546			
		Completion			RW Inc:	\$0	\$0			
		10/6/2014	Reason(s):	* The cost estimate deviated from the actual cost due to changing conditions after the estimate was established and lower than expected design cost.	RW:	\$0	\$0	CN Award Cost + Cont.		
				arter the estimate was established and lower than expected design cost.	Utilities:	\$0	\$0	\$566		
					NonContract:	\$0	\$0			
					Other:		\$0			
					Budget Transfer:		\$0			
St. Louis City	100	6P2236	2/2013	Pavement and pedestrian improvements from the St. Louis City limits to Spring		\$2,248	\$1,492	-33.63%		
				Avenue.	PE:	<i>\$75</i>	\$113	\$ Difference		
					CE Inc:	\$140	\$202	-\$756		
					CN:	\$2,033	\$1,177			
		Completion	Posson(s):	* The cost estimate deviated from the actual cost due to changing conditions	RW Inc:	\$0	\$0	CN Award		
		4/21/2015	Reason(s):	* The cost estimate deviated from the actual cost due to changing conditions after the estimate was established.	RW: Utilities:	\$0 \$0	\$0 \$0	Cost + Cont.		
					NonContract:	\$0 \$0	\$0	\$1,143		
					Other:	Þυ	\$0			
							Budget Transfer:		\$0	

			am.	1(31410.21.733.2(3,0)				ollars in Thousands
County	Route	Job Number	SFY Award Date	Description of Improvement / Location	Estimate	:	Cost to Complete	Percent Difference
St. Louis City	366	6S2234	2/2013	Pavement and ADA facilities improvements from the St. Louis City limits to		\$3,207	\$2,234	-30.34%
				Broadway Street.	PE:	\$80	\$143	\$ Difference
					CE Inc:	\$201	\$47	-\$973
					CN:	\$2,926	\$2,044	
		Completion			RW Inc:	\$0	\$0	
		4/21/2015	Reason(s):	* The cost estimate deviated from the actual cost due to changing conditions	RW:	\$0	\$0	CN Award
		4/21/2015		after the estimate was established and lower than expected inspection costs.	Utilities:	\$0	\$0	Cost + Cont. \$2,104
					NonContract:	\$0	\$0	7=,
					Other:		\$0	
					Budget Transfer:		\$0	
St. Louis City	44	6I2069B	0/0	Add left-turn lane, improve intersection and replace ramps at Kingshighway and		\$860	\$0	-100.00%
				Shaw Avenue. Non-state SAFETEA-LU earmark - \$860,000 for engineering and	PE:	\$0	\$0	
			construction. MoDOT funding the federal portion of the earmark per agreement with East-West Gateway.	CE Inc:	\$0 \$0	\$0	\$ Difference -\$860	
				with East-West Gateway.	CN:	•	\$0 \$0	
							\$0	
		Completion	Reason(s):	Reason(s):	RW Inc:	\$0	\$0	CN Award Cost + Cont. \$0
		9/11/2014			RW:	\$0	\$0	
				to project 612069, Federal Id DP-5425(609).	Utilities:	\$0	\$0	
					NonContract:	\$860	\$0	
					Other:		\$0	
					Budget Transfer:		\$0	
St. Louis City	55	612125	3/2014	Pavement improvements from 3rd Street Viaduct to 4500 South Broadway.		<i>\$2,522</i>	<i>\$2,111</i>	-16.30%
					PE:	\$270	\$130	\$ Difference -\$411
					CE Inc: CN:	\$145 \$2,106	\$46 \$1,935	
		Camalatian			RW Inc:	\$0	\$0	
		Completion	Reason(s):	* The cost estimate deviated from the actual cost due to lower than expected engineering costs and competition among contractors.	RW:	\$0	\$0	CN Award
		12/18/2014		engineering costs and competition among contractors.	Utilities:	\$0	\$0	Cost + Cont. \$1,932
					NonContract:	\$1	\$0	<b>₽1,932</b>
					Other:		\$0	
					Budget Transfer:		\$0	

County	Route	Job Number	SFY Award Date	Description of Improvement / Location	Estimat	e	Cost to Complete	Percent Difference
St. Louis City	55	613036	7/2013	Bridge improvements on the Poplar Street Bridge. Project involves bridge A1500.		<i>\$775</i>	\$1,081	39.48%
				\$350,000 IDOT funds.	PE:	\$26	\$0	\$ Difference
					CE Inc:	\$49	\$24	\$306
					CN:	\$700	\$1,057	
		Completion			RW Inc:	\$0	\$0	
		8/7/2014	Reason(s):	* The cost estimate deviated from the actual cost due to changes made to	RW:	\$0	\$0	CN Award
		0///2014		project during construction.	Utilities:	\$0	\$0	Cost + Cont. \$700
					NonContract:	\$0	\$775 \$1,081	4
					Other:		\$0	
					Budget Transfer	:	\$0	
St. Louis City	64	610985	12/2012	Replace lighting on double deck structure and Poplar Street Bridge from east of		\$12,224	\$14,637	19.74%
				Kingshighway to Poplar Street Bridge. Project involves bridges A15017, A15172 and A15231.	PE:	\$6,143	\$8,279	\$ Difference
				and A13231.	CE Inc:	\$168	\$258	\$2413
				CN:	\$2,442	\$2,146		
				RW Inc:	\$0	\$110		
		11/18/2014	Completion Reason(s):	* The cost estimate deviated from the actual cost due to higher than expected	RW:	\$3,458	\$3,526	CN Award Cost + Cont. \$2,243
		11/18/2014		design and utility costs.	Utilities:	\$12	\$262	
					NonContract:	\$1	\$55	42,2 13
					Other:		\$0	
					Budget Transfer	<del>:</del>	\$0	
St. Louis City	64	611609	0/0	Right of way acquisition for the 610985 projects from east of 21st Street to the		\$8,301	<b>\$</b> 510	-93.86%
				Poplar Street Bridge. Project involves bridges A15017, A15172 and A15231. Right of way clearance was previously issued on 610985.	PE:	\$0		\$ Difference
				of way clearance was previously issued on 60965.	CE Inc:			-\$7791
					CN:			
		Completion	Reason(s):		RW Inc: RW:	\$7,546	\$98 \$412	CAL Assert
		2/17/2015		* The cost estimate deviated from the actual cost due to lower than expected	Utilities:	\$7,540	\$0	CN Award Cost + Cont. \$0
			right of way costs.	NonContract:	\$0	\$0		
				Other:		\$0		
					Budget Transfer	<del>:</del>	\$0	

County	Route	Job Number	SFY Award Date	Description of Improvement / Location	Estimate	Cost to Complete	Percent Difference
St. Louis City	64	611897	12/2012	Bridge improvements at Jefferson Avenue. Project involves bridge A0839R.	\$6,846	\$6,299	-7.99%
					PE: \$490	\$505	\$ Difference
					CE Inc: \$392	\$205	-\$547
					CN: \$5,714	\$5,575	
		Completion			RW Inc: \$0	\$0	
		8/21/2014	Reason(s):	* The project cost to complete was within +/- 10 percent of the estimate.	RW: \$0	\$0	CN Award Cost + Cont.
		0,21,2011			Utilities: \$250	\$14	\$5,624
					NonContract: \$0	\$0	
					Other:	\$0	
					Budget Transfer:	\$0	
St. Louis City	64	613016	7/2014	Bridge improvements on the eastbound lanes from east of Sarah Street to east of	\$1,217	\$1,147	-5.75%
				Vandeventer Avenue. Project involves bridge L0667.	PE: \$75	\$24	\$ Difference
					CE Inc: \$73	\$38	-\$70
					CN: \$1,069	\$1,084	
		Completion			RW Inc: \$0	\$0	
		12/5/2014	Reason(s):	* The project cost to complete was within +/- 10 percent of the estimate.	RW: \$0	\$0	CN Award
		12/3/2014			Utilities: \$0	\$0	Cost + Cont. \$1,105
					NonContract: \$0	\$0	
					Other:	\$0	
					Budget Transfer:	\$0	
St. Louis City	70	610984	1/2010	Construct new Mississippi River Bridge over Mississippi River. Project let by	\$234,094	\$276,210	17.99%
				MoDOT with \$213 million in funding from IDOT, a SAFETEA-LU earmark of \$75 million for Missouri and a GARVEE loan.	PE: \$22,073	\$31,068	\$ Difference
				THRUST TO WISSOUT AND A GARAGE TOUR.	CE Inc: \$16,058 CN: \$190,563	\$1,876	\$42116
		Completion			CN: \$190,563 RW Inc: \$0	\$229,878 \$3,800	
		Completion	Reason(s):	* The cost estimate deviated from the actual cost due to recent changes in	RW: \$5,400	\$6,118	CN Award
		11/18/2014		market prices for project components, higher than expected design cost and higher than expected right of way costs.	Utilities: \$0	\$3,432	Cost + Cont. \$233,277
				nigher than expected right of way costs.	NonContract: \$0	\$39	
					Other: Budget Transfer:	\$0 \$0	
					Dauget Hanslet.	30	

County	Route	Job Number	SFY Award Date	Description of Improvement / Location	Estima	te	Cost to Complete	Percent Difference				
St. Louis City	70	610984C	0/0	Construct new Mississippi River Bridge from the Mississippi River to Rte. 3 in		\$66,482	\$101	-99.85%				
				Illinois (Illinois approach). Project let by MoDOT with \$213 million in funding from IDOT, a SAFETEA-LU earmark of \$75 million for Missouri and a GARVEE	PE:	\$2,240	\$3	\$ Difference				
				loan.	CE Inc:	\$4,340	\$0	-\$66381				
					CN:	\$51,902	\$0					
					RW Inc:	\$0	\$0					
		Completion	Reason(s):	* This project was changed from a MoDOT letting to an IDOT letting, resulting in what appears to be a large savings. IDOTs' cost to complete of \$45,637,177.68,	RW:	\$0	\$0	CN Award Cost + Cont. \$0				
		6/18/2015		plus MoDOT's utility costs of \$97,431.00 and internal preliminary engineering	Utilities:	\$8,000	\$97					
				costs of \$3,158.00 results in a final combined total project cost of	NonContract:	\$0	\$0					
				\$45,737,766.68.	Other:	, .	\$0					
					Budget Transfe	r·	\$0					
St. Louis City	70	6U1086	5/2011	Construction of connections from the new Mississippi River Bridge to I-70 west				20 - 504				
St. Louis City	70	001000	5/2011	and to St. Louis City at Cass Avenue. Funded by GARVEE.		\$73,050	\$50,582	-30.76%				
					PE:	\$11,201	\$9,693	\$ Difference -\$22468				
					CE Inc:	\$3,009	\$172	-\$22400				
		Completion 3/5/2015			CN:	\$43,840	\$22,222					
			·	Completion	Completion	Completion	on Peason(s):	* The sect estimate deviated from the actual sect due to a value engineering	RW Inc:	\$0	\$609	
				Reason(s):	* The cost estimate deviated from the actual cost due to a value engineering study (cost savings) and lower than expected design cost.	RW:	\$12,300	\$16,880	CN Award Cost + Cont.			
				study (cost savings) and lower than expected design cost.	Utilities:	\$2,700	\$941	\$22,686				
					NonContract:	\$0	\$56					
					Other:		\$9					
					Budget Transfe	r:	\$0					
St. Louis City	Grand	600012	0/0	Rehabilitate bridge, pedestrian facility and transit improvements over Mill Creek		\$2,520	\$2,694	6.90%				
	Blvd.			from Chouteau Avenue to I-64. Non-state SAFETEA-LU earmark, \$2.52 million in	PE:	\$0	\$0	\$ Difference				
				2008. MoDOT funding federal portion of earmark per agreement with East-West Gateway. Let by St. Louis City.	CE Inc:	\$0	\$0	\$174				
				ducting, ect by 3t. Louis City.	CN:	\$0	\$0					
		Completion			RW Inc:	\$0	\$0					
		3/31/2015	Reason(s):		RW:	\$0	\$0	CN Award				
				* The project cost to complete was within +/- 10 percent of the estimate.	Utilities:	\$0	\$0	Cost + Cont. \$0				
					NonContract:	\$2,520	\$2,694					
					Other:		\$0					
					Budget Transfe	1.	\$0					

County	Route	Job Number	SFY Award Date	Description of Improvement / Location	Estimat	te	Cost to Complete	Percent Difference				
St. Louis City	Grand	6O0012B	0/0	Rehabilitate bridge, pedestrian facility and transit improvements over Mill Creek		\$13,500	<i>\$14,947</i>	10.72%				
	Blvd.			from Chouteau Avenue to I-64. Non-state SAFETEA-LU, \$13.5 million above the line in 2008. MoDOT funding federal portion of earmark per East-West Gateway	PE:	\$0	\$0	\$ Difference				
				agreement (BHM 5429601).	CE Inc:	\$0	\$0	\$1447				
					CN:	\$0	\$0					
					RW Inc:	\$0	\$0					
		Completion	Reason(s):		RW:	\$0	\$0	CN Award				
		3/31/2015		* The cost estimate deviated from the actual cost due to additional requirements	Utilities:	\$0	\$0	Cost + Cont. \$0				
				after estimates were established.	NonContract:	\$13,500	\$14,947					
					Other:	\$15,500	\$0					
					Budget Transfer	r: 	\$0					
Various	270	613022	0/0	Engineering services contract to create diversion routes for incidents along the I-270 corridor at various locations. CMAQ funds \$60,000.		<i>\$75</i>	<i>\$75</i>	0.00%				
				1-270 COTTION At VARIOUS (OCATIONS, CIVIAQ TUNOS \$60,000.	PE:	\$0	\$0	\$ Difference				
					CE Inc:	\$0	\$0	\$0				
					CN:	\$0	\$0					
		Completion		<b>Completion</b> 12/31/2014	Completion	Completion			RW Inc:	\$0	\$0	
					Reason(s):	<b>Reason(s):</b> * The project cost to complete was within +/- 10 percent of the estimate.	RW:	\$0	\$0	CN Award		
		12/31/2014	The project cost to complete was within +7- 10 percent of the estimate.	Utilities:	\$0	\$0	Cost + Cont. \$0					
					NonContract:	\$ <i>75</i>	\$75	,				
					Other:	,	\$0					
					Budget Transfer	r:	\$0					
Various	64	613021	0/0	Engineering services contract for ramp metering feasibility study at various		\$200	\$196	-2.00%				
		0.5021	3, 3	locations in St. Charles County, St. Louis County, and St. Louis City. CMAQ funds	PE:	\$0	\$0	\$ Difference				
				\$160,000.	CE Inc:	\$0	\$0	-\$4				
					CN:	\$0	\$0					
		Completion			RW Inc:	\$0	\$0					
		12/31/2014	Reason(s):	* The project cost to complete was within +/_ 10 percent of the estimate	RW:	\$0	\$0	CN Award				
			* The project cost to complete was within +/- 10 percent of the estimate.	The project cost to complete was within 77- to percent of the estimate.	Utilities:	\$0 #200	\$0	Cost + Cont. \$0				
					NonContract:	\$200	\$196					
						Other: Budget Transfei	r:	\$0 \$0				
					Dauget Hallstel	· .	,,0					

County	Route	Job Number	SFY Award Date	Description of Improvement / Location	Estimate		Cost to Complete	Percent Difference
Various	Various	2I2165L	3/2013	Job Order Contracting for pavement repair (asphalt) at various interstate		\$643	\$1,051	63.45%
				locations in Franklin and Jefferson Counties.	PE:	\$1	\$0	\$ Difference
					CE Inc:	\$42	\$66	\$408
					CN:	\$600	\$985	
		Completion			RW Inc:	\$0	\$0	
		6/19/2015	Reason(s):	* The cost estimate deviated from the actual cost due to this being a Job Order	RW:	\$0	\$0	CN Award
		6/19/2015		Contract that was extended for a maximum two year term.	Utilities:	\$0	\$0	Cost + Cont. \$600
					NonContract:	\$0	\$0	7000
					Other:		\$0	
					Budget Transfer:		\$0	
Various	Various	2I2165M	3/2013	Job Order Contracting for pavement repair (asphalt) at various locations in St.	-	<i>\$857</i>	<i>\$1,715</i>	100.12%
				Charles and St. Louis Counties and St. Louis City.	PE:	\$1	\$0	\$ Difference
					CE Inc:	\$56	\$128	\$858
					CN:	\$800	\$1,587	
		Commission	Completion		RW Inc:	\$0	\$0	
		1	Reason(s):	* The cost estimate deviated from the actual cost due to this being a Job Order	RW:	\$0	\$0	CN Award
		6/19/2015		Contract that was extended for a maximum two year term.	Utilities:	\$0	\$0	Cost + Cont. \$800
					NonContract:	\$0	\$0	<i>\$800</i>
					Other:	7.	\$0	
					Budget Transfer:		\$0	
Various	Various	613002	0/0	On-call work zone enforcement on various routes in the St. Louis District.		\$250	\$330	32.00%
					PE:	\$0	\$0	\$ Difference
					CE Inc:	\$0	\$0	\$80
					CN:	\$0	\$0	
		Completion	Reason(s):	* The cost estimate deviated from the actual cost due to this being an on-call work zone enforcement project. The need for enforcement was higher than	RW Inc:	\$0 #0	\$0	
		1/7/2015	iveasoli(s).	estimated.	RW: Utilities:	\$0 \$0	\$0 \$0	CN Award Cost + Cont. \$0
					NonContract:	\$250	\$330	Cost · Cont. 90
					Other:	7-50	\$0	
					Budget Transfer:		\$0	

County	Route	Job Number	SFY Award Date	Description of Improvement / Location	Estimate		Cost to Complete	Percent Difference							
Various	Various	613009	5/2012	On-call guard cable repair on various routes and locations in the St. Louis		\$316	<b>\$</b> 535	69.30%							
				District.	PE:	\$10	\$0	\$ Difference							
					CE Inc:	\$20	\$9	\$219							
					CN:	\$286	\$526								
		Completion			RW Inc:	\$0	\$0								
		9/19/2014	Reason(s):	* The cost estimate deviated from the actual cost due to this being an on-call	RW:	\$0	\$0	CN Award							
		9/19/2014		repair project. The need for repairs was higher than estimated.	Utilities:	\$0	\$0	Cost + Cont. \$546							
					NonContract:	\$0	\$0	73.0							
					Other:		\$0								
					Budget Transfer:		\$0								
Various	Various	613010	5/2012	On-call fence repair at various routes and locations in the St. Louis District.		\$316	<b>\$</b> 552	74.68%							
					PE:	\$10	\$0	\$ Difference							
					CE Inc:	\$20	\$9	\$236							
					CN:	\$286	<i>\$543</i>								
		Completion 9/19/2014			RW Inc:	\$0	\$0								
			Reason(s):	Reason(s):  * The cost estimate deviated from the actual cost due to this being an on-call repair project. The need for repairs was higher than estimated.	RW:	\$0	\$0	CN Award Cost + Cont. \$303							
					Utilities:	\$0	\$0								
					NonContract:	\$0	\$0	4303							
					Other:		\$0								
					Budget Transfer:		\$0								
Various	Various	613012	4/2013	Job Order Contracting for guardrail repair on various routes and various		\$887	<i>\$798</i>	-10.03%							
				locations throughout St. Louis County and St. Louis City.	PE:	\$5	\$0	\$ Difference							
					CE Inc:	\$57	\$15								
					CN:	\$825	\$783								
		Completion	Paggan(s):	* The cost estimate deviated from the actual cost due to this being a Job Order	RW Inc:	\$0	\$0	CN Award							
		9/19/2014	Reason(s):	Contracting project. The need for repairs was not as high as estimated.	RW: Utilities:	\$0 \$0	\$0 \$0	Cost + Cont.							
		Contracting project. The need for repairs was not as high as estimated.	NonContract:	\$0 \$0	\$0 \$0	\$825									
					Other:	Þυ	\$0 \$0								
												Budget Transfer:		\$0 \$0	

County	Route	Job Number	SFY Award Date	Description of Improvement / Location	Estimate		Cost to Complete	Percent Difference
Various	Various	613044	0/0	On-call work zone enforcement at various routes in the St. Louis District.		<i>\$75</i>	<i>\$128</i>	70.67%
					PE:	\$0	\$0	\$ Difference
					CE Inc:	\$0	\$0	\$53
					CN:	\$0	\$0	
		Completion		* The cost estimate deviated from the actual cost due to this being an on-call	RW Inc:	\$0	\$0	
		3/12/2015	Reason(s):	work zone enforcement project. The need for enforcement was higher than	RW:	\$0	\$0	CN Award
		3/12/2013		estimated.	Utilities:	\$0	\$0	Cost + Cont. \$0
					NonContract:	<i>\$75</i>	\$128	
					Other:		\$0	
					Budget Transfer:		\$0	
Various	Various	6P2353	3/2013	Job Order Contracting for pavement improvements (non-interstate/asphalt) at		<i>\$552</i>	<i>\$1,117</i>	102.36%
				various locations in the St. Louis District. \$300,000 District Operations funds.	PE:	<i>\$7</i>	\$0	\$ Difference
	C				CE Inc:	\$35	<i>\$78</i>	\$565
					CN:	\$510	\$1,040	
		Completion			RW Inc:	\$0	\$0	
		Completion Reason(s):	Reason(s): * The co	* The cost estimate deviated from the actual cost due to this being a Job Order	RW:	\$0	\$0	CN Award Cost + Cont. \$510
		0/13/2013		Contract that was extended for a maximum two year term.	Utilities:	\$0	\$0	
					NonContract:	\$0	\$0	
					Other:		\$0	
					Budget Transfer:		\$0	
Various	Various	6P2355	7/2012	Job Order Contracting for bridge maintenance on various routes in the St. Louis		\$1,120	\$2,437	117.59%
				District. \$297,000 IDOT and \$775,000 District Operations funds.	PE:	\$30	\$49	\$ Difference
					CE Inc:	\$70	\$295	\$1317
					CN:	\$1,020	\$2,092	
		Completion	Reason(s):	* The cost estimate deviated from the actual cost due to this being a Job Order	RW Inc: RW:	\$0 \$0	\$0 \$0	CN Award
		8/7/2014	icason(s).	Contracting repair project. The need for repairs was higher than estimated.	Utilities:	\$0 \$0	\$0 \$0	Cost + Cont.
					NonContract:	\$0 \$0	\$0	\$1,119
					Other:	40	\$0	
					Budget Transfer:		\$0	

County	Route	Job Number	SFY Award Date	Description of Improvement / Location	Estimate	2	Cost to Complete	Percent Difference
Various	Various	6Q2037E	0/0	ITS maintenance and operations at various locations.		\$901	\$519	-42.40%
					PE:	\$1	\$0	\$ Difference
					CE Inc:	\$0	\$0	-\$382
					CN:	\$0	\$0	
		Completion			RW Inc:	\$0	\$0	
		6/18/2015	Reason(s):	* The cost estimate deviated from the actual cost due to changing conditions after the estimate was established.	RW:	\$0	\$0	CN Award
		0/10/2013			Utilities:	\$0	\$0	Cost + Cont. \$0
					NonContract:	\$900	\$383	
					Other:		\$0	
					Budget Transfer:		\$136	
Various	Various	6Q2342B	0/0	Motorist Assist operations and staff.		\$2,085	<i>\$2,972</i>	42.54%
					PE:	\$0	\$0	\$ Difference
					CE Inc:	\$0	\$0	\$887
					CN:	\$0	\$0	
		C			RW Inc:	\$0	\$0	
		Completion	Reason(s):	* The cost estimate deviated from the actual cost due to changing conditions after the estimate was established.	RW:	\$0	\$0	CN Award
		12/31/2014	014	after the estimate was established.	Utilities:	\$0	\$0	Cost + Cont. \$0
					NonContract:	\$2,085	\$887	
					Other:		\$0	
					Budget Transfer:		\$2,085	
Various	Various	6Q2342E	0/0	ITS maintenance and operations at various locations.		\$1,200	\$1,215	1.25%
					PE:	\$0	\$0	\$ Difference
					CE Inc:	\$0	\$0	<b>\$15</b>
					CN:	\$0	\$0	
		Completion			RW Inc:	\$0	\$0	
		12/31/2014	Reason(s):	* The project cost to complete was within +/- 10 percent of the estimate.	RW:	\$0	\$0	CN Award
					Utilities:	\$0	\$0	Cost + Cont. \$0
					NonContract:	\$1,200	\$212	
					Other: Budget Transfer:		\$0 \$1,003	
					Duuget Halistel.		\$1,003	

County	Route	Job Number	SFY Award Date	Description of Improvement / Location	Estimate		Cost to Complete	Percent Difference				
Various	Various	6Q2342F	0/0	ITS system preservation, repairs and upgrades at various locations in the St. Louis		<i>\$765</i>	<i>\$758</i>	-0.92%				
				District.	PE:	\$0	\$0	\$ Difference				
					CE Inc:	\$0	\$0	-\$7				
					CN:	\$0	\$0					
		Completion			RW Inc:	\$0	\$0					
		12/31/2014	Reason(s):	* The project cost to complete was within +/- 10 percent of the estimate.	RW:	\$0	\$0	CN Award				
		12/31/2014		The project cost to complete has mann , to per cont or the commett.	Utilities:	\$0	\$0	Cost + Cont. \$0				
					NonContract:	<i>\$765</i>	\$363					
					Other:		\$0					
					Budget Transfer:		\$395					
Barton	P	753024	2/2014	Bridge improvement over Nicholson Creek. Project involves bridge N0741.	-	\$313	\$387	23.64%				
					PE:	\$15	\$5	\$ Difference				
					CE Inc:	\$27	\$91	\$74				
				CN:	\$271	\$291						
					RW Inc: \$0	\$0						
		<b>Completion</b> 12/18/2014	Reason(s):	* The cost estimate deviated from the actual cost due to higher than expected inspection costs and changes made to project during construction.	RW:	\$0	\$0	CN Award				
			12/18/2014	12/18/2014	12/18/2014	12/18/2014	12/18/2014	12/18/2014	Inspection costs and changes made to project during construction.	Utilities:	\$0	\$0
					NonContract:	\$0	\$0	\$205				
					Other:	70	\$0					
					Budget Transfer:		\$0					
Bates	49	2I2166W	3/2014	Job Order Contracting for pavement repair from the Cass County line to Rte. 54	zaageta.is.e	\$108	\$0	-100.00%				
Dutes		21210011	3/2011	in Vernon County.	PE:	\$100	\$0	\$ Difference				
					CE Inc:	\$7	\$0	-\$108				
					CN:	\$100	\$0					
		Completion			RW Inc:	\$0	\$0	CN Award				
		10/21/2014	Reason(s):	* The cost estimate deviated from the actual cost due to this being a Job Order	RW:	\$0	\$0	Cost + Cont.				
		10/21/2014 Contracting project. The need for repairs was not as high as estimated.	Utilities:	\$0 #0	\$0	9 \$100						
				NonContract: Other:	\$0	\$0 \$0						
					Budget Transfer:		\$0					

County	Route	Job Number	SFY Award Date	Description of Improvement / Location	Estima	te	Cost to Complete	Percent Difference		
Benton	65	5P0892	6/2010	Grading, drainage, paving and right of way acquisition from south of Rte. 52		\$8,570	\$6,875	-19.78%		
				(Cole Camp Junction) to 0.3 mile north of Lincoln.	PE:	\$1,139	\$1,747	\$ Difference		
					CE Inc:	\$356	\$108	-\$1695		
					CN:	\$5,193	\$4,081			
		Completion		***	RW Inc:	\$176	\$139			
		1/6/2015	Reason(s):	* The cost estimate deviated from the actual cost due to changes made to project during construction, lower than expected utility and right of way costs,	RW:	\$1,185	\$744	CN Award		
		170/2013		competition among contractors and lower than expected inspection costs.	Utilities:	\$521	\$46	Cost + Cont. \$4,883		
					NonContract:	\$0	\$11			
					Other:		\$0			
					Budget Transfe	r:	\$0			
Benton	65	5P0892B	6/2010	Grading, bridge, drainage, paving and right of way acquisition from 0.6 mile		\$24,173	\$22,403	-7.32%		
				south of Lincoln near Rte. H to Warsaw.	PE:	\$400	\$1,114	\$ Difference		
					CE Inc:	\$1,163	\$1,404	-\$1770		
				CN:	\$16,940	\$15,862				
		<b>Completion</b> 1/6/2015	Reason(			RW Inc:	\$256	\$379		
				·   F	Reason(s):	* The project cost to complete was within +/- 10 percent of the estimate.	RW:	\$3,700	\$2,390	CN Award
							Utilities:	\$1,714	\$1,247	Cost + Cont. \$14,873
				NonContract:	\$0	\$7	<i>\$11,013</i>			
					Other:		\$0			
					Budget Transfe	r:	\$0			
Benton	65	5P0915	3/2013	Pavement improvements on various sections of existing lanes from 3 miles north		\$5,852	\$5,589	-4.49%		
				of Lincoln, south to the Osage River Bridge in Warsaw. Project is adjacent to new	PE:	\$206	\$144	\$ Difference		
				two-lane construction projects 5P0892 & 5P0892B. \$561,000 from Repeat Offender funds.	CE Inc:	\$357	\$418	-\$263		
					CN:	\$5,201	\$5,013			
		Completion	Reason(s):		RW Inc:	\$30 #35	\$9 #5	CN Award		
		4/7/2015	NC03011(3).		RW: Utilities:	\$35 \$23	\$5 \$0	Cost + Cont.		
			* The project cost to complete was within +/- 10 percent of the estimate.	NonContract:	\$23 \$0	\$0 \$0	\$5,190			
				Other:	40	\$0 \$0				
					Budget Transfe	r:	\$0			

County	Route	Job Number	SFY Award Date	Description of Improvement / Location	Estimate	2	Cost to Complete	Percent Difference	
Benton	Т	5S2180	4/2013	Bridge improvements over Truman Reservoir 4.5 miles west of Rte. 65. Project		\$1,043	\$852	-18.31%	
				involves bridge A3692.	PE:	\$87	\$37	\$ Difference	
					CE Inc:	\$61	\$102	-\$191	
					CN:	\$885	\$713		
		Completion		A	RW Inc:	\$0	\$0		
		10/6/2014	Reason(s):	* The cost estimate deviated from the actual cost due to competition among contractors, lower than expected design cost and changes made to project	RW:	\$0	\$0	CN Award	
		10/0/2014		during construction.	Utilities:	\$10	\$0	Cost + Cont. \$736	
					NonContract:	\$0	\$0		
					Other:		\$0		
					Budget Transfer.		\$0		
Christian	14	8P0588G	10/2013	Intersection improvements at Cheyenne Road between Nixa and Ozark. Part of a		\$840	<i>\$781</i>	-7.02%	
				combination letting involving projects 8P0588G and 8P3000.	PE:	\$69	\$110	\$ Difference	
				CE Inc:	\$28	\$119	-\$59		
	Completion	Completion Re			CN:	\$228	\$462		
			Reason(s):		RW Inc:	\$20	\$15		
				Reaso	12/5/2014 Reason(s):	Reason(s):	RW:	\$400	\$53
		12/3/2014	, the project cost to complete has mainly to percent or and coamate.	Utilities:	\$95	\$21	Cost + Cont. \$462		
					NonContract:	\$0	\$1	7402	
					Other:		\$0		
					Budget Transfer.		\$0		
Christian	14	8P3000	10/2013	Pavement improvements on various sections from Rte. M (Nicholas Road) in Nixa		\$1,698	\$1,543	-9.13%	
				to Rte. W in Ozark. \$184,000 Repeat Offender funds. Part of a combination letting involving projects 8P0588G and 8P3000.	PE:	\$31	\$0	\$ Difference	
				tetting involving projects orosood and orsood.	CE Inc:	\$93	\$94	-\$155	
					CN:	\$1,574	\$1,449		
		Completion	Reason(s):		RW Inc:	\$0 \$0	\$0	CN Award	
		12/5/2014	iveasoli(s).	* The project cost to complete was within +/- 10 percent of the estimate.	RW: Utilities:	\$0 \$0	\$0 \$0	Cost + Cont.	
					NonContract:	\$0 \$0	\$0	\$1,421	
					Other:	40	\$0		
						Budget Transfer.		\$0	

County	Route	Job Number	SFY Award Date	Description of Improvement / Location	Estimate		Cost to Complete	Percent Difference
Christian	160	7S3007	11/2012	Pavement improvements on various sections from 0.4 mile north of the Finley		\$3,100	\$1,615	-47.90%
				River to the Rtes. 160, 13 and 248 Jct. north of Reeds Spring. Part of a combination letting involving projects 8S3000, 7S3007 and 7P3002.	PE:	\$24	\$0	\$ Difference
				combination tetting involving projects 655000, 755007 and 715002.	CE Inc:	\$198	\$31	-\$1485
					CN:	\$2,878	\$1,583	
					RW Inc:	\$0	\$0	
		Completion	Reason(s):	* The cost estimate deviated from the actual cost due to performing projects in	RW:	\$0	\$0 \$0	CN Award
		7/21/2014		combination and lower than expected inspection costs.	Utilities:	\$0	\$0	Cost + Cont. \$1,624
					NonContract:	\$0	\$0	\$1,024
					Other:		\$0	
					Budget Transfer:		\$0	
Christian	65	8P2268	12/2011	Pavement improvements from Rte. EE to south of Rte. 465. To be let in		\$5,435	<b>\$4,339</b>	-20.17%
				combination with project 8P2363.	PE:	\$49	\$25	\$ Difference
					CE Inc:	\$346	\$179	-\$1096
				CN:	\$5,040	\$4,135		
		Completion			RW Inc:	\$0	\$0	
			Reason(	<b>Reason(s):</b> * The cost estimate deviated from the actual cost due to competition among	* The cost estimate deviated from the actual cost due to competition among	RW:	\$0	\$0
		1/6/2015			Utilities:	\$0	\$0	Cost + Cont. \$3,688
					NonContract:	\$0	\$0	
					Other:	40	\$0	
					Budget Transfer:		\$0	
Christian	65	8P2363	12/2011	Bridge improvements over Woods Fork and Camp Creek near Saddlebrooke.	Juaget Humstern	\$1,506	\$1,454	-3.45%
Cilitatian	03	01 2303	12/2011	Project involves bridges A0896 and A0897. To be let in combination with project	PE:	\$30°	\$1,434 \$31	\$ Difference
				8P2268.	CE Inc:	\$97	\$101	-\$52
					CN:	\$1,379	\$1,322	
		Completion			RW Inc:	\$0	\$0	CN Award
		1/6/2015	Reason(s):	* The president cost to complete uses within 1 / 10 persons of the estimate	RW:	\$0	\$0	Cost + Cont.
		., 0, 20.3	* The project cost to complete was within +/- 10 percent of	The project cost to complete was within +/- 10 percent of the estimate.	Utilities:	\$0	\$0	\$1,264
					NonContract:	\$0	\$0	
					Other:			\$0
					Budget Transfer:		\$0	

County	Route	Job Number	SFY Award Date	Description of Improvement / Location	Estimate		Cost to Complete	Percent Difference
Dallas	F	8S2170	2/2013	Bridge improvements over Greasy Creek south of Buffalo. Project involves bridge		\$789	<i>\$458</i>	-41.95%
				N0335.	PE:	\$184	<i>\$27</i>	\$ Difference
					CE Inc:	\$39	\$38	-\$331
					CN:	\$566	\$393	
		Completion			RW Inc:	\$0	\$0	
		Completion	Reason(s):	* The cost estimate deviated from the actual cost due to lower than expected	RW:	\$0	\$0	CN Award
		7/7/2014		design cost and competition among contractors.	Utilities:	\$0	\$0	Cost + Cont. \$418
					NonContract:	\$0	\$0	7770
					Other:	, -	\$0	
					Budget Transfer:		\$0	
Greene	125	8S1300C	12/2013	Pavement improvements on various sections from Ozarks Transportation		\$360	\$398	10.56%
				Organization boundary to I-44 in Strafford. Part of a combined letting involving projects 8S2465B and 8S1300C. \$126,000 Repeat Offender funds.	PE:	\$4	\$0	\$ Difference
				projects 6524656 and 651500C. \$126,000 Repeat Offender funds.	CE Inc:	\$23	\$44	\$38
					CN:	\$333	\$354	
		Completion	Completion 10/6/2014  Reason(s): * The cost estimate deviated from the actual cost due to additional requirements		RW Inc:	\$0	\$0	
				Reason(s):  * The cost estimate deviated from the actual cost due to additional requirements	RW:	\$0	\$0	CN Award
		10/6/2014		Utilities:	\$0	\$0	Cost + Cont. \$369	
					NonContract:	\$0	\$0	\$369
					Other:		\$0	
					Budget Transfer:		\$0	
Greene	125	8S2465B	12/2013	Pavement improvements on various sections from east of Rte. 65 in Fair Grove to		\$499	\$471	-5.61%
				the Ozarks Transportation Organization boundary. Part of a combined letting	PE:	\$6	\$0	\$ Difference
				involving projects 8S2465B and 8S1300C. \$178,000 Repeat Offender funds.	CE Inc:	\$19	\$34	-\$28
					CN:	\$474	\$437	
		Completion			RW Inc:	\$0	\$0	CN Award
		10/6/2014	Reason(s):	* The project cost to complete was within +/- 10 percent of the estimate.	RW:	\$0	\$0	Cost + Cont.
				The project cost to complete was within 17- to percent of the estimate.	Utilities:	\$0	\$0	\$487
					NonContract:	\$0	\$0	
					Other:		\$0 \$0	
					Budget Transfer:		\$0	

County	Route	Job Number	SFY Award Date	Description of Improvement / Location	Estimate		Cost to Complete	Percent Difference	
Greene	125	853018	4/2013	Pavement and safety improvements on various sections of Rte. 125 from 0.3 mile		\$1,908	\$1,853	-2.88%	
				south of Rte. OO in Strafford to Smyrna Rd. and on Rte. D from Rte. J to Rte. 125. \$5,000 High Risk Rural Roads, \$835,000 Repeat Offender, and \$21,000 Open	PE:	\$52	\$0	\$ Difference	
				Container funds.	CE Inc:	\$119	\$142	-\$55	
					CN:	\$1,737	\$1,710		
		Completion			RW Inc:	\$0	\$0		
		1/6/2015	Reason(s):		RW:	\$0	\$0	CN Award	
		1/6/2015		* The project cost to complete was within +/- 10 percent of the estimate.	Utilities:	\$0	\$0	Cost + Cont. \$1,323	
					NonContract:	\$0	\$0	+ ·/===	
					Other:		\$0		
					Budget Transfer:		\$0		
Greene	160	853000	11/2012	Pavement improvements on various sections from north of Plainview in		\$2,984	\$2,302	-22.86%	
				Springfield to 0.4 mile north of the Finley River. Includes turn lanes at Citydel Road and South Main St. Part of a combination letting involving projects 8S3000,	PE:	\$39	\$8	\$ Difference	
			7S3007, 8P2270 and 7P3002.	CE Inc:	\$203	\$140	-\$682		
					CN:	\$2,742	\$2,154		
		Completion			RW Inc:	\$0	\$0		
		7/21/2014	Reason(s):	* The cost estimate deviated from the actual cost due to performing projects in	RW:	\$0	\$0	CN Award	
		7/21/2014		combination, changes made to project during construction and lower than	Utilities:	\$0	\$0	Cost + Cont. \$2,275	
				expected engineering costs.	NonContract:	\$0	\$0	<b>,-,-</b> : <b>,</b>	
					Other:		\$0		
					Budget Transfer:		\$0		
Greene	44	2121640	5/2012	Job Order Contracting for pavement repair in Greene County.		\$214	\$258	20.56%	
					PE:	\$0	\$0	\$ Difference	
					CE Inc:	\$14	\$7	\$44	
					CN:	\$200	\$251 \$0		
		<b>Completion</b> 8/7/2014	Reason(s):	* The cost estimate deviated from the actual cost due to this being a Job Order	RW Inc:	\$0 \$0	\$0 \$0	CN Award	
				Contract that was extended for a maximum two year term.	Utilities:	\$0 \$0	\$0 \$0	Cost + Cont.	
					NonContract:	\$0	\$0	\$290	
						Other:	-	\$0	
					Budget Transfer:		\$0		

County	Route	Job Number	SFY Award Date	Description of Improvement / Location	Estimate		Cost to Complete	Percent Difference	
Greene	44	8P2280B	3/2013	Pedestrian accommodations on various sections of Glenstone Avenue from		\$847	<i>\$560</i>	-33.88%	
				Evergreen Street to St. Louis Street. Part of a combination letting involving projects 8P2280B, 8P3008B, and 8P2236. \$627,000 Statewide Transportation	PE:	\$59	\$0	\$ Difference	
				Enhancement and \$110,550 Springfield funds.	CE Inc:	\$51	\$13	-\$287	
					CN:	\$737	<i>\$547</i>		
		Completion			RW Inc:	\$0	\$0		
		11/18/2014	Reason(s):	* The cost estimate deviated from the actual cost due to competition among	RW:	\$0	\$0	CN Award	
		11/18/2014		contractors, lower than expected engineering costs and changes made to project	Utilities:	\$0	\$0	Cost + Cont. \$580	
				during construction.	NonContract:	\$0	\$0	<i>\$500</i>	
					Other:		\$0		
					Budget Transfer:		\$0		
Greene	44	8P2455	11/2012	Pavement improvements on various sections of Glenstone Avenue from				2.22%	
Greene	44	01 2433	11/2012	Evergreen Street to Walnut Street in Springfield.		\$1,619	<i>\$1,655</i>		
					PE:	\$161	\$33	\$ Difference \$36	
					CE Inc:	\$94	\$190		
					CN:	\$1,364	\$1,432		
		Completion	Reason(s)	Reason(s):	Reason(s):	RW Inc:	\$0	\$0	G
		12/5/2014	Reason(s):	* The project cost to complete was within +/- 10 percent of the estimate.	RW:	\$0	\$0	CN Award Cost + Cont.	
		12/3/2014	, 5 , _ 5			Utilities:	\$0	\$0	\$1,369
					NonContract:	\$0	\$0		
					Other:		\$0		
					Budget Transfer:		\$0		
Greene	60	8P2421	0/0	Signal improvements from Rte. P to County Road 93 in Republic.		\$277	<i>\$255</i>	-7.94%	
					PE:	\$10	\$1	\$ Difference	
					CE Inc:	\$17	\$0	-\$22	
					CN:	\$250	\$255		
		Completion	Donson(s):	* The project cost to complete was within ±/ 10 percent of the estimate	RW Inc:	\$0	\$0		
		3/16/2015	Reason(s):	* The project cost to complete was within +/- 10 percent of the estimate.	RW: Utilities:	\$0 \$0	\$0 \$0	CN Award Cost + Cont. \$0	
		3/10/2013			NonContract:	\$0 \$0	\$0 \$0	COSL + COIIL. \$0	
					Other:	40	\$0 \$0		
					Budget Transfer:		\$0		
							,		

County	Route	Job Number	SFY Award Date	Description of Improvement / Location	Estimate		Cost to Complete	Percent Difference
Greene	60	8P2423	12/2012	Ramp improvements at various locations on James River Freeway in Springfield.		<i>\$1,137</i>	\$1,621	42.57%
					PE:	\$143	\$105	\$ Difference
					CE Inc:	\$89	\$273	\$484
					CN:	\$905	\$1,229	
		Completion			RW Inc:	\$0	\$0	
		12/5/2014	Reason(s):	* The cost estimate deviated from the actual cost due to additional requirements after estimates were established and higher than expected inspection costs.	RW:	\$0	\$0	CN Award
		12/3/2014		g	Utilities:	\$0	\$0	Cost + Cont. \$1,209
					NonContract:	\$0	\$14	
					Other:		\$0	
					Budget Transfer:		\$0	
Greene	60	8P3008B	3/2013	Pedestrian improvements and ADA accommodations at various locations from		\$228	\$140	-38.60%
				Illinois Street to Route 174 in Republic. Part of a combination letting involving projects 8P2280B, 8P3008B, and 8P2236.	PE:	\$10	\$0	\$ Difference
			projects of 2200b, of 3000b, and of 2230.	CE Inc:	\$14	\$5	-\$88	
		Completion 11/18/2014 Reason(s)			CN:	\$204	\$135	
			Reason(s): * The cost estimate deviated from the actual cost due to competition among	<b>Reason(s):</b> * The cost estimate deviated from the actual cost due to competition among	RW Inc:	\$0	\$0	
					RW:	\$0	\$0	CN Award
				Utilities:	\$0	\$0	Cost + Cont. \$144	
				during construction.	NonContract:	\$0	\$0	<i>\$144</i>
					Other:		\$0	
					Budget Transfer:		\$0	
Greene	60	8P3020	11/2013	Sound abatement at various locations on James River Freeway from Rte. 13		\$485	\$560	15.46%
				(Kansas Expressway) to Rte. 160 (Campbell Avenue).	PE:	\$22	\$0	\$ Difference
					CE Inc:	\$26	\$65	\$75
					CN:	\$437	\$495	
		Completion	Reason(s):	* The cost estimate deviated from the actual cost due to additional requirements	RW Inc: RW:	\$0 \$0	\$0 \$0	CN Award
		8/7/2014	icason(s).	after estimates were established and higher than expected inspection costs.	Utilities:	\$0 \$0	\$0 \$0	Cost + Cont.
					NonContract:	\$0 \$0	\$0	\$505
				Other:	40	\$0		
					Budget Transfer:		\$0	

County	Route	Job Number	SFY Award Date	Description of Improvement / Location	Estimate		Cost to Complete	Percent Difference
Greene	744	8P2236	3/2013	Provide continuous sidewalk on both sides of Kearney Street from Kansas		\$997	\$981	-1.60%
				Expressway (Rte. 13) to Glenstone Avenue (Loop 44) in Springfield. \$534,000 Statewide Enhancement funds. To be let in combination with project 8P2280B	PE:	<i>\$57</i>	\$144	\$ Difference
				and 8P3008B.	CE Inc:	\$93	\$98	-\$16
					CN:	\$797	\$739	
		Completion			RW Inc:	\$0	\$0	
		11/18/2014	Reason(s):		RW:	\$0	\$0	CN Award
		11/10/2014		* The project cost to complete was within +/- 10 percent of the estimate.	Utilities:	\$50	\$0	Cost + Cont. \$763
					NonContract:	\$0	\$0	,
					Other:		\$0	
					Budget Transfer:		\$0	
Greene	744	8P2250	11/2012	Pavement improvements from Rte. 13 (Kansas Expressway) to Bus. 44 (Glenstone		<i>\$1,571</i>	\$1,388	-11.65%
				Avenue) in Springfield. To be let in combination with project 8P2455.	PE:	\$15	\$0	\$ Difference
					CE Inc:	\$100	\$180	-\$183
					CN:	\$1,456	\$1,208	
		Completion			RW Inc:	\$0	\$0	
			2/5/2014	<b>Reason(s):</b> * The cost estimate deviated from the actual cost due to competition among	RW:	\$0	\$0	CN Award Cost + Cont. \$1,271
		12/3/2014		contractors and changes made to project during construction.	Utilities:	\$0	\$0	
					NonContract:	\$0	\$0	
					Other:		\$0	
					Budget Transfer:		\$0	
Greene	М	8S3037	2/2014	Intersection safety improvements at County Road 107 near Republic. \$150,000		\$168	\$229	36.31%
				City Utilities of Springfield.	PE:	\$8	\$0	\$ Difference
					CE Inc:	\$10	\$29	\$61
					CN: RW Inc:	\$150 \$0	\$200 \$0	
		Completion 3/19/2015	Reason(s):	* The cost estimate deviated from the actual cost due to additional requirements	RW:	\$0 \$0	\$0 \$0	CN Award
				after estimates were established, redesigns and higher than expected inspection costs.	Utilities:	\$0	\$0	Cost + Cont. \$206
					NonContract:	\$0	\$0	ψ <b>2</b> 00
					Other:		\$0	
					Budget Transfer:		\$0	

County	Route	Job Number	SFY Award Date	Description of Improvement / Location	Estimate		Cost to Complete	Percent Difference
Greene	Various	8P2280	0/0	Payment for pedestrian accommodations at transit stops on state highways in		\$205	\$200	-2.44%
				Springfield. To be designed and let by City Utilities of Springfield.	PE:	\$5	\$0	\$ Difference
					CE Inc:	\$0	\$0	-\$5
					CN:	\$0	\$0	
		Completion			RW Inc:	\$0	\$0	
		3/16/2015	Reason(s):	* The project cost to complete was within +/- 10 percent of the estimate.	RW:	\$0	\$0	CN Award
		3/10/2013			Utilities:	\$0	\$0	Cost + Cont. \$0
					NonContract:	\$200	\$200	
					Other:		\$0	
					Budget Transfer:		\$0	
Jasper	171	7P2155B	10/2012	Pavement improvements on various sections from the Kansas state line to west		<i>\$1,755</i>	\$1,586	-9.63%
				of Rte. 43 in Airport Drive. Part of a combination letting involving projects 7P2155B, 7P2155C and 7P2155D.	PE:	\$54	\$10	\$ Difference
				7721335, 7721332 wild 7721335.	CE Inc:	\$109	\$76	-\$169
					CN:	\$1,592	\$1,500	
		Completion			RW Inc:	\$0	\$0	
		12/5/2014	Reason(s):		RW:	\$0	9 \$76 -\$169 2 \$1,500 0 \$0 0 \$0 CN Award Cost + Cont. \$0 \$1,473	
		12/5/2014		* The project cost to complete was within +/- 10 percent of the estimate.	Utilities:	\$0		
					NonContract:	\$0	\$0	41,173
					Other:		\$0	
					Budget Transfer:		\$0	
Jasper	171	7P2155C	10/2012	Pavement improvements on various sections of MacArthur Drive from Rte. 43		<i>\$505</i>	<i>\$531</i>	5.15%
				(Main Street) in Airport Drive to 0.1 mile west of Bus. 71 in Webb City. Part of a combination letting involving projects 7P2155B, 7P2155C and 7P2155D.	PE:	\$17	\$8	\$ Difference
				combination tetting involving projects /r21556, /r21556 and /r21550.	CE Inc:	\$31	\$61	\$26
					CN:	\$457	\$462	
		Completion	Reason(s):		RW Inc:	\$0 \$0	\$0 \$0	CN Award
	12/5/	12/5/2014	11343011(3).	* The project cost to complete was within +/- 10 percent of the estimate.	Utilities:	\$0 \$0	\$0	Cost + Cont.
					NonContract:	\$0	\$0	\$436
					Other:	7-	\$0	
					Budget Transfer:		\$0	

County	Route	Job Number	SFY Award Date	Description of Improvement / Location	Estimate		Cost to Complete	Percent Difference				
Jasper	171	7P2155D	10/2012	Pavement improvements on various sections from 0.1 mile west of Bus. 71 in		\$3,366	\$3,347	-0.56%				
				Webb City to Rte. 71 in Carthage. Part of a combination letting involving projects 7P2155B, 7P2155C and 7P2155D.	PE:	\$86	\$17	\$ Difference				
				7721335, 7721336 und 7721336.	CE Inc:	\$200	\$104	-\$19				
					CN:	\$3,080	\$3,226					
		Completion			RW Inc:	\$0	\$0					
		12/5/2014	Reason(s):		RW:	\$0	\$0	CN Award				
		12/3/2014		* The project cost to complete was within +/- 10 percent of the estimate.	Utilities:	\$0	\$0	Cost + Cont. \$3,378				
					NonContract:	\$0	\$0	, , , ,				
					Other:		\$0					
					Budget Transfer:		\$0					
Jasper	249	753018	7/2013	Repair slides from Rte. 171 in Carterville to Zora Street.		\$544	\$1,349	147.98%				
					PE:	\$12	\$0	\$ Difference				
					CE Inc:	\$32	\$150	\$805				
					CN:	\$500	\$1,200					
		Completion Reason(s	* The cost estimate deviated from the actual cost due to changes made to	RW Inc:	\$0	\$0						
			5/20/2015	•	Reason(s):	* The cost estimate deviated from the actual cost due to changes made to project during construction and higher than expected inspection costs.	RW:	\$0	\$0	CN Award		
		3/20/2013		project during construction and nighter than expected inspection costs.	Utilities:	\$0	\$0	Cost + Cont. \$500				
					NonContract:	\$0	\$0					
					Other:		\$0					
					Budget Transfer:		\$0					
Jasper	66	7S0594C	11/2013	Various improvements on disconnected sections from Geneva St. to Rte. 249.		\$1,491	<i>\$1,137</i>	-23.74%				
				\$963,200 SAFETEA-LU Earmark Demo ID MO167 and \$520,000 SAFETEA-LU Earmark Demo ID MO150.	PE:	\$192	\$86	\$ Difference				
				Editiary Delito 15 Mo130.	CE Inc:	\$94	\$173	-\$354				
					CN: RW Inc:	\$1,203	\$875 \$0					
		Completion	Reason(s):		RW:	\$1 \$0	\$0 \$0	CN Award				
		8/21/2014	11343011(3).	* The cost estimate deviated from the actual cost due to competition among	Utilities:	\$0 \$0	\$0 \$0	Cost + Cont.				
			contractors and lower than expected design cost.	NonContract:	\$1	\$3	\$878					
				Other:	7.	\$0						
									Budget Transfer:		\$0	

County	Route	Job Number	SFY Award Date	Description of Improvement / Location	Estimat	e	Cost to Complete	Percent Difference						
Jasper	М	753025	2/2014	Bridge improvements over Little North Fork and Colliers Branch. Project involves		<i>\$779</i>	<i>\$751</i>	-3.59%						
				bridges R0043 and T0777.	PE:	\$36	\$15	\$ Difference						
					CE Inc:	\$68	\$152	-\$28						
					CN:	\$675	\$584							
		Completion			RW Inc:	\$0	\$0							
		11/5/2014	Reason(s):	* The project cost to complete was within +/- 10 percent of the estimate.	RW:	\$0	\$0	CN Award Cost + Cont. \$674						
		11/3/2014		,,,,,,,,,,,,,,,,,,,,,,,,,,,,,,,,,,,,,,,	Utilities:	\$0	\$0							
					NonContract:	\$0	\$0	,						
					Other:		\$0							
					Budget Transfer	:	\$0							
Newton	44	2I2164N	5/2012	Job Order Contracting for pavement repair from the Oklahoma State line to		\$214	\$318	48.60%						
				Greene County.	PE:	\$0	\$0	\$ Difference						
					CE Inc:	\$14	\$35	\$104						
		<b>Completion</b> 7/7/2014			CN:	\$200	\$283							
			Re	pletion		RW Inc:	\$0	\$0						
					•	Reason(s):	* The cost estimate deviated from the actual cost due to this being a Job Order	RW:	\$0	\$0	CN Award			
						7/7/2014		Contract that was extended for a maximum two year term.	Utilities:	\$0	\$0	Cost + Cont. \$292		
					NonContract:	\$0	\$0	, -						
					Other:		\$0							
					Budget Transfer	ï	\$0							
Newton	44	710691	6/2012	Interchange improvements at Bus. 71 (Range Line Road) in Joplin. Project		\$10,625	\$9,075	-14.59%						
				involves bridges L0859 (eastbound and westbound). \$1.55 million from FY 2010 Appropriations Bill Earmark Demo ID MO236.	PE:	\$618	\$469	\$ Difference						
				Appropriations but Earmark Demonstrations in MO236.	CE Inc:	\$706	\$592	-\$1550						
					CN: RW Inc:	\$9,000	\$7,978 \$0							
		Completion	Reason(s):	* The cost estimate deviated from the actual cost due to competition among	RW:	\$0 \$0	\$0	CN Award						
		1/6/2015		contractors, lower than expected utitility costs, changes made to project during	Utilities:	\$300	\$0	Cost + Cont.						
				construction and lower than expected design costs.	NonContract:	\$1	\$35	\$8,239						
												Other:	, ,	\$0
					Budget Transfer	:	\$0							

County	Route	Job Number	SFY Award Date	Description of Improvement / Location	Estima	te	Cost to Complete	Percent Difference			
Stone	13	7P3002	11/2012	Pavement improvements on various sections from Rtes. 160, 13 and 248 Jct. to		\$1,952	\$862	-55.84%			
				north of Branson West. Part of a combination letting involving projects 853000, 753007 and 7P3002.	PE:	\$15	\$0	\$ Difference			
				755007 and 715002.	CE Inc:	\$124	\$55	-\$1090			
					CN:	\$1,813	\$807				
		C			RW Inc:	\$0	\$0				
		Completion	Reason(s):	* The cost estimate deviated from the actual cost due to performing projects in	RW:	\$0	\$0	CN Award			
		7/21/2014		combination.	Utilities:	\$0	\$0	Cost + Cont. \$730			
					NonContract:	\$0	\$0				
					Other:		\$0				
					Budget Transfe	r·	\$0				
Ctono	13	8P2188	4/2011	Capacity and safety improvements from 1 mile south of Rte. 76 near Branson	Zuaget Transie		,	40.400			
Stone	13	872188	4/2011	West to Kimberling Blvd. in Kimberling City. \$543,000 from Repeat Offender		<i>\$18,560</i>	\$22,109	19.12%			
				funds	PE:	\$2,789	\$819	\$ Difference \$3549			
					CE Inc:	\$817	\$973	<b>33343</b>			
		<b>Completion</b> 1/6/2015			CN:	\$11,906	\$11,996				
				.	Completion			RW Inc:	\$220	\$303	
					Reason(s):	* The cost estimate deviated from the actual cost due to higher than expected	RW:	\$2,203	\$7,334	CN Award Cost + Cont.	
			right of way costs.	Utilities:	\$625	\$680	\$11,774				
					NonContract:	\$0	\$3				
					Other:		\$0				
					Budget Transfe	r:	\$0				
Stone	76	7P3004	10/2013	Pavement improvements on various sections from Rte. 13 to Rte. 65 in Branson.		\$2,711	\$2,911	7.38%			
					PE:	\$43	\$96	\$ Difference			
					CE Inc:	\$148	\$82	\$200			
					CN:	\$2,520	\$2,733				
		Completion	Reason(s):	* The project cost to complete was within +/- 10 percent of the estimate.	RW Inc:	\$0	\$0	CN Award			
		4/21/2015	reason(s):	The project cost to complete was within $\tau$ /- 10 percent of the estimate.	RW: Utilities:	\$0 \$0	\$0 \$0	Cost + Cont.			
					NonContract:	\$0 \$0	\$0	\$2,841			
				Other:	40	\$0					
					Budget Transfe	r:	\$0				

County	Route	Job Number	SFY Award Date	Description of Improvement / Location	Estimate		Cost to Complete	Percent Difference
Stone	86	852300	4/2011	Pavement improvements from Rte. 13 to Rte. 65. To be let in combination with		\$1,200	\$850	-29.17%
				projects 8M0091, 8L1111F, 8S2301 and 8S2302.	PE:	\$15	\$3	\$ Difference
					CE Inc:	<i>\$76</i>	\$31	-\$350
					CN:	\$1,109	\$816	
		Completion			RW Inc:	\$0	\$0	
		Completion	Reason(s):	* The cost estimate deviated from the actual cost due to competition among	RW:	\$0	\$0	CN Award
		1/6/2015		contractors and lower than expected inspection costs.	Utilities:	\$0	\$0	Cost + Cont. \$801
					NonContract:	\$0	\$0	7-0.
					Other:		\$0	
					Budget Transfer:		\$0	
Stone	JJ	852302	4/2011	Pavement improvements from Rte. 86 to the end of route. To be let in			,	-28.48%
Storie	,,	032302	1, 2011	combination with projects 8M0091, 8L1111F, 8S2300 and 8S2301.	PE:	\$330	\$236	
						\$4	\$4	\$ Difference -\$94
				CE Inc:	\$21	\$4		
		Completion 1/6/2015			CN:	\$305	\$228	
			Reason(s):	* The cost estimate deviated from the actual cost due to competition among contractors and lower than expected inspection costs.	RW Inc:	\$0	\$0	CN Award
			1/6/2015 <b>Reason(s):</b>		RW:	\$0	\$0	Cost + Cont. \$221
				·	Utilities:	\$0	\$0	
					NonContract:	\$0	\$0	
					Other:		\$0	
					Budget Transfer:		\$0	
Stone	UU	852301	4/2011	Pavement improvements from Rte. 86 to the end of route. To be let in		<i>\$118</i>	\$88	-25.42%
				combination with projects 8M0091, 8L1111F, 8S2300 and 8S2302.	PE:	\$2	\$4	\$ Difference -\$30
					CE Inc:	\$7 \$100	\$2 \$82	-\$30
					RW Inc:	\$109 \$0	\$82 \$0	
		Completion	Reason(s):	* The cost estimate deviated from the actual cost due to competition among	RW:	\$0 \$0	\$0	CN Award
		1/6/2015		contractors and lower than expected inspection costs.	Utilities:	\$0	\$0	Cost + Cont. \$80
					NonContract:	\$0	\$0	700
					Other:		\$0	
					Budget Transfer:		\$0	

County	Route	Job Number	SFY Award Date	Description of Improvement / Location	Estimate		Cost to Complete	Percent Difference				
Taney	160	8L1300L	10/2012	Pavement improvements on various sections from Rte. 65 to Rte. 76 east of		\$1,932	<i>\$1,596</i>	-17.39%				
				Forsyth. \$438,000 Repeat Offender, \$48,000 Open Container and \$12,000 High Risk Rural Roads funds. Part of a combination letting involving projects 8P0813D,	PE:	\$16	\$7	\$ Difference				
				8L1300L, 8L1300O and 8S2442.	CE Inc:	\$123	\$114	-\$336				
					CN:	\$1,793	\$1,475					
		Completion			RW Inc:	\$0	\$0					
		12/5/2014	Reason(s):		RW:	\$0	\$0	CN Award				
		12/5/2014		* The cost estimate deviated from the actual cost due to competition among contractors.	Utilities:	\$0	\$0	Cost + Cont. \$1,416				
				Contractors.	NonContract:	\$0	\$0	<i>ϕ.,</i>				
					Other:		\$0					
					Budget Transfer:		\$0					
Taney	160	8P0813D	10/2012	Intersection improvements at various locations between Rte. F and Rte. 76.		\$949	\$397	-58.17%				
				\$596,832 FY 2009 Appropriations Earmark Demo ID MO227. Part of a combination letting involving projects 8P0813D, 8L1300L, 8L1300O and 8S2442.	PE:	\$84	\$52	\$ Difference				
				combination tetting involving projects of vorse, dersoot, dersoot and oszawe.	CE Inc:	\$56	\$13	-\$552				
					CN:	\$714	\$333					
		<b>Completion</b> 12/5/2014				RW Inc:	\$12	\$0				
				•			Reason(s):	* The cost estimate deviated from the actual cost due to changing conditions	RW:	\$48	\$0	CN Award
						5/2014	after the estimate was established and lower than expected engineering and right of way costs.	Utilities:	\$35	\$0	Cost + Cont. \$365	
				right of way costs.	NonContract:	\$0	\$0	\$303				
					Other:		\$0					
					Budget Transfer:		\$0					
Taney	176	8L1300O	10/2012	Pavement improvements on various sections from Rte. 65 to Rte. 160. \$238,000		\$541	\$421	-22.18%				
				Repeat Offender funds. Part of a combination letting involving projects 8P0813D, 8L1300L, 8L1300O and 8S2442.	PE:	\$6	\$6	\$ Difference				
				oruo13D, ol1300L, ol1300O dilu o32442.	CE Inc:	\$34	\$10	-\$120				
					CN:	\$501	\$405					
		Completion	Reason(s):	* The cost estimate deviated from the actual cost due to changes made to	RW Inc: RW:	\$0 \$0	\$0 \$0	CN Award				
		12/5/2014	11000011(0)	project during construction, competition among contractors and lower than	Utilities:	\$0 \$0	\$0 \$0	Cost + Cont.				
				expected inspection costs.	NonContract:	\$0	\$0	<i>\$457</i>				
			/V	Other:	•	\$0						
				Budget Transfer:		\$0						

County	Route	Job Number	SFY Award Date	Description of Improvement / Location	Estimate		Cost to Complete	Percent Difference	
Taney	265	852442	10/2012	Pavement improvements on various sections from Table Rock Dam to Rte. 65		\$1,029	<i>\$1,576</i>	53.16%	
				and on Rte. 165 from Rte. 76 to Rte. 265 in Branson. Part of a combination letting involving projects 8P0813D, 8L1300L, 8L1300O and 8S2442.	PE:	<i>\$7</i>	\$0	\$ Difference	
				involving projects of 0013D, 011300L, 011300O and 032442.	CE Inc:	\$66	\$91	\$547	
					CN:	\$956	\$1,485		
					RW Inc:	\$0	\$0		
		Completion	Reason(s):	* The cost estimate deviated from the actual cost due to additional requirements	RW:	\$0	\$0	CN Award	
		12/5/2014		after estimates were established.	Utilities: \$0	\$0	Cost + Cont. \$1,499		
					NonContract:	\$0	\$0	\$1, <del>433</del>	
					Other:	, -	\$0		
					Budget Transfer:		\$0		
Tanov	1	8L1111F	4/2011	Pavement improvements from Rte. 76 to end of route. To be let in combination	Zuaget Transferr				
Taney	J	8LIIIIF	4/2011	with projects 8M0091, 8S2300, 8S2301 and 8S2302.		\$284	\$262	-7.75%	
					PE:	\$2	\$1	\$ Difference -\$22	
					CE Inc:	\$0	\$8	-322	
		Completion 1/6/2015  Reason(s)			CN:	\$282	\$254		
			Pageon(c)	Passar(A)	RW Inc:	\$0	\$0		
			Reason(s):	* The project cost to complete was within +/- 10 percent of the estimate.	RW:	\$0	\$0	CN Award Cost + Cont. \$223	
					Utilities:	\$0	\$0		
					NonContract:	\$0	\$0		
					Other:		\$0		
					Budget Transfer:		\$0		
Various	Various	8P2211	0/0	On-call work zone enforcement in the rural Southwest District.		\$27	\$0	-100.00%	
					PE:	\$7	\$0	\$ Difference	
					CE Inc:	\$0	\$0	-\$27	
					CN:	\$0	\$0		
		Completion	D (-)	* The cost estimate deviated from the actual cost due to this being an on-call	RW Inc:	\$0	\$0		
		3/12/2015	Reason(s):	work zone enforcement project. The need for enforcement was not as high as estimated.	RW:	\$0	\$0	CN Award	
				Commuted.	Utilities:	\$0 #20	\$0	Cost + Cont. \$0	
				NonContract:	\$20	\$0			
						Other: Budget Transfer:		\$0 \$0	
					Duuget Hallstell.		<i>"DU</i>		

County	Route	Job Number	SFY Award Date	Description of Improvement / Location	Estimate		Cost to Complete	Percent Difference
Various	Various	8P2238	5/2012	Job Order Contracting for guardrail and guard cable repair throughout rural		\$272	<i>\$1,526</i>	461.03%
				Southwest District.	PE:	\$4	\$51	\$ Difference
					CE Inc:	\$18	\$45	\$1254
					CN:	\$250	\$1,429	
		Completion			RW Inc:	\$0	\$0	
		8/21/2014	Reason(s):	* The cost estimate deviated from the actual cost due to this being a Job Order	RW:	\$0	\$0	CN Award
		8/21/2014		Contract that was extended for a maximum two year term.	Utilities:	\$0	\$0	Cost + Cont. \$249
					NonContract:	\$0	\$0	7-13
					Other:		\$0	
					Budget Transfer:		\$0	
Various	Various	8P2241	5/2012	Job Order Contracting for guardrail repair in urban Southwest District.		\$191	\$605	216.75%
					PE:	\$4	\$1	\$ Difference
					CE Inc:	\$12	\$190	\$414
					CN:	<i>\$175</i>	\$414	
		Completion	Completion	* The cost estimate deviated from the actual cost due to this being a Job Order Contract that was extended for a maximum two year term.	RW Inc:	\$0	\$0	CN Award
		Completion Reason(	* The cost estimate deviated from the actual cost due to this being a Job Order Contract that was extended for a maximum two year term.		RW:	\$0	\$0	
		8///2014		Utilities:	\$0	\$0	Cost + Cont. \$171	
					NonContract:	\$0	\$0	\$171
					Other:		\$0	
					Budget Transfer:		\$0	
Various	Various	8Q0830D	0/0	Installation of Phase I Intelligent Transportation System on various Rtes. in the		\$888	\$1,311	47.64%
				Springfield Area. To be let by City of Springfield. Project involves Federal ITS projects ITS-0329(801) and ITS-0429(801).	PE:	\$0	\$0	\$ Difference
				projects 113-0325(001) and 113-0425(001).	CE Inc:	\$57	\$21	\$423
					CN:	\$831	\$1,291	
		Completion	Reason(s):		RW Inc: RW:	\$0 #0	\$0	
		7/10/2014	icason(s).	* The cost estimate deviated from the actual cost due to changes made to	Utilities:	\$0 \$0	\$0 \$0	CN Award Cost + Cont. \$0
			project during construction.	NonContract:	\$0 \$0	\$0 \$0	Cost / Cont. 30	
					Other:	40	\$0 \$0	
					Budget Transfer:		\$0	

County	Route	Job Number	SFY Award Date	Description of Improvement / Location	Estimate		Cost to Complete	Percent Difference
Various	Various	8Q2180	0/0	Operations and management of Ozarks Traffic Intelligent Transportation System		<b>\$43</b>	\$1	-97.67%
				throughout the rural Southwest District.	PE:	\$0	\$0	\$ Difference
					CE Inc:	\$0	\$1	-\$42
					CN:	\$0	\$0	
					RW Inc:	\$0	\$0	
		Completion	Reason(s):	* The cost estimate deviated from the actual cost due to expenses being charged	RW:	\$0	\$0	CN Award
		12/5/2014		to the District Operations budget.	Utilities:	\$0	\$0	Cost + Cont. \$0
					NonContract:	\$43	\$0	
					Other:	443	\$0	
					Budget Transfer:		\$0	
					buuget Transfer.		<i>\$0</i>	
Various \	Various	8Q2185	0/0	Operations and management of OzarksTraffic Intelligent Transportation System in the urban Southwest District.		<b>\$451</b>	\$247	-45.23%
				in the arban southwest bistile.	PE:	\$0	\$0	\$ Difference
					CE Inc:	\$0	\$0	-\$204
					CN:	\$0	\$0	
		Completion		* The cost estimate deviated from the actual cost due to lower than expected operating costs.	RW Inc:	\$0	\$0	
		Completion	12/5/2014 Reason(s):		RW:	\$0	\$0	CN Award
		12/3/2014	12/5/2014		Utilities:	\$0	\$0	Cost + Cont. \$0
					NonContract:	\$451	\$0	
					Other:		\$0	
					Budget Transfer:		\$247	
Various	Various	8Q2212	0/0	Operations and management of Ozarks Traffic Intelligent Transportation System		<i>\$673</i>	<i>\$743</i>	10.40%
				in the urban Southwest District.	PE:	\$0	\$0	\$ Difference
					CE Inc:	\$0	\$0	\$70
					CN:	\$0	\$0	
		Completion			RW Inc:	\$0	\$0	
		3/16/2015	Reason(s):	* The cost estimate deviated from the actual cost due to higher than expected	RW:	\$0	\$0	CN Award
		3/10/2013		non-contractual costs.	Utilities:	\$0	\$0	Cost + Cont. \$0
					NonContract:	\$673	\$230	
					Other:		\$0	
					Budget Transfer:		\$513	

County	Route	Job Number	SFY Award Date	Description of Improvement / Location	Estimate		Cost to Complete	Percent Difference		
Various	Various	8Q2246	0/0	Operations and management of Ozarks Traffic Intelligent Transportation System		\$38	\$38	0.00%		
				in the rural Southwest District.	PE:	\$0	\$0	\$ Difference		
					CE Inc:	\$0	\$0	\$0		
					CN:	\$0	\$0			
		Commission			RW Inc:	\$0	\$0			
		Completion	Reason(s):	* The project cost to complete was within +/- 10 percent of the estimate.	RW:	\$0	\$0	CN Award		
		3/16/2015		The project cost to complete was waim 17 To percent of the estimate.	Utilities:	\$0	\$0	Cost + Cont. \$0		
					NonContract:	\$38	\$18			
					Other:		\$0			
					Budget Transfer:		\$20			
Various	Various	9P2264G	3/2014	Improve guardrail on divided highway medians at various bridge locations within				42.070		
various	various	3F 2204G	3/2014	the rural Southwest District. \$1,059,000 Open Container funds.		\$1,168	\$1,330	13.87%		
					PE:	\$36	\$0	\$ Difference \$162		
					CE Inc:	<i>\$73</i>	\$23			
		Completion			CN:	\$1,059	\$1,307			
						pletion Peacon(s):		RW Inc:	\$0	\$0
		3/5/2015	Reason(s):	* The cost estimate deviated from the actual cost due to changes made to project during construction.	RW:	\$0	\$0	CN Award Cost + Cont. \$1,016		
					Utilities:	\$0	\$0			
					NonContract:	\$0	\$0			
					Other:		\$0			
					Budget Transfer:		\$0			
Webster	44	212165P	4/2013	Job Order Contracting for pavement repair in Webster County.		\$114	<i>\$117</i>	2.63%		
					PE:	\$0	\$0	\$ Difference		
					CE Inc:	\$14	\$4	\$3		
					CN:	\$100	\$113			
		Completion	Reason(s):	* The project cost to complete was within +/- 10 percent of the estimate.	RW Inc:	<i>\$0</i>	\$0	CN Award		
		9/5/2014	reason(s).	The project cost to complete was within +/- To percent of the estimate.	RW: Utilities:	\$0 \$0	\$0 \$0	Cost + Cont.		
					NonContract:	\$0 \$0	\$0 \$0	\$100		
					Other:	40	\$0 \$0			
					Budget Transfer:		\$0			

County	Route	Job Number	SFY Award Date	Description of Improvement / Location	Estimate		Cost to Complete	Percent Difference
Bollinger	51	9S2254	9/2012	Pavement improvements from MO 72 to MO 34.		\$4,590	\$3,924	-14.51%
					PE:	\$10	\$9	\$ Difference
					CE Inc:	\$140	\$317	-\$666
					CN:	\$4,440	\$3,599	
		Completion		* The cost estimate deviated from the actual cost due to changing conditions	RW Inc:	\$0	\$0	
		12/5/2014	Reason(s):	after the estimate was established and recent changes in market prices for	RW:	\$0	\$0	CN Award
		12/3/2014		project components.	Utilities:	\$0	\$0	Cost + Cont. \$3,293
					NonContract:	\$0	\$0	. ,
					Other:		\$0	
					Budget Transfer:		\$0	
Butler	67	0P0877	12/2010	Pavement improvements from Madison County line to 4.1 miles south of Butler		\$4,751	\$4,160	-12.44%
				County line.	PE:	\$107	<i>\$37</i>	\$ Difference
					CE Inc:	\$298	<i>\$133</i>	-\$591
					CN:	\$4,346	\$3,990	
		C	ompletion		RW Inc:	\$0	\$0	
		Reason(s):		RW:	\$0	\$0	CN Award	
		1/6/2015	5	after the estimate was established and lower than expected engineering costs.	Utilities:	\$0	\$0	Cost + Cont. \$3,647
					NonContract:	\$0	\$0	
					Other:		\$0	
					Budget Transfer:		\$0	
Butler	67	0P2273B	4/2013	Construction of bridge at intersection of Rte. 67 and Oak Grove Road in Poplar		\$1,402	\$1,626	15.98%
				Bluff. Economic Development project with City of Poplar Bluff.	PE:	\$113	\$49	\$ Difference
					CE Inc:	\$97	\$286	\$224
					CN:	\$1,192	\$1,290	
		Completion	Reason(s):	* The cost estimate deviated from the actual cost due to higher than expected	RW Inc: RW:	\$0 \$0	\$0 \$0	CN Award
		3/5/2015	ittasori(s).	inspection costs, changes made to project during construction and additional	Utilities:	\$0 \$0	\$0 \$0	Cost + Cont.
				requirements after the estimates were established.	NonContract:	<i>\$0</i>	\$0	\$1,234
					Other:	73	\$0	
					Budget Transfer:		\$0	

County	Route	Job Number	SFY Award Date	Description of Improvement / Location	Estimate	e	Cost to Complete	Percent Difference
Butler	67	0P2273Z	0/0	Payback from the Cost Share program in SFY 2015 for interchange and		\$4,594	\$4,594	0.00%
				intersection improvements at Oak Grove Road in Poplar Bluff for the acceleration of 0P2273 and 0P2273B. \$4,594,000 Cost Share.	PE:	\$0	\$0	\$ Difference
				acceleration of of 2275 and of 22755. \$ 1,55 1,000 cost share.	CE Inc:	\$0	\$0	\$0
					CN:	\$0	\$0	
		Completion			RW Inc:	\$0	\$0	
		7/17/2014	Reason(s):		RW:	\$0	\$0	CN Award
		7/17/2014		* The project cost to complete was within +/- 10 percent of the estimate.	Utilities:	\$0	\$0	Cost + Cont. \$0
					NonContract:	\$4,594	\$4,594	
					Other:		\$0	
					Budget Transfer.	:	\$0	
Cape	25	0S2222	4/2011	Pavement improvements from Rte. 77 to Rte. NN.		\$2,646	\$1,408	-46.79%
Girardeau					PE:	\$30	\$7	\$ Difference
					CE Inc:	\$168	\$140	-\$1238
					CN:	\$2,448	\$1,261	
		Completion		Reason(s):  * The cost estimate deviated from the actual cost due to competition among contractors.	RW Inc:	\$0	\$0	CN Award Cost + Cont. \$1,360
			Reason(s):		RW:	\$0	\$0	
		1/0/2013	1/6/2015		Utilities:	\$0	\$0	
					NonContract:	\$0	\$0	
					Other:		\$0	
					Budget Transfer.	•	\$0	
Cape	55	012300	12/2011	Install median guard cable from Rte. E in Cape Girardeau County to Rte. 67 in		\$8,726	\$6,592	-24.46%
Girardeau				Jefferson County. Maximum Open Container funds \$8,090,000.	PE:	\$81	\$4	\$ Difference
					CE Inc:	\$555	\$311	-\$2134
					CN: RW Inc:	\$8,090 \$0	\$6,277 \$0	
		Completion	Reason(s):	* The cost estimate deviated from the actual cost due to competition among	RW:	\$0 \$0	\$0	CN Award
		1/6/2015		contractors and lower than expected inspection costs.	Utilities:	\$0	\$0	Cost + Cont. \$6,452
					NonContract:	\$0	\$0	₽0,43∠
					Other:		\$0	
					Budget Transfer.	·	\$0	

County	Route	Job Number	SFY Award Date	Description of Improvement / Location	Estimate		Cost to Complete	Percent Difference
Cape	61	9S3018	0/0	Purchase of adaptive traffic signal equipment from Cape Rock Drive to		<i>\$175 \$173</i>		-1.14%
Girardeau				Bloomfield Road in Cape Girardeau. \$140,000 District Competitive Enhancement funds.	PE:	\$0	\$0	\$ Difference
				14.143.	CE Inc:	\$0	\$0	-\$2
					CN:	\$0	\$0	
		Commission			RW Inc:	\$0	\$0	
		Completion	Reason(s):		RW:	\$0	\$0	CN Award
		7/7/2014		* The project cost to complete was within +/- 10 percent of the estimate.	Utilities:	\$0	\$0	Cost + Cont. \$0
					NonContract:	\$175	\$173	
					Other:		\$0	
					Budget Transfer:		\$0	
Cape	00	953006	7/2013	Bridge improvement over Dillard Creek. Project involves bridge N0689.		\$566	\$528	-6.71%
Girardeau					PE:	<i>\$78</i>	\$80	\$ Difference
					CE Inc:	\$31	\$35	-\$38
					CN:	\$457	\$413	
					RW Inc:	\$437	\$0	
		Completion	Reason(s):	* The project cost to complete was within +/- 10 percent of the estimate.	RW:	\$0 \$0	\$0	CN Award
		9/5/2014	9/5/2014	(e).				Cost + Cont. \$392
					Utilities:	\$0	\$0	
					NonContract:	\$0	\$0	
					Other:		\$0	
_					Budget Transfer:		\$0	
Cape Girardeau	V	0S2228	12/2012	Bridge improvements over Big Indian Creek. Project involves bridge S0943.	95	\$464	\$468	0.86% \$ Difference
On all acad					PE: CE Inc:	\$28 \$28	\$40 \$44	\$ Difference \$4
					CN:	\$408	\$384	
		Completion			RW Inc:	\$0	\$0	
		12/5/2014	Reason(s):	* The project cost to complete was within +/- 10 percent of the estimate.	RW:	\$0	\$0	CN Award Cost + Cont.
		12/3/2014			Utilities:	\$0	\$0	\$394
					NonContract:	\$0	\$0	
					Other:		\$0	
					Budget Transfer:		\$0	

County	Route	Job Number	SFY Award Date	Description of Improvement / Location	Estimate		Cost to Complete	Percent Difference	
Cape	W	052234	3/2013	Improve intersection at Lexington Drive in Cape Girardeau. \$783,000 from Cape		\$1,826	\$1,906	4.38%	
Girardeau				Girardeau.	PE:	\$161	\$136	\$ Difference	
					CE Inc:	\$99	<i>\$158</i>	\$80	
					CN:	\$1,430	\$1,511		
		Completion			RW Inc:	\$8	\$13		
		Completion 3/5/2015	Reason(s):	* The project cost to complete was within +/- 10 percent of the estimate.	RW:	\$128	\$88	CN Award	
		3/3/2013		The project cost to complete has main 17 to percent of the estimate.	Utilities:	\$0	\$0	Cost + Cont. \$1,493	
					NonContract:	\$0	\$0	4.,.55	
					Other:	\$0			
					Budget Transfer:		\$0		
Cape	Υ	0S2221	12/2013	Bridge improvements over I-55 near Jackson. Project involves bridge A0687.		<i>\$793</i>	\$699	-11.85%	
Girardeau					PE:	\$65	<i>\$73</i>	\$ Difference	
					CE Inc:	\$47	\$12	-\$94	
					CN:	\$681	\$580		
		<b>Completion</b> 3/19/2015	Reason(s):		RW Inc:	\$0	\$0		
					RW:	\$0	\$0	CN Award Cost + Cont. \$585	
					Utilities:	\$0	\$0		
					NonContract:	\$0	\$34		
					Other:		\$0		
					Budget Transfer:		\$0		
Douglas	14	852399	6/2012	Bridge improvements over White River and Spring Creek east of Rte. 181. Project		\$478	\$423	-11.51%	
				involves bridges J0748 and J0749.	PE:	\$40	\$18	\$ Difference	
					CE Inc:	\$30	\$56	-\$55	
					CN:	\$408	\$349		
		Completion	Reason(s):	* The cost estimate deviated from the actual cost due to changing conditions	RW Inc: RW:	\$0 \$0	\$0 \$0	CN Award	
		10/6/2014	icason(s).	after the estimate was established, changes made to project during construction	Utilities:	\$0 \$0	\$0 \$0	Cost + Cont.	
				and lower than expected design cost.	NonContract:	\$0 \$0	\$0 \$0	\$375	
					Other:	40	\$0		
						Budget Transfer:		\$0	

County	Route	Job Number	SFY Award Date	Description of Improvement / Location	Estimate		Cost to Complete	Percent Difference
Douglas	14	852437	0/0	Payment to Ava for pedestrian improvements on Bus. 5/MO 14 in Ava. \$300,000		\$338	\$338	0.00%
				District Enhancement funds. To be let by the City of Ava.	PE:	\$0	\$0	\$ Difference
					CE Inc:	\$0	\$0	\$0
					CN:	\$338	\$338	
		Completion			RW Inc:	\$0	\$0	
		7/9/2014	Reason(s):	* The project cost to complete was within +/- 10 percent of the estimate.	RW:	\$0	\$0	CN Award
		77372014		,,,,,,,,,,,,,,,,,,,,,,,,,,,,,,,,,,,,,,,	Utilities:	\$0	\$0	Cost + Cont. \$0
					NonContract:	\$0	\$0	
					Other:		\$0	
					Budget Transfer:		\$0	
Dunklin	164	0S2266	2/2013	Pavement improvements from Rte. 412 to Rte. N.		\$811	\$936	15.41%
					PE:	\$11	\$15	\$ Difference
					CE Inc:	\$50	\$20	\$125
					CN:	\$750	\$901	
		Completion	Reason(s): at		RW Inc:	\$0	\$0	CN Award Cost + Cont. \$849
		4/21/2015			RW:	\$0	\$0	
		4/21/2015		construction.	Utilities:	\$0	\$0	
					NonContract:	\$0	\$0	4013
					Other:		\$0	
					Budget Transfer:		\$0	
Dunklin	412	0P2267	12/2013	Pavement improvements from Rte. A to Rte. AC.		\$1,398	\$989	-29.26%
					PE:	\$27	\$6	\$ Difference
					CE Inc:	\$88	\$50	-\$409
					CN:	\$1,283	\$933	
		Completion	<b>D</b> (3)	* The cost estimate deviated from the actual cost due to competition among	RW Inc:	\$0	\$0	CN Award
		3/5/2015	Reason(s):	contractors and lower than expected engineering costs.	RW:	\$0 #0	\$0	Cost + Cont.
					Utilities:	\$0 #0	\$0	\$947
					NonContract:	\$0	\$0	70
					Other: Budget Transfer:		\$0 \$0	
					Duuget Hansiel.		,,0	

County	Route	Job Number	SFY Award Date	Description of Improvement / Location	Estimate		Cost to Complete	Percent Difference
Dunklin	Υ	0S2216	12/2012	Bridge improvements over Buffalo Ditch. Project involves bridge F0633.		\$584	\$593	1.54%
					PE:	\$51	\$96	\$ Difference
					CE Inc:	\$34	\$66	\$9
					CN:	\$497	\$427	
		Completion			RW Inc:	\$0	\$0	
		12/18/2014	Reason(s):	* The project cost to complete was within +/- 10 percent of the estimate.	RW:	\$2	\$0	CN Award
		12/18/2014			Utilities:	\$0	\$4	Cost + Cont. \$424
					NonContract:	\$0	\$0	
					Other:		\$0	
					Budget Transfer:		\$0	
Howell	60	9P2192	3/2013	Pavement improvements on westbound lanes from the Rte. 60/Bus. 60 ramp to		\$3,015	\$2,432	-19.34%
				the Texas County line.	PE:	\$121	\$9	\$ Difference
					CE Inc:	\$167	\$168	-\$583
					CN:	\$2,727	\$2,255	
		Completion Reason(s):			RW Inc:	\$0	\$0	
				RW:	\$0	\$0	CN Award	
		3/19/2015		after the estimate was established and lower than expected design cost.	Utilities:	\$0	\$0	Cost + Cont. \$2,184
					NonContract:	\$0	\$0	\$2,104
					Other:		\$0	
					Budget Transfer:		\$0	
Howell	63	9P2206	3/2013	Pavement improvements on southbound lanes from the Rte. 60/63 interchange		\$1,015	\$685	-32.51%
				to County Road 4490.	PE:	\$22	\$2	\$ Difference
					CE Inc:	\$64	\$85	-\$330
					CN:	\$929	\$598	
		Completion			RW Inc:	\$0	\$0	CN Award
		3/19/2015	Reason(s):	* The cost estimate deviated from the actual cost due to changing conditions after the estimate was established.	RW:	\$0	\$0	Cost + Cont.
				area are estimate was established.	Utilities:	\$0	\$0	\$570
					NonContract: Other:	\$0	\$0 \$0	2
							\$0 \$0	
					Budget Transfer:		\$0	

_	_		SFY Award	1131110:21:733:2(3,0)			Cost to	Percent
County	Route	Job Number	Date	Description of Improvement / Location	Estimate	2	Complete	Difference
Madison	67	0P0929	6/2008	Construct additional lanes and bridges to provide divided highway from 0.8 mile		<i>\$36,139</i>	\$29,944	-17.14%
				south of Rte. 34 to the Madison Co. line. Section D - This project made possible as a result of a local tax initiative.	PE:	<i>\$2,537</i>	\$1,425	\$ Difference
					CE Inc:	\$1,835	\$1,408	-\$6195
					CN:	\$26,737	\$22,455	
		Completion			RW Inc:	\$277	\$258	
		1/6/2015	Reason(s):	* The cost estimate deviated from the actual cost due to competition among	RW:	\$3,860	\$2,986	CN Award
		1/0/2013		contractors, lower than expected design cost and lower than expected right of way costs.	Utilities:	\$893	\$1,408	Cost + Cont. \$22,724
				1.05	NonContract:	\$0	\$4	
					Other:		\$0	
					Budget Transfer.		\$0	
Madison	E	0S2165	7/2012	Bridge improvements, grading and paving 7.5 miles west of Rte. 67. Project		\$2,014	\$2,314	14.90%
				involves bridge T0071.	PE:	\$241	\$194	\$ Difference
					CE Inc:	\$176	\$335	\$300
					CN:	\$1,583	\$1,767	
		Completion	Completion 11/18/2014 Reason(s):		RW Inc:	\$2	\$7	
				* The cost estimate deviated from the actual cost due to changes made to project during construction and higher than expected inspection costs.	RW:	\$6	\$12	CN Award Cost + Cont. \$1,596
		11/18/2014			Utilities:	\$6	\$0	
					NonContract:	\$0	\$0	
					Other:	70	\$0	
					Budget Transfer.		\$0	
Pemiscot	1	0S2263	2/2013	Pavement improvements from Rte. NN to Rte. Z. Funding from unobligated	Dauget Transfer.	\$488	\$391	-19.88%
T CHIISCOC	,	032203	2/2013	earmarks blances, Demo ID's #MO076-\$8,536.44 and #MO065-\$2,083.57.	PE:	<b>\$400</b> \$11	\$7	\$ Difference
					CE Inc:	\$30	\$8	-\$97
					CN:	\$447	\$376	
		Completion	_	* The cost estimate deviated from the actual cost due to changes made to	RW Inc:	\$0	\$0	CN Award
		4/21/2015	Reason(s):	project during construction, lower than expected inspection costs and changing	RW:	\$0	\$0	Cost + Cont.
				conditions after the estimate was established.	Utilities: NonContract:	\$0 \$0	\$0 \$0	\$427
					Other:	ΨU	\$0	
					Budget Transfer.	•	\$0	
							7.	

County	Route	Job Number	SFY Award Date	Description of Improvement / Location	Estimate		Cost to Complete	Percent Difference
Perry	Н	0S2271	2/2013	Bridge improvements over Lauren Creek. Project involves bridge S0732.		\$428	\$401	-6.31%
					PE:	\$31	\$87	\$ Difference
					CE Inc:	\$25	\$6	-\$27
					CN:	\$370	\$308	
		Completion			RW Inc:	\$0	\$0	
		11/18/2014	Reason(s):	* The project cost to complete was within +/- 10 percent of the estimate.	RW:	\$2	\$0	CN Award
		11/18/2014			Utilities:	\$0	\$0	Cost + Cont. \$305
					NonContract:	\$0	\$0	7303
					Other:		\$0	
					Budget Transfer:		\$0	
Perry	Y	0S2227	12/2012	Bridge improvements over Brazeau Creek. Project involves bridge N0740.		\$380	\$332	-12.63%
					PE:	\$28	\$28	\$ Difference
					CE Inc:	\$23	\$29	-\$48
		Completion			CN:	\$329	<i>\$275</i>	
			pletion		RW Inc:	\$0	\$0	
		12/5/2014	Reason(s):	* The cost estimate deviated from the actual cost due to competition among contractors.	RW:	\$0	\$0	CN Award
		12/3/2014			Utilities:	\$0	\$0	Cost + Cont. \$275
					NonContract:	\$0	\$0	4273
					Other:		\$0	
					Budget Transfer:		\$0	
Scott	114	9S3086	0/0	Payment to Sikeston for geometric improvements and new signalized		\$36	\$36	0.00%
				intersection, coldmilling and paving from 0.5 mile west of Rte. 61 to 0.4 mile west of Rte. 61 in Sikeston.	PE:	\$0	\$0	\$ Difference
				West of Rec. of ill sinestoff.	CE Inc:	\$0	\$0	\$0
					CN: RW Inc:	\$0 \$0	\$0 \$0	
		Completion	Reason(s):		RW:	\$0 \$0	\$0 \$0	CN Award
		9/29/2014		* The project cost to complete was within +/- 10 percent of the estimate.	Utilities:	\$0	\$0	Cost + Cont. \$0
					NonContract:	\$36	\$36	
					Other:		\$0	
					Budget Transfer:		\$0	

County	Route	Job Number	SFY Award Date	Description of Improvement / Location	Estimate		Cost to Complete	Percent Difference
Scott	55	2I2165V	4/2013	Job Order Contracting for pavement repair (asphalt only) from Rte. 60 in Scott		<i>\$136</i>	\$50	-63.24%
				County to the Arkansas state line and all of I-155.	PE:	\$2	\$0	\$ Difference
					CE Inc:	\$9	\$1	-\$86
					CN:	\$125	\$49	
		Commission			RW Inc:	\$0	\$0	
		Completion	Reason(s):	* The cost estimate deviated from the actual cost due to this being a Job Order	RW:	\$0	\$0	CN Award
		2/4/2015		Contracting project. The need for repairs was not as high as estimated.	Utilities:	\$0	\$0	Cost + Cont. \$125
					NonContract:	\$0	\$0	\$123
					Other:		\$0	
					Budget Transfer:		\$0	
Scott	55	9P2263	7/2012	Install guard cable in I-55 median from I-57 to Arkansas state line. Funded by		\$9,447	\$6,928	-26.66%
				Open Container Program funds.	PE:	\$110	\$0,520	\$ Difference
					CE Inc:	\$499	\$201	-\$2519
					CN:	\$8,838	\$6,727	
		Completion	moletion		RW Inc:	\$0,030	\$0,727	
			Reason(s):	<b>Reason(s):</b> * The cost estimate deviated from the actual cost due to competition among	RW:	\$0 \$0	\$0	CN Award Cost + Cont.
		3/5/2015		contractors and lower than expected inspection costs.	Utilities:	\$0 \$0	\$0	
							\$6,852	
					NonContract:	\$0	\$0	
					Other:		\$0	
					Budget Transfer:		\$0	
St. Francois	32	0P2280	7/2013	Curb and sidewalk improvements from 0.4 mile west of Rte. N to 0.3 mile east of Rte. N. \$202,000 District Enhancement funds.	PE:	\$327	<b>\$462</b> \$106	\$ Difference
				Rec. 11. \$252,000 Bistrice Emuricement runds.	CE Inc:	\$20 \$19	\$106 \$108	\$135
					CN:	\$281	\$240	
		Completion			RW Inc:	\$0	\$4	
		7/7/2014	Reason(s):	* The cost estimate deviated from the actual cost due to higher than expected	RW:	\$7	\$4	CN Award Cost + Cont.
		////2014		engineering costs.	Utilities:	\$0	\$0	\$241
					NonContract:	\$0	\$0	
					Other:		\$0	
					Budget Transfer:		\$0	

County	Route	Job Number	SFY Award Date	Description of Improvement / Location	Estimate		Cost to Complete	Percent Difference
St. Francois	67	0P2289	0/0	Payment to St. Francois County for bridge replacement from outer road system		\$400	<i>\$279</i>	-30.25%
				(Vo-Tech Road) 1 mile north of Bus. 67. Project involves bridge G0843.	PE:	\$0	\$0	\$ Difference
					CE Inc:	\$0	\$0	-\$121
					CN:	\$400	\$279	
		Completion			RW Inc:	\$0	\$0	
		7/9/2014	Reason(s):	* The cost estimate deviated from the actual cost due to changing conditions after estimate was established.	RW:	\$0	\$0	CN Award
		7/3/2014			Utilities:	\$0	\$0	Cost + Cont. \$0
					NonContract:	\$0	\$0	
					Other:		\$0	
					Budget Transfer:		\$0	
St. Francois	AA	0S2264	2/2013	Pavement improvements from Rte. H to end of state maintenance.		\$302	\$281	-6.95%
					PE:	\$11	\$2	\$ Difference
				CE Inc:	\$18	\$23	-\$21	
		Completion 4/21/2015 Reason(s):			CN:	\$273	\$256	
					RW Inc:	\$0	\$0	
			Reason(s):	<b>Reason(s):</b> * The project cost to complete was within +/- 10 percent of the estimate.	RW:	\$0	\$0	CN Award Cost + Cont. \$250
					Utilities:	\$0	\$0	
					NonContract:	\$0	\$0	
					Other:		\$0	
					Budget Transfer:		\$0	
St. Francois	Υ	9P2261	12/2012	Safety improvements on Rte. Y in St. Francois and Ste. Genevieve counties.		\$2,388	<i>\$2,771</i>	16.04%
				\$799,000 High Risk Rural Roads Program funds.	PE:	\$44	\$20	\$ Difference
					CE Inc:	\$51	\$232	\$383
					CN:	\$2,293	\$2,518	
		Completion	Reason(s):	* The cost estimate deviated from the actual cost due to additional requirements	RW Inc: RW:	\$0 \$0	\$0 \$0	CN Award
		4/7/2015	icason(s).	after estimates were established and higher than expected inspection costs.	Utilities:	\$0 \$0	\$0 \$0	Cost + Cont.
					NonContract:	\$0 \$0	\$0	\$2,580
					Other:	40	\$0	
					Budget Transfer:		\$0	

County	Route	Job Number	SFY Award Date	Description of Improvement / Location	Estimate	e	Cost to Complete	Percent Difference	
Ste.	32	0P2288	2/2013	Pavement improvements from the City of Farmington to I-55.		\$3,827	\$2,916	-23.80%	
Genevieve					PE:	\$69	\$26	\$ Difference	
					CE Inc:	\$235	\$180	-\$911	
					CN:	\$3,523	\$2,709		
		Completion			RW Inc:	\$0	\$0		
		4/21/2015	Reason(s):	* The cost estimate deviated from the actual cost due to changing conditions after the estimate was established and lower than expected engineering costs.	RW:	\$0	\$0	CN Award	
		4/21/2015			Utilities:	\$0	\$0	Cost + Cont. \$2,742	
					NonContract:	\$0	\$0	<i>\$2,742</i>	
					Other:		\$0		
					Budget Transfer.	•	\$0		
Ste.	55	012175	12/2011	Pavement improvements on north and south bound lanes from the Jefferson		\$8,185	\$8,289	1.27%	
Genevieve				County line to Rte. O.	PE:	\$150	\$14	\$ Difference	
					CE Inc:	\$516	\$365	\$104	
					CN:	\$7,519	\$7,896		
			on			RW Inc:	\$0	\$0	
		Completion Reason	Completion	Reason(s):	* The project cost to complete was within +/- 10 percent of the estimate.	RW:	\$0	\$0	CN Award
			1/6/2015	The project cost to complete was within +7- to percent of the estimate.	Utilities:	\$0	\$0	Cost + Cont. \$7,466	
					NonContract:	\$0	\$15		
					Other:	7.5	\$0		
					Budget Transfer.	•	\$0		
Ste.	55	012178	12/2011	Pavement improvements from Rte. O to Rte. M.		\$9,032	\$8,836	-2.17%	
Genevieve					PE:	\$166	\$16	\$ Difference	
					CE Inc:	\$569	\$292	-\$196	
					CN:	\$8,297	\$8,528		
		Completion			RW Inc:	\$0	\$0	CN Award	
		1/6/2015	Reason(s):	* The project cost to complete was within +/- 10 percent of the estimate.	RW:	\$0	\$0	Cost + Cont.	
					Utilities:	\$0	\$0	\$8,223	
					NonContract:	\$0	\$0		
					Other:		\$0 \$0		
					Budget Transfer.		<i>\$0</i>		

County	Route	Job Number	SFY Award Date	Description of Improvement / Location	Estimate		Cost to Complete	Percent Difference
Ste.	55	2I2165T	4/2013	Job Order Contracting for pavement improvements (asphalt only) from Rte. 32 in		\$136	\$108	-20.59%
Genevieve				Ste. Genevieve County to Rte. 60 in Scott County, and all of I-57 in Mississippi County.	PE:	\$2	\$0	\$ Difference
				County.	CE Inc:	\$9	\$2	-\$28
					CN:	\$125	\$106	
					RW Inc:	\$0	\$0	
		Completion	Reason(s):	* The cost estimate deviated from the actual cost due to this being a Job Order	RW:	\$0	\$0	CN Award
		2/4/2015		Contracting project. The need for repairs was not as high as estimated.	Utilities:	\$0	\$0	Cost + Cont. \$125
					NonContract:	\$0	\$0	\$125
					Other:		\$0	
					Budget Transfer:		\$0	
Ste.	61	9P3080	3/2014	Widen left turn lane at Rte. 61 entrance to New Bourbon Port Authority.		\$641	\$380	-40.72%
Genevieve					PE:	\$38	\$12	\$ Difference
				CE Inc:	\$38	<i>\$58</i>	-\$261	
		<b>Completion</b> 3/5/2015			CN:	\$555	\$297	
					RW Inc:	\$0	\$5	
			Reason(s):	* The cost estimate deviated from the actual cost due to changing conditions after the estimate was established and lower than expected design cost.	RW:	\$10	\$8	CN Award Cost + Cont. \$298
				after the estimate was established and lower than expected design cost.	Utilities:	\$0	\$0	
					NonContract:	\$0	\$0	
					Other:	70	\$0	
					Budget Transfer:		\$0	
Ste.	EE	0S2265	2/2013	Pavement improvements from Rte. C to Rte. D.		\$632	\$647	2.37%
Genevieve				·	PE:	\$11	\$2	\$ Difference
					CE Inc:	\$39	\$26	<b>\$15</b>
					CN:	<i>\$582</i>	\$619	
		Completion			RW Inc:	\$0	\$0	CN Award
		4/21/2015	Reason(s):	* The project cost to complete was within +/- 10 percent of the estimate.	RW:	\$0	\$0	Cost + Cont.
					Utilities:	\$0 #0	\$0	\$590
					NonContract:	\$0	\$0	7
					Other:		\$0 \$0	
					Budget Transfer:		\$0	

County	Route	Job Number	SFY Award Date	Description of Improvement / Location	Estimate		Cost to Complete	Percent Difference					
Ste.	Р	0S2225	12/2013	Bridge improvements over Mill Creek. Project involves bridge N0635.		<b>\$</b> 591	<i>\$743</i>	25.72%					
Genevieve					PE:	\$49	\$165	\$ Difference					
					CE Inc:	\$35	\$102	\$152					
					CN:	\$505	\$461						
		Completion			RW Inc:	\$0	\$0						
		3/19/2015	Reason(s):	engineering and non-contractual costs.	RW:	\$2	\$0	CN Award					
		3/19/2015			Utilities:	\$0	\$0	Cost + Cont. \$480					
					NonContract:	\$0	\$16	7 700					
					Other:		\$0						
					Budget Transfer:		\$0						
Texas	106	9P2215	7/2012	Pavement improvements from MO 17 to Route H.		\$5,465	\$4,111	-24.78%					
					PE:	\$15	\$115	\$ Difference					
				CE Inc:	\$350	\$85	-\$1354						
		Completion 12/5/2014 Reason			CN:	\$5,100	\$3,911						
			Completion			RW Inc:	\$0	\$0					
			Reason(s):	Reason(s):	Reason(s):	Reason(s):	Reason(s):		* The cost estimate deviated from the actual cost due to changing conditions after the estimate was established and lower than expected inspection costs.	RW:	\$0	\$0	CN Award
				arter the estimate was established and tower than expected hispection costs.	Utilities:	\$0	\$0	Cost + Cont. \$3,914					
					NonContract:	\$0	\$0						
					Other:		\$0						
					Budget Transfer:		\$0						
Various	Various	0P2149	0/0	SAFETEA-LU High Risk Rural Road Program for safety improvements at various		\$202	\$0	-100.00%					
				locations throughout the state.	PE:	\$5	\$0	\$ Difference					
					CE Inc:	\$13	\$0	-\$202					
					CN:	\$184	\$0						
		Completion	Reason(s):	* The cost estimate deviated from the actual cost due to changing conditions	RW Inc:	\$0	\$0						
		9/18/2014	reason(s).	after the estimate was established. Work envisioned for this project was	RW: Utilities:	\$0 \$0	\$0 \$0	CN Award Cost + Cont. \$0					
				completed as part of another project.	NonContract:	\$0 \$0	\$0 \$0	COST + COIII. DO					
					Other:	φU	\$0 \$0						
					Budget Transfer:		\$0 \$0						

County	Route	Job Number	SFY Award Date	Description of Improvement / Location	Estimate		Cost to Complete	Percent Difference		
Various	Various	9P3044	0/0	On-call work zone enforcement at various locations in Southeast District.		\$25	\$21	-16.00%		
					PE:	\$0	\$0	\$ Difference		
					CE Inc:	\$0	\$0	-\$4		
					CN:	\$0	\$0			
		Completion		* The cost estimate deviated from the actual cost due to this being an on-call	RW Inc:	\$0	\$0			
		3/12/2015	Reason(s):	work zone enforcement project. The need for enforcement was not as high as	RW:	\$0	\$0	CN Award		
		3/12/2013		estimated.	Utilities:	\$0	\$0	Cost + Cont. \$0		
					NonContract:	\$25	\$21			
					Other:		\$0			
					Budget Transfer:		\$0			
Various	Various	9P3045	12/2013	Guardrail repairs and upgrades along Rte. 60, 63, I-55 and various other major		\$536	\$430	-19.78%		
				highways.	PE:	\$2	\$0	\$ Difference		
				CE Inc:	\$34	\$8	-\$106			
		<b>Completion</b> 12/5/2014			CN:	\$500	\$422			
							RW Inc:	\$0	\$0	
			Reason(s):	* The cost estimate deviated from the actual cost due to this being an on-call repair project. The need for repairs was not as high as estimated.	RW:	\$0	\$0	CN Award Cost + Cont. \$429		
					Utilities:	\$0	\$0			
					NonContract:	\$0	\$0			
					Other:		\$0			
					Budget Transfer:		\$0			
Wayne	67	0P0931F	6/2011	Demolition of existing bridge over Wappapello Lake 1 mile south of Rte. D at Old		<i>\$435</i>	\$572	31.49%		
				Greenville. Project involves bridge J0021.	PE:	\$30	\$80	\$ Difference		
					CE Inc:	\$26	\$21	\$137		
					CN: RW Inc:	\$379 \$0	\$444 \$0			
		Completion	Reason(s):	* The cost estimate deviated from the actual cost due to additional requirements	RW:	<i>\$0</i>	\$0	CN Award		
		6/19/2015	1,,	after estimates were established, higher than expected design cost and higher than expected non-contractual costs.	Utilities:	\$0	\$0	Cost + Cont.		
				than expected non-contractual costs.	NonContract:	\$0	\$27	\$465		
				Other:		\$0				
					Budget Transfer:		\$0			

County	Route	Job Number	SFY Award Date	Description of Improvement / Location	Estimate	Cost to Complete	Percent Difference
Wayne	67	0P0988	6/2008	Grading and bridge construction for new interchange of Routes 67 and 34 in	\$9,861	\$10,881	10.34%
				Wayne County near Silva. Part of a \$15 million SAFETEA-LU earmark applied to fully fund this project.	PE: \$400	\$170	\$ Difference
					CE Inc: \$608	\$996	\$1020
					CN: \$8,853	\$9,715	
		Completion			RW Inc: \$0	\$0	
	1/6/2015	1	Reason(s):	* The cost estimate deviated from the actual cost due to changing conditions after the estimate was established, higher than expected inspection costs and	RW: \$0	\$0	CN Award Cost + Cont.
	1/0/2013			changes made to project during construction.	Utilities: \$0	\$0	\$9,564
					NonContract: \$0	\$0	
					Other:	\$0	
					Budget Transfer:	\$0	

(Dollars in Thousands)

	Estimate	Cost to Complete	Percent Difference
Total for Projects Completed in SFY 2015:	\$1,542,292	\$1,456,588	-5.56%
			\$ Difference
			-\$85,704

**Total Number Completed Projects: 349** 

Estimate: The sum of preliminary engineering, construction estimate, construction engineering, construction contingencies, right of way incidentals, right of way acquired, utilities and noncontractual costs. This is from the EST\_TOT field in the TMS\_STIP\_ALLJOBS\_CURR database view.

Cost to Complete: The ACTUAL cost spent on a project consisting of the construction, construction engineering, preliminary engineering (internal and external), right of way incidentals, utilities and noncontractuals. This is from the TOTAL field in the TMS PRJ ACTL COST TOT database view.

CN Award Cost: This is the construction award cost (contractor's bid) that was approved by the Commission plus the programmed construction contingency.

PE: Preliminary Engineering (PRE\_ENG)

CN Inc: Construction Estimated Incidentals: [TMS\_STIP\_ALLJOBS\_CURR]![CN\_ENG]; RW Inc: Right of Way Incidentals: [TMS\_STIP\_ALLJOBS\_CURR]![RW\_INC]

RW: Right of way acquisition (RW\_ACQ)

CN: Estimated Const ( [TMS\_STIP\_ALLJOBS\_CURR]![CN\_EST]) + nz( [TMS\_STIP\_ALLJOBS\_CURR]![CN\_CONTIG])

Utilities: =IIf([SFY]>2002,[ [TMS\_STIP\_ALLJOBS\_CURR].[UTILITIES],0)

NonContractuals: =IIf([SFY]>2002,[ [TMS\_STIP\_ALLJOBS\_CURR].[Noncontrac],0)

Note: This total has been reconciled to the financial statements prepared in conformity with accounting principles generally accepted in the United States of America. These financial statements have been audited by BKD.

Note: Estimates include actual right of way spent for jobs without programmed right of way.

						Cost to	Percentage
County	Airport	Project No.	Award Year	Project Description	STIP Estimate	Complete	Difference
Cooper	Boonville	13-039A-1	2013	Design and Construct Parallel Taxiway Extension Reason: Received competitive bids	953,070	841,644	-12%
	Branson (M.		2013				
Taney	Graham Clark	AIR 136-101A	2010	Rehabilitate Runway Lights	432,000	342,609	-219
	Downtown)			Reason: Received competitive bids			
Linn	Brookfield/ Marceline	13-030C-1	2013	Design and Construct Runway Extension Reason: Received competitive bids	2,529,414	2,703,663	79
Camden	Camdenton	AIR 106-045B1	2010	Master Plan/Airport Layout Plan Reason: Further efforts required to complete study	135,000	182,973	36%
Camden	Camdenton	13-045B-1	2013	Taxilane Rehabilitation  Reason: Received competitive bids	556,516	498,380	-10%
Statewide	Statewide		2013	Pavement Condition Index Study	500,000	428,268	-14%
o late mae	O tato mao			Reason: Study cost less than anticipated	333,000	.20,200	,
Henry	Clinton	08-022A-4 08-022A-4A	2008	Construct New Runway	5,888,371	5,747,547	-2%
Cedar	El Dorado Springs	AIR 126-86A	2012	Runway and Apron Rehabilitation	450,000	423,350	-69
St. Francois	Farmington	14-061C-1	2014	Utility Relocation	550,000	537,113	-29
Cass	Harrisonville	AIR 106-110C	2011	Environmental Assessment  Reason: Further efforts required to complete study	90,000	114,104	27%
Adair	Kirksville	12-028A-1	2012	Entrance Road, Auto Parking and Auto Parking Lighting	500,000	486,375	-3%
		AIR 126-028A1		Improvements			
Barton	Lamar	09-085A-1B	2012	Construct Runway 17/35 Reason: Received competitive bids	3,991,201	2,876,738	-28%
Saline	Marshall	AIR 086-18B AIR 055-18B AIR 075-18B	2008	Rehabilitate and Expand Apron; Seal Coat Taxiways; Taxilane Rehabilitation; Fuel System Reason: Received competitive bids	1,985,000	1,743,851	-12%
Newton	Neosho	12-096A-1	2013	Airfield Lighting	318,250	369,867	16%
				<b>Reason:</b> FAA began charging airport sponsors for flight checks, which was not contemplated in STIP estimate			
Perry	Perryville	11-063A-1	2011	RSA Grading and Airfield Lighting Improvements  Reason: Received competitive bids	1,795,874	1,208,807	-33%
Butler	Poplar Bluff	13-075A-1	2013	Airfield Pavement Maintenance  Reason: Received competitive bids	587,646	390,766	-34%
Permiscot	Steele	AIR 136-081B	2012	Airfield Pavement Maintenance  Reason: Additional scope not contemplated in STIP estimate	99,000	126,627	28%
Benton	Warsaw	10-023A-1	2010	Design and Construct Runway 18/36 Extension  Reason: Received competitive bids	1,809,877	1,471,576	-19%
Pulaski	Waynesville (US Army)	11-057B-2	2012	Community Hangar	932,835	703,042	-25%
Pulaski	Waynesville (US	12-057B-1;	2012	Reason: Received competitive bids Apron Rehabilitation	1,325,453	982,287	-26%
r uid5Ki	Army)	12-057B-1, 12-057B-2	2012	Reason: Received competitive bids	1,323,433	902,201	-207
	1 <sup>, 1111</sup> y /	1.2 00/ 5/2	1	AVIATION TOTALS:	25,429,507	22,179,587	-13%

RAIL							
County	DOT#	URO Case No.	Award Year	Project Description	STIP Estimate	Cost to Complete	Percentage Difference
Clark	005 030J	13-125	2013	Upgrade lights from incandescent to LEDs	25,000	9,376	-62%
				Reason: Actual cost lower			
Clark	005 033E	13-126	2013	Upgrade lights from incandescent to LEDs	25,000	5,774	-77%
				Reason: Actual cost lower			
Scotland	005 040P	13-17	2013	Upgrade lights from incandescent to LEDs	25,000	34,719	39%
				Reason: Actual cost higher			
Adair	005 086D	13-127	2013	Upgrade lights from incandescent to LEDs	50,000	6,701	-87%
				Reason: Actual cost lower			
Macon	005 089Y	13-16	2014	Upgrade lights from incandescent to LEDs	50,000	16,730	-67%
				Reason: Actual cost lower			
Macon	005 091A	13-15	2013	Upgrade lights from incandescent to LEDs	50,000	38,285	-23%
	005 004)/	40.44	0040	Reason: Actual cost lower	50,000	11.010	770/
Macon	005 094V	13-14	2013	Upgrade lights from incandescent to LEDs	50,000	11,613	-77%
Macon	005 095C	13-13	2013	Reason: Actual cost lower Upgrade lights from incandescent to LEDs	50,000	13,464	-73%
IVIACOIT	003 0930	13-13	2013	Reason: Actual cost lower	50,000	13,404	-13%
Linn	005 142H	13-142	2014	Upgrade lights from incandescent to LEDs	200,000	15,416	-92%
	000 1 1211	10 1 12	2011	Reason: Scope of work changed from complete	200,000	10,110	0270
				upgrade to LEDs			
Linn	005 143P	13-143	2014	Upgrade lights from incandescent to LEDs	200,000	16,365	-92%
	000 1 101	10 110	2011	Reason: Scope of work changed from complete	200,000	10,000	0270
				upgrade to LEDs			
Linn	005 144W	13-144	2014	Upgrade lights from incandescent to LEDs	200,000	14,941	-93%
	000 11111	10 111	2011	Reason: Scope of work changed from complete	200,000	,.	0070
				upgrade to LEDs			
Lewis	063 911C	13-113	2014	Install new gate arms and gate mechanisms	200,000	108,069	-46%
2011.0	000 0110	10 110	2011	Reason: Actual cost lower	200,000	100,000	1070
St. Charles	068 778S	13-103	2014	Install new lights and gates	200,000	229,239	15%
				Reason: Actual cost higher			
Carroll	068 811P	13-91	2013	Install new lights and gates	200,000	156,601	-22%
				Reason: Actual cost lower			
Ray	068 948J	13-98	2014	Install new lights, gates and cantilevers	200,000	211,540	6%
				Reason: Cost to complete was within +/- 10 percent			
				of the estimate.			
Ray	068 955U	13-25	2013	Install new lights and gates	200,000	142,849	-29%
	000.05-5	10.01	0.51.5	Reason: Actual cost lower			
Ray	068 956B	13-24	2013	Install new lights, gates and cantilevers	200,000	185,431	-7%
				Reason: Cost to complete was within +/- 10 percent			
				of the estimate.			
Holt	070 156P	13-20	2013	Install new lights, gates and surface	200,000	292,487	46%
			<u> </u>	Reason: Actual cost higher			

Holt	070 160E	08-0035	2013	Install new lights, gates and surface	325,000	302,578	-7%
				Reason: Cost to complete was within +/- 10 percent of the estimate.			
Holt	070 163A	08-0021	2010	Install new crossbucks, stop signs and surface Reason: Actual cost lower	22,000	8,224	-63%
Monroe	072 686L	11-68	2012	Install new lights and gates  Reason: Actual cost lower	243,232	217,323	-11%
Monroe	072 687T	11-73	2013	Install new lights and gates Reason: Actual cost lower	407,208	334,981	-18%
Monroe	072 688A	11-69	2013	Install new lights and gates Reason: Actual cost lower	325,408	201,315	-38%
Monroe	072 689G	11-70	2013	Install new masts, gate mechanisms and surface Reason: Actual cost higher	105,960	117,164	11%
Monroe	072 690B	11-71	2013	Permanent closure  Reason: Cost to complete was within +/- 10 percent of the estimate.	7,500	7,500	0%
Monroe	072 691H	11-72	2013	Install new lights and gates Reason: Cost to complete was within +/- 10 percent of the estimate.	338,049	369,879	9%
Monroe	072 783V	11-67	2013	Install new lights and gates Reason: Actual cost lower	200,000	106,812	-47%
Lincoln	072 869E	13-62	2013	Upgrade lights from incandescent to LEDs Reason: Actual cost lower	25,000	5,072	-80%
Ralls	078 170M	12-42	2013	Upgrade lights from incandescent to LEDs Reason: Actual cost lower	50,000	17,960	-64%
Holt	083 706B	13-21	2013	Install new gate arms and gate mechanisms Reason: Actual cost lower	200,000	134,457	-33%
Buchanan	095 230N	13-120	2013	Permanent closure  Reason: Scope changed from signal upgrade to closure	200,000	7,500	-96%
Stoddard	436 611W	13-6	2013	Install new lights and gates Reason: Actual cost higher	200,000	232,097	16%
Cass	441 991R	11-29	2013	Install new lights and gates Reason: Actual cost lower	250,000	185,510	-26%
Cass	441 994L	12-5	2013	New lights and gates installation  Reason: Actual cost lower	200,000	130,947	-35%
Johnson	442 009G	13-31	2013	Install new lights and gates Reason: Cost to complete was within +/- 10 percent of the estimate.	200,000	189,941	-5%
Johnson	442 012P	11-26	2013	Install new lights and gates Reason: Actual cost lower	275,000	232,354	-16%
Johnson	442 037K	11-25	2013	Install new lights and gates Reason: Actual cost lower	275,000	205,435	-25%
Johnson	442 040T	11-24	2013	Install new lights and gates Reason: Actual cost lower	275,000	142,721	-48%

Johnson	442 065N	13-30	2013	Install new lights and gates Reason: Cost to complete was within +/- 10 percent	200,000	179,806	-10%
Johnson	442 072Y	12-20	2013	of the estimate.  Install new lights and gates	200,000	127,272	-36%
				Reason: Actual cost lower	·		
Pettis	442 089C	12-21	2013	Install new lights and gates Reason: Actual cost lower	200,000	102,364	-49%
Pettis	442 149J	13-28	2014	Install new lights and gates	200,000	221,637	11%
Pettis	442 151K	13-29	2014	Reason: Actual cost higher Install new lights and gates Reason: Actual cost higher	200,000	238,214	19%
Moniteau	442 194D	11-19	2013	Install new lights and gates Reason: Actual cost lower	250,000	140,113	-44%
Saline	442 384G	13-32	2013	Install new lights and gates  Reason: Actual cost lower	200,000	168,265	-16%
Saline	442 387C	13-27	2013	Install new lights and gates  Reason: Cost to complete was within +/- 10 percent of the estimate.	200,000	206,770	3%
Saline	442 398P	13-26	2013	Install new lights and gates Reason: Actual cost higher	200,000	239,350	20%
Saline	442 439S	13-33	2013	Install new lights, gates and cantilevers  Reason: Cost to complete was within +/- 10 percent of the estimate.	200,000	204,663	2%
Cooper	442 496F	13-101	2014	Install new lights and gates  Reason: Actual cost higher	200,000	231,623	16%
Cole	442 827R	11-18	2013	Install new lights and gates Reason: Actual cost lower	270,000	125,504	-54%
Jasper	443 241M	10-80	2013	Install new lights, gates and surface; roadway improvements at crossing  Reason: Actual cost higher	200,000	278,006	39%
Wayne	446 027T	13-53	2014	Install new lights and gates Reason: Actual cost lower	200,000	142,040	-29%
Butler	446 259H	13-2	2013	Install new lights and gates Reason: Actual cost higher	200,000	367,198	84%
Butler	446 286E	13-5	2013	Install new lights and gates  Reason: Cost to complete was within +/- 10 percent of the estimate.	200,000	207,286	4%
St. Francois	446 417F	13-56	2014	Install new lights, gates and cantilevers  Reason: Actual cost higher	200,000	294,500	47%
St Louis City	480 221A	11-11	2013	Upgrade lights from incandescent to LEDs  Reason: Actual cost lower	50,000	8,757	-82%
Ray	483 834N	13-94	2014	Install new lights and gates	180,000	181,185	1%
				Reason: Cost to complete was within +/- 10 percent of the estimate.			

St. Louis	596 256A	12-28	2014	Install new signal bungalow and circuitry;			
				interconnect warning devices with highway traffic signal	125,000	105,419	-16%
St. Louis	596 328B	14-4	2014	Reason: Actual cost lower  Install new signal bungalow, circuitry and upgrade			
St. Louis	390 320B	14-4	2014	lights from incandescent to LEDs  Reason: Actual cost lower	200,000	70,824	-65%
Grundy	605 598C	13-19	2013	Install new lights, gates and cantilevers Reason: Cost to complete was within +/- 10 percent of the estimate.	250,000	270,759	8%
Grundy	605 650E	13-18	2013	Install new lights and gates Reason: Actual cost lower	200,000	152,868	-24%
Perry	663 932C	13-54	2013	Install new lights, gates and cantilevers Reason: Actual cost higher	200,000	262,090	31%
Perry	663 933J	13-84	2013	Install new lights, gates and surface Reason: Cost to complete was within +/- 10 percent of the estimate.	200,000	206,689	3%
Greene	664 106E	13-12	2013	Install new lights and gates  Reason: Cost to complete was within +/- 10 percent of the estimate.	200,000	187,351	-6%
Greene	664 259H	12-46	2012	Install new crossbucks and stop signs Reason: Actual cost lower	2,000	132	-93%
Franklin	664 345E	13-104	2014	Install new lights and gates Reason: Cost to complete was within +/- 10 percent of the estimate.	200,000	194,896	-3%
Crawford	664 402R	13-39	2013	Install new lights and gates Reason: Actual cost lower	200,000	160,955	-20%
Iron	664 510M	12-35	2014	Remove warning devices Reason: Actual cost higher	1,667	3,768	126%
Crawford	664 523N	12-31	2014	Remove warning devices Reason: Actual cost higher	1,667	2,894	74%
Crawford	664 539K	12-30	2014	Remove warning devices Reason: Actual cost higher	1,667	2,894	74%
Crawford	664 547C	12-34	2014	Remove warning devices Reason: Actual cost higher	1,667	2,894	74%
Phelps	664 568V	13-100	2014	Install new lights and gates Reason: Actual cost higher	200,000	321,313	61%
Phelps	664 592W	13-38	2013	Install new lights and gates Reason: Actual cost higher	200,000	274,815	37%
Pemiscot	665 534E	13-60	2013	Install new lights, gates and cantilevers Reason: Actual cost lower	200,000	177,991	-11%
Pemiscot	665 547F	13-58	2013	Install new gate arms, gate mechanisms, LED lights and circuitry Reason: Actual cost lower	200,000	154,164	-23%
New Madrird	665 607M	13-59	2014	Install new cantilevers Reason: Actual cost lower	200,000	73,638	-63%
Scott	665 622P	11-46	2013	Install new lights, gates and surface Reason: Actual cost higher	200,000	223,942	12%

Scott	665 625K	11-47	2013	Install new lights and gates Reason: Actual cost higher	200,000	261,978	31%
Scott	665 627Y	12-22	2013	Upgrade lights from incandescent to LEDs  Reason: Actual cost lower	200,000	39,007	-80%
Scott	665 628F	11-61	2013	Upgrade lights from incandescent to LEDs Reason: Scope of work changed from complete upgrade to LEDs	200,000	17,442	-91%
Scott	665 651A	10-22	2013	Install new lights, gates and surface Reason: Cost to complete was within +/- 10 percent of the estimate.	200,000	207,618	4%
Iron	667 425H	12-32	2014	Remove warning devices Reason: Actual cost higher	1,667	4,326	160%
Iron	667 435N	12-33	2014	Remove warning devices Reason: Actual cost higher	1,667	3,768	126%
Texas	667 715R	13-57	2014	Install new lights and gates Reason: Actual cost lower	200,000	176,484	-12%
Howell	667 850J	13-110	2014	Install new lights and gates; roadway improvements at crossing  Reason: Actual cost lower	200,000	175,430	-12%
Lawrence	668 328C	13-131	2014	Install new lights, gates and surface Reason: Cost to complete was within +/- 10 percent of the estimate.	200,000	194,698	-3%
Barton	668 983E	13-51	2013	Install new lights and gates Reason: Actual cost higher	200,000	329,397	65%
Barton	669 012V	13-49	2013	Install new lights and gates Reason: Actual cost lower	200,000	147,956	-26%
Dade	669 781K	13-47	2013	Install new lights and gates Reason: Actual cost lower	200,000	151,614	-24%
Pulaski	673 047D	11-53	2013	Install new lights and gates Reason: Actual cost lower	200,000	165,531	-17%
Scott	673 074A	12-24	2013	Upgrade lights from incandescent to LEDs, install new surface  Reason: Actual cost lower	200,000	40,844	-80%
Laclede	673 208E	13-36	2013	Install new lights, gates and cantilevers Reason: Actual cost higher	200,000	231,873	16%
Greene	673 257T	14-5	2014	Increase preemption time Reason: The STIP estimate is for the entire lights, gates & cantilevers project. The preemption time increase is a part of this project.	500,000	30,909	-94%
Greene	673 275R	11-44	2013	Upgrade lights from incandescent to LEDs Reason: Scope of work changed from complete upgrade to LEDs	200,000	13,933	-93%
Greene	676 697U	13-139	2014	Permanent closure Reason: Cost to complete was within +/- 10 percent of the estimate.	25,000	25,000	0%
Stoddard	789 076M	13-11	2014	Install new lights and gates Reason: Actual cost lower	200,000	156,599	-22%
Stoddard	789 078B	13-10	2014	Install new lights and gates Reason: Actual cost higher	200,000	252,661	26%

•				RAIL TOTALS	\$18,086,359	\$15,225,208	-16%
				Reason: Actual cost higher			
Clay	916 974R	13-90	2014	Install new lights and gates	200,000	257,831	29%
				Reason: Actual cost lower			
Boone	913 234B	13-40	2014	Install new lights and gates	150,000	93,132	-38%
				Reason: Actual cost higher			
St Louis City	803 321B	11-09	2013	Install new bungalow, bell and recorder	50,000	71,468	43%
				of the estimate.			
				Reason: Cost to complete was within +/- 10 percent			
St. Louis	803 293A	11-8	2012	Install new lights, gates and cantilevers	175,000	168,506	-4%
				Reason: Actual cost higher			
Stoddard	789 114U	13-7	2013	Install new lights and gates	200,000	365,312	83%
				Reason: Actual cost higher			
Stoddard	789 112F	13-8	2013	Install new lights and gates	200,000	282,421	41%
				of the estimate.			
				Reason: Cost to complete was within +/- 10 percent			
Stoddard	789 099U	13-9	2013	Install new lights and gates	200,000	185,248	-7%

TRANSIT								
County	Transit Agency	Project / Purchase	Award Year	Project Description	STIP Estimate	Cost to Complete (*)	Percentage Difference	
				No Transit Projects completerd for SFY 2015				
				TRANSIT TOTALS	\$0.00	\$0.00	0%	

WATERWAYS							
County	Port Authority	Project / Purchase	Award Year	Project Description	STIP Estimate	Cost to Complete (*)	Percentage Difference
•	Port Authority of Kansas City	WCI14000011	2014	Rehabilitation and improvements to existing rail yard	177,833	177,833	0%
	Lewis County- Canton Port Authority	WCI14000161	2014	Maintenance to ferry barge	242,500	242,500	0%
	New Madrid County Port Authority	WCI14000101	2014	Land acquisition	597,520	597,520	0%
	Pemiscot County Port Authority	WCI14000111	2014	Extend rail spur	88,916	88,916	0%
	New Bourbon Regional Port Authority	WCI14000121	2014	Harbor excavation and raise entry roadway	444,583	444,583	0%
				WATERWAYS TOTALS	\$1,551,352	\$1,551,352	0%

FREIGHT	FREIGHT								
County	Entity	Project/Purchase No.	Award Year	Project Description	STIP Estimate	Cost to Complete (*)	Percentage Difference		
Greene	City of Springfield	FRE14000300	2014	Relocate West Wye rail switch	150,000	150,000	0%		
Jackson	Port Authority of Kansas City	FRE14000011	2014	Rehabilitation and improvements to existing rail yard	250,000	250,000	0%		
Jefferson	Jefferson County Port Authority	FRE14000071	2014	Dock improvements	150,000	150,000	0%		
Pemiscot	Pemiscot County Port Authority	FRE14000111	2014	Extend rail spur	300,000	300,000	0%		
				Freight TOTALS	\$850,000.00	\$850,000.00	0%		

AVIATION	AVIATION TOTALS:	\$25,429,507.00	\$22,179,587.00	-13%
RAIL	RAIL TOTALS	\$18,086,359.00	\$15,225,207.84	-16%
TRANSIT	TRANSIT TOTALS	\$0.00	\$0.00	0%
WATERWAYS	WATERWAYS TOTALS	\$1,551,352.00	\$1,551,352.00	0%
FREIGHT	FREIGHT TOTAL	\$850,000.00	\$850,000.00	0%
	DIVISION TOTALS	\$45,917,218.00	\$39,806,146.84	-13%

## Recommendations for Statutory or Regulatory Changes 21.795. 2(7) RSMo

The information in this section is in accordance with the following section of the reporting statute. "Specific recommendations for any statutory or regulatory changes necessary for the efficient and effective operation of the department;..." Section 21.795.2(7)

At its November 5, 2015 meeting, the Missouri Highways and Transportation Commission approved recommending statutory or regulatory changes for 2016 that would increase traffic safety by proposing primary enforcement of Missouri's current seat belt law and expanding the no texting while driving prohibition to all drivers and not just those drivers 21 years of age and younger.

The commission also approved proposing legislation to establish a waterways trust fund from dedicated general revenues to fund capital improvement projects for ports across the state.

Further, the commission approved exploring legislation to authorize innovative transportation technology on Missouri's roadways.

In addition, the commission and department stand ready to assist members of the Missouri General Assembly to promote transportation-related policies that benefit Missouri's traveling public.

# Expenditures by Source of Funds by District RSMo 21.795.2(8)

The information in this section is in accordance with the following section of the reporting statute. "(8) An accounting of the total amount of state, federal and earmarked federal highway funds expended in each district of the department of transportation; and..."Section 21.795.2(8), RSMo Supp. 2009.

The Missouri Department of Transportation (MoDOT) is divided into seven districts that cover the state and work closely with local organizations to provide transportation improvements. The Central Office, located in Jefferson City, provides management of statewide issues as well as general guidance, support, and leadership. Districts handle the details of local expenditures and are held accountable for results. Cash expenditures of state and federal highway funds by the department totaled \$1.89 billion in fiscal year 2015. This does not include expenditures by other state agencies.

# EXPENDITURES BY SOURCE OF FUNDS BY DISTRICT The FY15 expenditures by source of funds by District was prepared from the department's cash expenditures.

# FISCAL YEAR 2015 EXPENDITURES BY SOURCE OF FUNDS BY DISTRICT TOTAL AMOUNT OF STATE, FEDERAL AND EARMARKED FEDERAL HIGHWAY FUNDS EXPENDED IN EACH DISTRICT

RSMo. 21.795.2(8)

	Total	State Funds	Federal Funds	*Earmarked Federal Funds
<u>District</u> Northwest	\$ 114,535	\$ 64,546	\$ 49,989	\$ 22,615
Northeast	95,996	58,233	37,763	11,119
Kansas City	302,116	115,139	186,977	42,952
Central	167,193	90,103	77,090	12,041
St. Louis	359,480	144,421	215,059	19,351
Southwest	234,401	119,619	114,782	30,687
Southeast	155,323	91,623	63,700	11,926
Central Office**	458,143	443,264	14,879	9,979
Total	\$ 1,887,187	\$ 1,126,948	\$ 760,239	\$ 160,670

<sup>\*</sup>These funds are allocated for local transportation programs and are included in federal funds.

<sup>\*\*</sup>Funds expended by Central Office Divisions in support of, but not directly allocable to the Districts:

- System Delivery	44,666
- System Facilitation	73,669
- Organizational Support	13,671
- Escrow Refunds	1,196
- Retiree Medical State Share	13,951
- Bond and Accelerated Program Debt Service	<u>310,990</u>
Central Office Total	\$ <u>458,143</u>

## Design-Build Projects Progress in FY 2015

## Introduction

The information in this section is in accordance with the following section of the reporting statute.

Information in this section provides the progress on design-build projects currently in progress. As per Sec. 227.107, RSMo, MoDOT was given the authority for three pilot projects using the design-build project delivery technique: The New I-64, kcICON, and the Safe & Sound Bridge Improvement Program.

Subsequently, the statute was amended to give MoDOT the opportunity to enter into design-build contracts on no more than two percent of the total number of all state highway system projects awarded to contracts for construction from projects listed in the commission's approved statewide transportation improvement project for that state fiscal year. Authority to enter into design-build projects granted by this section shall expire on July 1, 2018, unless extended by statute.

Design-build is a delivery method that includes hiring one contracting team to complete the design work and build the highway improvement under one contract. MoDOT provides the project goals, budget and schedule and the contractor team completes the work. This technique has been used by other department s of transportation around the country and has been known to significantly save time and provide cost savings.

## The New I-64 -- St. Louis

## **COMPLETED**

This project – the largest, single highway construction project in MoDOT history – involved rebuilding 10 miles of Interstate 64 from west of Spoede Road in St. Louis County to Kingshighway Boulevard in St. Louis City, including about one-half mile of I-170 as it approaches the I-170/I-64 interchange. The \$535 million project was completed on Dec. 7, 2009 – three weeks early and \$11 million under budget.

## kcICON – Kansas City

## **COMPLETED**

The kcICON design-build project improved 4.7 miles of Interstate 29/35 in Kansas City from just north of Route 210 (Armour Road) to the northeast corner of the downtown Kansas City, MO. Freeway loop. The project included the replacement of the Paseo Bridge with a landmark Missouri River crossing – the new Christopher S. Bond Bridge. The project was completed in December 2010, on budget and six months ahead of schedule.

## Safe & Sound Bridge Improvement Program -- Statewide COMPLETED

More than 800 of Missouri's worst bridges were repaired or replaced under the Safe & Sound Bridge Improvement Program, which was completed in November 2012 – under its \$685 million budget and 14 months ahead of schedule.

## **Route 364 Upgrade Phase 3 -- St. Louis**

#### COMPLETED

In February 2013, the Missouri Highways and Transportation Commission selected the Page Constructors joint venture team as the design-build contractor to complete the final phase of Route 364 (Page Avenue). The \$118 million project to extend Route 364 from the end of Page Phase 2 at Route 94 and Mid Rivers Mall Drive to I-64/US Route 40/61 at Route N. Construction began in May 2013 and was completed in the fall of November 2014. The cost of the project was shared by MoDOT, St. Charles County and local municipalities.

## I-64 Daniel Boone Bridge over the Missouri River - St. Louis

In July 2012, the Missouri Highways and Transportation Commission selected the Walsh-Alberici joint venture team as the design-build contractor for the new I-64 Daniel Boone Bridge. The \$125 million project will build a new bridge to replace the 80-year old westbound bridge, and will also include removal of the 1935 existing westbound bridge, and build a new Chesterfield Airport Road interchange including connecting the North Outer Road to the westbound I-64 on ramp. The project will build a continuous westbound fourth lane from the Chesterfield Airport Road entrance ramp westbound to the Route 94 exit ramp. It will also add a shared use path on the new eastbound bridge connecting the KATY trail to the Monarch Levee Trail. Construction began in January 2013 with completion scheduled for December 2015.

## I-70 Bridges over Manchester Trafficway – Kansas City

In July 2013, The Missouri Highways and Transportation Commission selected the Clarkson Construction Company and HNTB team as the design-build contractor for the Manchester Bridge Project. MoDOT is replacing the I-70 bridges over Manchester Trafficway, the Blue River and the adjacent rail yard. As part of the project, MoDOT will replace the historic through-tied arch Route 40 bridge over the Blue River just north of I-70. Construction on the \$65 million design-build project began in February 2014 and will be complete by the end of 2015.

## Project Freeway: U.S. 60 Rogersville -- Southwest

In June 2014, the Missouri Highways and Transportation Commission selected Ozark Regional Road Constructors (Radmacher Brothers Excavating Company, Inc., Reynolds, Smith & Hills, Inc., CFS Engineers, Palmerton & Parrish, Inc., TREKK Design Group, LLC, and Hg Consult, Inc.) as the design-build contractor for Project Freeway.

The \$27 million project will focus on improving safety and moving traffic more efficiently along the U.S. Route 60 corridor in Rogersville by eliminating at-grade intersections and eliminating the traffic signals at the west junction of Business Route 60 and Route B/VV with U.S. Route 60. Construction began in September 2014 and is expected to be completed by December 2016.

## U.S. Route 69 Bridges – Kansas City

In July 2014, the Missouri Highways and Transportation Commission selected the American Bridge Company and Garver team as the design-build contractor for the U.S. Route 69 Bridges project.

The \$79 million project will replace the U.S. Route 69 Bridges over the Missouri River between Platte County, Missouri and Wyandotte, Kansas. The southbound bridge, commonly referred to as the Fairfax Bridge, was built in 1933. Its northbound companion, commonly referred to as the Platte Purchase Bridge, was built in 1957. Construction began in Fall 2014 and is to be completed by December 2016.

## **Interstate 70 Bridges – Central**

This design-build project will replace six bridges that carry Interstate 70 traffic at three locations in Columbia. These bridges are located at Business Loop 70/West Boulevard, Garth Avenue and Route 763/Rangeline Road. The project will also include intersection revisions and correction of clearance issues at Business Loop 70 and Route 763. The estimated project cost is approximately \$18 million and is funded in the current Statewide Transportation Improvement Program. In June, the Missouri Highways and Transportation Commission selected the Emery Sapp and Sons/Parsons team as the design-build contractor. Construction began in August and is expected to be completed in Fall 2016.

## **Route 141/I-44 – St. Louis**

The Route 141/I-44 design-build project will improve connections at the Route 141/Interstate 44 interchange and at Route 141 and Vance Road. The project also includes pavement improvements throughout the project limits. The \$18-20 million project is funded in the current Statewide Transportation Improvement Program. Procurement for the project began in Summer 2015. Proposals were due in November with selection of a design-build contractor expected in January 2016.