





Draft Statewide Transportation Improvement Program Public Comment Period May 5, 2021 – June 4, 2021

Email: STIPcomments@modot.mo.gov

Letters: Transportation Planning

Program Comments

PO Box 270

Jefferson City, MO 65102

Telephone: 1-888-ASK-MoDOT

(1-888-275-6636)

Table of Contents

Section

i	Table of Contents
ii	Missouri Highways and Transportation Commission and MoDOT Leadership
1	Customer Contact Information
2	Introduction, Public Involvement, and Reference Information
3	Scoping and Design Projects
4	2022 – 2026 Highway and Bridge Construction Schedule
5	Estimated Financial Summary for 2022 – 2026 Highway and Bridge Construction Schedule
6	Federal Programs
7	Multimodal Programs
8	Certification and Federal-Aid Project Oversight
9	Transportation Improvement Programs (TIPS)
10	MoDOT Operations & Maintenance Plan

Missouri Highways and Transportation Commission Members



Chair
Name: Michael T.
Waters, Jr.
Appointed: 03/03/2015
Term Ending:
03/01/2021
Political Party:
Republican



Vice-Chair Name: John W. Briscoe Appointed: 12/04/2015 Term Ending: 03/01/2021 Political Party: Democrat



Name: Gregg C. Smith Appointed: 12/06/2013 Term Ending: 03/01/2019 Political Party: Democrat



Name: Robert G. Brinkmann, P.E. Appointed: 09/08/2017 Term Ending: 03/01/2023 Political Party: Republican



Name: Terry L. Ecker Appointed: 09/08/2017 Term Ending: 03/01/2023 Political Party: Republican



Name: W. Dustin Boatwright Appointed: 09/28/2020 Term Ending: 03/01/2025 Political Party: Independent

MoDOT Leadership



Patrick McKenna Director

Patrick K. McKenna became MoDOT director on Dec. 7, 2015. He previously served as New Hampshire Department of Transportation deputy commissioner, a role that is chief financial. operating and legislative officer for the organization. He recently served a year as president of the American Association of State Highway and **Transportation Officials** and is also on the board of the Transportation Research Board.



Ed Hassinger Deputy Director/ Chief Engineer

Ed Hassinger, P.E., was named chief engineer of MoDOT on May 30, 2013, and added the title of deputy director in December 2018. He previously served as St. Louis district engineer for 12 years. He began his MoDOT career in 1984 as a design engineer in the Bridge Division. He's also worked as a traffic engineer, bridge maintenance engineer, assistant district engineer in St. Louis, and spent one year as the district



Eric Schroeter Assistant Chief Engineer

Eric Schroeter, P.E., was appointed assistant chief engineer in January 2019, after serving as state design engineer for fiveplus years. He has enjoyed a 27-year career at MoDOT in a variety of positions, including construction, operations and design at both the district and central office management levels. He was interim district engineer in the Central District prior to becoming state design engineer.



Brenda Morris Chief Financial Officer

Brenda Morris, CPA, was named chief financial officer in January 2019. Previously, she served as MoDOT's Financial Services/Resource Management Director since October 2007. She has been with the department for 22 years and in state government for 31 years.



Becky Allmeroth Chief Safety and Operations Officer

Becky Allmeroth, P.E., was named chief safety and operations officer in January 2019. She became the state maintenance engineer in June 2015, following six years as maintenance and traffic operations engineer in the St. Louis District. A 25-year MoDOT veteran, she started her career as a highway designer in Willow Springs. In 1996, she moved to the St. Louis District where she worked in planning, federal aid and traffic.

engineer in the Northeast District in Hannibal.



Lester Woods Chief Administrative Officer

Lester Woods has served as Interim Chief Administrative Officer since July 2019 and was permanently appointed to the position in April 2020. He previously served nearly 18 years as external civil rights director after a short stint in human relations at the University of Missouri.



Section 1 – Customer Contact Information

Missouri Department of Transportation Contact Information

Northwest District

Mr. Chris Redline, District Engineer 3602 North Belt Highway St. Joseph, MO 64506-1399

Tel.: 816-387-2350 Fax: 816-387-2359

Kansas City District

Mr. David Silvester, District Engineer 600 Northeast Colbern Road Lee's Summit, MO 64086-4712

Tel.: 816-622-6500 Fax: 816-622-0699

Central Office

Mr. Patrick K. McKenna, Director P.O. Box 270 Jefferson City, MO 65102-0270 Tel.: 1-888-ASK-MoDOT

Fax: 573-751-6555 www.modot.org

Transportation Planning

Mr. Eric Curtit, Transportation Planning Director P.O. Box 270

Jefferson City, MO 65102-0270

Tel.: 573-526-1374 Fax: 573-526-8052

Northeast District

Ms. Paula Gough, District Engineer 1711 South Highway 61 Hannibal, MO 63401-6051

Tel.: 573-248-2490 Fax: 573-248-2467

Central District

Ms. Machelle Watkins, District Engineer 1511 Missouri Boulevard

P.O. Box 718

Jefferson City, MO 65102-0718

Tel.: 573-751-3322 Fax: 573-522-1059

St. Louis District Mr. Tom Blair,

District Engineer 1590 Woodlake Drive Chesterfield, MO 63017-5712

Tel.: 314-275-1500 Fax: 314-340-4119

Southwest District

Mr. Steve Campbell, District Engineer 3025 East Kearney Street P.O. Box 868

Springfield, MO 65801-0868

Tel.: 417-895-7600 Fax: 417-895-7711

Southeast District

Mr. Mark Croarkin, District Engineer 2675 North Main Street

P.O. Box 160 Sikeston, MO 63801-0160

Tel.: 573-472-5333

Fax: 573-472-5351

Metropolitan Planning Organizations Contact Information

Capital Area Metropolitan Planning Organization

Mr. Sonny Sanders Director of Planning & Protective Services City of Jefferson

320 East McCarty Street Jefferson City, MO 65101-3198

Tel.: 573-634-6410

Fax: 573-634-6457

Email: ssanders@jeffcitymo.org

Columbia Area Transportation Study Organization

Mr. Tim Teddy Director of Planning and Development City of Columbia 701 East Broadway, City Building P.O. Box 6015

Columbia, MO 65205-6015

Tel.: 573-874-7239 Fax: 573-874-7546

Email: ttteddy@gocolumbiamo.org

East-West Gateway Council of Governments

Mr. Jim Wild Executive Director One Memorial Drive, Suite 1600 St. Louis, MO 63102-2451

Tel.: 314-421-4220 Fax: 314-421-6120

Email: Jim.Wild@ewgateway.org

Joplin Area Transportation Study Organization

Mr. Troy Bolander Planning & Community Development

Manager City of Joplin

602 South Main Street Joplin, MO 64801-2316 Tel.: 417-624-0820, ext. 510

Fax: 417-625-4738

Email: tbolande@joplinmo.org

Mid-America Regional Council

Mr. David Warm Executive Director 600 Broadway, Suite 200 Kansas City, MO 64105-1659

Tel.: 816-474-4240 Fax: 816-421-7758 Email: dwarm@marc.org

Northwest Arkansas Regional Planning Commission

Mr. Jeff Hawkins Executive Director 1311 Clayton Street Springdale, AR 72762 Tel.: 479-751-7125 Fax: 479-751-7150

Email: jhawkins@nwarpc.org

Ozarks Transportation Organization

Ms. Sara Fields Executive Director

2208 W. Chesterfield Blvd., Suite 101

Springfield, MO 65807 Tel.: 417-865-3042 Fax: 417-862-6013

Email: sfields@ozarkstransportation.org

St. Joseph Area Transportation Study Organization

Mr. Brady L. McKinley Assistant Director of Public Works &

Transportation

City of St. Joseph, City Hall 1100 Frederick Avenue St. Joseph, MO 64501-2377

Tel.: 816-271-4741 Fax: 816-271-5355

Email: bmckinley@stjoemo.org

Southeast Metropolitan Planning Organization

Mr. Alexander McElroy Executive Director 401 Independence Street Cape Girardeau, MO 63703

Tel: 573-339-6734 Fax: 573-339-6303

Email: amcelroy@CityofCapeGirardeau.org

Regional Planning Commissions Contact Information

Boonslick Regional Planning Commission

Mr. Chad Eggen Executive Director 111 Steinhagen P.O. Box 429

Warrenton, MO 63383-0429

Tel.: 636-456-3473 Fax: 636-456-2329

Email: ceggen@boonslick.org

Harry S Truman Coordinating Council

Mr. Gerritt Brinks Executive Director

407 S Pennsylvania Ave. Suite 204

Joplin, MO 64801-9502 Tel.: 417-385-7195 Fax: 417-649-6409 Email: gbrinks@hstcc.org

Email: hultzed

Mark Twain Regional Council of Governments

Ms. Cindy Hultz Executive Director 42494 Delaware Lane Perry, MO 63462-2129 Tel.: 573-565-2203 Fax: 573-565-2205

Email: hultzcog@rallstech.com

Bootheel Regional Planning and Economic Development Commission

Ms. Kelly Mitchell Executive Director 105 E. North Main Dexter, MO 63841-1770 Tel.: 573-614-5178 Fax: 573-614-5182

Email: kmitchell@bootrpc.com

Kaysinger Basin Regional Planning Commission

Ms. Sheridan Garman-Neeman Executive Director 221 N 2nd St. Clinton, MO 64735

Tel.: 660-885-3393 Fax: 660-885-4166

Email: Sgarman@kaysinger.com

Meramec Regional Planning Commission

Ms. Bonnie Prigge Executive Director 4 Industrial Drive

St. James, MO 65559-1689

Tel.: 573-265-2993 Fax: 573-265-3550

Email: BPrigge@meramecregion.org

Green Hills Regional Planning Commission

Ms. Corrine Watts Executive Director 1104 Main Street P.O. Box 28

Trenton, MO 64683-0028 Tel.: 660-359-5636 Fax: 660-359-3096

Email: corrine@ghrpc.org

Lake of the Ozarks Council of Local Governments

Ms. Linda Conner Executive Director P.O. Box 3553

Camdenton, MO 65020-3553

Tel.: 573-346-5692 Fax: 573-346-9686

Email: Linda.Conner@loclg.org

Mid-Missouri Regional Planning Commission

Mr. David Bock Executive Director 206 E. Broadway P.O. Box 140

Ashland, MO 65010-0140

Tel.: 573-657-9779 Fax: 573-657-2829

Email: davidbock@midmorpc.org

Regional Planning Commissions Contact Information

Mo-Kan Regional Council

Mr. Nic Hutchison Executive Director 224 No. 7th St.

St. Joseph, MO 64501-2309

Tel.: 816-233-3144 Fax: 816-233-8498 nic@mo-kan.org

Northeast Missouri Regional Planning Commission

Mr. Derek Weber Executive Director 121 S. Cecil Street P.O. Box 248

Memphis, MO 63555-0248

Tel.: 660-465-7281 Fax: 660-465-7163

Email: derekweber@nemorpc.org

Northwest Missouri Regional Council of Governments

Ms. Jerri Dearmont Executive Director 114 West 3rd Street

Maryville, MO 64468-2237 Tel.: 660-582-5121

Fax: 660-582-7264

Email: Jerri@nwmorcog.org

Ozark Foothills Regional Planning Commission

Ms. Crystal Jones Executive Director 3019 Fair Street

Poplar Bluff, MO 63901-7044

Tel.: 573-785-6402 Fax: 573-686-5467

Email: crystal@ofrpc.org

Pioneer Trails Regional Planning Commission

Mr. Norman Lucas Executive Director 802 S. Gordon St., Room 102

P.O. Box 123

Concordia, MO 64020-0123

Tel.: 660-463-7934 Fax: 660-463-7944

Email: Norm@trailsrpc.org

South Central Ozark Council of Governments

Mr. Cody Dalton Executive Director 4407 County Road 2340

P.O. Box 100

Pomona, MO 65789-0100 Tel.: 417-256-4226

Fax: 417-256-6188

Email: cdalton@scocog.org

Southeast Missouri Regional Planning and Economic Development Commission

Mr. Jeremy Tanz Executive Director 1 West St. Joseph Street

P.O. Box 366

Perryville, MO 63775-0366

Tel: 573-547-8357 Fax: 573-547-7283

Email: jtanz@semorpc.org

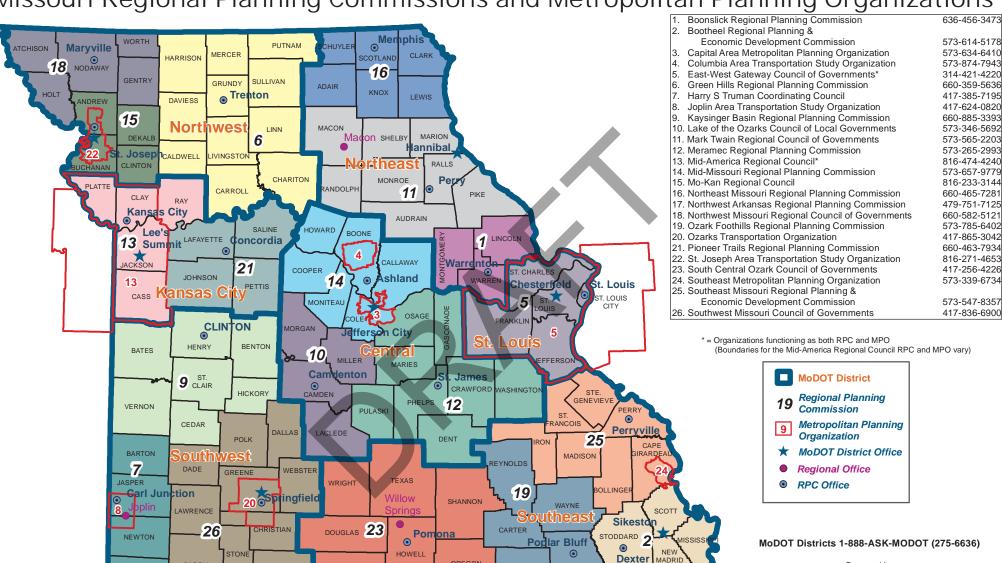
Southwest Missouri Council of Governments

Mr. Jason Ray Executive Director 901 S. National Avenue Springfield, MO 65897-0027

Tel.: 417-836-6900 Fax: 417-836-4146

Email: jasonray@missouristate.edu

Missouri Regional Planning Commissions and Metropolitan Planning Organizations



OREGON

RIPLEY

BUTLER

BARRY

MCDONALD

17

TANEY

OZARK

Prepared by Missouri Department of Transportation Transportation Planning www.modot.org

May 5, 2021





Section 2 – Introduction, Public Involvement, and Reference Information

Missouri Statewide Transportation Improvement Program

The state transportation system is a tremendous asset owned by the citizens of Missouri. A significant component of the state system is the 33,832 miles of roads and 10,397 bridges, both of which rank among the largest for any state in the nation. On average, Missouri drivers pay \$30 per month in fuel taxes and fees to fund the maintenance and improvements to this asset. Over the last 10 years, Missourians have invested in 4,333 projects totaling \$10.9 billion to maintain and improve the system. Looking forward, \$5.5 billion is estimated to be available for projects over the next five years for additional improvements.

Since transportation needs greatly outweigh funding available, the challenge is determining the optimal projects to fund that provide the greatest return on investment to taxpayers. Across every region of the state, feedback from Missourians has consistently prioritized maintaining the existing system as the highest priority. Other priorities include projects that improve safety

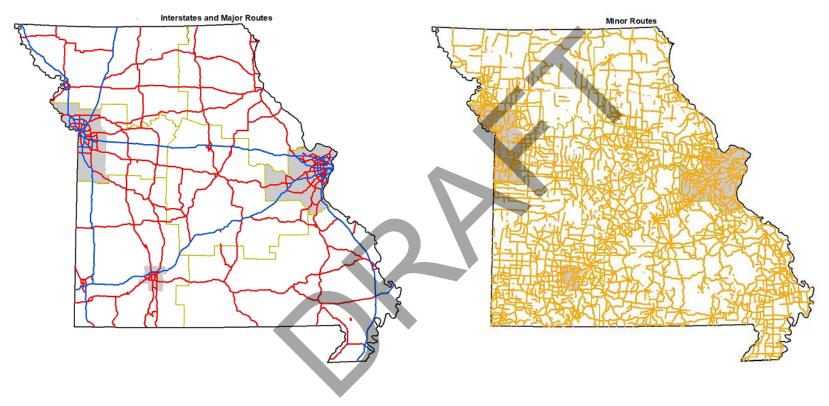
and reliability, spur economic growth and provide more transportation choices.

With the priority of maintaining the existing system, MoDOT has developed asset management plans for each district with the goal to maintain current pavement and bridge conditions. The asset management plans focus on preventive maintenance improvements to keep good roads and bridges in good condition. Research shows preventive maintenance solutions, such as cyclical overlays on roads in good condition, are the most cost-effective approach to taking care of road and bridge assets. If preventive maintenance investments were not made, the cost of improving the asset in poor condition can cost four to ten times more.

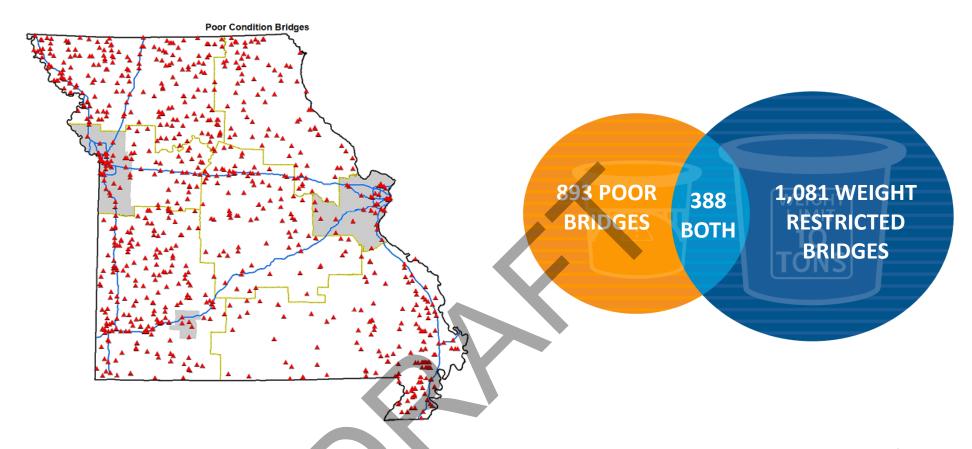
MoDOT continues to invest taxpayer money wisely. Over the last 10 years, MoDOT has delivered 4,333 projects worth \$10.9 billion. These projects were completed 7.5 percent under budget and 94 percent on time.

The projects in the 2022-2026 Statewide Transportation Improvement Program (STIP) deliver what taxpayers have asked for – take care of the existing system. While \$5.5 billion of available funding represents a significant investment, many regions will only have adequate funding to maintain current pavement and bridge conditions. While maintaining the status quo is not what Missourians desire, it is not prudent for the state to expand the transportation system in regions that struggle to take care of the existing system.

The first three years of available STIP funds are programmed to specific projects. The last two years are programmed at a level of one-half of forecasted available funds – thereby creating systemic fiscal constraint on a rolling five year basis. This approach provides MoDOT the ability to deliver programmed projects during the STIP horizon despite future uncertainty. From 2022 through 2024, the highway and bridge projects identified in Section 4 of this document are projected to provide adequate investments to ensure current conditions are maintained in each district. Specifically, planned projects include work on 2,112 lane miles of interstate pavements, 4,162 miles of major route pavements and 8,200 miles of minor route pavements during this timeframe of the STIP.



Of the 10,397 bridges in the state, 893 are currently in poor condition and an additional 1,081 are weight restricted. As bridges age, approximately 110 fall into poor condition each year. From 2022-2024, the STIP provides investments in approximately 685 bridges (over 17 million square feet) with the goal of keeping the state's number of poor condition bridges below 900.



In 2019, the Missouri General Assembly passed Gov. Mike Parson's FOCUS ON BRIDGES program in two phases. The first authorized \$50 million in general revenue to expedite the repair and replacement of 45 bridges that had already been identified as some of the state's top bridge priorities by local planning organizations. The second authorized \$301 million in bonding — to be repaid over seven years from general revenue — to repair or replace another 215 bridges that had been previously prioritized, contingent on Missouri receiving a federal INFRA Grant to replace the I-70 Missouri River Bridge at Rocheport. Missouri received an \$81.2 million INFRA Grant in July 2019, which triggered the first of two bond sales which occurred in November 2019.

During 2020, 101 Focus on Bridges projects were completed and many more will be completed in 2021.

Additionally in 2019, the General Assembly passed a transportation cost-share program, also a priority of Gov. Parson, which made \$50 million available for local community transportation priorities. In January 2020, the Missouri Highways and Transportation Commission approved the award of 19 projects totaling \$47.9 million under the program. In April 2020, the MHTC approved one additional project and the remaining \$2.1 million in available funds. Due to the funding uncertainty associated with the COVID-19 pandemic, notice to proceed on approximately \$46

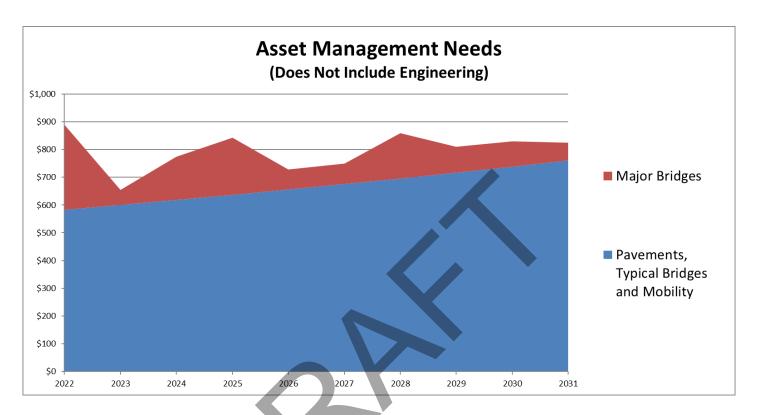
million of the initial \$50 million had been deferred until after July 1, 2020. Funding for those projects was restored in January 2021 as a result of redirected federal CARES Act monies.

Missouri also received a federal Competitive Highway Bridge Program grant in 2019 for the Fixing Access to Rural Missouri (FARM) Bridge Program totaling \$20.8 million. This program will help fund the replacement of bridges in the northern half of the state that are currently in poor condition, weight restricted, supported by timber pile and are one lane but carry two-way traffic. A design-build team to deliver the project is expected to be selected by the Commission in May 2021.

In addition to the STIP investments, MoDOT spends approximately \$550 million annually for system operations which includes Maintenance, Fleet, Facilities and Information Systems. The majority of those expenditures, approximately \$470 million, are for maintenance services performed by MoDOT employees, like plowing snow and mowing. But it also includes maintaining pavements on the state's lower-volume routes, many of which are not eligible for federal reimbursement. There is a large disparity in the lower-volume route conditions around the state and in order to close the gap, we are targeting funding to the worst conditions on minor and low-volume routes. The Asset Management Deficit program continues \$10 million per year in STIP allocation instituted by the Commission in 2017 to assist those districts that are unable to meet MoDOT's asset management goals. In addition, the Maintenance Asset Management Deficit program will address low-volume routes in poor condition maintained by our Department's operating budget. The allocation is \$15 million in FY2022 and FY2023 and \$12.5 million in 2024 and this allocation is for districts with low-volume route conditions less than the statewide average (see Section 10). The goal of both the Asset Management Deficit program and the Maintenance Asset Management Deficit program is to improve the pavement conditions of minor and low-volume routes so Missourians have similar driving experiences around the state. Approximately \$220 million is spent each year on pavements for various activities such as asphalt pavement repair, chip sealing, pot-hole patching, full-depth concrete pavement replacement and striping (see Section 10).

Each MoDOT district receives funding to invest in Missouri's transportation system. Since 2003, the Missouri Highways and Transportation Commission has used a formula (see Section 5) to distribute construction program funds for road and bridge improvements to each of its districts. The formula provides funding for safety improvements, asset management needs and system improvements.

MoDOT has adopted a statewide transportation asset management approach to make the best decisions with transportation investments. MoDOT's Asset Management Plan (AMP) is a crucial element in achieving MoDOT's strategic goal of keeping roads and bridges in good condition. The following link provides the asset management plan summary http://epg.modot.org/files/7/7a/121.5.1.1.1 current.pdf. The AMP is a rolling 10-year strategic framework for making cost-effective decisions about allocating resources and managing road and bridge system infrastructure. It is based on a process of monitoring the physical condition of assets and predicting deterioration over time and providing information on how to invest in order to meet asset management goals. The following chart demonstrates the asset management needs over the next ten years:



The AMP objective is to keep the state's transportation assets in good condition over the life cycle of those assets at the most practical cost. Based on current funding constraints, the goal of the AMP is to maintain existing pavement and bridge conditions. In the 2022-2026 STIP, MoDOT has programmed approximately \$3.0 billion in the first three years to move MoDOT towards the federal bridge and pavement performance targets.

MoDOT is committed to providing a safe transportation system by incorporating safety improvements through the STIP in order to reduce the number of fatalities and serious injuries on Missouri roadways. From 2016-2020, Missouri averaged 934 fatalities and 4,716 serious injuries each year from traffic crashes. In 2020, there were 991 traffic fatalities in Missouri, the most in Missouri since 2007. MoDOT, in conjunction with the Missouri Coalition for Roadway Safety, has developed a strategic highway safety plan that identifies emphasis areas and corresponding strategies for reducing fatalities and serious injuries. *Show-Me Zero*, takes a holistic approach to address safety by considering efforts across multiple disciplines, including education, public policy, enforcement, engineering, and emergency services. The plan identifies four key emphasis areas for improving safety on Missouri's roadways: occupant protection, distracted driving, speed and aggressive driving, and impaired driving. While the plan is comprehensive and includes strategies all Missourians can help implement, the STIP is particularly effective in implementing key engineering strategies identified in the plan. In the 2022-2026 STIP, MoDOT has programmed approximately \$152.8 million in the first three years to help move MoDOT towards the federal safety performance targets. To achieve the ultimate goal of 0 fatalities on Missouri roadways, this collective effort of roadway improvements and improved driver behaviors must remain a priority.

Missourians expect to get to their destinations on time, without delay regardless of their choice of travel mode. We coordinate and collaborate with our transportation partners throughout the state to keep people and goods moving freely and efficiently. We also maintain and operate the transportation system in a manner to minimize the impact to our customers and partners.

System performance on the Interstate and non-Interstate National Highway System (NHS) is measured and assessed using a combination of Federal Highway Administration's (FHWA) National Performance Management Research Data Set (NPMRDS) and other traffic data made available to the department. These data sets allow MoDOT to assess congestion, travel time reliability, and freight movement along the state's most heavily traveled roadways. Unreliable roadways are generally the result of variable events that adversely impact travel. Specifically, a high frequency of crashes or ongoing construction that block travel lanes can have significant impacts on the reliability of a roadway. Likewise, adverse weather and spikes in traffic volumes and for large events (concerts, sporting events, festivals) can also lead to unreliable conditions.

An overwhelming majority of STIP projects are designated for preserving the condition of the state's road and bridge conditions. However, where funding allows, MoDOT programs projects aimed at improving reliability throughout the state and reducing congestion on the busiest corridors. In some cases, this can mean individual construction projects aimed at improving the safety, capacity, and efficiency of a roadway. In addition, MoDOT funds system management and operations functions to help improve reliability. These functions include services such as Transportation Management Centers in St. Louis, Kansas City and Springfield, emergency response crews on the state's major highways, and intelligent transportation systems to provide customers with real-time information to increase the likelihood of a reliable trip. In the 2022-2026 STIP, MoDOT has programmed projects and services to move MoDOT towards the federal system reliability and congestion performance targets.

MoDOT has also developed a statewide freight plan to help the department make smarter decisions and investments to optimize Missouri's ability to move products throughout the state. The freight plan, updated in 2017, will help the state better prepare for necessary improvements to facilitate a reliable movement of goods well into the future. This plan is being updated again in 2021. In the 2022-2026 STIP, MoDOT has programmed projects to move MoDOT towards the federal freight performance target.

MoDOT is committed to improving air quality through modifying its operations, providing information to the public and employees, leading air quality improvements, managing congestion to reduce emissions, providing alternative choices for commuters and promoting the use of environmentally friendly fuels and vehicles. A Congestion Mitigation and Air Quality (CMAQ) Performance Plan, created by the East-West Gateway Council of Governments, helps direct the department and it's partners to make more informed decisions regarding the use of federal state, and local transportation air quality funding. In the 2022-2026 STIP, MoDOT has programmed approximately \$8.2 million in the first three years to move MoDOT towards the CMAQ performance targets.

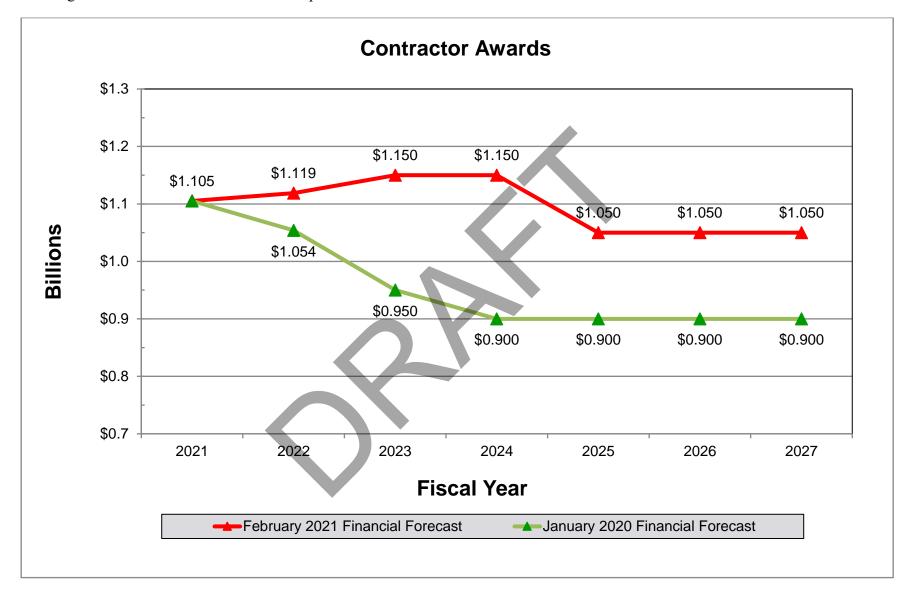
MoDOT continues to maximize available funds for transportation. The Missouri Highways and Transportation Commission's cost share program provides MoDOT and external partners the ability to pool resources and better leverage investment efforts to deliver transportation

improvements. The local funds leveraged for cost share projects increase available funds for transportation. The Commission allocated cost share funds of \$35 million for 2022, \$40 million for 2023 and \$45 million for 2024, and annually thereafter.

For the 2022-2026 period, the financial forecast relies heavily on deficit spending with the exceptions of 2023 and 2026 when Amendment 3 bond proceeds are received. Deficit spending will reduce the combined balance of the State Road Fund, State Road Bond Fund and State Highways and Transportation Department Fund from an estimated \$998.7 million on July 1, 2020 (the beginning of state fiscal year 2021) to \$350.9 million on June 30, 2027 (the end of state fiscal year 2027). Of the \$350.9 million projected to be in the state treasury at that time, \$295.9 million is the projected State Road Fund balance. Debt covenants and the Missouri Constitution require MoDOT to maintain one year of senior lien debt service in the State Road Fund. The debt service requirement for state fiscal year 2023, the final year of the senior lien debt service, is \$18.5 million. Additional cash is necessary in the State Road Fund for cash flow purposes.

This STIP was developed assuming a federal funding level consistent with the last year of the FAST Act and includes the federal surface transportation funding provided by the Coronavirus Response and Relief Supplemental Appropriations Act (CRRSAA), which was enacted on December 27, 2020. Other funding assumptions include redirected CARES Act monies and bond issuances in 2023 and 2026 to be repaid with dedicated motor vehicle sales tax revenue which is deposited in the State Road Bond Fund per the Amendment 3 legislation.

The following table demonstrates MoDOT's anticipated contractor awards:



In summary, Missourians enjoy access to a large transportation system that keeps us connected. Maintaining and improving the transportation system is expensive, but a most worthwhile investment. Through accountability, innovation and efficiency, MoDOT will do the best we can with what we have for as long as we can, keeping our commitment to preserve the \$57 billion Missourian's have invested in their transportation assets that have a replacement value of approximately \$125 billion.



Introduction

The Missouri Department of Transportation (MoDOT), in accordance with state and federal law, has prepared this Statewide Transportation Improvement Program (STIP), for state fiscal years (SFY) 2022 through 2026 (July 1, 2021, through June 30, 2026). The STIP is prepared annually and includes projects proposed for funding under the Fixing America's Surface Transportation (FAST) Act of 2015, FAA Reauthorization Act of 2018, and state revenue. Congress enacted the five-year FAST Act (P.L. 114-94) on December 4, 2015, which authorizes federal surface transportation funding for highways, highway safety, transit, freight, port and rail. In the 116th Congress, the FAST Act was extended by the Continuing Appropriations Act, 2021, and other Extensions Act (P.L. 116-159) for an additional year, while Congress works on a new federal surface transportation bill. The SFY 2022-2026 STIP meets all state and federal requirements and is fiscally constrained.

The STIP establishes work for a rolling five-year period of time. As each year is completed, the STIP is updated and a new year is added.

Public Involvement

Public involvement in project development and programming activities is a key element in gaining public acceptance critical to the success of any transportation improvement program. The recent multi-year federal transportation bills have emphasized the necessity of public involvement. In Missouri, the approach is primarily to seek involvement from four groups: metropolitan planning organizations, regional planning commissions, local officials and the general public. Through public involvement, all Missourians have a say in how transportation dollars are spent. The following link provides information on the public involvement process http://epg.modot.org/files/f/fe/121_Planning_Framework_2018.docx.

Metropolitan planning organizations represent urbanized areas with populations over 50,000. They are responsible for transportation planning within their regions. Regional planning commissions represent multi-county rural regions and are charged with coordinating functions of local governments, including transportation planning. The public is involved in the planning process in two ways: 1) through election of the local officials who comprise the regional planning commission and metropolitan planning organization boards of directors; and 2) through direct contact with MoDOT, metropolitan planning organizations, regional planning commissions or local officials. (See Section 1 for contact information regarding metropolitan planning organizations, regional planning commissions and MoDOT district offices.)

Public involvement for development of transportation improvements begins several years before the projects actually appear in the STIP.

Transportation planning consists of a series of decisions that direct the use of current and future available resources to accomplish Missouri's transportation goals. The current transportation planning process can be summarized in the following steps.

- 1. Develop Missouri's long-range transportation plan
- 2. Identify and prioritize needs
- 3. Develop solutions and design projects

4. Prioritize and select projects for the STIP's Highway and Construction Schedule

Develop Missouri's Long Range Transportation Plan

MoDOT's long-range transportation plan identifies the state's transportation vision for the next 20 years. The plan also identifies what the public expects of the state transportation system.

The Missouri Highways and Transportation Commission approved MoDOT's long-range transportation plan at the June 2018 Commission Meeting. The federally required plan, called "Missouri's 2018 Long-Range Transportation Plan," is designed to guide transportation decision-making throughout the state. It was developed after a one-month public engagement period that resulted in 7,716 participants and 5,377 comments. The survey was used to gather input about priorities for the future of Missouri's transportation system.

Based on the input received, five current goal areas should be a focus in the future: 1) take care of the transportation system and services we enjoy today; 2) keep all travelers safe, no matter the mode of transportation; 3) invest in projects that spur economic growth and create jobs; 4) give Missourians better transportation choices (more viable urban and rural transit, friendlier bike and pedestrian accommodations, improvements in rail, ports and airport operations); and 5) improve reliability and reduce congestions on Missouri's transportation system

The vision is Missouri's ideal transportation system, but without additional resources, MoDOT will not be able to deliver this vision.

The plan, including what Missourians said should be priorities over the next 20 years, can be found at www.modot.org/LRTP.

Identify and Prioritize Needs

There are many transportation problems, often called needs, on Missouri's transportation system. Identifying these needs is a continuous process and crucial for successful planning. For example, one need might be redesigning a high-crash location, such as an intersection; another need might be a location improvement that helps a new business move products more efficiently. There are two levels of needs identification, regional and statewide.

Statewide needs are identified formally through the long-range transportation planning process, and public outreach is done in conjunction with the long-range transportation plan development. These needs typically cross several county lines, and involve interstates and major highways.

MoDOT districts work with planning partners – such as local and regional elected and community officials, and representatives of the metropolitan planning organizations and regional planning commissions – throughout the year to identify regional transportation needs.

Prioritizing needs is the process of deciding which problems, from the list of identified needs, should be addressed first. This can be a difficult task given a wide variety of needs. Not only do needs have different subject matter – safety, maintenance or economic development – they have varying

time horizons. A structurally deficient bridge might be a more immediate need than a resurfacing project. However, simply being an immediate need does not guarantee a higher priority. These complicated decisions require a coordinated effort from many groups.

Needs prioritization is based on the goals in Missouri's long-range transportation plan. MoDOT districts work with planning partners to prioritize regional needs annually. Each region develops a program that first addresses its asset management goals of maintaining the current condition. If a region has funds remaining after programming the work needed to keep its system at its current condition, then other regional needs may be considered and prioritized.

Develop Solutions and Establish Scope

When the highest priority needs have been identified, they are evaluated to find the best solution to the problem based on engineering expertise, public input and financial considerations. Environmental impact is another factor that influences the development and selection of a solution. There are a variety of environmental reviews that must occur for the proposed solutions. Some solutions may be less desirable or eliminated from consideration due to the extent of the environmental impacts. After a solution is agreed upon, design plans are started.

Determining the cause of a problem is often more complicated than might be expected. For instance, a high incidence of crashes at a given intersection might be due to poor sight distances, weather conditions, signal timing, roadway geometry or even reckless driving. Identifying the primary reason or combination of reasons for the problem is key to developing effective solutions.

When a problem is identified, the natural tendency for any problem-solver is to immediately offer the solution. Effective planning requires developing many possible solutions in order to capture the most efficient and effective solution. MoDOT engineers and planners are experts at generating good solutions to transportation problems. MoDOT staff is even more effective when working with local and regional officials to generate the solutions. This process reveals issues and concerns that may not have previously been evident.

The public's involvement in defining needs and determining the appropriate solutions will take several forms. The public may actually initiate the investigation of needs by contacting MoDOT or its planning partners. The public, through its local officials, has representation in determining the best solution for the transportation need. As MoDOT develops public involvement plans for specific projects, the public will have further opportunity to review concepts and provide input.

Prioritize and Select Projects for Construction

Deciding which projects to do and when to do them is a complicated and often controversial matter. Gathering and discerning public input is crucial to realizing the full benefit of available funds for Missouri's transportation system. MoDOT relies on local and regional planning agencies for this process. The project prioritization processes are based primarily on data and serve as a starting place for determining the best candidates for funding.

Each region must first develop a program to reach its asset management goals. After a region demonstrates it can reach those goals, it may prioritize and fund other regional needs. The project prioritization processes include the following:

- Safety
- Taking care of the system / Asset Management
- Interstates and major bridges / Major Bridge
- Other regional needs / System Improvement

Projects are typically divided into three categories - high, medium and low - within each funding category. Each time projects are prioritized; existing projects not yet programmed for construction are re-evaluated.

Projects are prioritized against other projects in the same funding category. Smaller projects and those intended to take care of the existing system are compared with one another. And, once a region demonstrates it can meet its asset management goals, similar size regional projects may be prioritized against one another. MoDOT works with local and regional officials to determine the priority of the projects in each funding category. Projects on the high-priority project list are candidates for funding. The projects selected for funding are shown in Section 4.

Additionally, each of Missouri's nine metropolitan planning organizations (MPOs) located in Cape Girardeau (Southeast Metropolitan Planning Organization - SEMPO), Columbia (Columbia Area Transportation Study Organization - CATSO), Fayetteville-Springdale-Rogers AR (and a small part of McDonald County, MO) (Northwest Arkansas Regional Planning Commission - NWARPC), Jefferson City (Capital Area Metropolitan Planning Organization - CAMPO), Joplin (Joplin Area Transportation Study Organization - JATSO), Kansas City (Mid-America Regional Council - MARC), St. Joseph (St. Joseph Area Transportation Study Organization - SJATSO), St. Louis (East-West Gateway Council of Governments - EWGCOG) and Springfield (Ozarks Transportation Organization - OTO) prepares a Transportation Improvement Program (TIP) and a long-range metropolitan transportation plan (MTP) for its MPO area. These TIPs are the accumulation of federally funded projects proposed by their local governments and MoDOT. These projects are consistent with the MTP's goals and objectives. MoDOT uses public input received throughout the year to develop its submittal for the MPO's TIP. Each MPO has an approved public involvement plan for its respective area that allows for review and feedback from individual citizens, organizations, agencies and local area governments. Using public input as one of its decision factors, the MPO determines the projects in its area that will be programmed for construction.

These TIPs are incorporated by reference into the five-year STIP without modification. (See Section 9.)

Public Review Period

Comments from the public and the planning partners are considered throughout the year in an effort to maximize Missouri's resources. Based on public and engineering input, a draft of the STIP is published, followed by a 30-day public review period. During this public review period, the

STIP is available on MoDOT's web site at https://www.modot.org/statewide-transportation-improvement-program-stip. Citizens have the opportunity to provide comments by mail, e-mail or telephone (by calling 1-888-ASK-MODOT) to district representatives during this time period. MoDOT responds to the comments received through an acknowledgement or by providing additional information, depending on the nature of the comment. Most answers or acknowledgements are sent within five business days of receiving the comment. Some comments require more time for research before an answer can be provided. Changes are made, as appropriate, in response to comments before a final STIP is developed and presented to the Missouri Highways and Transportation Commission (MHTC) for approval. Input from this part of the process will be used to measure the effectiveness of the program and to begin making improvements on next year's program. The STIP becomes effective when approved by the MHTC as well as the FHWA and FTA.

Program Amendments

After the STIP has been approved, which typically occurs in July, project changes may occur. Projects may need to be added or revised because of unforeseen circumstances. These changes are referred to as amendments. The public involvement process for STIP amendments occurs prior to incorporating the project in the program. Public involvement for projects inside a MPO area will be coordinated by the MPO according to its approved TIP amendment process.

A seven-day public comment period is provided for all proposed amendments and administrative amendments to the STIP. Administrative modifications do not require a seven-day public comment period. All projects follow the public involvement processes and policies defined in MoDOT's planning framework.

The MHTC-approved STIP, and all STIP changes, are made available for viewing on the MoDOT website at https://www.modot.org/statewide-transportation-improvement-program-stip.

Reference Information

Administrative Amendment – Administrative amendments are project revisions involving the addition of federally-funded scoping projects, state-funded regionally significant scoping projects, hardship right of way purchases, emergency/urgent projects, major scope changes less than \$1 million and less than 25 percent, the splitting of general location projects into specific locations or the addition of right of way to construction projects already in the Statewide Transportation Improvement Program (STIP) with no net budget change (uninflated). Administrative amendments require Missouri Highways and Transportation Commission and Federal Highway Administration / Federal Transit Administration approval. The Missouri Highways and Transportation Commission has delegated authority to approve administrative amendments to the Chief Engineer. Administrative amendments occur between annual STIP updates.

Administrative Modification – Administrative modifications are project revisions involving the addition of state-funded non-regionally significant scoping projects, fiscally constrained changes to existing projects such as splitting or incorporating projects or changing fiscal years, minor scope changes, adding funding sources to projects, advance construction changes and technical corrections. Administrative modifications require Missouri Highways and Transportation Commission approval but not Federal Highway Administration (FHWA) / Federal Transit Administration (FTA) approval. However, administrative modifications are provided to FHWA and FTA for informational purposes. The Missouri Highways and Transportation Commission has delegated authority to approve administrative modifications to the Chief Engineer. Administrative modifications occur between the annual updates of the STIP.

Advance Construction – This is a mechanism that allows a project to be funded with state funds now and preserves a project's eligibility for federal reimbursement in the future.

Allocation – An administrative distribution of funds for federal-aid highway programs that are not distributed to states by a statutory formula.

Amendment – Amendments are project revisions involving the addition of new projects, deletion of existing projects, or a budget change exceeding \$1 million and greater than 25 percent to an existing project. Amendments require Missouri Highways and Transportation Commission and Federal Highway Administration / Federal Transit Administration approval. Amendments occur between the annual STIP updates.

Anticipated Fed Cat – Anticipated Federal Funding Categories include CMAQ, Earmark, NHFP, NHPP, STBG, and Safety. An anticipated federal funding category of "State" indicates no federal funds are anticipated to be used on the project. The anticipated federal category identifies the likely type of federal funding that will be used on the project.

Apportionment – The distribution of funds for federal-aid highways that are distributed to states by a statutory formula.

Appropriations Act – Action of a legislative body that makes funds available for expenditure with specific limitations as to amount, purpose, and duration. In most cases, it permits money previously authorized to be obligated and payments made, but for the federal-aid highway program

operating under contract authority, the appropriations act specifies amounts of funds that Congress will make available for the fiscal year to liquidate obligations.

Asset Management – A rolling 10-year strategic framework for making cost-effective decisions about allocating resources and managing road and bridge system infrastructure. It is based on a process of monitoring the physical condition of assets, predicting deterioration over time and providing information on how to invest in order to meet asset management goals.

At-Grade Intersection – This is an intersection of two or more roadways that provides for vehicular and pedestrian traffic movement on the same level of the riding surface.

Authorization Act – Substantive legislation that establishes or continues federal-aid programs or agencies and establishes an upper limit on the amount of funds for the programs.

BUILD - Better Utilizing Investments to Leverage Development Grant Program - The BUILD program provides dedicated, discretionary federal funding to invest in road, rail, transit and port projects that promise to achieve national objectives. Previously known as Transportation Investment Generating Economic Recovery, or TIGER Discretionary Grants, Congress has dedicated nearly \$7.9 billion for eleven rounds of National Infrastructure Investments to fund projects that have a significant local or regional impact.

CMAQ – Congestion Mitigation and Air Quality Improvement Program – Federal funds allocated to state and local governments for transportation projects and programs to help meet the requirements of the Clean Air Act.

Competitive Highway Bridge Program - These funds go toward highway bridge replacement or rehabilitation projects on public roads that demonstrate cost savings by bundling at least two highway bridge projects into a single contract.

Coronavirus Aid, Relief, and Economic Security (CARES) Act - The act provides economic stimulus to Americans in response to the economic fallout of the Coronavirus (COVID-19) pandemic.

Coronavirus Response and Relief Supplemental Appropriations Act (CRRSAA) – The act was signed into law on December 27, 2020, to help mitigate the financial impact of the COVID-19 pandemic.

COVID-19 – The Coronavirus disease (COVID-19) is an infectious disease caused by a new virus.

Culvert – This is a drainage structure constructed beneath the roadway. Box sections, pipes and arches are examples of various culvert shapes.

Deck – This is the portion of a bridge that provides the riding surface for vehicular and pedestrian traffic. The deck distributes loads to the superstructure elements.

Earmark – Federal funds dedicated to a specific project.

EDC – Every Day Counts – A federal program administered by FHWA.

Emergency Relief – Emergency Relief Program – This program provides funding to federal, state, and local highway agencies for repairs to damaged federal-aid highways and roads on federal lands resulting from natural disasters or catastrophic failures from an external cause.

Engineering – This is the work required to develop a project's scope and detailed design, as well as the inspection of a construction project.

Expansion Project – A transportation improvement that increases the capacity of the transportation system, such as new lanes, interchanges or bridges.

Expressway – This is a multilane, divided highway where access is allowed at public roads via at-grade intersections.

FAST Act – On December 4, 2015, Congress enacted the five-year Fixing America's Surface Transportation Act, which authorizes federal surface transportation funding for highways, highway safety, transit freight port and rail. In the 116th Congress, the FAST Act was extended by the Continuing Appropriations Act, 2021 and other Extensions Act (P.L. 116-159) for an additional year until September 30, 2021.

Federal-Aid Highways – Those roads which are eligible for federal funding under Title 23 of the United States Code, except roads classified as local or rural minor collector. Other exceptions apply to this general rule.

Fiscal Constraint – This is the demonstration that sufficient funds are reasonably expected to be available to cover the anticipated project costs within the five-year window of the STIP.

Fiscal Year – This is the 12-month period to which the annual STIP budget applies. The State of Missouri fiscal year is July 1 through June 30. The STIP fiscal year is July 1 through June 30. The federal fiscal year is October 1 through September 30.

FARM – Fixing Access to Rural Missouri Bridge Program – Missouri's program to utilize the Competitive Highway Bridge Program grant awarded in 2019 by the Federal Highway Administration.

FFOS – Funding From Other Sources – These are funds applied to a project that are from sources other than the funding distribution categories available for district use.

FHWA – Federal Highway Administration – This is the federal agency that provides financial and technical support for the construction, improvement and preservation of the highway system. FHWA implements a risk-based stewardship and oversight process that includes the identification of specific Projects of Division Interest (PoDI).

Flexible and Other / System Improvements – This is a STIP funding category which may be used for any type of system improvement, including safety, condition, or operational improvements. This funding category may also be used for capacity and expansion projects if a district has sufficient other funds to meet their asset management goals.

Focus on Bridges - A program to repair or replace several of the state's worst bridges. Projects are noted in Section 4 with a "FOCUS ON BRIDGES" watermark.

Freeway – This is a multilane, divided highway where access is provided only at grade-separated interchanges.

FTA – Federal Transit Administration – This is the federal agency that provides financial and technical assistance to local public transit systems.

Geometric Improvement – This is a roadway improvement other than a surface treatment, such as adding turn lanes or widening an intersection.

Governor's Transportation Cost Share Program – A program to build partnerships with local communities to pool efforts and resources to deliver road and bridge projects. This program is funded with a \$25 million general revenue appropriation from the General Assembly and redirected federal CARES Act monies.

HIP – Highway Infrastructure Program – This program allocated funding for road, bridge and other transportation improvements during the FAST Act.

Highway Trust Fund (HTF) – An account established by law to hold federal highway user taxes levied on motor fuels and various highway related products such as tires and heavy trucks. The HTF has two accounts: the Highway Account and the Mass Transit Account.

INFRA – Infrastructure for Rebuilding America Grant Program – This program provides dedicated, discretionary federal funding for projects that address critical issues facing our nation's highways and bridges.

Interchange – This is where two or more roadways meet. An interchange has two or more roadways that provide for the movement of traffic on different levels (grade separated).

Intersection – This is where two or more roadways meet. An at-grade intersection has two or more roadways that provide for traffic movement on the same level.

Lane – This is the travel path of one vehicle on a roadway and usually delineated by a dashed or solid stripe.

Let – This means to advertise projects and take bids from contractors to perform the work.

Long-Range Transportation Plan (LRTP) – This is a multimodal transportation plan covering a period of at least 20 years developed through the statewide transportation planning process.

Major Bridge – A major bridge is any bridge with a total length of at least 1,000 feet. There are about 200 major bridges in Missouri, located mainly over larger lakes, rivers and interchanges.

Major Bridge Funds – A STIP funding category focused on improving the condition of bridges longer than 1000 feet.

Major Highway System – This system includes all of Missouri's most traveled roads. It consists of approximately 5,500 miles that carry nearly 80 percent of the state's traffic. Approximately 95 percent of Missouri residents live within 10 miles of these roads.

MAP-21 – On July 6, 2012, President Obama signed into law the Moving Ahead for Progress in the 21st Century Act of 2012, which authorized the federal surface transportation programs for highways, highway safety and transit for the two-year period from 2013 through 2014. MAP-21 was extended through most of 2015.

Metropolitan Transportation Plan (MTP) – This is a multimodal transportation plan covering a period of at least 20 years developed through the MPO transportation planning process.

Minor Highway System – This system includes any road that is not on the Major Highway System. This system consists of approximately 28,000 miles, which carry nearly 20 percent of the state's traffic. These roads are often referred to as farm-to-market roads in the state's rural areas.

MPO – Metropolitan Planning Organization – This is the entity responsible for transportation planning in urbanized areas with populations greater than 50,000. The nine MPO's in Missouri serve the Cape Girardeau (Southeast Metropolitan Planning Organization), Columbia (Columbia Area Transportation Study Organization), Fayetteville-Springdale-Rogers AR and a small part of McDonald County, MO (Northwest Arkansas Regional Planning Commission), Jefferson City (Capital Area Metropolitan Planning Organization), Joplin (Joplin Area Transportation Study Organization), Kansas City (Mid-America Regional Council), St. Joseph (St. Joseph Area Transportation Study Organization), St. Louis (East-West Gateway Council of Governments) and Springfield (Ozarks Transportation Organization) metropolitan areas. Also see TMA.

National Highway System (NHS) – This is a system of major highway networks established by the federal government that includes interstate routes, most urban and rural principal arterials, the defense strategic highway network and strategic highway connectors.

NEPA – National Environmental Policy Act.

NHFP – National Highway Freight Program – This program was created with the FAST Act, and provides funding for projects included in the State Freight Plan.

NHPP – National Highway Performance Program – This is one of several categories of federal transportation funds and can be used for road, bridge, or other improvements. This category was created in MAP-21 and incorporates the former federal categories of National Highway System, Bridge and Interstate Maintenance.

Obligation – The federal government's legal commitment (promise) to pay or reimburse a state or other entity for the federal share of a project's eligible costs.

Obligation Limitation – A restriction or "ceiling" on the amount of federal assistance that may be promised (obligated) during a specified time period. This is a statutory budgetary control that does not affect the apportionment or allocation of funds. Rather, it controls the rate at which the funds may be used.

ONEDOT – The Federal Highway Administration and Federal Transit Administration are referred to collectively as ONEDOT.

Outlays – Actual cash (or electronic transfer) payments made to the state or other entity to pay the entity for eligible costs incurred. Outlays generally are provided as work progresses for the federal share for approved highway program activities.

Passenger Rail Investment and Improvement Act (PRIIA) – On Oct. 16, 2008, President George W. Bush signed the Passenger Rail Investment and Improvement Act. PRIIA reauthorized the National Railroad Passenger Corporation, better known as Amtrak, and strengthened the US passenger rail network by tasking Amtrak, the U.S. Department of Transportation (US DOT), Federal Railroad Administration (FRA), States and other stakeholders in improving service, operations and facilities for fiscal years 2009 through 2013. PRIIA was extended through 2015 and is currently included within the FAST Act.

Payment – This means a project will not be let. Projects are noted in Section 4 with a "Payment" watermark.

Performance-Based Planning and Programming (PBPP) - Refers to the application of performance management within the planning and programming processes of transportation agencies to achieve desired performance outcomes for the multimodal transportation system. This includes a range of activities and products undertaken by a transportation agency together with other agencies, stakeholders and the public as part of a 3C (cooperative, continuing and comprehensive) process.

Planning Framework – Since 2004, this is MoDOT's process of involving the general public and planning partners, which represent regions of the state, and local areas, in the identification and prioritization of transportation needs and projects.

Primary Funding Category – Primary Funding Categories include Taking Care of the System, Statewide Interstate & Major Bridge, Safety, Statewide Safety and Flexible & Other. These are MoDOT categories, not federal categories, and indicate the type of MoDOT funds that are used for the project.

Programmed – This means a project has right of way and/or construction funds committed for expenditure within the five state fiscal years of the Statewide Transportation Improvement Program.

Projects of Division Interest (PoDI) – Individual projects for which project-specific risks are identified and reviewed as part of FHWA's stewardship and oversight process. A listing of the programmed PoDI projects can be viewed in the Engineering Policy Guide in 123.1.1 http://epg.modot.org/index.php/Category:123 Federal-Aid Highway Program#123.1.1 FHWA Oversight - National Highway System

Reconstruction – This is a type of improvement designed to replace the existing roadway or bridge when it has reached the end of its useful life. Reconstruction is often accompanied by improvements to the highway's functional and operational capacity.

Regionally Significant Project - This is a transportation project on a facility that serves regional transportation needs (such as access to and from the area outside the region; major activity centers in the region; major planned developments such as new retail malls, sports complexes or employment centers; or transportation terminals) and would normally be included in the modeling of the metropolitan area's transportation network. At a minimum, this includes all principal arterial highways and all fixed guide way transit facilities that offer a significant alternative to regional highway travel.

Rehabilitation – This is a type of improvement designed to preserve and extend the service life and enhance the safety of an existing roadway or bridge when total replacement is not warranted.

Resurfacing – This type of improvement installs a new layer of material over an existing pavement.

Right of Way – This is land or property used specifically for transportation purposes.

RPC – Regional Planning Commission – A local body of governments that provide coordinated planning efforts in developing various regional and local transportation plans.

Safe and Sound Bridge Improvement Program – This was an initiative to improve 802 bridges throughout the state by Dec. 31, 2013. A team of contractors and designers was selected to replace more than 550 bridges as part of a single design-build package. The remaining bridges were rehabilitated using a modified design-bid-build approach.



SAFETEA-LU – On Aug. 10, 2005, President George W. Bush signed the Safe, Accountable, Flexible, Efficient Transportation Equity Act: A Legacy for Users (SAFETEA-LU). SAFETEA-LU authorized the federal surface transportation programs for highways, highway safety and transit for the five-year period from 2005 through 2009. SAFETEA-LU was extended through mid-2012.

Safety Funds – A federal and STIP funding category for eligible safety related activities, with a goal of reducing traffic crashes.

Scoping and Design – The early stages of a potential construction project. See Section 3 of the STIP for more information, and for scoping and design project lists.

Secondary Funding Category – Secondary Funding Categories include Enhancements, Low-Type Resurfacing, ADA Transition Plan, Preventive Maintenance, Regional, Rehabilitation and Reconstruction, Routine Maintenance, Safety, Thin Lift Overlay and Urban Safety. The Secondary Funding Category indicates the type of work to be accomplished with the project.

State Funds – State revenue generated through Missouri taxes, licenses, permits and fees.

Statewide Interstate and Major Bridge Funds – A STIP funding category focused on improving the condition of interstates and bridges longer than 1000 feet.

STBG – Surface Transportation Block Grant Program – This is one of several categories of federal transportation funds and can be used for road, bridge or other improvements. Prior to the FAST Act, this program was known as the Surface Transportation Program.

STIP – Statewide Transportation Improvement Program –The STIP is MoDOT's fiscally-constrained short-term capital programming document that is used to implement MoDOT's statewide transportation plan. It translates the policies, strategies and directions of the plan into specific decisions on transportation project scoping, preliminary design, construction contract awards and investments in special federal programs during the STIP five-year horizon period. Projects in Section 4 of the STIP are commitments.

STSFA – Surface Transportation System Funding Alternatives – A federal program administered by FHWA.

Substructure – This is the abutments, piers or other bridge elements built to support the bridge superstructure. The substructure transfers loads from the superstructure to the ground.

Superstructure – This is the portion of a bridge that supports the bridge deck and traffic loads. The superstructure transfers these loads to the bridge substructure. Examples of superstructure types include trusses, concrete I-beams and steel I-beams.

Taking Care of the System / Asset Management – A STIP funding category focused on maintenance or preservation-type improvements that preserve the existing transportation system.

TEA-21 – The U.S. Congress passed the Transportation Equity Act for the 21st Century (TEA-21) on June 9, 1998. It provided authorizations for highways, highway safety and mass transit for six years. TEA-21 expired September 30, 2003.

TIGER – Transportation Investment Generating Economic Recovery – A federal discretionary program administered by FHWA from 2009-2017.

TIP – Transportation Improvement Program – The TIP is the MPO's fiscally-constrained short-term capital programming document that is used to implement the MPO's metropolitan transportation plan. It translates the policies, strategies and directions of the plan for the metropolitan planning area into specific decisions on transportation projects and investments during the TIP four-year horizon period.

TMA – Transportation Management Area – This is the entity responsible for transportation planning in urbanized areas with populations greater than 200,000. Missouri's four TMAs serve the Kansas City (Mid-America Regional Council), St. Louis (East-West Gateway Council of Governments), Springfield (Ozarks Transportation Organization) and Fayetteville-Springdale-Rogers, Arkansas metropolitan areas, which include a small part of McDonald County in southwest Missouri (Northwest Arkansas Regional Planning Commission).

Work Zone – This is a designated area where highway construction or maintenance is taking place.





Section 3 – Scoping and Design Projects

The purpose of this section is to identify potential future highway and bridge projects. These projects may be in the evaluation stage, which is called project scoping, or may be further along in the preliminary design process. **Projects listed in this section are not commitments to construct or implement an improvement.** These commitments won't be made until the NEPA process is completed. These projects are being included in the STIP for the scoping or preliminary design phase only, and subsequent phases have not yet been determined or are beyond the STIP horizon period.

After needs have been identified and prioritized, the higher priority needs are included in this section. Next, a core team is formed, comprising personnel from various MoDOT departments. The core team investigates the problem or concern. The core team develops several solutions that may be either short term or long term. Some problems have no transportation or construction solution and instead may require public education or assistance through law enforcement.

Once a solution is selected, additional preliminary design work occurs. Design progresses up to a point at which MoDOT is confident the solution will properly address the problem or concern and of the improvement's cost. The potential project moves into the next stage of the planning framework, which is the prioritization and selection of projects for construction. Projects that have been prioritized and selected for construction are listed in the construction program (see Section 4.) Only the construction projects in Section 4 represent a commitment by MoDOT to build the project.

Please see Section 2 for additional discussion regarding how a need becomes a project through the planning framework process of identifying and prioritizing needs, to developing solutions, to prioritizing and selecting projects for construction.

The amount of time a potential project spends in the scoping and design phase varies. Some potential projects are more complex than others, and they might remain in the scoping and design phase for several years. This is especially true for projects such as Missouri and Mississippi River bridge replacements, new roadway construction, or converting a two-lane road to a four-lane road. Some projects could be added to the construction program (see Section 4) in future STIP amendments, either using existing capacity shown in Section 5, or if additional funding becomes available.



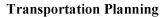


L			YEAR PROJECT	
		Prior Prog.	7/2021- 6/2022	7/2022- 6/2026
County: Andrew Route: BU 71 Job No: 1S3453 Anticipated Federal Category: STBG	Scoping for intersection improvements 2.3 miles north of I-29 near Savannah. AC-State State Local 16 4 0 Future Cost: 301 - 1,000	0	10	10
County: Atchison Route: US 136 Job No: 1P3397 Anticipated Federal Category: NHPP	Scoping for bridge improvements over I-29 west of Rte. 275 in Rockport. Project involves bridge A2379. Fed State Local 4 1 0 Future Cost: 1,001 - 2,000	1	3	2
County: Atchison Route: US 136 Job No: 1P3403 Anticipated Federal Category: NHPP	Scoping for pavement improvements from east of Rte. M to Rte. 71. Fed State Local 4 1 0 Future Cost: 2,001 - 5,000	0	3	2
County: Atchison Route: US 136 Job No: 1P3404 Anticipated Federal Category: NHPP	Scoping for pavement improvements from east of I-29 to Tarkio River. Fed State Local 4 1 0 Future Cost: 2,001 - 5,000	2	3	2
County: Atchison Route: MO 46 Job No: 153220 Anticipated Federal Category: STBG	Scoping for pavement improvements from Rte. 59 in Fairfax to Rte. 113 in Nodaway County. AC-State State Local 1 0 Future Cost: 1,001 - 2,000	5	3	2
County: Buchanan Route: US 169 Job No: 1P3369 Anticipated Federal Category: Safety	Scoping for intersection improvements at Woodbine Road and County Line Road 0.5 mile east of I-29 in St. Joseph. Fed State Local 8 2 0 Future Cost: 1,001 - 2,000	35	5	5
County: Buchanan Route: US 169 Job No: 1P3370 Anticipated Federal Category: Safety	Scoping for intersection improvements at Riverside Terrace 0.6 mile east of Rte. AC south of St. Joseph. Fed State Local 8 2 0 Future Cost: 2,001 - 5,000	51	5	5
County: Buchanan Route: US 169 Job No: 153455 Anticipated Federal Category: NHPP	Scoping to repair damaged culvert 0.1 mile south of Karnes Road in St. Joseph. AC-State State Local 16 4 0 Future Cost: 301 - 1,000	0	10	10
County: Buchanan Route: IS 229 Job No: 1I3053 Anticipated Federal Category: NHPP	Environmental study between Rte. 59 (St. Joseph Ave.) and Rte. 36, including the elevated bridge in downtown St. Joseph. Project involves twin bridges A2225. Fed State Local 320 80 0 Future Cost: 10,001 - 15,000	1,522	400	0






		1	YEAR PROJECT	
		Prior Prog.	7/2021- 6/2022	7/2022- 6/2026
County: Buchanan Route: US 59 Job No: 1P3452 Anticipated Federal Category: NHPP	Scoping for intersection improvements at Rte. 752 and Rte. U in St. Joseph. AC-State State Local 100 25 0 Future Cost: 2,001 - 5,000	0	75	50
County: Buchanan Route: RT DD Job No: 1S3205 Anticipated Federal Category: NHPP	Scoping for bridge improvements over Jenkins Creek and East Fork Bee Creek, 4.4 miles east of Rte. E near Gower. Project involves bridges A2581 and A2582. Fed State Local 4 1 0 Future Cost: 1,001 - 2,000	8	3	2
County: Carroll Route: RT JJ Job No: 153398 Anticipated Federal Category: NHPP	Scoping for bridge improvements over Wekenda Creek 2.7 miles north of Rte. DD near Norborne. Project involves bridge N0826. Fed State Local 4 1 0 Future Cost: 1 - 300	2	3	2
County: Clinton Route: MO 116 Job No: 1P3454 Anticipated Federal Category: NHPP	Scoping for bridge and intersection improvements at I-35 near Lathrop. Project involves Bridge A1058. Fed State Local 16 4 0 Future Cost: 1,001 - 2,000	0	10	10
County: Clinton Route: US 169 Job No: 1P3371 Anticipated Federal Category: Safety	Scoping for intersection improvements at Rte. Z, 1.2 miles north of Trimble. Fed State Local 8 2 0 Future Cost: 1,001 - 2,000	0	5	5
County: Daviess Route: MO 190 Job No: 153159 Anticipated Federal Category: NHPP	Scoping for bridge improvements over Clear Creek, 0.3 mile east of Rte. V near Lock Springs. Project involves bridge S0442. Fed State Local 16 4 0 Future Cost: 301 - 1,000	3	10	10
County: Dekalb Route: US 36 Anticipated Federal Category: NHPP	Scoping for ramp and signal improvements at I-35 interchange in Cameron. Fed State Local 8 2 0 Future Cost: 301 - 1,000	0	5	5
County: Dekalb Route: US 69 Anticipated Federal Category: Safety	Scoping for intersection improvements at Rte. EE 0.9 mile north of Rte. 36 near Cameron. Fed State Local 8 2 0 Future Cost: 301 - 1,000	0	5	5





	STATE FISCAL YEAR PROJECT BUDGETING (ENGINEERING)
	7/2021- 7/2022- Prior Prog. 6/2022 6/2026
l	Project involves bridges S0385 and S0386. Fed State Local 4 1 0 Future Cost: 301 - 1,000
County: Grundy Route: RT E Job No: 1S3401 Anticipated Federal Category: NHPP	overments over Medicine Creek 0.2 mile east of Laredo. Project involves bridge X0153. Fed State Local 4 1 0 Future Cost: 1,001 - 2,000
Route: US 136 Job No: 1P3327 Anticipated Federal Category: NHPP	ovements over I-35 in Bethany. Project involves bridge A0698. AC-State State Local 4 1 0 Future Cost: 301 - 1,000
County: Harrison Route: RT N Job No: 1S3217 Anticipated Federal Category: NHPP Scoping for bridge i involves bridge A24	Fed State Local 1 O Future Cost: 301 - 1,000
County: Linn Route: RT B Job No: 153400 Anticipated Federal Category: NHPP	ovements over Parson Creek 0.6 mile west of Rte. 139. Project involves bridge A1802. Fed State Local 4 1 0 Future Cost: 301 - 1,000
County: Livingston Route: US 36 Anticipated Federal Category: NHPP Scoping for intersection in the second	improvements at Rte. B near Wheeling. 0 10 10 AC-State State Local 16 4 0 Future Cost: 301 - 1,000
County: Livingston Route: US 65 Job No: 1P3410 Anticipated Federal Category: NHPP Scoping for pavement of pavemen	Provements from south of Rte. 190 to Rte. 36. Fed State Local 4 1 0 Future Cost: 1,001 - 2,000
County: Mercer Route: RT E Job No: 1S3448 Anticipated Federal Category: NHPP	ovements over West Honey Creek 0.6 miles east of Rte. Y. Project involves Bridge S0371 Fed State Local 16 4 0 Future Cost: 1,001 - 2,000
County: Nodaway Scoping for pavement Route: US 71 Job No: 1P3228 Anticipated Federal Category: NHPP	reprovements from the Iowa State line to Rte. 148 near Maryville. Fed State Local 8 2 0 Future Cost: 2,001 - 5,000





L			YEAR PROJECT	
		Prior Prog.	7/2021- 6/2022	7/2022- 6/2026
County: Nodaway Route: US 71 Job No: 1P3322 Anticipated Federal Category: NHPP	Scoping for pavement improvements in the northbound lanes from south of Rte. A to north of Rte. A near Pumpkin Center and in the southbound lands from Rte. A to Rte. B in Andrew County. AC-State State Local 1 0 Future Cost: 1 - 300	4	3	2
County: Sullivan Route: RT OO Job No: 153407 Anticipated Federal Category: NHPP	Scoping for bridge improvements over Locust Creek 4.5 miles north of Milan. Project involves bridge N0973. Fed State Local 4 1 0 Future Cost: 301 - 1,000	2	3	2
County: Sullivan Route: RT T Job No: 153449 Anticipated Federal Category: NHPP	Scoping for bridge improvements over East Locust Creek 8.8 miles south of Milan. Project involves Bridge T0928. Fed State Local 4 0 Future Cost: 1,001 - 2,000	0	10	10
County: Various Route: Various Job No: 1P3443 Anticipated Federal Category: State	Surveying for various needs in the Northwest District. Fed State Local 0 50 Future Cost: 0	0	50	0
County: Various Route: Various Job No: 153440 Anticipated Federal Category: STBG	Scoping for bridge improvements at various locations in the Northwest District. on various bridges across the Northwest District. AC-State State Local 2 0 Future Cost: 5,001 - 10,000	0	5	5
County: Various Route: Various Job No: 153441 Anticipated Federal Category: STBG	Scoping for pavement improvements at various locations in the Northwest District. AC-State State Local 8 2 0 Future Cost: 5,001 - 10,000	0	5	5
County: Worth Route: MO 46 Job No: 153451 Anticipated Federal Category: NHPP	Scoping for bridge improvements over Marlowe Branch 0.6 mile east of Rte. Y. Project involves Bridge J0024. Fed State Local 16 4 0 Future Cost: 1,001 - 2,000	0	10	10
County: Worth Route: RT W Job No: 153450 Anticipated Federal Category: NHPP	Scoping for bridge improvements over West Fork of Grand River 0.4 mile east of Rte. B. Project involves Bridge X0142. Fed State Local 16 4 0 Future Cost: 1,001 - 2,000	0	10	10
	AC-State Fed State Local 176 508 221 0 District Engineering Total:	1,660	697	208



Transportation Planning

P.O. Box 270 Jefferson City, MO 65102

		2022	2023	2024	2025	2026
	State	185	36	0	0	0
	AC-State	98	78	0	0	0
	Local	0	0	0	0	0
	Sub-total State	283	114	0	0	0
Federal						
	Sub-total Federal	414	94	0	0	0
	Grand Total	697	208	0	0	0

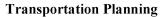


4/16/21 Section 3 - 5 District Northwest Dollars In Thousands






			YEAR PROJECT	
		Prior Prog.	7/2021- 6/2022	7/2022- 6/2026
County: Adair Route: MO 157 Job No: 253401 Anticipated Federal Category: State	Surveying to sell excess right of way parcels 1.7 miles from Rte. 6 near Kirksville, Fed State Local 0 5 0 Future Cost: 0	15	5	0
County: Adair Route: MO 6 Job No: 2P0790 Anticipated Federal Category: STBG	Scoping for bridge improvements over abandoned railroad 0.3 mile east of Rte. B in Kirksville. Project involves bridge A2901. AC-State 4 5tate 0 Future Cost: 301 - 1,000	33	2	2
County: Adair Route: RT V Job No: 253442 Anticipated Federal Category: NHPP	Scoping for bridge improvements over North Timber Creek 0.9 mile south of Rte. 6 near Brashear. Project involves Bridge S0393. Fed State Local 0 0 0 Future Cost: 301 - 1,000	0	2	2
County: Audrain Route: MO 15 Job No: 253126 Anticipated Federal Category: STBG	Scoping for pavement improvements from 1.1 miles north of Rte. 22 to Bus. 54 and on Rte. 22 from Morris Street to Rte. 15 in Mexico. AC-State 4 State 0 Future Cost: 2,001 - 5,000	26	2	2
County: Audrain Route: MO 22 Job No: 2P3150 Anticipated Federal Category: NHPP	Scoping for bridge improvements over Kansas City Southern Railroad 0.2 mile west of Rte. 151 west junction, near Sturgeon. Project involves bridge K0672. Fed State Local 4 0 0 Future Cost: 1,001 - 2,000	21	2	2
County: Audrain Route: BU 54 Job No: 2P3152 Anticipated Federal Category: STBG	Scoping for pavement improvements from 0.1 mile north of Rte. D to Rte. J in Mexico. AC-State State Local 4 0 0 0 Future Cost: 301 - 1,000	16	2	2
County: Audrain Route: US 54 Job No: 2P3447 Anticipated Federal Category: NHPP	Scoping for roadway improvement between Bus. 54 and Rte. 79 in Louisiana. AC-State State Local 492 123 0 Future Cost: 15,001 - 25,000	0	600	15
County: Audrain Route: RT C Job No: 253443 Anticipated Federal Category: NHPP	Scoping for bridge improvements over Goodwater Creek 1.8 miles north of Rte. T near Centralia. Project involves Bridge R0428. Fed State Local 4 0 0 Future Cost: 301 - 1,000	0	2	2





			YEAR PROJECT	
		Prior Prog.	7/2021- 6/2022	7/2022- 6/2026
County: Knox Route: RT F Job No: 253444	Scoping for bridge improvements over Little Fabius Creek 3.3 miles west of Rte. 15 near Hurdland. Project involves Bridge P0400.	0	2	2
Anticipated Federal Category: NHPP	Fed State Local 4 0 0 Future Cost: 301 - 1,000			
County: Lewis Route: RT V Job No: 253352 Anticipated Federal Category: STBG	Scoping to upgrade pedestrian facilities to comply with the ADA Transition Plan from Olive Avenue to 292nd Avenue in Maywood. AC-State State Local	4	1	1
Authorpated Federal Category. 5156	2 0 0 Future Cost: 1 - 300			
County: Lincoln Route: US 61 Job No: 2P3106 Anticipated Federal Category: Safety	Scoping for intersection improvements at Rte. B and Rte. E near Troy. Fed State Local 4 0 0 Future Cost: 1,001 - 2,000	29	2	2
County: Macon Route: US 36 Job No: 2P3270 Anticipated Federal Category: NHPP	Scoping for pavement improvements from 0.1 mile east of Kellogg Avenue at Macon to 0.3 mile east of the Shelby County line near Clarence. Fed State Local 4 0 0 Future Cost: 1,001 - 2,000	7	2	2
County: Macon Route: US 36 Job No: 2P3436 Anticipated Federal Category: NHPP	Scoping for bridge improvements over Middle Fork Salt River 0.7 mile east of Bus. 36 near Macon. Project involves bridge A2045. Fed State Local 4 0 0 Future Cost: 301 - 1,000	0	2	2
County: Macon Route: US 36 Job No: 2P3437 Anticipated Federal Category: NHPP	Scoping for bridge improvements over Brush Creek 0.1 mile east of Bus. 36 near Macon. Project involves bridge A2044. Fed State Local 4 0 0 Future Cost: 301 - 1,000	0	2	2
County: Macon Route: US 63 Job No: 2P3042 Anticipated Federal Category: NHPP	Scoping for interchange improvements at Rte. 36 in Macon. Fed State Local 4 0 0 Future Cost: 301 - 1,000	22	2	2
County: Macon Route: RT UU Job No: 2S3315 Anticipated Federal Category: STBG	Scoping for bridge needs over Burlington Northern Santa Fe Railroad 0.5 mile north of Rte. 36 near Callao. Project involves bridge W0401. AC-State State Local 4 0 0 Future Cost: 1,001 - 2,000	4	2	2





		1	YEAR PROJECT (ENGINEERING)	
		Prior Prog.	7/2021- 6/2022	7/2022- 6/2026
County: Macon Route: Various Job No: 2P3394 Anticipated Federal Category: STBG	Scoping to upgrade pedestrian facilities to comply with the ADA Transition Plan at various locations in LaPlata, Gifford, Elmer, Ethel, Callao and College Mound. Fed State Local 2 0 0 Future Cost: 1 - 300	1	1	1
County: Macon Route: RTY Job No: 253316 Anticipated Federal Category: NHPP	Scoping for bridge improvements over Hoover Creek 4.4 miles north of Rte. J near Woodville. Project involves bridge P0315. Fed State Local 4 0 0 Future Cost: 301 - 1,000	4	2	2
County: Monroe Route: US 24 Job No: 2P3385 Anticipated Federal Category: NHPP	Scoping for culvert replacements from the Randolph County line to Rte. W at Monroe City. Fed State Local 0 0 Future Cost: 301 - 1,000	0	2	2
County: Monroe Route: RT AA Job No: 253329 Anticipated Federal Category: STBG	Scoping for bridge improvements over Elk Fork Salt River 3.3 miles south of Rte. 24 near Madison. Project involves bridge R0548. AC-State State Local 0 0 Future Cost: 301 - 1,000	4	2	2
County: Montgomery Route: MO 161 Job No: 253253 Anticipated Federal Category: NHPP	Scoping for bridge improvements over Elkhorn Creek 1.6 miles south of Rte. CC near Buell. Project involves bridge S0368. Fed State Local 4 0 0 0 Future Cost: 301 - 1,000	6	2	2
County: Montgomery Route: MO 19 Job No: 2P3409 Anticipated Federal Category: STBG	Scoping for pavement improvements from 1.7 miles south of I-70 to 1.2 miles south of Rte. 94 near McKittrick. AC-State 4 0 0 Future Cost: 1,001 - 2,000	0	2	2
County: Montgomery Route: IS 70 Job No: 2l3274 Anticipated Federal Category: NHPP	Scoping to add railroad overpass 1.4 miles east of Rte. F near High Hill. Project involves bridge L0637. Fed State Local 684 76 0 Future Cost: 15,001 - 25,000	270	750	10
County: Montgomery Route: RT K Job No: 253445 Anticipated Federal Category: NHPP	Scoping for bridge improvements over Dry Fork Creek 1.8 miles west of Rte. 19 near Big Spring. Project involves Bridge L0564. Fed State Local 4 0 0 Future Cost: 1,001 - 2,000	0	2	2





			YEAR PROJECT	
		Prior Prog.	7/2021- 6/2022	7/2022- 6/2026
County: Ralls Route: MO 19 Job No: 2P3446 Anticipated Federal Category: Safety	Scoping for safety improvement between Bus Barn Road and Mark Twain Road near Center. Fed State Local 4 0 0 Future Cost: 301 - 1,000	0	2	2
County: Randolph Route: BU 63 Job No: 2P2214 Anticipated Federal Category: STBG	Scoping for pavement improvements from south of Rte. 63 to south of Rte. EE in Moberly. AC-State State Local O Future Cost: 1,001 - 2,000	34	2	2
County: Scotland Route: RT B Job No: 253325 Anticipated Federal Category: NHPP	Scoping for bridge improvements over South Fork North Fabius River 2.4 miles north of Rte. 136 near Crawford. Project involves bridge R0501. Fed State Local 4 0 0 Future Cost: 301 - 1,000	4	2	2
County: Shelby Route: RT K Job No: 253149 Anticipated Federal Category: NHPP	Scoping for bridge improvements over Black Creek 1.1 miles west of Rte. 15 near Shelbyville. Project involves bridge P0238. Fed State Local 4 0 0 Future Cost: 301 - 1,000	20	2	2
County: Various Route: Various Job No: 2P3397 Anticipated Federal Category: STBG	Scoping to upgrade pedestrian facilities to comply with the ADA Transition Plan at various locations in Greentop, Glenwood, Queen City, Coatesville, Brashear and Gibbs. Fed State Local 2 0 0 Future Cost: 1 - 300	1	1	1
County: Various Route: Various Job No: 2P3398 Anticipated Federal Category: STBG	Scoping to upgrade pedestrian facilities to comply with the ADA Transition Plan at various locations in South Gorin, Wyaconda, Luray, Leonard and Colony. Fed State Local 2 0 0 Future Cost: 1 - 300	1	1	1
County: Warren Route: MO 47 Job No: 2P3261 Anticipated Federal Category: STBG	Scoping for roadway improvements due to flooding issues from Dutzow to Washington. AC-State State Local 4 0 0 Future Cost: 1,001 - 2,000	9	2	2
County: Warren Route: IS 70 Job No: 2I3400 Anticipated Federal Category: NHPP	Scoping for interchange improvements at Stracks Church County Road near Wright City. Fed State Local 6 1 0 Future Cost: 5,001 - 10,000	5	5	2
	AC-State Fed State Local 526 760 205 0 District Engineering Total:	536	1,412	79



Transportation Planning

P.O. Box 270 Jefferson City, MO 65102

	_	2022	2023	2024	2025	2026
	State	201	4	0	0	0
	AC-State	497	29	0	0	0
	Local	0	0	0	0	0
	Sub-total State	698	33	0	0	0
Federal						
	Sub-total Federal	714	46	0	0	0
	Grand Total	1,412	79	0	0	0



4/16/21 Section 3 - 10 District Northeast Dollars In Thousands





			YEAR PROJECT ENGINEERING)	
		Prior Prog.	7/2021- 6/2022	7/2022- 6/2026
County: Johnson Route: MO 13 Job No: 3P3239 Anticipated Federal Category: NHPP	Scoping for pavement resurfacing from Rte. 13 to Henry County line. Fed State Local 20 5 0 Future Cost: 1,001 - 2,000	0	5	20
County: Johnson Route: MO 13 Job No: 3P3241 Anticipated Federal Category: Safety	Scoping for intersection improvements at Rte. 2. Fed 20 State Local 0 Future Cost: 1,001 - 2,000	0	5	20
County: Johnson Route: BU 13 Job No: 353229 Anticipated Federal Category: NHPP	Scoping for bridge rehabilitation and pavement resurfacing over Rte. 50, 0.3 mile south of Cooper Avenue and 0.1 mile north of Russell Avenue. Project involves bridge A0143. Fed State Local 20 5 0 Future Cost: 1,001 - 2,000	0	5	20
County: Johnson Route: MO 131 Job No: 3P3167 Anticipated Federal Category: STBG	Scoping to resurface from Rte. 50 to Rte. 2. AC-State State Cocal	15	1	2
County: Johnson Route: MO 2 Job No: 353196 Anticipated Federal Category: STBG	Scoping for pavement resurfacing and guardrail replacement from Rte. ZZ to Henry County line. AC-State State Local 4 0 0 Future Cost: 2,001 - 5,000	10	1	3
County: Johnson Route: MO 23 Job No: 353110 Anticipated Federal Category: NHPP	Scoping for pavement resurfacing, signal upgrades and turn lanes from Rte. 50 to Rte. DD. Fed State Local 79 19 0 Future Cost: 301 - 1,000	60	1	97
County: Johnson Route: US 50 Job No: 3P3074 Anticipated Federal Category: NHPP	Scoping for bridge improvements at Business 13 and Maguire Street in Warrensburg. Project involves bridge A0143. Fed State Local 3 0 0 Future Cost: 2,001 - 5,000	30	1	2
County: Johnson Route: US 50 Job No: 3P3216 Anticipated Federal Category: NHPP	Scoping for bridge rehabilitation over South Fork Blackwater River 1 mile west of county road NW 1601 and 0.1 mile east of Rte. Z. Project involves bridge A1223. Fed State Local 16 4 0 Future Cost: 1,001 - 2,000	5	5	15





			1	YEAR PROJECT	
			Prior Prog.	7/2021- 6/2022	7/2022- 6/2026
County: Johnson Route: US 50 Job No: Anticipated Federal Category: Safety	3P3218	Scoping for safety improvements along the Rte. 50 corridor in Johnson County. Fed State Local 27 3 0 Future Cost: 10,001 - 15,000	5	10	20
County: Johnson Route: US 50 Job No: 1 Anticipated Federal Category: NHPP	3P3235	Scoping for bridge rehabilitation over Devils Branch and Post Oak Creek, 0.6 mile west of CRD 105 and 0.7 mile east of CRD NW 191. Project involves bridges A1042 and A1043. Fed State Local 20 5 0 Future Cost: 1,001 - 2,000	0	5	20
County: Johnson Route: US 50 Job No: 3 Anticipated Federal Category: NHPP	3P3243	Scoping for bridge rehabilitation over Blackwater Creek and Butchers Branch, 0.4 mile east of CRD 671 and 1.4 mile west of CRD NW 601. Project involves bridges A1175 and A1176. Fed 20 State Local 5 0 Future Cost: 1,001 - 2,000	0	5	20
County: Johnson Route: US 50 Job No: 3 Anticipated Federal Category: NHPP	3P3247	Scoping for bridge rehabilitation over Clear Creek, 1.3 mile west of Rte. 23 and 0.9 mile east of 175th Street. Project involves bridge L0901. Fed State Local 20 5 0 Future Cost: 1,001 - 2,000	0	5	20
County: Johnson Route: RT D Job No: 3 Anticipated Federal Category: STBG	353193	Scoping for resurfacing pavement, guardrail upgrades, striping and pavement repair from Rte. 50 to Rte. 23. AC-State State Local 0 0 Future Cost: 301 - 1,000	10	1	2
County: Johnson Route: RT Y Job No: 3 Anticipated Federal Category: STBG	3S3195	Scoping for pavement resurfacing from Rte. D to Quisenberry Road. AC-State State Local 0 0 Future Cost: 1,001 - 2,000	10	1	2
County: Johnson Route: RT Y Job No: 2 Anticipated Federal Category: STBG	353220	Scoping for pavement resurfacing from Rte. 13 to Rte. 23. AC-State 6 State 1 0 Future Cost: 1,001 - 2,000	5	5	2
County: Lafayette Route: MO 13 Job No: 3 Anticipated Federal Category: STBG	3P3118D	Scoping for signal interconnect in Lafayette and Ray Counties on Rte. 13 and on Rte. 224. AC-State State Local 12 3 0 Future Cost: 301 - 1,000	15	5	10





			YEAR PROJECT	
		Prior Prog.	7/2021- 6/2022	7/2022- 6/2026
County: Lafayette Route: MO 13 Job No: 3P3176 Anticipated Federal Category: STBG	Scoping for pavement resurfacing, guardrail upgrades and replace existing rumble strips from Burns School Road to Rte. 20. AC-State State Local 16 4 0 Future Cost: 2,001 - 5,000	25	10	10
County: Lafayette Route: MO 13 Job No: 3P3190 Anticipated Federal Category: NHPP	Scoping for pavement resurfacing, guardrail upgrades, pavement repair, pavement replacement and striping from Rte. 20 to I-70 in Higginsville. Fed State Local 12 3 0 Future Cost: 2,001 - 5,000	10	5	10
County: Lafayette Route: MO 13 Job No: 3P3208 Anticipated Federal Category: STBG	Scoping for culvert repairs and guardrail installation from Osborn Road to Grange Road. AC-State State Local 16 4 0 Future Cost: 301 - 1,000	10	5	15
County: Lafayette Route: MO 131 Job No: 353179 Anticipated Federal Category: STBG	Scoping for pavement resurfacing from I-70 in Lafayette County to Rte. OO. AC-State State Local 4 0 0 0 Future Cost: 301 - 1,000	15	1	3
County: Lafayette Route: MO 131 Job No: 353187 Anticipated Federal Category: STBG	Scoping for pavement resurfacing and guardrail upgrades from Rte. 224 to I-70. AC-State State Local 4 0 0 Future Cost: 1,001 - 2,000	10	1	3
County: Lafayette Route: MO 20 Job No: 353169 Anticipated Federal Category: STBG	Scoping for pavement resurfacing from Rte. W in Lafayette County to Rte. EE in Saline County. AC-State State Local 38 9 0 Future Cost: 1,001 - 2,000	17	5	42
County: Lafayette Route: MO 20 Job No: 353188 Anticipated Federal Category: STBG	Scoping for pavement resurfacing from Rte. 213 to Rte. W. AC-State State Local 12 3 0 Future Cost: 1,001 - 2,000	10	5	10
County: Lafayette Route: MO 20 Job No: 353217 Anticipated Federal Category: Safety	Scoping for intersection improvements at the intersection of Rte. 23. Fed State Local 16 4 0 Future Cost: 1,001 - 2,000	5	5	15
County: Lafayette Route: MO 213 Job No: 353189 Anticipated Federal Category: STBG	Scoping for pavement resurfacing from Rte. 20 to Rte. 24. AC-State State Local 12 3 0 Future Cost: 301 - 1,000	10	5	10





		1	YEAR PROJECT	
		Prior Prog.	7/2021- 6/2022	7/2022- 6/2026
County: Lafayette Route: US 24 Job No: 3P3158 Anticipated Federal Category: STBG	Scoping for pavement resurfacing and guardrail replacement from Rte. 224 to Rte. 65. AC-State State Local 61 15 0 Future Cost: 2,001 - 5,000	136	5	71
County: Lafayette Route: US 24 Job No: 3P3234 Anticipated Federal Category: NHPP	Scoping for bridge rehabilitation over Tabo Creek, 1.1 mile east of Northrup Road and 0.4 mile west of Garr Road. Project involves bridge A2850. Fed State Local 20 5 0 Future Cost: 1,001 - 2,000	0	5	20
County: Lafayette Route: US 24 Job No: 3P3238 Anticipated Federal Category: NHPP	Scoping for pavement resurfacing from Rte. 224 in Lexington to Rte. 65. Fed State Local 20 5 0 Future Cost: 1,001 - 2,000	0	5	20
County: Lafayette Route: IS 70 Job No: 313075 Anticipated Federal Category: NHPP	Scoping for bridge and operational improvements at Rte. 131 in Odessa. Potential Design-Build project. Project involves bridge A0057. Fed State Local 40 0 Future Cost: 15,001 - 25,000	620	200	200
County: Lafayette Route: IS 70 Job No: 3I3212 Anticipated Federal Category: STBG	Scoping for pavement preservation treatment from west limits of Lafayette County to east limits of Saline County. AC-State State Local 12 3 0 Future Cost: 301 - 1,000	0	5	10
County: Lafayette Route: IS 70 Job No: 313222 Anticipated Federal Category: NHPP	Scoping for pavement resurfacing from Jackson County line to Johnson Drive. Fed State Local 8 2 0 Future Cost: 5,001 - 10,000	5	5	5
County: Lafayette Route: IS 70 Job No: 313246 Anticipated Federal Category: NHPP	Scoping for bridge rehabilitation over Horseshoe Creek, 1.3 mile east of Rte. H and 1.9 mile west of Rte. D. Project involves bridges A0163 and A0164. Fed State Local 20 5 0 Future Cost: 1,001 - 2,000	0	5	20
County: Lafayette Route: IS 70 Job No: 413365 Anticipated Federal Category: NHPP	Scoping for pavement resurfacing, upgrade guardrail, slide repair and permanent aggregate edge treatment eastbound from Rte. 13 to Rte. Y. Fed State Local 12 3 0 Future Cost: 2,001 - 5,000	15	5	10





			YEAR PROJECT	
		Prior Prog.	7/2021- 6/2022	7/2022- 6/2026
County: Lafayette Route: RT D Job No: 3S3232 Anticipated Federal Category: STBG	Scoping for bridge replacement over I-70, 0.4 mile south of J Street and 0.2 mile north of Second Street. Project involves bridge A0056. AC-State State Local 20 5 0 Future Cost: 1,001 - 2,000	0	5	20
County: Lafayette Route: RT FF Job No: 3S3152 Anticipated Federal Category: STBG	Scoping for pavement resurfacing from Gillispie Road to Rte. O. AC-State State Local 0 Future Cost: 1,001 - 2,000	15	1	2
County: Lafayette Route: RT FF Job No: 3S3153 Anticipated Federal Category: STBG	Scoping for pavement resurfacing from Rte. O to Rte. 13 in Higginsville. AC-State State Local 3 0 0 Future Cost: 301 - 1,000	15	1	2
County: Lafayette Route: RT FF Job No: 3S3172 Anticipated Federal Category: STBG	Scoping for pavement resurfacing from Jackson County line to Gillispie Road. AC-State State Local 3 0 0 Future Cost: 1 - 300	7	1	2
County: Lafayette Route: RT KK Job No: 353231 Anticipated Federal Category: STBG	Scoping for bridge replacement over I-70, 0.3 mile south of Cordes Road and 0.4 mile north of Mulkey Station Road. Project involves bridge A0100. AC-State State Local 20 5 0 Future Cost: 1,001 - 2,000	0	5	20
County: Lafayette Route: RT MM Job No: 353237 Anticipated Federal Category: State	Scoping for pavement resurfacing from Rte. 13 to Zion Cemetary Road. Fed State Local 0 25 0 Future Cost: 1,001 - 2,000	0	5	20
County: Lafayette Route: RT O Job No: 353233 Anticipated Federal Category: STBG	Scoping for bridge replacement over I-70, 0.8 mile north of Odessa Cemetary Road and 0.9 mile south of Wheatley Road. Project involves bridge A0076. AC-State State Local 20 5 0 Future Cost: 1,001 - 2,000	0	5	20
County: Lafayette Route: RT U Job No: 353207 Anticipated Federal Category: NHPP	Scoping for bridge rehabilitation over Blackjack Creek, 0.1 mile east of Afek Road and 0.4 mile west of Hoffman Road. Project involves bridge N0657. Fed State Local 16 4 0 Future Cost: 301 - 1,000	10	5	15






			YEAR PROJEC	T BUDGETING
		Prior Prog.	7/2021- 6/2022	7/2022- 6/2026
County: Pettis Route: US 50 Job No: 3P3199 Anticipated Federal Category: NHPP	Scoping for pavement resurfacing from Rte. 65 to the Sedalia Sub railroad crossing Fed State Local 16 4 0 Future Cost: 2,001 - 5,000	10	5	15
County: Pettis Route: US 50 Job No: 4P3422 Anticipated Federal Category: NHPP	Scoping for pavement resurfacing from Rte. MM to Rte. 65. Fed State Local 12 3 0 Future Cost: 2,001 - 5,000	10	5	10
County: Pettis Route: US 50 Job No: 5P0626 Anticipated Federal Category: NHPP	Scoping for corridor improvements from Sedalia to west of Syracuse. Fed State Local 8 2 0 Future Cost: 25,001 - 50,000	200	5	5
County: Pettis Route: US 65 Job No: 3P3192 Anticipated Federal Category: NHPP	Scoping for pavement resurfacing from Rte. 765 to Rte.B. Fed State Local 2 0 Future Cost: 2,001 - 5,000	10	5	5
County: Pettis Route: US 65 Job No: 3P3201 Anticipated Federal Category: STBG	Scoping to improve intersection geometrics at Rebar Road. AC-State 8 2 0 Future Cost: 1,001 - 2,000	10	5	5
County: Pettis Route: US 65 Job No: 3P3219 Anticipated Federal Category: STBG	Scoping for slide repair at Rte. BB. AC-State State Local 16 4 0 Future Cost: 1,001 - 2,000	5	5	15
County: Pettis Route: RT H Job No: 353228 Anticipated Federal Category: STBG	Scoping for bridge replacement over Sewer Branch, 0.6 mile west of Rte. 65 and 0.1 mile east of Georgetown Road. Project involves bridge W0535. AC-State 20 5 0 Future Cost: 1,001 - 2,000	0	5	20
County: Pettis Route: RT HH Job No: 353197 Anticipated Federal Category: STBG	Scoping for pavement resurfacing from Rte. H to Rte. 135. AC-State State Local 16 4 0 Future Cost: 1,001 - 2,000	10	5	15
County: Pettis Route: RT V Job No: 453407 Anticipated Federal Category: STBG	Scoping for pavement resurfacing from Rte. 65 to Rte. M. AC-State State Local 12 3 0 Future Cost: 1,001 - 2,000	10	5	10





				YEAR PROJECT	
			Prior Prog.	7/2021- 6/2022	7/2022- 6/2026
County: Ray Route: MO 10 Job No: Anticipated Federal Category: NHPP	3P3194	Scoping for pavement resurfacing and guardrail replacement from Rte. C to Merrifield Lane. Fed State Local 3 0 0 Future Cost: 2,001 - 5,000	10	1	2
County: Ray Route: MO 10 Job No: Anticipated Federal Category: NHPP	3P3194B	Scoping for pavement resurfacing and guardrail replacement from Merrifield Lane to Carroll County Line. Fed State Local 3 0 0 Future Cost: 2,001 - 5,000	5	1	2
County: Ray Route: MO 10 Job No: Anticipated Federal Category: NHPP	3P3244	Scoping for bridge replacement over Norborne Drainage Ditch, 0.7 mile west of S County Line Road and 1.3 miles east of N Little Brick Road. Project involves bridge J0269. Fed State Local 20 5 0 Future Cost: 1,001 - 2,000	0	5	20
County: Ray Route: RT T Job No: Anticipated Federal Category: STBG	353191	Scoping for pavement resurfacing from Rte. 210 to Rte. 10. AC-State State State Cost Future Cost: 1,001 - 2,000	10	2	1
County: Ray Route: RT Z Job No: Anticipated Federal Category: NHPP	353215	Scoping for bridge replacement over Kinny Creek 0.6 mile south of Agnes Street and 0.3 mile north of Centennial Road. Project involves bridge A1773. Fed State Local 16 4 0 Future Cost: 301 - 1,000	5	5	15
County: Saline Route: MO 240 Job No: Anticipated Federal Category: STBG	3P3183	Scoping for pavement resurfacing from Rte. 65 to 750 feet east of Rte. 41. AC-State State Local 13 3 0 Future Cost: 2,001 - 5,000	20	10	6
County: Saline Route: MO 41 Job No: Anticipated Federal Category: STBG	3P3175	Scoping for pavement resurfacing from Rte. 240 to Cooper County line. AC-State State Local 4 2 0 Future Cost: 1,001 - 2,000	15	3	3
County: Saline Route: MO 41 Job No: Anticipated Federal Category: STBG	3P3177	Scoping for pavement resurfacing from Carroll County line to 238 feet north of Rte. 240. AC-State State Local 5 2 0 Future Cost: 1,001 - 2,000	15	1	6
County: Saline Route: US 65 Job No: Anticipated Federal Category: STBG	3P3118B	Scoping for signal interconnect from Arrow Street (Rte. 20) to Fairground Road. AC-State State Local 8 2 0 Future Cost: 301 - 1,000	15	5	5

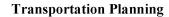




P.O. Box 270 Jefferson City, MO 65102

STATE FISCAL YEAR PROJECT BUDGETING

		(ENGINEERING)		
		Prior Prog.	7/2021- 6/2022	7/2022- 6/2026
County: Saline Route: OR 70 Job No: 3S3186 Anticipated Federal Category: STBG	Scoping for pavement resurfacing at various locations from Rte. Y to Rte. 127. AC-State State Local 4 0 0 Future Cost: 301 - 1,000	10	2	2
County: Saline Route: RT E Job No: 3S3245 Anticipated Federal Category: STBG	Scoping for bridge rehabilitation over Salt Fork Creek, 1.2 miles north of 170th Trail and 0.3 mile south of Mallard Trail. Project involves bridge R0545. AC-State State Local 20 5 0 Future Cost: 1,001 - 2,000	0	5	20
County: Various Route: Various Job No: 3P3085 Anticipated Federal Category: Safety	Scoping for safety improvements at various locations in the rural Kansas City District. Fed State Local 22 3 0 Future Cost: 1,001 - 2,000	720	20	5
County: Various Route: Various Job No: 3P3096 Anticipated Federal Category: NHPP	Scoping for bridge improvements at various locations in the rural Kansas City District. Fed State Local 4 1 0 Future Cost: 301 - 1,000	25	5	0
County: Various Route: Various Job No: 3P3118 Anticipated Federal Category: STBG	Scoping for signal improvements in the rural Kansas City District. AC-State State Local 12 3 0 Future Cost: 301 - 1,000	40	10	5
County: Various Route: Various Job No: 3P3223 Anticipated Federal Category: STBG	Scoping for slide repairs at various locations in the rural Kansas City district. AC-State State Local 16 4 0 Future Cost: 1,001 - 2,000	5	5	15
County: Various Route: Various Job No: 3P3230 Anticipated Federal Category: STBG	Scoping for bridge deck sealing at various locations in the urban Kansas City District. AC-State State Local 20 5 0 Future Cost: 1,001 - 2,000	0	5	20
County: Various Route: Various Job No: 3P3236 Anticipated Federal Category: STBG	Scoping for bridge painting at various locations in urban Kansas City district. AC-State State Local 20 5 0 Future Cost: 1,001 - 2,000	0	5	20
County: Various Route: Various Job No: 3P3242 Anticipated Federal Category: STBG	Scoping for bridge painting at various locations in rural Kansas City district. AC-State State Local 20 5 0 Future Cost: 1,001 - 2,000	0	5	20





							STATE FISCAL	YEAR PROJEC	
							Prior Prog.	7/2021- 6/2022	7/2022- 6/2026
County: Various Route: Various Anticipated Federal Category: S 7	Job No: 4P3214 T BG		ellow arrow sig	nal improvements a AC-State 20	nt various locations in the State 5	e urban Kansas City District. Local 0 Future Cost: 1,001 - 2,000	0	5	20
County: Various Route: Various Anticipated Federal Category: 57	Job No: 4P3293 T BG	Scoping for lighting in B	nprovements a	t various locations i AC-State 20	n Jackson County. State 5	Local 0 Future Cost: 1,001 - 2,000	0	5	20
County: Various Route: Various Anticipated Federal Category: S 7	Job No: 4P3464 T BG		sition Plan and	sidewalk improvem AC-State	sents at various locations State 2		10	5	5
		AC-State 540	Fed 841	State Lo 302	ocal Distric	ct Engineering Total:	2,270	521	1,162



Transportation Planning

P.O. Box 270 Jefferson City, MO 65102

		2022	2023	2024	2025	2026
	State	82	94	53	43	30
	AC-State	140	157	107	75	61
	Local	0	0	0	0	0
	Sub-total State	222	251	160	118	91
Federal						
	Sub-total Federal	299	266	130	106	40
	Grand Total	521	517	290	224	131



4/16/21 Section 3 - 20 District Kansas City Dollars In Thousands





P.O. Box 270 Jefferson City, MO 65102

			STATE FISCAL YEAR PROJECT BUDGETING (ENGINEERING)		
		Prior Prog.	7/2021- 6/2022	7/2022- 6/2026	
County: Cass Route: MO 2 Job No: 4P3538 Anticipated Federal Category: NHPP	Scoping for bridge rehabilitation over Poney Creek, 0.6 mile north of Main Street and 0.1 mile south of 267th Street. Project involves bridge A2539. Fed State Local 20 5 0 Future Cost: 1,001 - 2,000	0	5	20	
County: Cass Route: MO 2 Job No: 453421 Anticipated Federal Category: STBG	Scoping for pavement resurfacing from Independence Street to Rte. ZZ. AC-State State Local 20 3 0 Future Cost: 2,001 - 5,000	10	2	21	
County: Cass Route: IS 49 Job No: 4I2291 Anticipated Federal Category: NHPP	Scoping to add capacity to interstate from 155th Street to North Cass Parkway in Belton. Fed State Local 24 6 0 Future Cost: 25,001 - 50,000	287	10	20	
County: Cass Route: IS 49 Job No: 4I3514 Anticipated Federal Category: NHPP	Scoping for pavement resurfacing from 0.3 mile south of Rock Haven Road to 0.7 mile south of Rte. 7. AC-State State Local 12 3 0 Future Cost: 1,001 - 2,000	5	5	10	
County: Cass Route: MO 58 Job No: 4I3129 Anticipated Federal Category: NHPP	Scoping to modify interchange configuration and bridge replacement in Belton. Project includes twin bridges A2094 over I-49. Fed State Local 0 0 0 Future Cost: 15,001 - 25,000	100	1	2	
County: Cass Route: MO 58 Job No: 4S3483 Anticipated Federal Category: STBG	Payment to the City of Belton for removal of traffic signal and closing of Peculiar Drive. Fed State Local 16 4 0 Future Cost: 10,001 - 15,000	5	5	15	
County: Cass Route: MO 7 Job No: 4P3427 Anticipated Federal Category: NHPP	Scoping for pavement resurfacing from I-49 to 0.3 mile east of Rte. B, in Creighton. Fed State Local 12 3 0 Future Cost: 10,001 - 15,000	10	5	10	
County: Cass Route: MO 7 Job No: 4S3495 Anticipated Federal Category: NHPP	Scoping for bridge replacement over Big Creek 0.3 mile north of Raffurty Road and 0.9 mile south of First Street near Pleasant Hill. Project involves bridge L0023. Fed State Local 16 4 0 Future Cost: 1,001 - 2,000		5	15	

4/16/21 Section 3 - 21 District Kansas City (TMA) Dollars In Thousands





P.O. Box 270 Jefferson City, MO 65102

			YEAR PROJECT	
		Prior Prog.	7/2021- 6/2022	7/2022- 6/2026
County: Cass Route: RT D Job No: 4S3533 Anticipated Federal Category: STBG	Scoping for pavement resurfacing from Rte. 58 to Rte. Y. AC-State State Local 20 5 0 Future Cost: 1,001 - 2,000	0	5	20
County: Cass Route: RT D Job No: 4S3535 Anticipated Federal Category: NHPP	Scoping for bridge rehabilitation over Massey Creek, 0.9 mile south of 231st Street and 1.1 miles north of Rte. Y. Project involves bridge A2251. Fed State Local 20 5 0 Future Cost: 1,001 - 2,000	0	5	20
County: Cass Route: RT VV Job No: 453540 Anticipated Federal Category: STBG	Scoping for pavement resurfacing from Rte. 7 to Rte. E. AC-State State Local 5 0 Future Cost: 1,001 - 2,000	0	5	20
County: Cass Route: RT YY Job No: 453378 Anticipated Federal Category: STBG	Scoping for pavement resurfacing from Rte. Y to Rte. C in Peculiar. AC-State State State Local 0 Future Cost: 301 - 1,000	15	5	10
County: Clay Route: MO 1 Job No: 453461 Anticipated Federal Category: NHPP	Scoping to add sidewalk under I-35 from NE 43rd Street to NE 44th Street. Fed State Local 12 3 0 Future Cost: 301 - 1,000	10	5	10
County: Clay Route: MO 1 Job No: 4S3526 Anticipated Federal Category: NHPP	Scoping for pavement resurfacing from Rte. 152 to 64th Street. Fed State Local 20 5 0 Future Cost: 1,001 - 2,000	0	5	20
County: Clay Route: MO 152 Job No: 453529 Anticipated Federal Category: NHPP	Scoping for pavement resurfacing from Rte. 169 to Rte. 1. Fed State Local 20 5 0 Future Cost: 1,001 - 2,000	0	5	20
County: Clay Route: MO 152 Job No: 4S3530 Anticipated Federal Category: NHPP	Scoping for pavement resurfacing from Rte. 1 to I-35. AC-State State Local 20 5 0 Future Cost: 1,001 - 2,000	0	5	20
County: Clay Route: US 169 Job No: 4P3442 Anticipated Federal Category: NHPP	Scoping for pavement resurfacing from I-29 to the Buck O'Neil Bridge. Fed State Local 24 6 0 Future Cost: 2,001 - 5,000	10	2	28

4/16/21 Section 3 - 22 District Kansas City (TMA) Dollars In Thousands





P.O. Box 270 Jefferson City, MO 65102

		1	YEAR PROJECT ENGINEERING)	
			7/2021-	7/2022-
		Prior Prog.	6/2022	6/2026
County: Clay Route: US 169 Job No: 4P3536 Anticipated Federal Category: NHPP	Scoping for bridge rehabilitation over I-435 and NW Cookingham Drive, 1.3 miles north of NW Shoal Creek Parkway and 0.6 mile south of NW 124th Street. Project involves bridges A3333 and A3345. Fed State Local 20 5 0 Future Cost: 1,001 - 2,000	0	5	20
County: Clay Route: US 169 Job No: 453503 Anticipated Federal Category: NHPP	Scoping for bridge rehabilitation over Burlington Northern Santa Fe Railroad 2.7 miles north of Harlem Road and 0.6 mile south of Rte. 9. Project involves bridge A4642. Fed State Local 16 4 0 Future Cost: 1,001 - 2,000	5	5	15
County: Clay Route: MO 210 Job No: 453539 Anticipated Federal Category: NHPP	Scoping for bridge replacement over Rte. 269, 0.8 mile east of Walker Road and 0.8 mile west of N Brighton Avenue. Project involves bridges A2175 and A2176. Fed State Local 20 5 0 Future Cost: 1,001 - 2,000	0	5	20
County: Clay Route: IS 29 Job No: 4I3493 Anticipated Federal Category: NHPP	Scoping for bridge replacement over Parvin Road 0.7 mile north of Rte. 1 and 1.5 miles south of Rte. 210. Project involves bridges L0659 and L0660. Fed State Local 16 4 0 Future Cost: 5,001 - 10,000	5	5	15
County: Clay Route: IS 29 Job No: 4I3510 Anticipated Federal Category: NHPP	Scoping for pavement resurfacing from 0.2 mile north of Parvin Road to Rte. 210. AC-State State Local 12 3 0 Future Cost: 1,001 - 2,000	5	5	10
County: Clay Route: MO 291 Job No: 4P3099 Anticipated Federal Category: NHPP	Scoping for corridor improvements from Ash Avenue to I-435 in Kansas City. Fed State Local 16 4 0 Future Cost: 25,001 - 50,000	126	5	15
Route: MO 291 Job No: 4P3432 Anticipated Federal Category: STBG	Scoping to replace a temporary span wire traffic signal with a steel post span wire traffic signal at Flintlock Road AC-State State Local 12 3 0 Future Cost: 1 - 300		5	10
County: Clay Route: MO 291 Job No: 4P3440 Anticipated Federal Category: NHPP	Scoping to install permanent steel post wire traffic signal at NE Sherman Road. Fed State Local 12 3 0 Future Cost: 1 - 300	10	5	10

4/16/21 Section 3 - 23 District Kansas City (TMA) Dollars In Thousands





P.O. Box 270 Jefferson City, MO 65102

		I .	YEAR PROJECT	
		Prior Prog.	7/2021- 6/2022	7/2022- 6/2026
County: Clay Route: MO 291 Job No: 4P3499 Anticipated Federal Category: NHPP	Scoping for bridge rehabilitation over Union Pacific Railroad 1.2 miles north of Ruth Ewing Road and 0.2 mile south of Leonard Street. Project involves bridge A2503. Fed State Local 16 4 0 Future Cost: 1,001 - 2,000	5	5	15
County: Clay Route: MO 33 Job No: 453424 Anticipated Federal Category: STBG	Scoping for pavement resurfacing from Rte. PP to Rte. 69. AC-State State Local 12 3 0 Future Cost: 2,001 - 5,000	10	5	10
County: Clay Route: MO 33 Job No: 4S3507 Anticipated Federal Category: STBG	Scoping for intersection improvements at 19th Street in Kearney. AC-State State Local 16 4 0 Future Cost: 1,001 - 2,000	5	5	15
County: Clay Route: IS 35 Job No: 4I3330 Anticipated Federal Category: NHPP	Scoping for pavement and shoulder resurfacing from bridge over Pleasant Valley Road to the I-29/I-35 split. Includes ramps at Antioch, Chouteau, Winn, and Rte. 69. Fed State Local 16 4 0 Future Cost: 2,001 - 5,000	25	5	15
County: Clay Route: IS 35 Job No: 4I3511 Anticipated Federal Category: NHPP	Scoping for pavement resurfacing from 1.6 miles north of 128th Street to Pleasant Valley Road. Fed State Local 12 3 0 Future Cost: 5,001 - 10,000	5	5	10
County: Clay Route: IS 435 Job No: 4I3353 Anticipated Federal Category: Safety	Scoping for operational improvements at 48th Street/Parvin Road in Kansas City. Fed State Local 8 2 0 Future Cost: 10,001 - 15,000	105	5	5
County: Clay Route: IS 435 Job No: 4I3531 Anticipated Federal Category: NHPP	Scoping for pavement resurfacing from Rte. 69 to Missouri River. Fed State Local 20 5 0 Future Cost: 1,001 - 2,000	0	5	20
County: Clay Route: IS 435 Job No: 4I3532 Anticipated Federal Category: NHPP	Scoping for pavement resurfacing from Missouri River to Rte. 24. Fed State Local 20 5 0 Future Cost: 1,001 - 2,000	0	5	20

4/16/21 Section 3 - 24 District Kansas City (TMA) Dollars In Thousands





P.O. Box 270 Jefferson City, MO 65102

		1	YEAR PROJECT	
		Prior Prog.	7/2021- 6/2022	7/2022- 6/2026
County: Clay Route: SP 69 Job No: 4S3419 Anticipated Federal Category: NHPP	Scoping for bridge rehabilitation over I-35, 0.3 mile south of Lancaster Avenue and 0.4 mile north of Brighton Avenue. Project involves bridge L0656. Fed State Local 4 0 0 Future Cost: 2,001 - 5,000	205	1	3
County: Clay Route: US 69 Job No: 4S3478 Anticipated Federal Category: STBG	Scoping for new sidewalks from Agnes Avenue to North Cleveland Avenue. AC-State State Local 56 14 0 Future Cost: 301 - 1,000	5	5	65
County: Clay Route: US 69 Job No: 4S3551 Anticipated Federal Category: Safety	Scoping for intersection improvements at Rte. D. Fed State Local 5 0 Future Cost: 1,001 - 2,000	0	5	20
County: Clay Route: MO 9 Job No: 4S3437 Anticipated Federal Category: NHPP	Scoping for pavement resurfacing from North Oak Trafficway to Brookfield Sub. southbound lane only. Fed State Local 12 3 0 Future Cost: 301 - 1,000	10	5	10
County: Clay Route: RT A Job No: 4S3543 Anticipated Federal Category: STBG	Scoping for pavement resurfacing from Rte. 92 to Liberty city limits. AC-State State Local 20 5 0 Future Cost: 1,001 - 2,000	0	5	20
County: Clay Route: CST BRYANT ST Job No: 4S3555 Anticipated Federal Category: NHPP	Scoping for bridge rehabilitation over I-35, 0.3 mile east of Poe Street and 0.5 mile west of I-435. Project involves bridge L0756. Fed State Local 20 5 0 Future Cost: 1,001 - 2,000	0	5	20
County: Clay Route: RT DD Job No: 4S3553 Anticipated Federal Category: STBG	Scoping for pavement resurfacing from Litton Way to Rte. 92. AC-State 20 5 Local 5 0 Future Cost: 1,001 - 2,000	0	5	20
County: Clay Route: RP IS29S TO IS35N Job No: 4I3445 Anticipated Federal Category: NHPP	Scoping for bridge rehabilitation over I-35, 0.2 mile south of Davidson Road and 0.5 mile west of Rte. 1. Project involves bridge A1763. Fed State Local 298 74 0 Future Cost: 5,001 - 10,000		5	367

4/16/21 Section 3 - 25 District Kansas City (TMA) Dollars In Thousands





P.O. Box 270 Jefferson City, MO 65102

		1	YEAR PROJECT	
		Prior Prog.	7/2021- 6/2022	7/2022- 6/2026
County: Jackson Route: MO 150 Job No: 453430 Anticipated Federal Category: STBG	Scoping for pavement resurfacing from East Outer Road of Rte. 291 to Rte. E. AC-State State Local 12 3 0 Future Cost: 1,001 - 2,000	10	5	10
County: Jackson Route: US 169 Job No: 453085 Anticipated Federal Category: NHPP	Environmental Study and engineering for Buck O'Neil bridge over the Missouri River in Kansas City. \$785,000 Cost Share and \$2,050,000 city of Kansas City funds. Fed State Local 1,801 450 0 Future Cost: 0	8,706	2,250	1
County: Jackson Route: MO 210 Job No: 453435 Anticipated Federal Category: STBG	Scoping to replace temporary span wire traffic signal with a permanent steel post span wire traffic signal at Rte. 291. AC-State State Local 16 4 0 Future Cost: 301 - 1,000	10	10	10
County: Jackson Route: US 24 Job No: 4P3500 Anticipated Federal Category: NHPP	Scoping for bridge rehabilitation over Union Pacific Railroad 0.2 mile north of Lake City Buckner Road and 0.3 mile south of Old Lexington Road. Project involves bridge A2725. Fed State Local 16 4 0 Future Cost: 1,001 - 2,000	5	5	15
County: Jackson Route: US 24 Job No: 4P3547 Anticipated Federal Category: NHPP	Scoping for bridge rehabilitations over Fire Prairie Creek and Drainage Ditch from 0.3 mile west of Schuster Road to 0.4 mile east of Burnley Road. Project involves bridges A2721, A2722, A2723, A2724 and A2726. Fed State Local 20 5 0 Future Cost: 1,001 - 2,000	0	5	20
County: Jackson Route: MO 291 Job No: 4P3425 Anticipated Federal Category: NHPP	Scoping for pavement resurfacing from 0.7 mile south of Rte. 150 to Rte. 58. Fed State Local 6 1 0 Future Cost: 1,001 - 2,000	10	2	5
County: Jackson Route: MO 291 Job No: 4P3471 Anticipated Federal Category: NHPP	Scoping for northbound bridge rehabilitation over the Missouri River, 0.6 mile north of Cement City Road to Cobbler Road. Project involves bridge L0568. Fed State Local 12 3 0 Future Cost: 75,001 - 100,000	250	5	10
County: Jackson Route: MO 291 Job No: 4P3552 Anticipated Federal Category: Safety	Scoping for intersection improvements at Rte. 78. Fed State Local 20 5 0 Future Cost: 1,001 - 2,000	0	5	20

4/16/21 Section 3 - 26 District Kansas City (TMA) Dollars In Thousands





P.O. Box 270 Jefferson City, MO 65102

			STATE FISCAL YEAR PROJECT BUDGETING (ENGINEERING)		
		Prior Prog.	7/2021- 6/2022	7/2022- 6/2026	
County: Jackson Route: IS 35 Job No: 4l3292B Anticipated Federal Category: STBG	Scoping to replace sign trusses from Kansas State line to I-670. AC-State State Local 2 0 Future Cost: 1,001 - 2,000	45	10	2	
County: Jackson Route: IS 35 Job No: 4l3512 Anticipated Federal Category: NHPP	Scoping for pavement resurfacing from I-70 to Kansas State line. Fed State Local 12 3 0 Future Cost: 2,001 - 5,000	5	5	10	
County: Jackson Route: US 40 Job No: 453345 Anticipated Federal Category: Safety	Scoping for corridor improvements from Cliff Avenue to Little Blue Parkway. Fed State Local 8 2 0 Future Cost: 2,001 - 5,000	15	5	5	
County: Jackson Route: US 40 Job No: 453439 Anticipated Federal Category: NHPP	Scoping for pavement resurfacing from Sterling Avenue to I-70 in Grain Valley. Fed State Local 12 3 0 Future Cost: 5,001 - 10,000	10	5	10	
County: Jackson Route: IS 435 Job No: 4l3517 Anticipated Federal Category: NHPP	Scoping for pavement resurfacing from Rte. 24 to Rte. 78. Fed State Local 12 3 0 Future Cost: 2,001 - 5,000	5	5	10	
County: Jackson Route: IS 470 Job No: 4l3194 Anticipated Federal Category: NHPP	Scoping for bridge and operational improvements from Little Blue River in Independence to 39th Street in Independence. Project involves bridges A1340, A1349, A1347 and A1346. Fed State Local 270 30 0 Future Cost: 10,001 - 15,000	245	100	200	
County: Jackson Route: IS 470 Job No: 4l3253 Anticipated Federal Category: NHPP	Scoping for interchange improvements at Woods Chapel Road in Lee's Summit. Project involves bridge A2121. Fed State Local 12 3 0 Future Cost: 2,001 - 5,000	405	5	10	
County: Jackson Route: IS 470 Job No: 4l3513 Anticipated Federal Category: NHPP	Scoping for pavement resurfacing from Hickman Mills Drive to Raytown Road. Fed State Local 12 3 0 Future Cost: 2,001 - 5,000	5	5	10	
County: Jackson Route: IS 470 Job No: 4I3521 Anticipated Federal Category: NHPP	Scoping for drainage and pavement improvements at Rte. 291. Fed State Local 3 0 0 Future Cost: 301 - 1,000	0	1	2	

4/16/21 Section 3 - 27 District Kansas City (TMA) Dollars In Thousands





			YEAR PROJECT	
		Prior Prog.	7/2021- 6/2022	7/2022- 6/2026
County: Jackson Route: US 50 Job No: 4P2336 Anticipated Federal Category: NHPP	Scoping for corridor improvements from Colbern Road to Todd George Parkway in Lee's Summit. Fed State Local 2 0 0 Future Cost: 50,001 - 75,000	386	1	1
County: Jackson Route: US 50 Job No: 4P3196 Anticipated Federal Category: NHPP	Scoping for bridge replacement at Rte. 291 North in Lee's Summit. Project involves bridge A1748. Fed State Local 320 80 0 Future Cost: 5,001 - 10,000	1,350	300	100
County: Jackson Route: US 50 Job No: 4P3502 Anticipated Federal Category: STBG	Scoping for slope protection repair between O'Brien Street and Third Street. AC-State State Local 4 0 Future Cost: 1,001 - 2,000	5	5	15
County: Jackson Route: IS 670 Job No: 4I3515 Anticipated Federal Category: NHPP	Scoping for pavement resurfacing from Kansas State line to Troost Ave. Fed State Local 12 3 0 Future Cost: 1,001 - 2,000	5	5	10
County: Jackson Route: IS 70 Job No: 4I1486C Anticipated Federal Category: NHPP	Scoping for corridor improvements from the downtown loop in Kansas City to Rte. 40. Potential Design-Build project. Fed State Local 12 3 0 Future Cost: > 100,000	2,521	5	10
County: Jackson Route: IS 70 Job No: 4I1486D Anticipated Federal Category: NHPP	Scoping for corridor improvements from Paseo to I-435. Fed State Local 135 15 0 Future Cost: 25,001 - 50,000	150	50	100
County: Jackson Route: IS 70 Job No: 4I2293 Anticipated Federal Category: NHPP	Scoping for capacity improvements from Rte. 7 in Blue Springs to Rte. F in Oak Grove. Fed State Local 1,629 181 0 Future Cost: > 100,000	125	800	1,010
County: Jackson Route: IS 70 Job No: 4!3195 Anticipated Federal Category: NHPP	Scoping for corridor improvements from I-435 to I-470. Potential Design-Build project. Fed State Local 27 3 0 Future Cost: 50,001 - 75,000	90	10	20
County: Jackson Route: IS 70 Job No: 4I3211 Anticipated Federal Category: NHPP	Scoping for bridge improvements at Union Pacific Railroad over I-70 in Independence. Project involves bridge L0975. Fed State Local 12 3 0 Future Cost: 10,001 - 15,000	235	5	10





			YEAR PROJECT	
		Prior Prog.	7/2021- 6/2022	7/2022- 6/2026
County: Jackson Route: IS 70 Job No: 4I3416 Anticipated Federal Category: NHPP	Scoping for bridge replacement at 11th Street, 0.1 mile south of 10th Street and 0.1 mile north of 12th Street. Project involves bridge A0243. Fed State Local 566 142 0 Future Cost: 2,001 - 5,000	10	680	28
County: Jackson Route: IS 70 Job No: 4I3455 Anticipated Federal Category: NHPP	Scoping for bridge replacement from 0.5 mile east of Prospect Avenue to 0.5 mile east of 27th Street. Project involves bridges A0293, A0294, A0296, A0298, A0303, A0304 and A0305. Fed State Local 24 6 0 Future Cost: 50,001 - 75,000	20	10	20
County: Jackson Route: IS 70 Job No: 413457 Anticipated Federal Category: NHPP	Scoping for bridge replacement from 0.3 mile east of Troost Avenue to 0.2 mile east of Prospect Avenue. Project involves bridges A0288, A0289 and A0290. Fed State Local 6 0 Future Cost: 15,001 - 25,000	20	10	20
County: Jackson Route: IS 70 Job No: 413459 Anticipated Federal Category: NHPP	Scoping for bridge rehabilitation over Liberty Street and Mulberry Street, from Kansas state line to 0.2 mile west of Broadway Street. Project involves bridge A5658. Fed State Local 12 3 0 Future Cost: 10,001 - 15,000	10	5	10
County: Jackson Route: IS 70 Job No: 4I3491 Anticipated Federal Category: NHPP	Scoping for bridge replacement over Rte. 40, 0.1 mile west of Blue Ridge Boulevard and bridge rehabilitation over Sterling Avenue, 0.7 mile east of Pittman Road. Project involves twin bridges L0973 and bridge L0972. Fed State Local 336 84 0 Future Cost: 10,001 - 15,000	5	20	400
County: Jackson Route: IS 70 Job No: 4l3518 Anticipated Federal Category: Safety	Scoping to add median barrier from Troost Avenue to 0.1 mile east of Rte. 40. Fed State Local 27 3 0 Future Cost: 2,001 - 5,000	5	10	20
County: Jackson Route: IS 70 Job No: 413550 Anticipated Federal Category: NHPP	Scoping for bridge rehabilitation over Sni-A-Bar Creek, 0.8 mile west of Lefholz Road and 0.8 mile east of Rte. AA. Project involves bridge A0167. Fed State Local 20 5 0 Future Cost: 1,001 - 2,000	0	5	20
County: Jackson Route: US 71 Job No: 453224 Anticipated Federal Category: Safety	Scoping to add turn lanes, drainage and upgrade sidewalks from Truman Road to I-470 in Kansas City. Fed State Local 3 0 0 Future Cost: 2,001 - 5,000	102	1	2





P.O. Box 270 Jefferson City, MO 65102

			YEAR PROJECT	
		Prior Prog.	7/2021- 6/2022	7/2022- 6/2026
County: Jackson Route: US 71 Job No: 4S3415 Anticipated Federal Category: NHPP	Scoping for bridge replacement over 12th Street, 0.1 mile south of 10th Street and 0.1 mile north of 13th Street. Project involves bridge A0246. Fed State Local 10 2 0 Future Cost: 301 - 1,000	10	10	2
County: Jackson Route: MO 78 Job No: 453428 Anticipated Federal Category: NHPP	Scoping for resurfacing pavement from I-435 to Rte. 291. Fed State Local 12 3 0 Future Cost: 2,001 - 5,000	10	5	10
County: Jackson Route: RT BB Job No: 4S3342 Anticipated Federal Category: Safety	Scoping for intersection improvements at Duncan Road. Fed State Local 2 0 Future Cost: 1,001 - 2,000	15	5	5
County: Jackson Route: PED CYPRESS OVERPASS Job No: 4S3509 Anticipated Federal Category: STBG	Scoping for bridge improvements over I-70 from Cypress Street to Oakley Street. Projects involves bridges A0318, A0319 and the Cypress Pedestrian Bridge. AC-State State Local 16 4 0 Future Cost: 2,001 - 5,000	10	10	10
County: Jackson Route: RT E Job No: 453542 Anticipated Federal Category: STBG	Scoping for pavement resurfacing from Rte. 50 to Rte. KK. AC-State State Local 5 0 Future Cost: 1,001 - 2,000	0	5	20
County: Jackson Route: RT F Job No: 453534 Anticipated Federal Category: STBG	Scoping for pavement resurfacing from 11th Street to 13th Street. AC-State State Local 20 5 0 Future Cost: 1,001 - 2,000	0	5	20
County: Jackson Route: RT F Job No: 4S3537 Anticipated Federal Category: NHPP	Scoping for culvert replacement over Phillips Creek, 0.5 mile north of Zumait Road and 0.5 mile south of Cline Road. Project involves culvert Y0024. Fed State Local 20 5 0 Future Cost: 1,001 - 2,000	0	5	20
County: Jackson Route: CST HOLMES ST Job No: 453545 Anticipated Federal Category: NHPP	Scoping for bridge replacement over I-670, 0.1 mile north of Truman Road and 0.1 mile south of 13th Street. Project involves bridge A0825. Fed State Local 20 5 0 Future Cost: 1,001 - 2,000	0	5	20

4/16/21 Section 3 - 30 District Kansas City (TMA) Dollars In Thousands





P.O. Box 270 Jefferson City, MO 65102

			YEAR PROJECT ENGINEERING)	
		Prior Prog.	7/2021- 6/2022	7/2022- 6/2026
County: Jackson Route: RP IS670E TO CENTRAL ST Job No: 4I3546 Anticipated Federal Category: NHPP	Scoping for bridge rehabilitation on off-ramp to Central Street, 0.1 mile east of Broadway Street and 0.1 mile west of Wyandotte Street. Project involves bridge A1118. Fed State Local 20 5 0 Future Cost: 1,001 - 2,000	0	5	20
County: Jackson Route: CRD LEFHOLZ RD Job No: 453505 Anticipated Federal Category: NHPP	Scoping for bridge replacement over I-70 south of McQuerry Road and north of Old US Highway 40. Project involves bridge R0135. Fed State Local 3 0 0 Future Cost: 1,001 - 2,000	5	1	2
County: Jackson Route: CRD LEFHOLZ RD Job No: 4S3554 Anticipated Federal Category: NHPP	Scoping for bridge replacement over I-70, 1.6 miles east of Rte. AA and 2.2 miles west of Rte F. Project involves bridge R0135. Fed State Local 5 0 Future Cost: 1,001 - 2,000	0	5	20
County: Jackson Route: CST LITTLE BLUE PKWY Job No: 4I3274 Anticipated Federal Category: NHPP	Scoping for interchange improvements at I-70 in Independence. Fed State Local 16 4 0 Future Cost: 301 - 1,000	65	5	15
County: Jackson Route: CST PITTMAN RD Job No: 453520 Anticipated Federal Category: NHPP	Scoping for drainage improvements at I-70. Fed State Local 3 0 0 Future Cost: 1 - 300	0	1	2
County: Jackson Route: Route AA, Route BB, Jefferson Job No: 4P3390C Anticipated Federal Category: State	Scoping to survey right-of-way at various locations in Grain Valley. Fed State Local 0 200 Future Cost: 0	202	150	50
County: Jackson Route: CST SW 3RD ST Job No: 4P3096B Anticipated Federal Category: State	Scoping for interchange improvements from SW Ward Road to SW Blue Parkway in Lee's Summit. Fed State Local 0 15 0 Future Cost: 2,001 - 5,000	236	5	10
County: Jackson Route: CST TOPPING AVE Job No: 453504 Anticipated Federal Category: NHPP	Scoping for bridge replacement over Rte. 40 east of Oakley Avenue and west of White Avenue. Project involves bridge K0354. Fed State Local 12 3 0 Future Cost: 2,001 - 5,000	5	5	10

4/16/21 Section 3 - 31 District Kansas City (TMA) Dollars In Thousands





			YEAR PROJECT	
		Prior Prog.	7/2021- 6/2022	7/2022- 6/2026
County: Jackson Route: RT W Job No: 453446 Anticipated Federal Category: NHPP	Scoping for bridge replacement over I-435 Project involves bridge A1643. Fed State Local 16 4 0 Future Cost: 10,001 - 15,000	10	5	15
County: Jackson Route: CST W 14TH ST Job No: 453556 Anticipated Federal Category: NHPP	Scoping for bridge replacement over I-35, 0.1 mile west of Pennsylvania Avenue and 0.1 mile east of W 13th Street. Project involves bridge A1122. Fed State Local 20 5 0 Future Cost: 1,001 - 2,000	0	5	20
County: Platte Route: MO 152 Job No: 453528 Anticipated Federal Category: NHPP	Scoping for pavement resurfacing from I-29 to Rte. 169. Fed State Local 5 0 Future Cost: 1,001 - 2,000	0	5	20
County: Platte Route: MO 273 Job No: 453426 Anticipated Federal Category: STBG	Scoping for pavement resurfacing, guardrail replacement, rumble strip replacement and pavement markings from Rte. 45 to Rte. 371. AC-State State Local 17 4 0 Future Cost: 301 - 1,000	10	2	19
County: Platte Route: IS 29 Job No: 4I3087 Anticipated Federal Category: NHPP	Corridor study from Rte. 45 to Rte. 210 in Kansas City. Includes I-35 from I-435 to Rte. 210 and Rte. 169 from NW 68th Street to I-29 in Kansas City. \$640,000 BUJLD funds, \$160,000 city of Kansas City funds. Fed State Local 54 6 0 Future Cost: 15,001 - 25,000	1,268	20	40
County: Platte Route: IS 29 Job No: 4I3441 Anticipated Federal Category: NHPP	Scoping for pavement resurfacing and undersealing from Rte. 273 to 0.8 mile south of Mexico Avenue. Fed State Local 12 3 0 Future Cost: 5,001 - 10,000	10	5	10
County: Platte Route: IS 29 Job No: 4l3506 Anticipated Federal Category: NHPP	Scoping for pavement resurfacing from 0.8 mile south of Mexico Avenue to Rte. 69. Fed State Local 12 3 0 Future Cost: 10,001 - 15,000	5	5	10
County: Platte Route: OR 29 Job No: 4P33901 Anticipated Federal Category: State	Scoping to survey segments of Roanridge Road to sell excess right-of-way parcels near I-435 in Platte City and from Barry Road to south of 56th Street in Kansas City. Fed State Local 0 4 0 Future Cost: 0	202	2	2





P.O. Box 270 Jefferson City, MO 65102

			1	YEAR PROJECT	
			Prior Prog.	7/2021- 6/2022	7/2022- 6/2026
County: Platte Route: MO 45 Anticipated Federal Category: Safety	lo: 4P3544	Scoping for intersection improvements at Jones Meyer Road and Spur 45. Fed State Local 20 5 0 Future Cost: 1,001 - 2,000	0	5	20
County: Platte Route: IS 635 Job N Anticipated Federal Category: NHPP	lo: 4l3519	Scoping for bridge rehabilitation over Missouri River. Project involves bridge A1800. Fed State Local 16 4 0 Future Cost: 2,001 - 5,000	5	5	15
County: Platte Route: IS 635 Job N Anticipated Federal Category: NHPP	lo: 4l3548	Scoping for bridge replacement on ramp to I-29 north, 1.0 mile north of High Drive and 0.5 mile south of 64th Street. Project involves bridge A1688. Fed State Local 20 5 0 Future Cost: 1,001 - 2,000	0	5	20
County: Platte Route: MO 92 Job N Anticipated Federal Category: NHPP	lo: 4P3527	Scoping for pavement resurfacing from Rte. 273 to Rte. DD. Fed State Local 20 5 0 Future Cost: 1,001 - 2,000	0	5	20
County: Platte Route: RT FF Job N Anticipated Federal Category: STBG	lo: 4S3541	Scoping for pavement resurfacing from River Road to Rte. 9. AC-State State Local 5 0 Future Cost: 1,001 - 2,000	0	5	20
County: Platte Route: RT HH Job N Anticipated Federal Category: NHPP	lo: 453434	Scoping for interchange improvements at I-29. Project involves bridge A7784. Fed State Local 400 100 0 Future Cost: 5,001 - 10,000	10	100	400
County: Platte Route: CRD OLD PIKE RD Anticipated Federal Category: NHPP	lo: 453549	Scoping for bridge replacement over I-29, 1.8 miles south of New Market Road and 1.4 miles north of Rte. U. Project involves bridge A0105. Fed State Local 20 5 0 Future Cost: 1,001 - 2,000	0	5	20
County: Platte Route: RT Z Job N Anticipated Federal Category: STBG	lo: 453431	Scoping for pavement resurfacing from I-29 to Clinton County line. AC-State State Local 12 3 0 Future Cost: 1,001 - 2,000	10	5	10

4/16/21 Section 3 - 33 District Kansas City (TMA) Dollars In Thousands





P.O. Box 270 Jefferson City, MO 65102

STATE FISCAL YEAR PROJECT BUDGETING

			ENGINEERING)	
		Prior Prog.	7/2021- 6/2022	7/2022- 6/2026
	Scoping for ITS improvements and to locate areas for future ITS devices at various locations in urban Kansas City District. Fed State Local 24 6 0 Future Cost: 1,001 - 2,000	85	25	5
County: Various Route: Various Job No: 4l3292 Anticipated Federal Category: STBG	Scoping for signing improvements at various locations in the urban Kansas City District. AC-State State Local 24 6 0 Future Cost: 301 - 1,000	85	25	5
County: Various Route: Various Job No: 413467 Anticipated Federal Category: STBG	Scoping for replacement of attenuators at various locations in the urban Kansas City District. AC-State State Local 8 2 0 Future Cost: 1,001 - 2,000	10	5	5
County: Various Route: Various Job No: 4P3093 Anticipated Federal Category: NHPP	Scoping for bridge improvements at various locations in the urban Kansas City District. Fed State Local 12 3 0 Future Cost: 2,001 - 5,000	140	5	10
County: Various Route: Various Job No: 4P3214 Anticipated Federal Category: STBG	Scoping for signal improvements at various locations in the urban Kansas City District. AC-State State Local 32 8 0 Future Cost: 1,001 - 2,000	202	25	15
County: Various Route: Various Job No: 4P3256 Anticipated Federal Category: STBG	Scoping for signal connectivity improvements at various locations in the urban Kansas City District. AC-State State Local 24 6 0 Future Cost: 301 - 1,000	85	25	5
County: Various Route: Various Job No: 4P3293 Anticipated Federal Category: STBG	Scoping for lighting improvements at various locations in the urban Kansas City District. AC-State State Local 24 6 0 Future Cost: 301 - 1,000	85	25	5
County: Various Route: Various Job No: 4P3323 Anticipated Federal Category: Safety	Scoping for design and safety improvements at various locations in the urban Kansas City District. Fed State Local 30 5 0 Future Cost: 1,001 - 2,000	75	25	10
County: Various Route: Various Job No: 4P3390 Anticipated Federal Category: State	Surveying to sell excess right of way in the urban Kansas City District. Fed State Local 0 100 0 Future Cost: 0	400	50	50





P.O. Box 270 Jefferson City, MO 65102

							STATE FISCAL YEAR PROJECT BUDGETING (ENGINEERING)		
							Prior Prog.	7/2021- 6/2022	7/2022- 6/2026
County: Various		Scoping for slide repai	rs at various lo	ocations in the urban k	Cansas City District.	>	10	5	5
Route: Various	Job No: 4P3466			AC-State	State	Local			
Anticipated Federal Category: S	TBG			8	2	0 Future Cost: 1,001 - 2,000			
County: Various		Scoping for sign truss i	nspections on	various routes in the	urban Kansas City Distric	t.	50	50	50
Route: Various	Job No: 4P3508	, , ,	•	Fed	State	Local			
Anticipated Federal Category: N	IHPP			80	20	0			
						Future Cost: 0			
County: Various		Scoping for ITS improv	ements on va	rious routes in the urb	an Kansas City District.		225	25	5
Route: Various	Job No: 453094			AC-State	State	Local			
Anticipated Federal Category: S	TBG			24	6	0			
						Future Cost: 1,001 - 2,000			
		AC-State	Fed	State Loca		Francisco a series as Tatale	40 200	F 247	4244
		555	7,030	1,906 0	District	Engineering Total:	19,308	5,247	4,244

4/16/21 Section 3 - 35 District Kansas City (TMA) Dollars In Thousands



Transportation Planning

P.O. Box 270 Jefferson City, MO 65102

		2022	2023	2024	2025	2026
	State	1,111	391	239	113	52
	AC-State	208	141	102	66	38
	Local	0	0	0	0	0
	Sub-total State	1,319	532	341	179	90
Federal						
	Sub-total Federal	3,928	1,499	1,034	397	172
	Grand Total	5,247	2,031	1,375	576	262



4/16/21 Section 3 - 36 District Kansas City (TMA) Dollars In Thousands





		1	YEAR PROJECT	
		Prior Prog.	7/2021- 6/2022	7/2022- 6/2026
County: Boone Route: US 63C Job No: 5S3411 Anticipated Federal Category: Safety	Scoping for intersection improvements at I-70 in Columbia. Fed State Local 3,870 430 0 Future Cost: 50,001 - 75,000	20	1,300	3,000
County: Boone Route: RP IS70W TO LP70W Job No: 5I3107 Anticipated Federal Category: NHPP	Scoping for bridge improvements over I-70 in Columbia. Project involves bridge L0928. Fed State Local 2 0 0 Future Cost: 2,001 - 5,000	165	1	1
County: Callaway Route: US 54 Job No: 5P3417 Anticipated Federal Category: NHPP	Scoping for intersection improvements at I-70 in Kingdom City. AC-State State Local 60 0 Future Cost: 5,001 - 10,000	10	300	1
County: Cole Route: OR 50 Job No: 5S3418 Anticipated Federal Category: STBG	Scoping for intersection improvements at South Ten Mile Drive in Jefferson City. AC-State State Local 5 1 0 Future Cost: 301 - 1,000	10	5	1
County: Cole Route: RT B Job No: 5S2234 Anticipated Federal Category: STBG	Scoping for intersection improvements at Rte. M and Rte. W in Wardsville. AC-State State Local 2 0 0 Future Cost: 301 - 1,000	53	1	1
County: Dent Route: RT TT Job No: 5S3566 Anticipated Federal Category: NHPP	Scoping for bridge improvement over Crooked Creek. Project involves bridge R0808. Fed State Local 2 0 0 Future Cost: 301 - 1,000	0	1	1
County: Laclede Route: IS 44 Job No: 5I3414 Anticipated Federal Category: NHPP	Scoping for flood improvements at the Gasconade River. Potential Design-Build Project. Fed State Local 5 1 0 Future Cost: 25,001 - 50,000	10	5	1
County: Miller Route: MO 52 Job No: 5P3419 Anticipated Federal Category: NHPP	Scoping for intersection and capacity improvements at Bus. 54 in Eldon. AC-State State Local 2 0 0 Future Cost: 301 - 1,000	10	1	1
County: Miller Route: US 54 Job No: 5P3507 Anticipated Federal Category: NHPP	Scoping for intersection improvements at various locations in Cole and Miller Counties. Fed State Local 1,357 339 0 Future Cost: 25,001 - 50,000	750	100	1,596



			YEAR PROJECT	
		Prior Prog.	7/2021- 6/2022	7/2022- 6/2026
County: Moniteau Route: RT CC Job No: 5S3555 Anticipated Federal Category: NHPP	Scoping for bridge improvement over South Moreau Creek. Project involves bridge A1835. Fed State Local 2 0 0 Future Cost: 301 - 1,000	0	1	1
County: Moniteau Route: US 50 Job No: 5P0630 Anticipated Federal Category: NHPP	Scoping for corridor improvements from east of Tipton to west of California. Fed State 2 0 0 Future Cost: 15,001 - 25,000	831	1	1
County: Osage Route: US 63 Job No: 5P0950B Anticipated Federal Category: NHPP	Scoping for corridor improvements from Rte. 50 to south of Westphalia. Fed State Local 2 0 0 Future Cost: 25,001 - 50,000	300	1	1
County: Phelps Route: IS 44 Job No: 5I3228 Anticipated Federal Category: NHPP	Scoping for safety and capacity improvements at the Rte. 72 interchange in Rolla. AC-State State Local 2 0 0 Future Cost: 10,001 - 15,000	13	1	1
County: Phelps Route: US 63 Job No: 5P3537 Anticipated Federal Category: NHPP	Scoping for bridge improvement over Little Piney Creek. Project involves bridge J0115. AC-State State Local 2 0 0 Future Cost: 1,001 - 2,000	0	1	1
County: Pulaski Route: SP 44 Job No: 5S3415 Anticipated Federal Category: NHPP	Scoping for intersection improvements at Eastlawn Avenue in St. Robert. AC-State State Local 2 0 0 Future Cost: 1,001 - 2,000	15	1	1
County: Various Route: Various Job No: 5P3402 Anticipated Federal Category: State	Surveying to sell excess right of way parcels in the Central District. Fed State Local 0 16 0 Future Cost: 0	30	15	1
County: Various Route: Various Job No: 553421 Anticipated Federal Category: STBG	Traffic safety studies at various locations in Central District. AC-State State Local 2 0 0 Future Cost: 0	151	1	1
County: Various Route: Various Job No: 5S3503 Anticipated Federal Category: STBG	Scoping for slide repairs at various locations in Central District. AC-State State Local 4 0 0 0 Future Cost: 2,001 - 5,000	200	2	2
	AC-State Fed State Local 262 5,242 847 0 District Engineering Total:	2,568	1,738	4,613



Transportation Planning

P.O. Box 270 Jefferson City, MO 65102

	_	2022	2023	2024	2025	2026
	State	227	171	250	100	99
	AC-State	252	10	0	0	0
	Local	0	0	0	0	0
	Sub-total State	479	181	250	100	99
Federal						
	Sub-total Federal	1,259	1,436	1,750	400	397
	Grand Total	1,738	1,617	2,000	500	496



4/16/21 Section 3 - 39 District Central Dollars In Thousands





			YEAR PROJECT	
			7/2021-	7/2022-
[cu		Prior Prog.	6/2022	6/2026
County: Franklin Route: MO 100 Job No: 6P3522 Anticipated Federal Category: Safety	Traffic study for various intersection safety improvements from 0.1 mile east of Dubois Creek to 1.0 mile west of Rte. AT. Fed State Local 12 3 0 Future Cost: 0	500	5	10
County: Franklin Route: MO 100 Job No: 6P3635 Anticipated Federal Category: NHPP	Scoping for pavement resurfacing and Safety improvements from Rte. OO to 0.8 mile east of Rte. 109. Fed State Local 518 129 0 Future Cost: 5,001 - 10,000	0	100	547
County: Franklin Route: IS 44 Job No: 6I2011B Anticipated Federal Category: NHPP	Scoping for pavement improvements from 1.25 miles east of Rte. O to Rte. 100. Fed State Local 2 0 0 Future Cost: 25,001 - 50,000	76	1	1
County: Franklin Route: IS 44 Job No: 6I2073 Anticipated Federal Category: NHPP	Scoping for interchange improvements from 0.15 miles east of Rte. AH to Rte. O. Project involves bridges L0865, L0866 and L0931. Fed State Local 3 0 0 Future Cost: 25,001 - 50,000	312	1	2
County: Franklin Route: OR 44 Job No: 653608 Anticipated Federal Category: STBG	Scoping for pavement resurfacing, pavement repairs and upgrade guardrails from west of the Rte. AH overpass to Rte. 50. AC-State State Local 160 40 0 Future Cost: 1,001 - 2,000	0	5	195
County: Franklin Route: MO 47 Job No: 6P3297 Anticipated Federal Category: NHPP	Scoping for pavement repair from north of Miller Drive to north of Cardwell Street. Fed State Local 8 2 0 Future Cost: 301 - 1,000	130	5	5
County: Franklin Route: MO 47 Job No: 6P3661 Anticipated Federal Category: NHPP	Scoping for corridor improvements from Rte. 100 to I-44. Project involves various bridges. AC-State State Local 1,200 300 0 Future Cost: 50,001 - 75,000	0	200	1,300
County: Franklin Route: US 50 Job No: 6P2350 Anticipated Federal Category: NHPP	Scoping for intersection improvements from west of Rte. AT to I-44. Project involves bridge A6361. Fed State Local 3 0 0 Future Cost: 5,001 - 10,000	502	1	2





		1	YEAR PROJECT	
		Prior Prog.	7/2021- 6/2022	7/2022- 6/2026
County: Franklin Route: CRD OLD HIGHWAY 100 Job No: 6S3627 Anticipated Federal Category: STBG	Scoping for bridge replacement 0.21 miles east of Fifth Street. Project involves bridge 4330001. AC-State State Local 68 0 Future Cost: 0	0	5	335
County: Franklin Route: Various Job No: 6P3590 Anticipated Federal Category: STBG	Completion of bridge rehabilitation checklist on various routes in Franklin County. AC-State State Local 120 30 0 Future Cost: 0	50	50	100
County: Franklin Route: RT YY Job No: 653369 Anticipated Federal Category: STBG	Scoping for pavement repair and upgrade guardrail from Rte. Y to Rte. 185 near Lyon. AC-State State Local 4 0 0 Future Cost: 1,001 - 2,000	251	1	3
County: Jefferson Route: IS 55 Job No: 6l3526 Anticipated Federal Category: NHPP	Scoping for corridor improvements along the I-55 corridor from 0.5 mile north of Rte. Z to 1 mile south of Rte. 67. Potential Design-Build project. Fed State Local 5,400 600 0 Future Cost: > 100,000	4,000	4,000	2,000
County: Jefferson Route: OR 55 Job No: 6S3374 Anticipated Federal Category: STBG	Scoping for bridge rehabilitation over railroad tracks on Weier Road. Project involves bridge A0955. AC-State State Local 36 0 Future Cost: 301 - 1,000	161	5	175
County: Jefferson Route: US 61 Job No: 6P3400 Anticipated Federal Category: Safety	Scoping for safety improvements at Castle Acres Road and River Cement Road near Selma. Fed State Local 12 3 0 Future Cost: 301 - 1,000	150	5	10
County: Jefferson Route: Various Job No: 6P3586 Anticipated Federal Category: STBG	Completion of bridge inspection checklist at various locations in Jefferson County. AC-State State Local 120 30 0 Future Cost: 0	50	50	100
County: Jefferson Route: RT Z Job No: 653403 Anticipated Federal Category: STBG	Scoping for relocating Weier Road and add signals located west of I-55 in Pevely. AC-State State Local 12 3 0 Future Cost: 1,001 - 2,000	200	5	10
County: St. Charles Route: MO 364 Job No: 6P3663 Anticipated Federal Category: NHPP	Scoping for bridge deck sealing on the Missouri River Bridge. Project involves bridge A5585. AC-State State Local 112 28 0 Future Cost: 1,001 - 2,000	0	30	110





		1	YEAR PROJECT	
		Prior Prog.	7/2021- 6/2022	7/2022- 6/2026
County: St. Charles Route: MO 370 Job No: 6P3554 Anticipated Federal Category: NHPP	Scoping for bridge rehabilitation over the Missouri River. Project involves bridge A4557. Fed State Local 1,592 398 0 Future Cost: 25,001 - 50,000	0	10	1,980
County: St. Charles Route: IS 64 Job No: 6I3033 Anticipated Federal Category: NHPP	Scoping for capacity improvements from I-70 to Rte. K. Includes bridges L0428,A1456 and A6754. AC-State State Local 20 5 0 Future Cost: 25,001 - 50,000	125	5	20
County: St. Charles Route: IS 64 Job No: 6I3527 Anticipated Federal Category: NHPP	Scoping for interchange improvements at I-64 and I-70 interchange. Potential Design-Build. Fed State Local 2,160 240 0 Future Cost: 25,001 - 50,000	1,200	1,000	1,400
County: St. Charles Route: IS 70 Job No: 6I3493 Anticipated Federal Category: NHPP	Scoping for drainage and subgrade improvements from Warren County line to Wentzville Parkway. Fed State Local 0 0 Future Cost: 301 - 1,000	201	1	1
County: St. Charles Route: MO 94 Job No: 6S3313 Anticipated Federal Category: NHPP	Scoping for pavement resurfacing on First Capitol Drive from I-70 to Kingshighway Street. AC-State State Local 2 0 Future Cost: 301 - 1,000	25	5	5
County: St. Charles Route: RT N Job No: 6S3314 Anticipated Federal Category: STBG	Scoping for pavement improvements from Rte. T near Pauldingville to I-64. AC-State State Local 5 0 0 Future Cost: 301 - 1,000	13	1	4
County: St. Charles Route: RT N Job No: 6S3342 Anticipated Federal Category: STBG	Environmental study from I-64 to Point Prairie Road at Jackson Road in St. Charles County. AC-State State Local O Future Cost: 0	1,503	5	5
County: St. Charles Route: RT N Job No: 653342B Anticipated Federal Category: STBG	Scoping to add lanes and build new lanes west of Wyndgate Ridge Drive to east of Sommers road. AC-State State Local 728 182 0 Future Cost: 0	0	5	905
County: St. Charles Route: Various Job No: 6P3587 Anticipated Federal Category: STBG	Completion of bridge inspection checklist at various locations in St. Charles County. AC-State State Local 120 30 0 Future Cost: 0	50	50	100





		1	YEAR PROJECT	
		Prior Prog.	7/2021- 6/2022	7/2022- 6/2026
County: St. Charles Route: RT Y Job No: 6S3607 Anticipated Federal Category: STBG	Scoping for pavement treatment from Flatwoods Road to Rte. 79. AC-State 5 0 Local 0 Future Cost: 1 - 300	0	1	4
County: St. Louis Route: MO 100 Job No: 6P3412 Anticipated Federal Category: NHPP	Scoping for turn lane improvements from Rte. OO to west of Rte. T. Fed State Local 2 0 0 Future Cost: 2,001 - 5,000	102	1	1
County: St. Louis Route: MO 141 Job No: 6P3188 Anticipated Federal Category: NHPP	Scoping for interchange improvements at Rte. 141 and Rte. 364 interchange in Maryland Heights. AC-State State Local 3 0 0 Future Cost: 2,001 - 5,000	394	1	2
County: St. Louis Route: IS 170 Job No: 6l3567 Anticipated Federal Category: NHPP	Scoping for bridge rehabilitation over Ladue, Galleria, Clayton, Brentwood and Forest Park Parkway interchange. Project involves bridges A2779, A2780, A2782, A2788, A2790, A8011, A8012 and A8015. Fed State Local 268 30 0 Future Cost: 2,001 - 5,000		98	200
County: St. Louis Route: IS 270 Job No: 6l3020 Anticipated Federal Category: NHPP	Scoping for corridor improvements from I-70 to west of the Mississippi River. Project involves various bridges. Potential Design-Build project. Fed State Local 0 0 Future Cost: > 100,000	2,710	1	2
County: St. Louis Route: IS 270 Job No: 6l3618 Anticipated Federal Category: STBG	Scoping for culvert rehabilitation at Rte. AC. Project involves culvert J0888. AC-State State Local 16 4 0 Future Cost: 1 - 300	0	5	15
County: St. Louis Route: IS 44 Job No: 6l3029B Anticipated Federal Category: NHPP	Scoping for bridge trail connection for new pedestrian bridge over the Meramec river. Fed State Local 2 0 0 Future Cost: 301 - 1,000	0	1	1
County: St. Louis Route: IS 55 Job No: 6l3565 Anticipated Federal Category: NHPP	Scoping for bridge painting from St. Louis County to St. Louis City east of Lindbergh Boulevard to south of 2nd Street. Project involves bridges A0607, A0591, A1076, A1276 and A1085. Fed State Local 4 0 0 Future Cost: 5,001 - 10,000	1	1	3





		STATE FISCAL	YEAR PROJECT ENGINEERING)	
		Prior Prog.	7/2021- 6/2022	7/2022- 6/2026
County: St. Louis Route: IS 64 Anticipated Federal Category: NHPP	Scoping for study of interchange configuration at I-64 and Rte. 141 interchange. Project involves bridges A4344, A4350, A4066, A4067 and A4705. Fed State Local 3 0 0 Future Cost: 2,001 - 5,000	191	1	2
County: St. Louis Route: OR 64 Job No: 653237 Anticipated Federal Category: NHPP	Scoping for bridge improvements at Creve Coeur Creek and Rte. 141 and at Clayton Road over Rte. 141. Project involves bridges A4784, A4785, A4344, A4064 and A4067. Fed State Local 8 2 0 Future Cost: 2,001 - 5,000	367	5	5
County: St. Louis Route: US 67 Job No: 6S3625 Anticipated Federal Category: STBG	Scoping for pavement resurfacing and upgrade pedestrian facilities to comply with the ADA Transition Plan from Rte. AC to Candle Light Lane. AC-State State Local 340 85 0 Future Cost: 5,001 - 10,000	0	50	375
County: St. Louis Route: IS 70 Anticipated Federal Category: NHPP	Scoping for corridor improvements from Rte. 141 to 1-270. Project involves various bridges. AC-State 1,350 State 150 Future Cost: > 100,000	0	200	1,300
County: St. Louis Route: RT D Job No: 6S3553 Anticipated Federal Category: NHPP	Scoping for bridge and culvert rehabilitation over railroad tracks west of Walton Street, Union Pacific Railroad, River Des Peres and Metrolink. Project involves bridges A7109, A3885, B0388 and A5328. Fed State Local 192 48 0 Future Cost: 1,001 - 2,000	10	75	165
County: St. Louis Route: RP IS64E TO IS170W Job No: 6I3634 Anticipated Federal Category: NHPP	Scoping for bridge rehabilitation on ramps between I-170 and I-64. Project involves bridges A8013 and A8014. Fed State Local 92 10 0 Future Cost: 1,001 - 2,000	0	22	80
County: St. Louis Route: CST NORTH HANLEY RD Job No: 6S3271 Anticipated Federal Category: NHPP	Scoping for ADA Transition Plan improvements at I-70. Project involves bridge A6175. Fed State Local 4 0 0 0 Future Cost: 2,001 - 5,000	104	1	3
County: St. Louis Route: Various Anticipated Federal Category: STBG	Completion of bridge inspection checklist at various locations in St. Louis County. AC-State State Local 120 30 0 Future Cost: 0	50	50	100



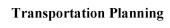


		1	YEAR PROJECT	
		Prior Prog.	7/2021- 6/2022	7/2022- 6/2026
County: St. Louis City Route: IS 64 Job No: 6I3441 Anticipated Federal Category: NHPP	Scoping for bridge rehabilitations between Boyle Avenue and Clayton Avenue. Project involves bridges A3893, A3651 and L0669. Fed State Local 70 17 0 Future Cost: 1,001 - 2,000	11	3	84
County: St. Louis City Route: IS 64 Job No: 6I3502 Anticipated Federal Category: NHPP	Scoping for bridge rehabilitation eastbound I-64 east of North Sarah Street to east of Vandeventer Avenue. Project involves bridge L0667. Fed State Local 1,697 424 0 Future Cost: 15,001 - 25,000	2	2	2,119
County: St. Louis City Route: IS 64 Job No: 6I3503 Anticipated Federal Category: NHPP	Scoping to modify interchange configuration at I-64 and Grand Avenue. Project involves bridges A0549 and A3740. Fed State Local 0 0 Future Cost: 10,001 - 15,000	2	2	6
County: St. Louis City Route: IS 64 Job No: 6I3574 Anticipated Federal Category: NHPP	Scoping for bridge rehabilitation and painting from west of Compton Avenue to west of Clayton Avenue. Project involves bridge A3594. Fed State Local 1,264 140 0 Future Cost: 15,001 - 25,000	2	1	1,403
County: St. Louis City Route: IS 64 Job No: 6I3585 Anticipated Federal Category: NHPP	Scoping for combined conceptual engineering and asset management needs from Kingshighway Boulevard to Jefferson Avenue. Fed State Local 981 109 0 Future Cost: 0	10	900	190
County: St. Louis City Route: RP MARKET ST TO IS64W Job No: 6I3440 Anticipated Federal Category: NHPP	Scoping for bridge rehabilatation and replacement at I-64/ Market Street ramps. Project involves bridges A3636, A0835, A3741 and A0832. Fed State Local 376 93 0 Future Cost: 2,001 - 5,000	11	2	467
County: St. Louis City Route: RP PAPIN ST E TO IS64E Job No: 6I3502B Anticipated Federal Category: NHPP	Scoping for bridge rehabilitation on eastbound on ramp bridge from Papin Street. Project involves bridge A3735. Fed State Local 8 0 0 Future Cost: 1,001 - 2,000	1	2	6





		STATE FISCAL	YEAR PROJECT	
		Prior Prog.	7/2021- 6/2022	7/2022- 6/2026
County: St. Louis City Route: Various Job No: 6P3588 Anticipated Federal Category: STBG	Completion of bridge inspection checklist at various locations in St. Louis City. AC-State State Local 120 30 0 Future Cost: 0	50	50	100
County: St. Louis City Route: CST WEBER RD Job No: 6S3442 Anticipated Federal Category: NHPP	Scoping for bridge replacements and ramp realignment on Weber Road, Loughborough Avenue over I-55, northbound I-55 exit and on ramps at Loughborough Avenue. Project involves bridges A0918 and A1077. State Local 731 183 0 Future Cost: 5,001 - 10,000	11	23	891
County: St. Louis City Route: CST WEST FLORISSANT AVE Job No: 6S3552 Anticipated Federal Category: NHPP	Scoping for bridge rehabilitation over Terra West Belt Railroad. Project involves bridge A0482. Fed State Local 35 8 0 Future Cost: 301 - 1,000	3	1	42
County: Various Route: Various Job No: 613352 Anticipated Federal Category: STBG	Scoping for signage improvements on various routes throughout the St. Louis District. AC-State State Local 3 0 0 Future Cost: 1 - 300	103	1	2
County: Various Route: Various Job No: 6P3497 Anticipated Federal Category: STBG	Scoping for design guidance for arterials in the St. Louis District. AC-State State Local 120 30 0 Future Cost: 0	800	145	5
County: Various Route: Various Job No: 6P3510 Anticipated Federal Category: STBG	Scoping for ADA Transition Plan improvements at various locations in the St. Louis District. Potential Design-Build project. AC-State State Local 560 140 0 Future Cost: 25,001 - 50,000	1,100	300	400
County: Various Route: Various Job No: 6P3593 Anticipated Federal Category: STBG	Scoping for ITS asset management improvements to closed circuit television system cameras along various routes in the St. Louis District. AC-State State Local 35 8 0 Future Cost: 301 - 1,000	5	5	38
County: Various Route: Various Job No: 6P3594 Anticipated Federal Category: STBG	Scoping for ITS asset management improvements to dynamic message signs at various locations around the St. Louis District. AC-State State Local 64 16 0 Future Cost: 1,001 - 2,000	5	5	75





P.O. Box 270 Jefferson City, MO 65102

STATE FISCAL YEAR PROJECT BUDGETING

						(ENGINEERING)
							7/2021-	7/2022-
						Prior Prog.	6/2022	6/2026
County: Various	Scoping for future proj	ects on variou	is routes in the S	t. Louis district.		150	50	1
Route: Various Job No: 6P3598			AC-State	State	Local			
Anticipated Federal Category: STBG			41	10	0			
•					Future Cost: 0			
County: Various	Surveying to sell excess	right of way i	parcels in St. Lou	is District.		452	200	400
Route: Various Job No: 6S3409			Fed	State	Local			
Anticipated Federal Category: State			0	600	0			
					Future Cost: 0			
County: Various	Scoping for on-call util	ity permit insp	ections at variou	us locations in the St. Louis	District.	100	200	1
Route: Various Job No: 6S3601	, •		Fed	State	Local			
Anticipated Federal Category: State			0	201	0			
, , , , , , , , , , , , , , , , , , , ,					Future Cost: 0			
	AC-State	Fed	State	Local	-t Formion and Takalı	46.246		4=040
	5,810	15,460	4,499	0 Distric	ct Engineering Total:	16,246	7,956	17,813



Transportation Planning

P.O. Box 270 Jefferson City, MO 65102

		2022	2023	2024	2025	2026
	State	1,285	1,388	928	457	441
	AC-State	1,049	3,074	1,390	231	66
	Local	0	0	0	0	0
	Sub-total State	2,334	4,462	2,318	688	507
Federal						
	Sub-total Federal	5,622	4,014	2,026	1,818	1,980
	Grand Total	7,956	8,476	4,344	2,506	2,487



4/16/21 Section 3 - 48 District St. Louis Dollars In Thousands






			YEAR PROJECT	T BUDGETING
		Prior Prog.	7/2021- 6/2022	7/2022- 6/2026
County: Barry Route: US 60 Job No: 7P073 0 Anticipated Federal Category: NHPP	Scoping for capital and safety improvements from Monett to Marionville and on Rte. 37 from Monett to the Arkansas State line. AC-State State Local 80 Future Cost: > 100,000	3,264	20	80
County: Barton Route: US 160 Job No: 7P3540 Anticipated Federal Category: STBG	Scoping for intersection, operational, and safety improvements from Rte. T to Rtes. MM and FF in Dade County. AC-State State Local 20 5 0 Future Cost: 1,001 - 2,000	0	5	20
County: Barton Route: IS 49 Job No: 7I3426 Anticipated Federal Category: NHPP	Scoping for bridge improvement on the southbound lanes over the North Fork of the Spring River. Project involves bridge G0578. Fed State Local 18 2 0 Future Cost: 2,001 - 5,000	20	10	10
County: Bates Route: MO 52 Job No: 7P3538 Anticipated Federal Category: STBG	Scoping for capital improvements on Fort Scott Street from Fran Avenue to Loop 49 (Orange Street) in Butler. Project involves bridge RB00701. AC-State State Local 40 10 0 Future Cost: 15,001 - 25,000	0	10	40
County: Benton Route: US 65 Job No: 8P236' Anticipated Federal Category: NHPP	Scoping for capital and operational improvements from Warsaw to Buffalo. AC-State State Local 40 10 0 Future Cost: 25,001 - 50,000	10	10	40
County: Cass Route: MO 7 Job No: 7P331: Anticipated Federal Category: Safety	Scoping for safety improvements from Rte. B in Creighton to County Road NW-351. Fed State Local 4 0 0 Future Cost: 301 - 1,000	86	2	2
County: Cedar Route: MO 32 Job No: 7P3286 Anticipated Federal Category: STBG	Scoping for roadway improvements from Rte. 97 west of Stockton to Rte. 13 in Bolivar. AC-State State Local 20 5 0 Future Cost: 5,001 - 10,000	20	5	20
County: Cedar Route: MO 39 Job No: 7P3474 Anticipated Federal Category: NHPP	Scoping for bridge improvements over Cedar Creek, on Rte. 97 over Horse Creek and on Rte. H over Monegaw Creek in St. Clair County. Project involves bridges X0190, S0979 and T0467. Fed State Local 240 60 0 Future Cost: 2,001 - 5,000	0	200	100





				YEAR PROJECT ENGINEERING)	
			Dries Dres	7/2021- 6/2022	7/2022- 6/2026
County: Christian		Scoping for intersection safety improvements and passing lanes from 0.3 mile north of Riverdale Road to Rte.	Prior Prog. 16	2	2
Route: MO 13 Anticipated Federal Category:	Job No: 8P3142 Safety	248 south junction. Fed State Local 4 0 0 Future Cost: 15,001 - 25,000			
County: Christian Route: US 65 Anticipated Federal Category:	Job No: 7P3427 Safety	Scoping for safety and capital improvements from Rte. EE in Ozark to the Arkansas State line. Fed State Local 225 25 0 Future Cost: 25,001 - 50,000	0	50	200
County: Christian Route: RT EE Anticipated Federal Category:	Job No: 753052 STBG	Scoping for safety improvements on various sections from Rte. 160 near Highlandville to Rte. 65. AC-State State Local 92 23 0 Future Cost: 5,001 - 10,000	0	25	90
County: Dallas Route: MO 64 Anticipated Federal Category:	Job No: 7P3542 NHPP	Scoping for bridge replacement over the Niangua River west of Marigold Drive. Project involves bridge J0782. Fed State Local 16 4 0 Future Cost: 1,001 - 2,000	0	5	15
County: Greene Route: OR 60 Anticipated Federal Category:	Job No: 753488 STBG	Scoping for outer road improvements from Rte. 125 to County Road 243 in Rogersville. AC-State State Local 62 16 0 Future Cost: 1,001 - 2,000	50	50	28
County: Greene Route: RT V Anticipated Federal Category:	Job No: 753486 NHPP	Scoping for bridge replacement over Clear Creek north of Ash Grove. Fed State Local 12 0 Future Cost: 1,001 - 2,000	20	20	40
County: Henry Route: MO 13 Anticipated Federal Category:	Job No: 4P1117 NHPP	Scoping for corridor improvements from Johnson County to 1.7 miles north of Clinton. Fed State Local 12 3 0 Future Cost: 25,001 - 50,000	38	5	10
County: Henry Route: MO 7 Anticipated Federal Category:	Job No: 7P3429 STBG	Scoping for safety and capital improvements on Ohio Street from Pawnee Street in Clinton to Rte. 65 in Warsaw. AC-State State Local 80 20 0	0	20	80
		Future Cost: 25,001 - 50,000			





			YEAR PROJECTENGINE	
		Prior Prog.	7/2021- 6/2022	7/2022- 6/2026
County: Henry Route: MO 7 Job No: 7P3520 Anticipated Federal Category: NHPP	Scoping for bridge preventive maintenance on southbound bridge over Fields Creek west of Clinton. Project involves bridge A5359. AC-State State Local 6 0 0 5 Future Cost: 1 - 300	0	2	4
County: Jasper Route: MO 171 Job No: 7P3539 Anticipated Federal Category: NHPP	Scoping for capital improvements and intersection improvements from the Kansas State line to Fir Road in Carl Junction. AC-State 40 State Local 0 Future Cost: 25,001 - 50,000	0	10	40
County: Jasper Route: IS 44 Job No: 7P0797M Anticipated Federal Category: NHPP	Scoping for roadway improvements at the I-49 and Rte. 59 interchange in Fidelity. Fed State Local 90 10 0 Future Cost: 25,001 - 50,000	155	20	80
County: Jasper Route: IS 49 Job No: 710797C Anticipated Federal Category: NHPP	Scoping for interchange improvements at Rte. 171 in Carthage. AC-State 90 10 Euture Cost: 75,001 - 100,000	0	20	80
County: Jasper Route: LP 49 Job No: 7P0752 Anticipated Federal Category: NHPP	Scoping for intersection improvements on Madison Avenue from Rte. 171 (MacArthur Boulevard) to 13th Street in Webb City. Fed State Local 80 20 0 Future Cost: 2,001 - 5,000		20	80
County: Jasper Route: MO 66 Job No: 752185 Anticipated Federal Category: STBG	Scoping for roadway improvements on Seventh Street from 0.5 mile west of Rte. P to 0.1 mile west of Bus. 71 in Joplin. Fed State Local 8 2 0 Future Cost: 25,001 - 50,000	286	10	0
County: Jasper Route: MO 66 Job No: 752185B Anticipated Federal Category: STBG	Scoping for pavement, ADA Transition Plan and operational improvements on 7th Street from Rte. P (Schifferdecker Avenue) to Maiden Lane in Joplin. AC-State State Local 1,480 370 0 Future Cost: 5,001 - 10,000	0	800	1,050
County: Jasper Route: MO 66 Job No: 752185E Anticipated Federal Category: STBG	Scoping for pavement, ADA Transition Plan and operational improvements on 7th Street from St. Louis Avenue to Loop 49 (Rangeline Road) in Joplin. AC-State State Local 1,538 384 0 Future Cost: 5,001 - 10,000	0	800	1,122





		1	YEAR PROJECT ENGINEERING)	
			7/2021-	7/2022-
C. I. Lucia		Prior Prog.	6/2022	6/2026
County: Jasper Route: MO 96 Job No: 7P3537	Scoping for pavement and operational improvements on Central Avenue from I-49 to Rte. 571 (Garrison Street)	0	50	200
Anticipated Federal Category: NHPP	in Carthage. AC-State State Local			
Anticipated rederat Category. Wife	200 50 0			
	Future Cost: 5,001 - 10,000			
County: Jasper	Scoping for railroad crossing and intersection improvements on 32nd Street at Kansas City Southern Railway in	10	10	40
Route: RT FF Job No: 753059	Joplin.			
Anticipated Federal Category: NHPP	AC-State State Local 40 10 0			
	Future Cost: 15,001 - 25,000			
County: Jasper	Scoping for new sidewalks on Newman Road from Loop 49 (Range Line Road) to Duquesne Road and on Loop	46	2	0
Route: RT TT Job No: 7P2193	49 (Range Line Road) from 0.1 mile north of Newman Road to North Park Lane. Project involves bridge L0832.			
Anticipated Federal Category: STBG	Fed State Local			
	2 0 Future Cost: 1 - 300			
County: Lawrence		0	10	20
Route: MO 37 Job No: 7P3413	Scoping for bridge improvement over Dry Branch in Pierce City. Project involves bridge L0055. Fed State Local		10	20
Anticipated Federal Category: NHPP	24 6 0			
	Future Cost: 301 - 1,000			
County: Lawrence	Scoping for bridge improvement over Honey Creek. Project involves bridge K0008.	17	200	54
Route: MO 39 Job No: 7P3384	Fed State Local 204 50 0			
Anticipated Federal Category: NHPP	Future Cost: 1,001 - 2,000			
County: Lawrence	Scoping for roadway improvements west of Marionville to County Road 194.	992	15	60
Route: US 60 Job No: 8P0687	AC-State State Local			
Anticipated Federal Category: NHPP	60 15 0			
	Future Cost: 50,001 - 75,000		_	_
County: Newton Route: MO 43 lob No: 753045	Scoping for roadway improvements on Hearnes Boulevard from Rte. FF (32nd Street) to I-44.	16	2	4
,	Fed State Local 6 0 0			
Anticipated Federal Category: STBG	Future Cost: 2,001 - 5,000			
County: Newton	Scoping for safety improvements from the Oklahoma State line to Rte. 360 in Greene County and from 2 miles	160	10	40
Route: IS 44 Job No: 7I3286	east of Rte. 125 to Rtes. Y and J in Conway.			
Anticipated Federal Category: Safety	Fed State Local			
	45 5 0 Future Cost: 10,001 - 15,000			
	Tuture Cost. 10,001 - 13,000			





			STATE FISCAL	YEAR PROJECT	
				7/2021-	7/2022-
			Prior Prog.	6/2022	6/2026
County: Newton Route: IS 44 Job No: Anticipated Federal Category: NHPP	713541	Scoping for capital and operational improvements from the Oklahoma State Line in Joplin to the I-49 North Jct. in Fidelity. AC-State State Local 45 5 0 Future Cost: > 100,000	0	10	40
County: Stone Route: MO 265 Anticipated Federal Category: Safety	753314	Scoping for safety improvements from Rte. 76 to Rte. 65. Fed State Local 4 0 Future Cost: 5,001 - 10,000	86	2	2
County: Stone Route: MO 76 Job No: Anticipated Federal Category: NHPP	8P2360	Scoping for capital improvements and intersection improvements from Rte. 13 in Branson West to Rte. 376 in Branson. Fed State Local 40 10 0 Future Cost: 25,001 - 50,000	170	10	40
County: Taney Route: US 160 Job No: Anticipated Federal Category: NHPP	7P3107N	Scoping for bridge improvement over Beaver Creek. Project involves bridge L0382. Fed State Local 192 48 0 Future Cost: 2,001 - 5,000	316	10	230
County: Taney Route: US 160 Job No: Anticipated Federal Category: NHPP	7P3505	Scoping for bridge improvement over Swan Creek. Project involves bridge J0952. Fed State Local 160 40 0 Future Cost: 1,001 - 2,000	0	50	150
County: Taney Route: BU 65 Job No: Anticipated Federal Category: NHPP	753380	Scoping for bridge improvement over Missouri and Northern Arkansas Railroad in Hollister. Project involves bridge J0710. Fed State Local 40 10 0 Future Cost: 2,001 - 5,000	30	10	40
County: Taney Route: RT F Job No: Anticipated Federal Category: Safety	7P3315	Scoping for safety improvements from Rte. 65 to Rte. 160 and on Rte. 160 from Rte. F to Rte. H in Forsyth. Fed State Local 4 0 0 Future Cost: 5,001 - 10,000	86	2	2
County: Various Route: Various Job No: Anticipated Federal Category: State	7P3028	Surveying to sell excess right of way in the rural Southwest District. Fed State Local 0 40 0 Future Cost: 0	110	20	20





			YEAR PROJECT	T BUDGETING
		Prior Prog.	7/2021- 6/2022	7/2022- 6/2026
County: Various Route: Various Job No: 7P3101 Anticipated Federal Category: STBG	Scoping for ADA Transition Plan improvements at various locations in the rural Southwest District. Fed State Local 80 20 0 Future Cost: 2,001 - 5,000	212	50	50
County: Various Route: Various Job No: 7P3104 Anticipated Federal Category: STBG	Scoping for pavement improvements on major routes at various locations in the rural Southwest District. Fed State Local 80 20 0 Future Cost: 25,001 - 50,000	278	50	50
County: Various Route: Various Job No: 7P3105 Anticipated Federal Category: STBG	Scoping for bridge preventive maintenance at various locations in the rural Southwest District. Fed State Local 15 5 0 Future Cost: 2,001 - 5,000	193	4	16
County: Various Route: Various Job No: 7P3107 Anticipated Federal Category: NHPP	Scoping for bridge improvements at various locations in the rural Southwest District. Fed State Local 480 120 0 Future Cost: 15,001 - 25,000	2,241	300	300
County: Various Route: Various Job No: 7P3108 Anticipated Federal Category: Safety	Scoping for safety improvements at various locations in the rural Southwest District. Fed State Local 90 10 0 Future Cost: 2,001 - 5,000	688	50	50
County: Various Route: Various Job No: 7P3372 Anticipated Federal Category: STBG	Scoping for slide repairs and streambank stabilization at various locations in the rural Southwest District. AC-State State Local 120 30 0 Future Cost: 301 - 1,000	70	50	100
County: Various Route: Various Job No: 753543 Anticipated Federal Category: STBG	Scoping for pavement improvements on minor routes at various locations in the rural Southwest District. Fed State Local 200 50 0 Future Cost: 15,001 - 25,000	0	50	200
County: Vernon Route: IS 49 Job No: 7I3371 Anticipated Federal Category: NHPP	Scoping for bridge improvements on southbound bridge over the Little Osage River 1.1 miles north of Earp Road. Project involves bridge A2629. Fed State Local 40 10 0 Future Cost: 1 - 300	4	10	40
County: Vernon Route: US 54 Job No: 7P3316 Anticipated Federal Category: Safety	Scoping for safety improvements from I-49 to Rte. 13. Fed State Local 4 0 0 Future Cost: 5,001 - 10,000	86	2	2





							STATE FISCAL	YEAR PROJECT	
							Prior Prog.	7/2021- 6/2022	7/2022- 6/2026
County: Webster		Scoping for pavement, safe	ty and operat	tional improvements fro	m the Greene Co	unty line to the Laclede	0	25	100
Route: IS 44 Job No	: 713010	County line.							
Anticipated Federal Category: NHPP		-		Fed	State	Local			
				100	25	0			
						Future Cost: 5,001 - 10,000			
County: Webster		Review of scoping docume	nts for roadw	ay and rail crossing impr	rovements from I	ndustry Road in Rogersville to	10	50	200
Route: US 60 Job No	: 7P3425	Dewberry Road east of Sey	mour. Scopii	ng by Webster County.					
Anticipated Federal Category: STBG				AC-State	State	Local			
				200	50	0			
						Future Cost: > 100,000			
County: Webster		Scoping for intersection im	provements a	at various locations from	Rte. A to Oak La	wn Road in Seymour.	0	20	80
,,,,	: 7P3425B			Fed	State	Local			
Anticipated Federal Category: NHPP				80	20	U Futura Casti 2 001 - F 000			
						Future Cost: 2,001 - 5,000			
County: Webster	TD3 43 E 6	Scoping for railroad crossing	ng and interch	nange improvements fro	m west of Rte. PF	in Fordland to Rte. NN in	15	800	818
	: 7P3425C	Diggins.							
Anticipated Federal Category: STBG				AC-State	State	Local			
*	\cdot COI	ntingent 🖊		1,294	324	0			
		AC-State	Fed	State Local		Future Cost: 15,001 - 25,000			<u> </u>
			2,635	1,994 0	Distric	t Engineering Total:	9,994	3,995	6,181
		5,5	,	.,	2.56110		-,	-,	

^{*} Contingent upon the execution of the cost participation agreement.



Transportation Planning

P.O. Box 270 Jefferson City, MO 65102

		2022	2023	2024	2025	2026
	State	795	739	235	99	126
	AC-State	2,213	2,195	725	207	207
	Local	0	0	0	0	0
	Sub-total State	3,008	2,934	960	306	333
Federal						
	Sub-total Federal	987	777	275	245	351
	Grand Total	3,995	3,711	1,235	551	684



4/16/21 Section 3 - 56 District Southwest Dollars In Thousands





P.O. Box 270 Jefferson City, MO 65102

			YEAR PROJECT	
		Prior Prog.	7/2021- 6/2022	7/2022- 6/2026
County: Christian Route: MO 14 Job No: 8PO Anticipated Federal Category: STBG	Scoping for roadway improvements on South Street from 6th Avenue to Rte. W in Ozark. AC-State State Local 160 40 0 Future Cost: 5,001 - 10,000	143	100	100
County: Christian Route: MO 14 Job No: 8P0 Anticipated Federal Category: STBG	Scoping for roadway improvements from west of Rte. 160 in Nixa to east of Rte. 65 in Ozark. Fed State Local 40 10 0 Future Cost: 25,001 - 50,000	1,163	10	40
County: Christian Route: MO 14 Job No: 8P3 Anticipated Federal Category: STBG	Scoping for westbound operational improvements from Third Street to Rte. NN in Ozark. Project involves bridge A1002. AC-State State Local 40 10 0 Future Cost: 2,001 - 5,000	0	10	40
County: Christian Route: US 65 Job No: 8P0 Anticipated Federal Category: NHPP	Scoping for capital improvements from Rte. CC to Rte. 14 in Ozark. AC-State State Local 5 0 Future Cost: 10,001 - 15,000	6	5	20
County: Christian Route: US 65 Job No: 8P0 Anticipated Federal Category: NHPP	Scoping for capital improvements and northbound bridge improvement over the Finley River from Rte. 14 to Rte. F in Ozark. Project involves bridge A0646. AC-State State Local 40 10 Future Cost: 5,001 - 10,000	6	10	40
County: Christian Route: US 65 Job No: 8P3 Anticipated Federal Category: STBG	Scoping for ramp and intersection improvements at Rtes. CC and J in Ozark. Project involves bridge A3860. AC-State State Local 32 8 0 Future Cost: 2,001 - 5,000	0	10	30
County: Christian Route: RT CC Job No: 850 Anticipated Federal Category: STBG	Scoping for capacity and safety improvements from Main Street in Nixa to Rte. 65, on Rte. J from Rte. 65 to Rte. NN and on Rte. NN from Rte. J to Pheasant Road in Ozark. Fed State Local 40 10 0 Future Cost: 25,001 - 50,000	104	10	40
County: Christian Route: RT CC Job No: 850 Anticipated Federal Category: STBG	Scoping for capital improvements from Fremont Road to 22nd Street in Ozark. AC-State State Local 200 50 Future Cost: 2,001 - 5,000	50	50	200

4/16/21 Section 3 - 57 District Southwest (TMA) Dollars In Thousands





P.O. Box 270 Jefferson City, MO 65102

			YEAR PROJECT	
			7/2021-	7/2022-
		Prior Prog.	6/2022	6/2026
County: Christian Route: RT CC Job No: 850736 Anticipated Federal Category: STBG	Scoping for intersection improvements at Main Street in Nixa. AC-State 40 State Local 0 Future Cost: 1,001 - 2,000	0	10	40
County: Christian Route: CC Job No: 850736 Anticipated Federal Category: STBG	Scoping for capital improvements from Rte. 160 to Main Street in Nixa. AC-State State Local 40 10 Future Cost: 5,001 - 10,000	0	10	40
County: Greene Route: MO 13 Job No: 853195 Anticipated Federal Category: NHPP	Scoping for capital improvements on Kansas Expressway from Bennett Street to Rte. 60 (James River Freeway) in Springfield. Fed State Local 240 60 0 Future Cost: 15,001 - 25,000		100	200
County: Greene Route: US 160 Job No: 8P3033 Anticipated Federal Category: NHPP	Scoping for capacity improvements from Plainview Road in Springfield to south of South Street in Nixa. Fed State Local 8 0 0 Future Cost: 25,001 - 50,000	10	2	6
County: Greene Route: US 160 Job No: 853244 Anticipated Federal Category: NHPP	Scoping for bridge preventive maintenance over James River Overflow south of Springfield. Project involves bridge A1199. Fed State Local 4 0 0 Future Cost: 301 - 1,000	0	2	2
County: Greene Route: MO 413 Job No: 853159 Anticipated Federal Category: NHPP	Scoping for roadway and operational improvements on West Sunshine Street from Rte. 160 (West Bypass) in Springfield to Rte. P (Main Street) in Republic. Fed State Local 200 50 0 Future Cost: 10,001 - 15,000	302	50	200
County: Greene Route: IS 44 Job No: 8l3044 Anticipated Federal Category: NHPP	Scoping for roadway improvements from Rte. 360 north of Republic to Rte. 125 in Strafford. Fed State Local 585 65 0 Future Cost: > 100,000	240	150	500
County: Greene Route: IS 44 Job No: 8I3134 Anticipated Federal Category: Safety	Scoping for safety improvements from Rte. 360 to 2 miles east of Rte. 125. Fed State Local 6 0 0 Future Cost: 2,001 - 5,000	77	2	4

4/16/21 Section 3 - 58 District Southwest (TMA) Dollars In Thousands





				1	YEAR PROJECT	
				Prior Prog.	7/2021- 6/2022	7/2022- 6/2026
County: Greene Route: LP 44 Anticipated Federal Category:	Job No: 8 Safety	P3144	Scoping for safety improvements on Chestnut Expressway from Rte. 13 (Kansas Expressway) to Bus. 65 (Glenstone Avenue). Fed State Local 10 0 0 Future Cost: 1,001 - 2,000	86	2	8
County: Greene Route: US 60 Anticipated Federal Category:	Job No: 8 NHPP	P0683G	Scoping for freeway improvements from 0.2 mile west of Highland Springs Road to Rte. 125. Fed State Local 80 20 0 Future Cost: 10,001 - 15,000	131	20	80
County: Greene Route: US 60 Anticipated Federal Category:	Job No: 8 NHPP	P0865	Scoping for roadway improvements from County Road 194 to West Avenue in Republic. Fed State Local 20 5 0 Future Cost: 2,001 - 5,000	65	5	20
County: Greene Route: US 60 Anticipated Federal Category:	Job No: 8 NHPP	P3032	Scoping for capacity improvements on James River Freeway from I-44 north of Republic to Rte. 13 (Kansas Expressway) in Springfield. Fed State Local 200 50 0 Future Cost: 50,001 - 75,000	262	100	150
County: Greene Route: US 60 Anticipated Federal Category:	Job No: 8 STBG	P3251	Scoping to extend Ozarks Traffic ITS from Rte. 65 in Springfield to east of Rte. VV in Rogersville. AC-State State Local 20 5 0 Future Cost: 301 - 1,000	0	5	20
County: Greene Route: US 65 Anticipated Federal Category:	Job No: 8 NHPP	P3103	Scoping for potential interstate designation on Rtes. 60, 65 and 360 in the Springfield region. Fed State Local 15 5 0 Future Cost: 1,001 - 2,000	100	4	16
County: Greene Route: US 65 Anticipated Federal Category:	Job No: 8 NHPP	BP3220	Scoping for interchange and bridge improvements at Rte. 744 (Kearney Street) in Springfield. Project involves twin bridges A1648. Fed State Local 80 20 0 Future Cost: 10,001 - 15,000	0	20	80
County: Greene Route: MO 744 Anticipated Federal Category:	Job No: 8 Safety	S3145	Scoping for safety improvements on Kearney Street from Springfield-Branson National Airport to LeCompte Avenue. Fed State Local 45 5 0 Future Cost: 1,001 - 2,000	86	10	40





P.O. Box 270 Jefferson City, MO 65102

		STATE FISCAL	YEAR PROJECT	BUDGETING
		(ENGINEERING)	
			7/2021-	7/2022-
		Prior Prog.	6/2022	6/2026
County: Greene	Scoping for intersection improvements and safety improvements from Rte. 160 in Willard to Rte. 266; on Rte.	0	10	40
Route: RT AB Job No: 8S3250	266 from Rte. AB to Rte. B; and on Rte. B from Rte. 266 to I-44 near Republic.			
Anticipated Federal Category: STBG	AC-State State Local			
	40 10 0			
	Future Cost: 2,001 - 5,000			_
County: Greene	Scoping for safety and operational improvements on Sunshine Street from Bus. 65 (Glenstone Avenue) to	56	2	4
Route: RT D Job No: 853133	Bedford Avenue.			
Anticipated Federal Category: NHPP	Fed State Local			
	Future Cost: 2,001 - 5,000			
County: Greene		1,447	1,000	131
Route: RT MM Job No: 850836	Scoping for railroad crossing improvements and roadway relocation from Rte. 360 to Rte. M in Republic.	1,447	1,000	131
· ·	AC-State State Local 905 226 0			
Anticipated Federal Category: STBG	Future Cost: 25,001 - 50,000			
County: Greene	Scoping for roadway improvements on Brookline Avenue from I-44 to Route 360 (James River Freeway) in	10	100	100
Route: RT MM Job No: 850836B		"	100	100
Anticipated Federal Category: STBG	Fed State Local			
Anticipated rederat eategory. STDG	160 40 0			
	Future Cost: 15,001 - 25,000			
County: Greene	Scoping to extend Rte. ZZ (Wilson's Creek Boulevard) from Rte. M (Republic Road) to Rte. 60.	0	20	80
Route: ZZ Job No: 850836C	AC-State State Local			
Anticipated Federal Category: STBG	80 20 0			
· · · · · · · · · · · · · · · · · · ·	Future Cost: 15,001 - 25,000			
County: Various	Surveying to sell excess right of way in the urban Southwest District.	95	15	15
Route: Various Job No: 8P3027	Fed State Local			
Anticipated Federal Category: State	0 30 0			
	Future Cost: 0			
County: Various	Scoping for ADA Transition Plan improvements at various locations in the urban Southwest District.	52	4	16
Route: Various Job No: 8P3065	Fed State Local 15 5 0			
Anticipated Federal Category: STBG	Future Cost: 1,001 - 2,000			
County: Various	Scoping for bridge improvements at various locations in the urban Southwest District.	446	50	50
Route: Various Job No: 8P3067	Fed State Local	'''		
,		1		
Anticipated Federal Category: NHPP	80 20 0			

4/16/21 Section 3 - 60 District Southwest (TMA) Dollars In Thousands





P.O. Box 270 Jefferson City, MO 65102

		1	YEAR PROJECT	
		Prior Prog.	7/2021- 6/2022	7/2022- 6/2026
County: Various	Scoping for bridge preventive maintenance at various locations in the urban Southwest District.	24	4	16
Route: Various Job No: 8P3068	Fed State Local			
Anticipated Federal Category: NHPP	15 5 0 Future Cost: 301 - 1,000	1		
County: Various	Scoping for safety improvements at various locations in the urban Southwest District.	439	60	60
Route: Various Job No: 8P3069	Fed State Local			
Anticipated Federal Category: Safety	108 12 0 Future Cost: 2,001 - 5,000			
County: Various	Scoping for pavement improvements on major routes in the urban Southwest District.	192	50	50
Route: Various Job No: 8P3099	Fed State Local			
Anticipated Federal Category: NHPP	80 20 0 Future Cost: 10,001 - 15,000			
County: Various	Scoping for pavement improvements on minor routes at various locations in the urban Southwest District.	158	50	50
Route: Various Job No: 8S3066	Fed State Local			
Anticipated Federal Category: STBG	80 20 0 Future Cost: 2,001 - 5,000			
	AC-State Fed State Local 1,617 2,117 856 0 District Engineering Total:	5,750	2,062	2,528

4/16/21 Section 3 - 61 District Southwest (TMA) Dollars In Thousands



Transportation Planning

P.O. Box 270 Jefferson City, MO 65102

	_	2022	2023	2024	2025	2026
	State	401	186	101	90	78
	AC-State	992	232	177	112	104
	Local	0	0	0	0	(
	Sub-total State	1,393	418	278	202	182
Federal						
	Sub-total Federal	669	544	288	329	287
	Grand Total	2,062	962	566	531	469



4/16/21 Section 3 - 62 District Southwest (TMA) Dollars In Thousands





		1	YEAR PROJECT	
		Prior Prog.	7/2021- 6/2022	7/2022- 6/2026
County: Butler Route: US 67 Job No: 9P3661 Anticipated Federal Category: NHPP	Scoping to convert to freeway from 0.5 mile north of Rte. 160 to the Arkansas State line. Fed State Local 1,800 450 0 Future Cost: 50,001 - 75,000	400	250	2,000
County: Cape Girardeau Route: US 61 Job No: 9P3450 Anticipated Federal Category: STBG	Scoping for capacity improvements from I-55 to Rte. 25. AC-State 32 State ELocal 0 Future Cost: 5,001 - 10,000	120	20	20
County: Cape Girardeau Route: US 61 Job No: 9P3451 Anticipated Federal Category: NHPP	Scoping for intersection improvements at Shawnee Drive and Donna Drive in Jackson. AC-State State Local 32 8 0 Future Cost: 1,001 - 2,000	65	20	20
County: Carter Route: US 60 Job No: 9P3656 Anticipated Federal Category: Safety	Scoping for safety improvements at Rte. 99, Rte. 19 north and south junctions and Rtes. A and V in Carter County. Fed 18 State Local 2 0 Future Cost: 2,001 - 5,000	20	10	10
County: Dunklin Route: US 412 Job No: 0P2272 Anticipated Federal Category: NHPP	Scoping to add lanes from Rte. AC to 0.2 miles east of Rte. Y. AC-State State Local 100 Future Cost: 25,001 - 50,000	5	200	300
County: Howell Route: US 160 Job No: 9P3760 Anticipated Federal Category: STBG	Scoping for capital improvements from Rte. 63 to Bus 63. AC-State State Local 160 40 0 Future Cost: 2,001 - 5,000	0	100	100
County: Iron Route: MO 32 Job No: 9P3447 Anticipated Federal Category: STBG	Scoping for safety improvements from Rte. KK to the south intersection of Rte. 21. AC-State State Local 8 2 0 Future Cost: 301 - 1,000	25	5	5
County: Madison Route: US 67 Job No: 9P3655 Anticipated Federal Category: Safety	Scoping for safety improvements at Rte. A and Rte. C. Fed State Local 36 4 0 Future Cost: 2,001 - 5,000	23	20	20
County: New Madrid Route: US 61 Job No: 953767 Anticipated Federal Category: STBG	Scoping for capacity improvements from Larcel Lane to County Road 824. AC-State State Local 224 56 0 Future Cost: 1,001 - 2,000	150	140	140





			YEAR PROJECT ENGINEERING)	
			7/2021-	7/2022-
		Prior Prog.	6/2022	6/2026
County: Perry Route: MO 51 Job No: 9P3239 Anticipated Federal Category: NHPP	Location study and environmental document for bridge improvements over Mississippi River at Chester. Project involves bridge L0135. Fed State Local 12 3 0 Future Cost: 25,001 - 50,000	1,505	10	5
County: Shannon Route: MO 19 Job No: 9P3305 Anticipated Federal Category: NHPP	Scoping for bridge improvements over Current River and Round Spring. Project involves bridges J0420 and G0804. Fed State Local 88 22 0 Future Cost: 5,001 - 10,000	270	100	10
County: St. Francois Route: US 67 Job No: 9P3653 Anticipated Federal Category: Safety	Scoping for safety improvements at Rte. Y and Rte. JJ near the Jefferson County line. Fed State Local 36 4 0 Future Cost: 15,001 - 25,000	45	20	20
County: Ste. Genevieve Route: MO 32 Job No: 9S3854 Anticipated Federal Category: STBG	Scoping for drainage improvements 0.25 mile east of Rte. 61. AC-State State Local 80 20 0 Future Cost: 1,001 - 2,000	0	50	50
County: Ste. Genevieve Route: US 61 Job No: 9P3855 Anticipated Federal Category: STBG	Scoping for intersection improvements at Rte. Y. AC-State 80 State 20 Future Cost: 1,001 - 2,000	0	50	50
County: Various Route: Various Job No: 913856 Anticipated Federal Category: STBG	Scoping to replace signage along I-55, I-57, and I-155. AC-State State Local 160 40 0 Future Cost: 1,001 - 2,000	0	100	100
County: Various Route: Various Job No: 953493 Anticipated Federal Category: STBG	Surveying to sell excess right of way parcels in Southeast District. AC-State State Local 112 28 0 Future Cost: 0	280	70	70
County: Wright Route: MO 95 Job No: 953443 Anticipated Federal Category: STBG	Scoping for capacity improvements from Red Springs County Road to Clouse Street. AC-State State Local 8 2 0 Future Cost: 2,001 - 5,000	300	5	5
	AC-State Fed State Local 1,296 1,990 809 0 District Engineering Total:	3,208	1,170	2,925




Transportation Planning

P.O. Box 270 Jefferson City, MO 65102

	_	2022	2023	2024	2025	2026
	State	229	380	200	0	0
	AC-State	608	688	0	0	0
	Local	0	0	0	0	0
	Sub-total State	837	1,068	200	0	0
Federal						
	Sub-total Federal	333	857	800	0	0
	Grand Total	1,170	1,925	1,000	0	0



4/16/21 Section 3 - 65 District Southeast Dollars In Thousands





							YEAR PROJECT	
							7/2021-	7/2022-
						Prior Prog.	6/2022	6/2026
County: Various	Traffic and safety stud	v at various st	atewide locations.			200	50	50
Route: Various Job No: 0P230		•	Fed	State	Local			
Anticipated Federal Category: Safety			90	10	0			
3					Future Cost: 0			
County: Various	Traffic and safety study	v at various st	atewide locations.			150	250	100
Route: Various Job No: 0P230		,	Fed	State	Local			
Anticipated Federal Category: Safety			315	35	0			
					Future Cost: 0			
County: Various	Historic Preservation c	ommitments :	to be completed at var	ious statewide locations.		0	144	0
Route: Various Job No: 0P230			AC-State	State	Local			
Anticipated Federal Category: STBG			115	29	0			
					Future Cost: 0			
	AC-State	Fed	State Loca					
	115	405	74 0	District En	gineering Total:	350	444	150



Transportation Planning

P.O. Box 270 Jefferson City, MO 65102

		2022	2023	2024	2025	2026
	State	59	15	0	0	0
	AC-State	115	0	0	0	0
	Local	0	0	0	0	0
	Sub-total State	174	15	0	0	0
Federal						
	Sub-total Federal	270	135	0	0	0
	Grand Total	444	150	0	0	0



4/16/21 Section 3 - 67 District Dollars In Thousands





P.O. Box 270 Jefferson City, MO 65102

STATE FISCAL YEAR PROJECT BUDGETING (ENGINEERING)

DISTRICT	Prior Prog.	AC-State	Fed	State	Local	7/2021- 6/2022	7/2022- 6/2026
Northwest	1,660	176	508	221	0	697	208
Northeast	536	526	760	205	0	1,412	79
Kansas City (Non-TMA)	2,270	540	841	302	0	521	1,162
Kansas City (TMA)	19,308	555	7,030	1,906	0	5,247	4,244
Central	2,568	262	5,242	847	0	1,738	4,613
St. Louis	16,246	5,810	15,460	4,499	0	7,956	17,813
Southwest (Non-TMA)	9,994	5,547	2,635	1,994	0	3,995	6,181
Southwest (TMA)	5,750	1,617	2,117	856	0	2,062	2,528
Southeast	3,208	1,296	1,990	809	0	1,170	2,925
	350	115	405	74	0	444	150
Summary	61,890	16,444	36,988	11,713	0	25,242	39,903

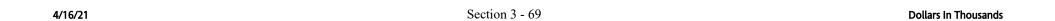


Transportation Planning

P.O. Box 270 Jefferson City, MO 65102

		2022	2023	2024	2025	2026
	State	4,575	3,404	2,006	902	826
	AC-State	6,172	6,604	2,501	691	476
	Local	0	0	0	0	0
	Sub-total State	10,747	10,008	4,507	1,593	1,302
Federal						
	Sub-total Federal	14,495	9,668	6,303	3,295	3,227
	Grand Total	25,242	19,676	10,810	4.888	4,529

Project Count: 443





Section 4 – Highway and Bridge Construction Schedule

2022 – 2026 Highway and Bridge Construction Schedule RSMo 21.795.2(3)

The Highway and Bridge Construction Schedule identifies highway and bridge projects funded for right of way acquisition and/or construction during the five-year period between July 1, 2021, and June 30, 2026. Engineering costs for these projects are included as well.

Projects on this schedule are funded and represent a commitment to implement an improvement, purchase right of way and or construct. Projects on this schedule with right of way funding only represent a commitment to buy right of way, <u>not</u> a commitment to construct.

There are assumptions and requirements that must be met for project construction to begin. Some assumptions and requirements apply to all projects. Other assumptions and requirements vary depending upon the complexity of the project. These assumptions are:

- The assumed funding levels from state and federal sources are reached.
- All environmental requirements and clearances are obtained.
- Any legal matters are resolved.
- Right of way acquisition and utility relocation occur as scheduled.
- Concurrence is obtained from the Metropolitan Planning Organizations for projects in the Cape Girardeau, Columbia, Fayetteville-Springdale-Rogers AR-MO, Jefferson City, Joplin, Kansas City, St. Joseph, St. Louis, and Springfield areas.



Transportation Planning

P.O. Box 270 Jefferson City, MO 65102

Construction contingency applied to construction cost in the year the project is awarded. Three percent inflation compounded annually is applied to right-of-way and construction costs in program years 2, 3, 4, and 5. No inflation is applied to the Funding From Other Sources (FFOS) or Payments. Engineering includes PE costs, CE costs and R/W incidentals.

	STATE FISCAL YEAR PROJECT BUDGETING							
	Prior	7/2021-	7/2022-	7/2023-	7/2024-	7/2025-		
	Prog.	6/2022	6/2023	6/2024	6/2025	6/2026		
FFOS:	1,150	385,646	99,636	66,495	52,392	3,836		
Total R/W:	15,808	26,894	20,266	7,720	3,592	2		
Total Construction:	21	1,273,954	964,605	1,107,737	368,011	251,786		
Paybacks:	674,745	96,626	88,317	97,670	86,362	62,953		
Sub-Total:	690,574	1,397,474	1,073,188	1,213,127	457,965	314,741		
Total Engineering:	99,122	171,388	130,282	98,762	32,903	24,577		
Grand Total:	789,696	1,568,862	1,203,470	1,311,889	490,868	339,318		
	_	2022	2023	2024	2025	2026		
	State	324,773	267,106	273,252	146,171	98,910		
	AC-State	325,247	311,580	325,220	153,029	89,676		
	Local	72,705	17,284	9,021	5,529	128		
Sub	o-total State	722,725	595,970	607,493	304,729	188,714		
Federal								
Sub-to	otal Federal	846,137	607,500	704,396	186,139	150,604		
	Grand Total	1,568,862	1,203,470	1,311,889	490,868	339,318		

Project Count: 1,434

^{*} Subject to the approval of the Transportation Improvement Program by the governing Metropolitan Planning Organization.

Apr-19-2021 Section 4 - 1

District Program Summary Statewide Totals

(Dollars in Millions)

Amounts include construction and right of way, excludes engineering.

[
State Fiscal Year	2022	2023	2024	2025	2026
Statewide Interstate And Major Bridge - Available					
Statewide Interstate And Major Bridge - FFOS	24.500	0.000	0.000	5.135	0.000
Statewide Interstate And Major Bridge - Fund Transfers	74.368	15.432	113.994	20.856	0.000
Statewide Interstate And Major Bridge - Carryover	-191.250	0.000	0.000	0.000	0.000
Award and Completed Project Adjustments	0.000	0.000	0.000	0.000	0.000
Statewide Interstate And Major Bridge - Total Available	-92.382	15.432	113.994	25.991	0.000
Statewide Interstate And Major Bridge - Programmed	98.868	15.880	114.059	27.043	0.000
Safety - Available	27.000	27.001	27.000	26.999	26.999
Safety - FFOS	9.108	17.670	10.449	0.000	0.000
Safety - Fund Transfers	-14.458	-2.308	-0.297	0.000	0.000
Safety - Carryover	-27.296	0.000	0.000	0.000	0.000
	0.685	0.185	0.415	1.829	0.000
Award and Completed Project Adjustments Safety - Total Available	-4.961	42.548	37.567	28.828	26.999
Safety - Total Available	=4.901	42.348	37.307	20.020	20.999
Safety - Programmed	31.800	44.863	30.585	1.000	0.000
Taking Care Of System - Available	583.000	600.490	618.506	637.061	656.173
Taking Care Of System - FFOS	226.230	38.863	15.325	2.257	3.836
Taking Care Of System - Fros	131.841	101.167	103.563	10.677	0.263
Taking Care Of System - Carryover	-130.549	0.000	0.000	0.000	0.000
Award and Completed Project Adjustments	70.780	10.020	8.751	-14.519	0.000
Taking Care Of System - Total Available	881.302	750.540	746.145	635.476	660.272
Taking Care or System - Total Available	001.302	730.340	740.143	033.470	000.272
Taking Care Of System - Programmed	1,043.075	887.594	801.416	324.306	311.417
Flexible & Other - Available					
Flexible & Other - FFOS	125.649	41.583	40.721	45.000	0.000
Flexible & Other - Fund Transfers	97.713	77.311	212.567	53.655	2.954
Flexible & Other - Carryover	-111.049	0.000	0.000	0.000	0.000
Award and Completed Project Adjustments	0.000	0.000	0.000	0.000	0.000
Flexible & Other - Total Available	112.313	118.894	253.288	98.655	2.954
Flexible & Other - Programmed	223.362	121.217	267.082	105.613	3.325
Statewide Safety - Available					
Statewide Safety - FFOS	0.159	1.520	0.000	0.000	0.000
Statewide Safety - Fund Transfers	0.145	2.000	0.000	0.000	0.000
Statewide Safety - Carryover	-1.549	0.000	0.000	0.000	0.000
Award and Completed Project Adjustments	0.000	0.000	0.000	0.000	0.000
Statewide Safety - Total Available	-1.245	3.520	0.000	0.000	0.000
Statewide Safety - Programmed	0.369	3.626	0.000	0.000	0.000
Statewide Major Projects & Emerging Needs - Available					
Statewide Major Projects & Emerging Needs - FFOS	0.000	0.000	0.000	0.000	0.000
Statewide Major Projects & Emerging Needs - Fund Transfers	0.000	0.000	0.000	0.000	0.000
Statewide Major Projects & Emerging Needs - Carryover	19.690	0.000	0.000	0.000	0.000
Award and Completed Project Adjustments	0.000	0.000	0.000	0.000	0.000
Statewide Major Projects & Emerging Needs - Total Available	19.690	0.000	0.000	0.000	0.000
Statewide Major Projects & Emerging Needs - Programmed	0.000	0.000	0.000	0.000	0.000
Statewide Amendment 3 - Available	İ			İ	
Statewide Amendment 3 - FFOS	0.000	0.000	0.000	0.000	0.000
Statewide Amendment 3 - Fund Transfers	0.000	0.000	0.000	0.000	0.000
Statewide Amendment 3 - Carryover	-35.638	0.000	0.000	0.000	0.000
Award and Completed Project Adjustments	0.000	0.000	0.000	0.000	0.000
Statewide Amendment 3 - Total Available	-35.638	0.000	0.000	0.000	0.000
Statewide Amendment 2 Programmed	0.000	0.000	0.000	0.000	0.000
Statewide Amendment 3 - Programmed	0.000	0.000	0.000	0.000	0.000

District Program Summary Statewide Totals

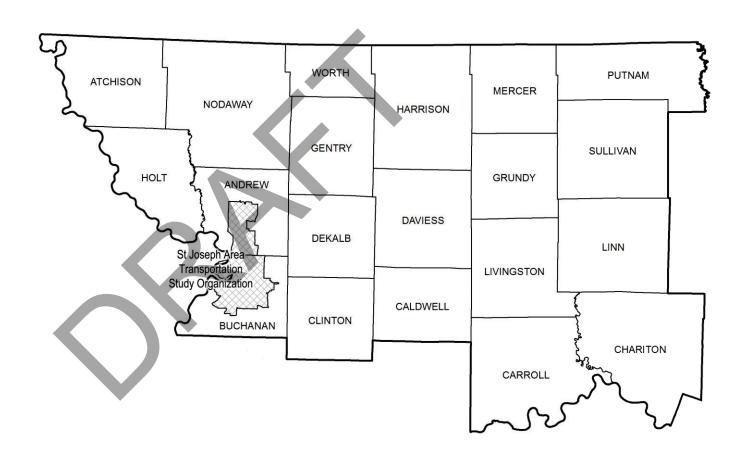
(Dollars in Millions)

Amounts include construction and right of way, excludes engineering.

Total Categorized Funding Available by SFY	879.079	930.934	1,150.994	788.950	690.225
Total Flexible Funds Available	393.094	188.908	135.219	112.286	231.614
Adjustments	71.465	10.205	9.166	-12.690	0.000
Carryovers	-477.641				
Total Available by SFY	1,272.173	1,119.842	1,286.213	901.236	921.839
Total Programmed by SFY	1,397.474	1,073.180	1,213.142	457.962	314.742

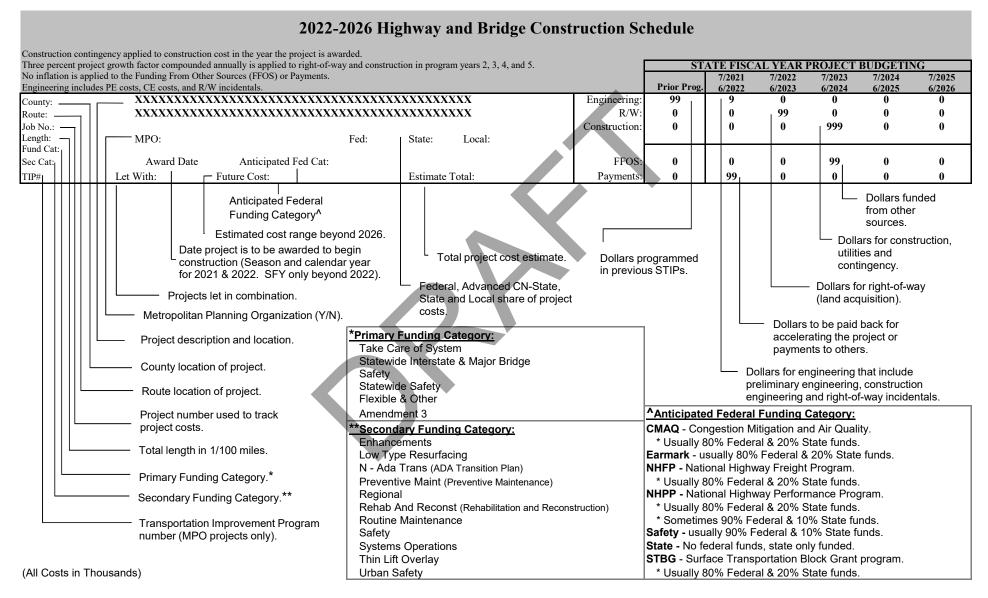






MoDOT's Northwest District

PROJECT DESCRIPTION KEY





1S3305

Fund Cat: Taking Care Of System

Low Type Resurfacing

MPO: N

Let With:

Awd Date:

5.45

Job No.:

Length:

Sec Cat:

TIP#:

2022-2026 Highway and Bridge Construction Schedule

P.O. Box 270 Jefferson City, MO 65102

0

0

0

0

0

0

396

R/W:

FFOS:

Payments:

Construction:

Construction contingency applied to construction cost in the year the project is awarded. Three percent project growth factor compounded annually is applied to right-of-way and construction costs in program years 2, 3, 4, and 5. STATE FISCAL YEAR PROJECT BUDGETING No inflation is applied to the Funding From Other Sources (FFOS) or Payments. 7/2021- 7/2022- 7/2023- 7/2024- 7/2025-Engineering includes PE costs, CE costs and R/W incidentals. 6/2022 6/2023 6/2024 6/2025 6/2026 Prior Prog. Bridge rehabilitation over Mill Creek 2.2 miles north of Rte. K near Amazonia. Project County: Andrew Engineering: 15 5 27 124 IS 29 involves bridges A1290 in the northbound and southbound lanes. Route: Job No.: 113262 R/W: Length: 0.05 MPO: N Construction: 0 1,764 0 Fund Cat: Taking Care Of System 384 Fed: 1.536 State: Local: FFOS: 0 A 0 Sec Cat: Rehab And Reconst Awd Date: 2024 Anticipated Fed Cat: NHPP Payments: TIP#: Let With: Future Cost: 0 Estimate Total: 1.935 Andrew Pavement resurfacing from Bus. 71 to 1.5 miles south of Rte. O near St. Joseph. County: Engineering: 12 40 513 0 0 Route: IS 29 113268 0 0 Job No.: 14.05 MPO: Y Length: Construction: 7,508 0 Fund Cat: Taking Care Of System Fed: **7,255** State: 806 Local FFOS: 0 Thin Lift Overlay Sec Cat: Awd Date: Summer 22 Anticipated Fed Cat: NHPP 0 Payments: TIP #: Let With: Future Cost: 0 Estimate Total: 8.073 Andrew Pavement preservation treatment on Rte. 59, Rte. 71, Rte. E, Rte. C (Andrew Co.); LP 29 County: 153 0 32 0 Engineering: US 59 (Andrew and Buchanan Co.); Rte. 6, Rte. AC, Rte. A, Rte. MM, Rte. JJ (Buchanan Co.); Route: Job No.: 1P3323 Rte. VV (Buchanan and Clinton Co.). R/W: 0 53.76 MPO: Y Length: 2,108 0 Construction: Fund Cat: Taking Care Of System AC-State: 1.834 State: 459 Local: 0 0 FFOS: 0 Awd Date: 2023 Anticipated Fed Cat: STBG Sec Cat: **Preventive Maint** Payments: 0 Future Cost: TIP#: 0 Estimate Total: 2,297 Let With: Bridge rehabilitation over I-29, 1.2 miles south of the Nodaway River, near Savannah. County: Andrew 14 0 Engineering: 26 0 0 **US 59** Project involves bridge A1288. Route: 1S3251 R/W: Job No.: Length: 0.05 MPO: N Construction: 359 AC-State: Fund Cat: Taking Care Of System 308 State: 77 Local: FFOS: 0 0 0 Sec Cat: Rehab And Reconst Awd Date: Summer 21 Anticipated Fed Cat: STBG Payments: 0 TIP#: Let With: 1S3058, 1P3254, 1S3203, 1I3271 Future Cost: **0** Estimate Total: Andrew Pavement resurfacing from Rte. 48 to Rte. 169 near Union Star. County: 32 0 0 0 Engineering: Route: RT M

Fall 21

AC-State:

Future Cost:

Anticipated Fed Cat:

343

Apr-19-2021 Section 4 - 1 District Northwest Dollars in Thousands

State:

85

0 Estimate Total:

Local:

STBG

^{*} Subject to the approval of the Transportation Improvement Program by the governing Metropolitan Planning Organization.



P.O. Box 270 Jefferson City, MO 65102

Dollars in Thousands

Construction contingency applied to construction cost in the year the project is awarded. Three percent project growth factor compounded annually is applied to right-of-way and construction costs in program years 2, 3, 4, and 5. STATE FISCAL YEAR PROJECT BUDGETING No inflation is applied to the Funding From Other Sources (FFOS) or Payments. 7/2021- 7/2022- 7/2023- 7/2024- 7/2025-Engineering includes PE costs, CE costs and R/W incidentals. 6/2022 6/2023 6/2024 6/2025 6/2026 Prior Prog. County: Atchison Bridge rehabilitation over I-29 2.9 miles south of Rock Port. Project involves bridge 34 98 0 Engineering: MO 111 A2708. Route: Job No.: 1S3203 R/W: Length: 0.06 MPO: N Construction: 989 0 0 Fund Cat: Taking Care Of System Fed: 869 State: 218 Local: FFOS: A 0 0 0 Sec Cat: Rehab And Reconst Awd Date: Summer 21 Anticipated Fed Cat: **NHPP** Payments: 0 TIP #: Let With: 1S3058, 1P3254, 1I3271, 1S3251 **0** Estimate Total: **1.12**1 Future Cost: Atchison Pavement preservation treatment on routes in Atchison, DeKalb, Gentry, Harrison, Holt, County: Engineering: 70 301 0 0 Route: **US 136** Mercer, Nodaway, Sullivan and Worth Counties, Includes routes 136, 169, 118, 146, 136, 1P3328 46, EE, C and N. 0 0 Job No.: 132.62 MPO: N Length: Construction: 4,069 0 Fund Cat: Taking Care Of System AC-State: 3,552 State: 888 Local: FFOS: 0 Preventive Maint Awd Date: Summer 22 Anticipated Fed Cat: 0 Payments: TIP #: Let With: Future Cost: 0 Estimate Total: Atchison Urgent roadway and ditch repair due to flooding from the Missouri River to I-29 near County: 150 0 0 697 0 Engineering: **US 136** Rock Port, Flood resiliency project, Potential ER project. Route: Job No.: 1P3378 R/W: 31 5.21 MPO: N Length: 9,553 0 Construction: Fund Cat: Taking Care Of System State: 2.056 Local: 0 0 FFOS: 0 Awd Date: Anticipated Fed Cat: NHPP Sec Cat: Rehab And Reconst Fall 21 Payments: 0 TIP#: Future Cost: Let With: 0 Estimate Total: 10,431 Bridge washing over the Missouri River at Brownsville, Nebraska, Project involves bridge County: Atchison 3 Engineering: 1 4 0 **US 136** L0098. Route: 1P3391 Job No.: R/W: 0 Length: 0.23 MPO: N Construction: 37 37 Fund Cat: Taking Care Of System Fed: State: Local: FFOS: 0 0 Sec Cat: **Preventive Maint** Awd Date: 2024 Anticipated Fed Cat: NHPP Payments: 0 TIP#: Let With: Future Cost: **0** Estimate Total: Atchison Pavement resurfacing from Rte. 111 near Rock Port to Rte. W. County: 112 508 0 0 0 Engineering: Route: IS 29 1I3231 R/W: Job No.: 8.56 MPO: N Length: Construction: 4,659 Fund Cat: Taking Care Of System Fed: **4.650** State: **517** Local: FFOS: 0 0 0 0 Anticipated Fed Cat: Sec Cat: Thin Lift Overlay Awd Date: Summer 21 NHPP 0 Payments: TIP #: Let With: Future Cost: **0** Estimate Total: **5,279**

^{*} Subject to the approval of the Transportation Improvement Program by the governing Metropolitan Planning Organization.



P.O. Box 270 Jefferson City, MO 65102

Construction contingency applied to construction cost in the year the project is awarded. Three percent project growth factor compounded annually is applied to right-of-way and construction costs in program years 2, 3, 4, and 5. STATE FISCAL YEAR PROJECT BUDGETING No inflation is applied to the Funding From Other Sources (FFOS) or Payments. 7/2021- 7/2022- 7/2023- 7/2024- 7/2025-Engineering includes PE costs, CE costs and R/W incidentals. 6/2022 6/2023 6/2024 6/2025 6/2026 Prior Prog. County: Atchison Bridge rehabilitation over Mill Creek 0.2 mile south of Rte. Z near Corning. Project Engineering: 13 5 30 116 IS 29 involves bridge A2714. Route: Job No.: 113280 R/W: Length: 0.03 MPO: N Construction: 0 1,520 0 Fund Cat: Taking Care Of System Fed: 1.336 State: 335 Local: FFOS: 0 A 0 Sec Cat: Rehab And Reconst Awd Date: 2024 Anticipated Fed Cat: NHPP Payments: 0 TIP #: Let With: Future Cost: 0 Estimate Total: 1,684 Atchison Job Order Contracting for pavement repair from the Iowa State line to Platte County County: Engineering: 5 0 0 line. Includes I-229 in Andrew and Buchanan Counties. Route: IS 29 113390 0 Job No.: 108.00 MPO: Y Length: Construction: 1.030 0 Fund Cat: Taking Care Of System AC-State: 935 State: 104 Local: FFOS: 0 Sec Cat: Preventive Maint Awd Date: 2023 Anticipated Fed Cat: NHPP 0 Payments: TIP #: Let With: Future Cost: 0 Estimate Total: County: Atchison Pavement preservation treatment from the Iowa State line to Rte. 111 near Rock Port. 98 0 15 0 Engineering: IS 29 Route: Job No.: 1I3436 R/W: 0 16.27 MPO: N Length: 1,319 0 Construction: Fund Cat: Taking Care Of System AC-State: 1.288 State: Local: 0 0 FFOS: 0 Awd Date: Anticipated Fed Cat: **NHPP** Sec Cat: **Preventive Maint** Summer 22 Payments: TIP#: Let With: Future Cost: 0 Estimate Total: 1,432 Pavement resurfacing from Rte. 46 near Fairfax to 1.1 miles west of Rte. O near Oregon. County: Atchison Engineering: 108 272 0 0 **US 59** Route: 1S3326 R/W: Job No.: Length: 36.46 MPO: N Construction: 3.397 AC-State: 3,022 Fund Cat: Taking Care Of System 755 State: Local: FFOS: 0 0 Sec Cat: Low Type Resurfacing Awd Date: Fall 22 Anticipated Fed Cat: STBG Payments: 0 TIP#: Let With: Future Cost: **0** Estimate Total: **3.783** Buchanan Bridge rehabilitation over the Platte River 0.1 mile west of Rte. E. Project involves bridge County: 10 10 0 0 0 Engineering: Route: MO 116 A6618. 1S3385 R/W: Job No.: 0.27 MPO: N Length: Construction: 80 Fund Cat: Statewide Interstate And Major Bridge Fed: 72 State: 18 Local: FFOS: 0 0 0 Sec Cat: Preventive Maint Awd Date: Fall 21 Anticipated Fed Cat: NHPP 0 Payments: TIP #: Let With: Future Cost: 0 Estimate Total:

^{*} Subject to the approval of the Transportation Improvement Program by the governing Metropolitan Planning Organization.



P.O. Box 270 Jefferson City, MO 65102

Construction contingency applied to construction cost in the year the project is awarded. Three percent project growth factor compounded annually is applied to right-of-way and construction costs in program years 2, 3, 4, and 5. STATE FISCAL YEAR PROJECT BUDGETING No inflation is applied to the Funding From Other Sources (FFOS) or Payments. 7/2021- 7/2022- 7/2023- 7/2024- 7/2025-Engineering includes PE costs, CE costs and R/W incidentals. 6/2022 Prior Prog. 6/2023 6/2024 6/2025 6/2026 County: Buchanan Bridge rehabilitation over 6th Street and Atchison Street 0.5 mile south of Rte. 36 in St. 115 382 0 Engineering: IS 229 Joseph. Project involves bridge A3032. Route: Job No.: 113386 R/W: Length: 0.32 MPO: Y Construction: 4,963 0 State: 1.092 Local: Fund Cat: Statewide Interstate And Major Bridge Fed: **4.368** FFOS: A 0 0 0 Sec Cat: Rehab And Reconst Awd Date: Summer 22 Anticipated Fed Cat: NHPP Payments: 0 TIP #: Let With: 0 Estimate Total: 5,460 Future Cost: Buchanan Bridge rehabilitation over the Missouri River and Rte. 759 (4th Street) in St. Joseph. County: Engineering: 81 672 0 0 0 Route: **US 36** Project involves bridges A3665 and A3666 and twin bridges A3664, \$4,500,000 Kansas 1P3295 Department of Transportation. R/W: Job No.: 0.23 MPO: Y Length: Construction: 9,000 0 Fed: 5,037 State: 135 Local: 4,500 Fund Cat: Statewide Interstate And Major Bridge FFOS: 4,500 Rehab And Reconst Anticipated Fed Cat: NHPP Awd Date: Winter 22 0 Payments: TIP #: Let With: Future Cost: 0 Estimate Total: Buchanan Pavement resurfacing from Rte. 59 to 22nd Street, on Loop 29 from 22nd Street to Rte. County: 0 30 112 0 Engineering: MO 752 169 (Belt Highway) in St. Joseph and on Rte. 59 from Country Club Road to I-29 in Route: Job No.: 1P3406 Country Club Village. R/W: 0 5.50 MPO: Y Length: 1,524 0 Construction: Fund Cat: Taking Care Of System AC-State: 1.333 State: Local: 0 0 FFOS: 0 Anticipated Fed Cat: STBG Sec Cat: Low Type Resurfacing Awd Date: Summer 22 Payments: 0 0 TIP#: Future Cost: 0 Estimate Total: 1,666 Let With: Bridge rehabilitation over Rte. 36 in St. Joseph. Project involves bridge A2822. County: Buchanan 42 Engineering: 10 38 111 0 RT AC Route: 1S3030 Job No.: R/W: 0 0.05 MPO: Y Length: Construction: 1,378 Fund Cat: Taking Care Of System Fed: 1,229 308 State: Local: FFOS: 0 0 Sec Cat: Rehab And Reconst Awd Date: 2024 Anticipated Fed Cat: STBG Payments: 0 0 TIP#: Let With: Future Cost: 0 Estimate Total: 1.579 Buchanan Bridge rehabilitation over I-29 in St. Joseph. Project involves bridge A0700. County: 10 1 23 61 0 Engineering: Route: CST COOK RD 0 1I3330 R/W: 0 Job No.: 0.04 MPO: Y Length: Construction: 787 Fund Cat: Taking Care Of System Fed: 698 State: 174 Local: FFOS: 0 0 0 Sec Cat: Rehab And Reconst Awd Date: 2024 Anticipated Fed Cat: NHPP 0 Payments: TIP #: Let With: Future Cost: 0 Estimate Total:

^{*} Subject to the approval of the Transportation Improvement Program by the governing Metropolitan Planning Organization.



RT U

0.10

1S3058

Fund Cat: Taking Care Of System

Buchanan

Fund Cat: Taking Care Of System

Caldwell

MO 116

Fund Cat: Taking Care Of System

Rehab And Reconst

1S3266

0.03

Rehab And Reconst

RT Y

0.04

1S3360

Rehab And Reconst

MPO: N

MPO: N

MPO: N

Let With:

Route: Job No.:

Length:

Sec Cat:

County:

Job No.:

Length:

Sec Cat:

TIP#:

County:

Job No.:

Length:

Sec Cat:

TIP #:

Route:

Route:

TIP#:

2022-2026 Highway and Bridge Construction Schedule

Three percent project growth factor compounded annually is applied to right-of-way and construction costs in program years 2, 3, 4, and 5.

P.O. Box 270 Jefferson City, MO 65102

STATE FISCAL YEAR PROJECT BUDGETING

401

59

21

0

92

11

0

86

0

0

803

0

0

0

132

1,228

0

0

0

0

0

0

0

0

0

0

0

0

0

0

0

0

Dollars in Thousands

No inflation is applied to the Funding From Other Sources (FFOS) or Payments. 7/2021- 7/2022- 7/2023- 7/2024- 7/2025-Engineering includes PE costs, CE costs and R/W incidentals. 6/2022 6/2023 6/2025 6/2026 Prior Prog. 6/2024 Bridge rehabilitation over I-29 in St. Joseph. Project involves bridge A0701. County: Buchanan 10 43 60 Engineering: CST GENE FIELD Route: RD R/W: 21 1I3332 Job No.: Construction: 0 774 0 0.08 MPO: Y Length: Fund Cat: Taking Care Of System 719 State: 180 Fed: Local: FFOS: 0 A 0 Rehab And Reconst Awd Date: 2024 Anticipated Fed Cat: NHPP Sec Cat: Payments: TIP #: Let With: Future Cost: 0 Estimate Total: Buchanan Bridge rehabilitation on various bridges in Buchanan, Carroll, Gentry and Harrison County: Engineering: 12 50 126 0 0 Route: RT KK Counties. 1S3331 0 0 Job No.: Length: 0.74 MPO: N Construction: 1,437 0 Fund Cat: Taking Care Of System Fed: 1,291 State: 322 Local FFOS: 0 Rehab And Reconst Awd Date: Summer 22 Anticipated Fed Cat: NHPP 0 Payments: TIP #: Let With: Future Cost: 0 Estimate Total: Buchanan Bridge rehabilitation over Contrary Creek 5.5 miles east of Rte. 59 near St. Joseph. County: 22 0 0 32 0 Engineering:

State:

Anticipated Fed Cat:

Fed: 1,171 State:

711

Anticipated Fed Cat:

Future Cost:

Future Cost:

Fed:

Anticipated Fed Cat:

Bridge rehabilitation over the Union Pacific Railroad 2 miles east of Rte. 13 near Polo.

Bridge replacement over Bee Creek 0.7 mile south of Rte. 116 and 0.4 mile north of Rte.

Local:

Local:

Local:

NHPP

0 Estimate Total: 1.522

NHPP

0 Estimate Total:

292

178

0 Estimate Total:

NHPP

R/W:

FFOS:

R/W:

FFOS:

R/W:

FFOS:

Payments:

Payments:

Engineering:

Construction:

Payments:

Engineering:

Construction:

Construction:

* Subject to the approval of the Transportation Improvement Program by the governing Metropolitan Planning Organization. Apr-19-2021

Let With: 1S3259, 1P3252, 1S3265, 1P3255, 1S3264 Future Cost:

Fall 21

Summer 21

116 near Dearborn. Project involves bridges Y0010 and W0444.

Summer 22

Project involves bridge A2001.

Awd Date:

Awd Date:

Awd Date:

Project involves bridge A2167.

Let With: 1P3254, 1S3203, 1I3271, 1S3251

Section 4 - 5 **District Northwest**

State:



P.O. Box 270 Jefferson City, MO 65102

Construction contingency applied to construction cost in the year the project is awarded. Three percent project growth factor compounded annually is applied to right-of-way and construction costs in program years 2, 3, 4, and 5. STATE FISCAL YEAR PROJECT BUDGETING No inflation is applied to the Funding From Other Sources (FFOS) or Payments. 7/2021- 7/2022- 7/2023- 7/2024- 7/2025-Engineering includes PE costs, CE costs and R/W incidentals. 6/2022 6/2023 6/2024 6/2025 6/2026 Prior Prog. Pavement resurfacing on Rte. 13 (Caldwell Co.), Bus. 36(Dekalb Co.), Rte. C (DeKalb County: Caldwell Engineering: 15 238 0 MO 13 Co.), Rte. 69 (Clinton Co.), Rte. 121 and LP 35 (Clinton Co.). Route: Job No.: 1P3267 R/W: Length: 49.13 MPO: N Construction: 3,470 0 Fund Cat: Taking Care Of System AC-State: 2.979 744 State: Local: FFOS: 0 0 0 Sec Cat: Thin Lift Overlay Awd Date: Fall 22 Anticipated Fed Cat: STBG Payments: 0 TIP#: Let With: Future Cost: 0 Estimate Total: 3,729 Caldwell Pavement resurfacing and add rumblestripes from Rte. HH in Kingston to the Ray County: 35 Engineering: 129 0 0 0 Route: MO 13 County line, \$515,000 Open Container funds. 1P3306 R/W: Job No.: 8.12 MPO: N Length: Construction: 1,665 0 Fund Cat: Taking Care Of System AC-State: 1,435 State: 359 Local: FFOS: 515 Awd Date: Low Type Resurfacing Fall 21 Anticipated Fed Cat: STBG Payments: 0 0 TIP #: Let With: Future Cost: 0 Estimate Total: 1.829 County: Caldwell Urgent bridge repair over Rte. 36 in Hamilton. Project involves bridge A0010. 100 0 37 0 0 Engineering: MO 13 Route: Job No.: 1P3446 R/W: 0.15 MPO: N Length: 400 0 0 Construction: Fund Cat: Taking Care Of System State: Local: 0 0 0 FFOS: 0 Awd Date: Anticipated Fed Cat: Sec Cat: Rehab And Reconst Summer 21 State Payments: 0 TIP#: Let With: **Future Cost: 0** Estimate Total: Payement resurfacing in the eastbound lane from DeKalb County line to 0.3 miles east of County: Caldwell 97 0 Engineering: 363 0 0 **US 36** Rte. 13 near Hamilton. Route: 1P3301 R/W: Job No.: Length: 11.54 MPO: N Construction: 5,218 Fund Cat: Taking Care Of System Fed: 4,464 State: 1,117 Local: FFOS: 0 0 0 Sec Cat: Thin Lift Overlay Awd Date: Fall 21 Anticipated Fed Cat: NHPP Payments: 0 TIP#: Let With: Future Cost: 0 Estimate Total: 5.678 Carroll Bridge rehabilitation over Hurricane Creek 2.9 miles south of Rte. HH near Hale. Project County: 16 34 0 0 0 Engineering: Route: MO 139 involve bridge R0470. 0 1S3264 R/W: Job No.: 0.02 MPO: N Length: Construction: 375 Fund Cat: Taking Care Of System Fed: 327 State: 82 Local: FFOS: 0 0 0 0 Sec Cat: Rehab And Reconst Awd Date: Fall 21 Anticipated Fed Cat: NHPP 0 Payments: TIP #: Let With: 1S3259, 1P3252, 1S3266, 1S3265, 1P3255 Future Cost: 0 Estimate Total:

^{*} Subject to the approval of the Transportation Improvement Program by the governing Metropolitan Planning Organization.



P.O. Box 270 Jefferson City, MO 65102

Construction contingency applied to construction cost in the year the project is awarded. Three percent project growth factor compounded annually is applied to right-of-way and construction costs in program years 2, 3, 4, and 5. STATE FISCAL YEAR PROJECT BUDGETING No inflation is applied to the Funding From Other Sources (FFOS) or Payments. 7/2021- 7/2022- 7/2023- 7/2024- 7/2025-Engineering includes PE costs, CE costs and R/W incidentals. 6/2022 6/2024 **Prior Prog** 6/2023 6/2025 6/2026 County: Carroll Bridge rehabilitation over Moss Creek Drainage Ditch, Burlington Northern Santa Fe Engineering: 55 381 0 **US 24** Railroad, Little Wakenda Creek, Rte. 65, outer road, Rte. 10. Project involves bridges Route: Job No.: 1P3275 A2747, A2902, A2906, A2903, A2904, A2905, A2907 and A2947. R/W: Length: 0.90 MPO: N Construction: 3,264 0 0 Fund Cat: Taking Care Of System Fed: **2.916** State: 729 Local: FFOS: A 0 0 0 Sec Cat: Rehab And Reconst Awd Date: Fall 21 Anticipated Fed Cat: NHPP Payments: 0 TIP#: Let With: 0 Estimate Total: 3,700 Future Cost: Carroll Pavement resurfacing from Rte. 65 to 1.5 miles east of Rte. 41 near DeWitt. County: Engineering: 56 207 0 0 0 Route: **US 24** 1P3302 R/W: Job No.: 14.68 MPO: N Length: Construction: 2,946 Fund Cat: Taking Care Of System Fed: **2,523** State: 630 Local FFOS: Thin Lift Overlay Awd Date: Summer 21 Anticipated Fed Cat: NHPP 0 Payments: TIP #: Let With: Future Cost: 0 Estimate Total: 3.209 County: Carroll Bridge rehabilitation over the Missouri River near Miami. Project involves bridge K0999. 0 57 104 0 Engineering: MO 41 Route: Job No.: 1P3430 R/W: 0 0.38 MPO: N Length: 979 0 Construction: Fund Cat: Statewide Interstate And Major Bridge State: Local: 0 FFOS: 0 0 2023 Anticipated Fed Cat: NHPP Sec Cat: Rehab And Reconst Awd Date: Payments: 0 TIP#: **Future Cost:** Let With: **0** Estimate Total: **1,140** Bridge replacement over Turkey Creek 0.8 mile east of Rte. D near Norborne. Project County: Carroll **78** Engineering: 207 0 0 0 RT E involves bridge L0181. Route: R/W: Job No.: 1S3207 Length: 0.04 MPO: N Construction: 1,183 Fund Cat: Taking Care Of System FFOS: 0 0 0 0 Sec Cat: Rehab And Reconst Awd Date: Winter 22 Anticipated Fed Cat: NHPP Payments: 0 TIP#: Let With: Future Cost: 0 Estimate Total: 1.474 Carroll Bridge replacement over Lost Creek 0.9 mile east of Rte. OO near Carrollton. Project County: 42 81 0 0 0 Engineering: Route: RT E involves bridge L0184. R/W: Job No.: 1S3208 0.01 MPO: N Length: Construction: 519 Fund Cat: Taking Care Of System FFOS: 0 0 0 0 Sec Cat: Rehab And Reconst Awd Date: Winter 22 Anticipated Fed Cat: NHPP 0 Payments: TIP #: Let With: Future Cost: 0 Estimate Total:

^{*} Subject to the approval of the Transportation Improvement Program by the governing Metropolitan Planning Organization.



P.O. Box 270 Jefferson City, MO 65102

Construction contingency applied to construction cost in the year the project is awarded. Three percent project growth factor compounded annually is applied to right-of-way and construction costs in program years 2, 3, 4, and 5. STATE FISCAL YEAR PROJECT BUDGETING No inflation is applied to the Funding From Other Sources (FFOS) or Payments. 7/2021- 7/2022-7/2023- 7/2024- 7/2025-Engineering includes PE costs, CE costs and R/W incidentals. 6/2022 6/2024 Prior Prog. 6/2023 6/2025 6/2026 County: Carroll Bridge rehabilitation over the Grand River near Bosworth. Project involves bridge A2867. 61 164 Engineering: RT M Route: Job No.: 183387 R/W: Length: 0.61 MPO: N Construction: 2,163 0 Fund Cat: Statewide Interstate And Major Bridge Fed: 1.910 State: 478 Local: FFOS: 0 0 0 Sec Cat: Rehab And Reconst Awd Date: Summer 22 Anticipated Fed Cat: NHPP Payments: 0 TIP#: Let With: 0 Estimate Total: 2,388 Future Cost: Carroll Bridge rehabilitation over Turkey Creek 5.8 miles east of Rte. 65 near Carrollton, Project County: Engineering: 18 33 0 0 0 Route: RT UU involves bridge N0910. 1S3259 R/W: Job No.: 0.03 MPO: N Length: Construction: 378 0 0 Fund Cat: Taking Care Of System 329 State: 82 Fed: Local FFOS: Rehab And Reconst Awd Date: Fall 21 Anticipated Fed Cat: NHPP 0 Payments: TIP#: Let With: 1P3252, 1S3266, 1S3265, 1P3255, 1S3264 Future Cost: 0 Estimate Total: Carroll Bridge rehabilitation over Big Creek 5.9 miles east of Rte. 65 near Carrollton. Project County: 35 0 179 0 0 Engineering: RT UU involves bridge N0859. Route: Job No.: 1S3265 R/W: 0.08 MPO: N Length: 1,602 0 0 Construction: Fund Cat: Taking Care Of System State: Local: 0 0 FFOS: 0 0 Anticipated Fed Cat: NHPP Sec Cat: Rehab And Reconst Awd Date: Fall 21 Payments: 0 Let With: 183259, 1P3252, 183266, 1P3255, 183264 Future Cost: TIP#: **0** Estimate Total: **1,816** Bridge replacement over Miami Station Branch 2.6 miles south of Rte. 24 near DeWitt. County: Carroll 18 Engineering: 50 0 0 0 RT V Project involves bridge Y0492. Route: Job No.: 1S3209C R/W: 2 0.01 MPO: N Length: Construction: 334 State: Fund Cat: Taking Care Of System 309 FFOS: 0 0 0 Sec Cat: Rehab And Reconst Awd Date: Winter 22 Anticipated Fed Cat: **STBG** Payments: 0 TIP#: Let With: Future Cost: **0** Estimate Total: Chariton Bridge rehabilitation over Chariton River 0.5 mile south of Rte. O near Salisbury. Project County: 18 66 0 0 0 Engineering: Route: MO 129 involves bridge L0344. 2S0502 R/W: 0 Job No.: 1.27 MPO: N Length: Construction: 626 Fund Cat: Taking Care Of System AC-State: 553 State: 139 Local: FFOS: 0 0 0 0 Anticipated Fed Cat: Sec Cat: Rehab And Reconst Awd Date: Fall 21 STBG 0 Payments: TIP #: Let With: 1S3218, 1P3270, 1S3263 Future Cost: 0 Estimate Total:

^{*} Subject to the approval of the Transportation Improvement Program by the governing Metropolitan Planning Organization.



P.O. Box 270 Jefferson City, MO 65102

Construction contingency applied to construction cost in the year the project is awarded. Three percent project growth factor compounded annually is applied to right-of-way and construction costs in program years 2, 3, 4, and 5. STATE FISCAL YEAR PROJECT BUDGETING No inflation is applied to the Funding From Other Sources (FFOS) or Payments. 7/2021- 7/2022- 7/2023- 7/2024- 7/2025-Engineering includes PE costs, CE costs and R/W incidentals. 6/2022 6/2023 6/2024 6/2025 6/2026 Prior Prog. County: Chariton Bridge rehabilitation over Palmer Creek 0.4 mile west of Rte. MM near Brunswick. 25 49 0 0 Engineering: **US 24** Project involves bridge G0448. Route: Job No.: 1P3270 R/W: Length: 0.03 MPO: N Construction: 557 0 0 Fund Cat: Taking Care Of System Fed: 485 State: **121** Local: FFOS: A 0 0 0 Sec Cat: Rehab And Reconst Awd Date: Fall 21 Anticipated Fed Cat: NHPP Payments: 0 TIP#: Let With: 1S3218, 2S0502, 1S3263 **0** Estimate Total: Future Cost: Pavement resurfacing from Rte. 24 to the Saline County line and from Rte. 36 in Linn Chariton Engineering: County: 74 178 0 0 County to the Chariton County line including Rte. 41 in Carroll County from Rte. 24 to MO₅ Route: the Saline County line. R/W: 0 0 Job No.: 1P3223 Construction: 2,207 MPO: N 41.90 Length: State: 491 Fund Cat: Taking Care Of System AC-State: 1.968 FFOS: 0 Anticipated Fed Cat: Low Type Resurfacing Awd Date: Sec Cat: Summer 22 0 Payments: TIP#: Let With: Future Cost: 2,466 0 Estimate Total: County: Chariton Bridge rehabiltation over Palmer Creek, Bee Creek and old channel of the Chariton 58 0 36 80 0 Engineering: RT F River. Project involves bridges R0405, R0611 and N0714. Route: Job No.: 1S3210 R/W: 0 0.12 MPO: N Length: 958 0 Construction: Fund Cat: Taking Care Of System State: 215 Local: 0 FFOS: 0 0 Awd Date: Anticipated Fed Cat: **NHPP** Sec Cat: Rehab And Reconst Summer 22 Payments: 0 TIP#: Future Cost: Let With: **0** Estimate Total: **1,132** Bridge rehabilitation over Turkey Creek 1.1 miles east of Rte. 139 near Sumner, Project County: Chariton 12 Engineering: 41 0 0 0 RT TT involves bridge N0700. Route: 1S3263 R/W: Job No.: Length: 0.02 MPO: N Construction: 394 Fund Cat: Taking Care Of System Fed: 348 State: 87 Local: FFOS: 0 0 0 Sec Cat: Rehab And Reconst Awd Date: Fall 21 Anticipated Fed Cat: NHPP Payments: 0 TIP#: Let With: 1S3218, 2S0502, 1P3270 Future Cost: **0** Estimate Total: Clinton Add roundabout at Rte. 116 near Lathrop. \$796,000 Open Container funds. County: 65 95 0 0 0 Engineering: Route: US 69 35 1S3341 R/W: Job No.: 0.20 MPO: N Length: Construction: 1.087 Fund Cat: Taking Care Of System Fed: 1.063 State: 119 Local: FFOS: 0 0 796 0 Anticipated Fed Cat: Sec Cat: Rehab And Reconst Awd Date: Summer 21 0 0 Payments: TIP #: Let With: Future Cost: 0 Estimate Total: 1,282

^{*} Subject to the approval of the Transportation Improvement Program by the governing Metropolitan Planning Organization.



P.O. Box 270 Jefferson City, MO 65102

Construction contingency applied to construction cost in the year the project is awarded. Three percent project growth factor compounded annually is applied to right-of-way and construction costs in program years 2, 3, 4, and 5. STATE FISCAL YEAR PROJECT BUDGETING No inflation is applied to the Funding From Other Sources (FFOS) or Payments. 7/2021- 7/2022- 7/2023- 7/2024- 7/2025-Engineering includes PE costs, CE costs and R/W incidentals. 6/2022 6/2024 **Prior Prog** 6/2023 6/2025 6/2026 County: Clinton Bridge replacement over I-35 6.5 miles south of Cameron. Project involves bridge R0228. Engineering: 64 59 130 RT H Route: Job No.: 183363 R/W: 0 Length: 0.04 MPO: N Construction: 1,515 0 Fund Cat: Taking Care Of System AC-State: 1.368 State: **342** Local: FFOS: 0 0 0 Sec Cat: Rehab And Reconst Awd Date: Fall 22 Anticipated Fed Cat: STBG Payments: 0 TIP#: Let With: **0** Estimate Total: **1.77**4 Future Cost: Clinton Bridge replacement over Castile Creek 0.9 mile east of Rte. K near Stewartsville. Project County: Engineering: 36 125 116 0 0 Route: RT NN involves bridge T0045. 1S3211 10 0 Job No.: 0.03 MPO: N Length: Construction: 1.094 0 Fund Cat: Taking Care Of System Fed: 1,075 State: 270 Local: FFOS: 0 Rehab And Reconst Awd Date: Fall 22 Anticipated Fed Cat: NHPP 0 Payments: TIP #: Let With: Future Cost: 0 Estimate Total: 1.381 **Daviess** Pavement resurfacing from Rte. 69 to Clinton County line near Cameron. County: 195 0 702 0 0 Engineering: IS 35 Route: Job No.: 1I3232 R/W: 14.94 MPO: N Length: 9,096 0 0 Construction: Fund Cat: Taking Care Of System State: Local: 0 0 FFOS: 0 Awd Date: Fall 21 Anticipated Fed Cat: NHPP Sec Cat: Thin Lift Overlay Payments: 0 Let With: 1S3431, 1S1045, 1P3366 0 Estimate Total: 9,993 TIP#: Future Cost: Scour repair due to flooding at the Grand River 1.9 miles north of Rte. DD near County: **Daviess** Engineering: 41 0 0 0 **IS 35** Pattonsburg. Project involves bridge A1756. Potential ER project. Route: 1I3434 R/W: Job No.: Length: 0.25 MPO: N Construction: 520 Fund Cat: Taking Care Of System Fed: 449 State: 112 Local: FFOS: 0 0 0 Sec Cat: Rehab And Reconst Awd Date: Summer 21 Anticipated Fed Cat: **NHPP** Payments: 0 TIP#: Let With: Future Cost: **0** Estimate Total: **Daviess** Pavement resurfacing from Rte. C at Pattonsburg to I-35. County: 80 0 0 0 Engineering: Route: US 69 1P3366 R/W: 0 Job No.: 9.50 MPO: N Length: Construction: 1,016 Fund Cat: Taking Care Of System AC-State: 877 State: 219 Local: FFOS: 0 0 0 0 Sec Cat: Low Type Resurfacing Awd Date: Fall 21 Anticipated Fed Cat: STBG 0 Payments: TIP#: Let With: 1S3431, 1S1045, 1I3232 Future Cost: 0 Estimate Total: 1,101

^{*} Subject to the approval of the Transportation Improvement Program by the governing Metropolitan Planning Organization.



P.O. Box 270 Jefferson City, MO 65102

Construction contingency applied to construction cost in the year the project is awarded. Three percent project growth factor compounded annually is applied to right-of-way and construction costs in program years 2, 3, 4, and 5. STATE FISCAL YEAR PROJECT BUDGETING No inflation is applied to the Funding From Other Sources (FFOS) or Payments. 7/2021- 7/2022- 7/2023- 7/2024- 7/2025-Engineering includes PE costs, CE costs and R/W incidentals. 6/2022 Prior Prog. 6/2023 6/2024 6/2025 6/2026 County: **Daviess** Bridge rehabilitation over Sampson Creek 1.1 miles east of Rte. AA near Pattonsburg. 25 42 0 Engineering: RTZProject involves bridge A0876. Route: Job No.: 1S3230 R/W: Length: 0.03 MPO: N Construction: 452 0 0 Fund Cat: Taking Care Of System 98 Fed: 396 State: Local: FFOS: 0 0 0 0 Sec Cat: Rehab And Reconst Awd Date: Fall 21 Anticipated Fed Cat: NHPP Payments: TIP #: Let With: **0** Estimate Total: Future Cost: Dekalb Pavement resurfacing on Rte. 169 (DeKalb, Andrew and Buchanan Co.), Rte. 48 (Andrew County: Engineering: 113 321 0 0 Route: **US 169** and Gentry Co.), Rte. 59 (Buchanan Co.), Rte. 45 (Buchanan Co.) and Rte. E (Andrew 1S3324 Co.). 0 0 Job No.: 50.05 MPO: Y Length: Construction: 4,003 0 AC-State: 3,549 State: 888 Fund Cat: Taking Care Of System Local FFOS: 0 Awd Date: Fall 22 Low Type Resurfacing Anticipated Fed Cat: STBG 0 Payments: TIP #: Let With: Future Cost: 0 Estimate Total: Dekalb Pavement resurfacing in westbound lanes from Reservoir Road west of Cameron to 0.8 County: 432 0 60 0 Engineering: **US 36** mile east of Rte. 31 (Dekalb County) and Bridge over Coon Creek to Catawaba Road. Route: Job No.: 1P3318 R/W: 0 23.64 MPO: N Length: 6,113 0 Construction: Fund Cat: Taking Care Of System State: 1.321 Local: 0 0 FFOS: 0 Awd Date: Fall 22 Anticipated Fed Cat: NHPP Sec Cat: Thin Lift Overlay Payments: 0 TIP#: Future Cost: 0 Estimate Total: 6,609 Let With: Pavement resurfacing from 0.7 mile east of Rte. AC to Rte. 31 near St. Joseph. County: Dekalb 100 0 Engineering: 255 0 0 **US 36** Route: 1P3368 Job No.: R/W: Length: 11.00 MPO: Y Construction: 2,989 Fund Cat: Taking Care Of System Fed: 2,595 State: 649 Local: FFOS: 0 0 0 Low Type Resurfacing Sec Cat: Awd Date: Fall 21 Anticipated Fed Cat: **NHPP** Payments: 0 Let With: TIP #: Future Cost: **0** Estimate Total: **3.34**4 Dekalb Pavement preservation treatment on routes in Chariton, Caldwell, Carroll, Daviess and County: 56 251 0 0 Engineering: Route: **US 36** DeKalb Counties. Includes routes 36 eastbound lanes, 24, 6, 69, 31, 190, A, J and W. 0 1P3388 R/W: 0 Job No.: 212.46 MPO: N Length: Construction: 3,404 Fund Cat: Taking Care Of System Fed: **2.969** State: **742** Local: FFOS: 0 0 0 Anticipated Fed Cat: Sec Cat: Preventive Maint Awd Date: Summer 22 NHPP 0 Payments: TIP #: Let With: Future Cost: 0 Estimate Total: 3,711

^{*} Subject to the approval of the Transportation Improvement Program by the governing Metropolitan Planning Organization.



P.O. Box 270 Jefferson City, MO 65102

Construction contingency applied to construction cost in the year the project is awarded. Three percent project growth factor compounded annually is applied to right-of-way and construction costs in program years 2, 3, 4, and 5. STATE FISCAL YEAR PROJECT BUDGETING No inflation is applied to the Funding From Other Sources (FFOS) or Payments. 7/2021- 7/2022-7/2023- 7/2024- 7/2025-Engineering includes PE costs, CE costs and R/W incidentals. 6/2022 6/2023 6/2024 6/2025 6/2026 Prior Prog. County: Gentry Pavement resurfacing from Stanberry to 0.7 mile east of Rte. 169 and from 0.6 mile east of Engineering: 26 50 40 361 **US 136** Rte. C in Albany, to Rte. 13 near Bethany. Two disconnected sections. Route: Job No.: 1P3235 R/W: Length: 24.74 MPO: N Construction: 0 4,907 0 Fund Cat: Taking Care Of System Fed: **4.287** State: **1.071** Local: FFOS: 0 A 0 Sec Cat: Thin Lift Overlay Awd Date: 2024 Anticipated Fed Cat: NHPP Payments: TIP#: Let With: Future Cost: 0 Estimate Total: 5,384 Gentry Bridge replacement over Grantham Creek 1 mile north of Rte. O near Ravenwood. County: Engineering: 10 92 0 0 0 Route: RT B Project involves bridge N0161. 1S3213 R/W: Job No.: 0.04 MPO: N Length: Construction: 1,006 0 Fund Cat: Taking Care Of System 878 State: 220 Local: Fed: FFOS: 0 Rehab And Reconst Fall 21 Awd Date: Anticipated Fed Cat: NHPP 0 Payments: TIP #: Let With: Future Cost: 0 Estimate Total: County: Gentry Bridge replacement over Walnut Fork 1.1 miles east of Rte. 169 near Stanberry, Project 20 0 86 88 0 Engineering: RT E Route: involves bridge T0195. Job No.: 1S3216 R/W: 2 0 0.02 MPO: N Length: 862 0 Construction: Fund Cat: Taking Care Of System State: Local: 0 0 FFOS: 0 Anticipated Fed Cat: **NHPP** Sec Cat: Rehab And Reconst Awd Date: Summer 22 Payments: 0 TIP#: Future Cost: 0 Estimate Total: 1,058 Let With: Payement preservation treatment from Rte. 65 to Rte. 5 south of Milan and from east of County: Grundy 18 68 0 Engineering: 0 0 **MO 6** Rte. 5 north of Milan to Rte. 129 in Green City. Two disconnected sections. Route: 1P3303 R/W: Job No.: Length: 34.59 MPO: N Construction: 867 Fund Cat: Taking Care Of System Fed: 748 State: 187 Local: FFOS: 0 0 0 Sec Cat: **Preventive Maint** Awd Date: Summer 21 Anticipated Fed Cat: **NHPP** Payments: 0 TIP#: Let With: Future Cost: **0** Estimate Total: Grundy Add intersection turn lanes at Rte. 146 and at 30th Avenue, 1.4 miles and 0.3 mile west of County: 52 145 0 0 0 Engineering: Route: **MO 6** the Thompson River near Trenton. \$493,000 Open Container funds. 1P3316 R/W: Job No.: 0.36 MPO: N Length: Construction: 1,234 Fund Cat: Safety Fed: 1.246 State: 139 Local: FFOS: 493 0 0 0 Anticipated Fed Cat: Sec Cat: Safety Awd Date: Spring 22 Safety 0 Payments: TIP #: Let With: Future Cost: 0 Estimate Total: 1,437

^{*} Subject to the approval of the Transportation Improvement Program by the governing Metropolitan Planning Organization.



P.O. Box 270 Jefferson City, MO 65102

Construction contingency applied to construction cost in the year the project is awarded. Three percent project growth factor compounded annually is applied to right-of-way and construction costs in program years 2, 3, 4, and 5. STATE FISCAL YEAR PROJECT BUDGETING No inflation is applied to the Funding From Other Sources (FFOS) or Payments. 7/2021- 7/2022- 7/2023- 7/2024- 7/2025-Engineering includes PE costs, CE costs and R/W incidentals. 6/2022 6/2024 Prior Prog. 6/2023 6/2025 6/2026 Grundy County: Bridge rehabilitation over Rte. 6 in Trenton. Project involves bridge A2570. 14 0 Engineering: 26 **US 65** Route: Job No.: 1P3252 R/W: Length: 0.02 Construction: 370 0 0 Fund Cat: Taking Care Of System FFOS: A 0 0 0 Sec Cat: Rehab And Reconst Awd Date: Fall 21 Anticipated Fed Cat: NHPP Payments: 0 TIP#: Let With: 1S3259, 1S3266, 1S3265, 1P3255, 1S3264 Future Cost: **0** Estimate Total: Grundy Payment to Grundy County for streambank protection on the Thompson River 1.2 miles County: Engineering: 6 0 0 0 Route: **MO 6** west of Trenton, \$120,980 Cost Share funds. 1P3445 R/W: Job No.: Length: 0.00 MPO: N Construction: 121 Fund Cat: Taking Care Of System State: 127 Fed: Local FFOS: 121 Preventive Maint Awd Date: Anticipated Fed Cat: 0 0 Payments: TIP #: Let With: Future Cost: 0 Estimate Total: Grundy Replace bridge over Hickory Creek 0.7 mile north of Rte. F and Wolf Creek 1.3 miles County: 89 0 142 158 0 Engineering: RT W north of Rte. WW near Trenton. Project involves bridges P0202 and S0657. Route: Job No.: 1S3361 R/W: 15 0 0.04 MPO: N Length: 1,595 0 0 Construction: Fund Cat: Taking Care Of System Fed: 1,529 State: Local: 0 FFOS: 0 0 Awd Date: Anticipated Fed Cat: **NHPP** Sec Cat: Rehab And Reconst Summer 22 Payments: 0 TIP#: Future Cost: 0 Estimate Total: 1,999 Let With: Bridge rehabilitation over Pole Cat Creek south of Bethany. Project involves twin bridges County: Harrison 35 Engineering: 168 0 0 0 **IS 35** A1896. Route: 1I3242 Job No.: R/W: Length: 0.05 MPO: N Construction: 2,074 Fund Cat: Taking Care Of System FFOS: 0 0 Sec Cat: Rehab And Reconst Awd Date: Summer 21 Anticipated Fed Cat: **NHPP** Payments: 0 TIP#: Let With: Future Cost: **0** Estimate Total: **2.27** Harrison Job Order Contracting for pavement repair from the Iowa State line to the Clay County County: 5 0 0 Engineering: Route: IS 35 line. 113389 R/W: 0 Job No.: 81.39 MPO: Y Length: Construction: 1.030 Fund Cat: Taking Care Of System AC-State: 935 State: 104 Local: FFOS: 0 0 0 Anticipated Fed Cat: Sec Cat: Preventive Maint Awd Date: 2023 NHPP 0 Payments: TIP #: Let With: Future Cost: 0 Estimate Total: 1,039

^{*} Subject to the approval of the Transportation Improvement Program by the governing Metropolitan Planning Organization.



P.O. Box 270 Jefferson City, MO 65102

Construction contingency applied to construction cost in the year the project is awarded. Three percent project growth factor compounded annually is applied to right-of-way and construction costs in program years 2, 3, 4, and 5. STATE FISCAL YEAR PROJECT BUDGETING No inflation is applied to the Funding From Other Sources (FFOS) or Payments. 7/2021- 7/2022-7/2023- 7/2024- 7/2025-Engineering includes PE costs, CE costs and R/W incidentals. 6/2022 6/2023 6/2025 6/2026 Prior Prog. 6/2024 County: Harrison Pavement preservation treatment from Rte. N to Rte. 136 in Bethany. 2 15 79 Engineering: **IS 35** Route: Job No.: 113437 R/W: Length: 14.04 MPO: N Construction: 0 1,151 0 Fund Cat: Taking Care Of System AC-State: 1.122 State: 125 Local: FFOS: 0 A 0 Sec Cat: **Preventive Maint** Awd Date: 2024 Anticipated Fed Cat: NHPP Payments: O TIP#: Let With: Future Cost: 0 Estimate Total: 1,247 Harrison Bridge rehabilitation over I-35 0.4 mile east of Rte. 69 near Ridgeway. Project involves County: Engineering: 46 113 0 0 0 Route: RT A bridge A2516. 1S3215 R/W: 0 Job No.: 0.05 MPO: N Length: Construction: 1,356 0 Fund Cat: Taking Care Of System Fed: 1,175 State: 294 Local FFOS: 0 Fall 21 Rehab And Reconst Awd Date: Anticipated Fed Cat: NHPP 0 Payments: TIP #: Let With: Future Cost: 0 Estimate Total: Harrison Pavement resurfacing from east of I-35 to 0.2 mile west near Eagleville, \$75,205 Cost County: 12 0 27 0 0 Engineering: RT N Share and \$75,205 Private Developer funds. Route: Job No.: 1S3431 R/W: 0.22 MPO: N Length: 150 0 0 Construction: Fund Cat: Taking Care Of System AC-State: 75 State: Local: 150 0 0 FFOS: 0 Anticipated Fed Cat: Low Type Resurfacing Awd Date: Fall 21 **STBG** Sec Cat: Payments: 0 Let With: 1S1045, 1P3366, 1I3232 **Future Cost:** TIP#: **0** Estimate Total: Urgent roadway repair due to flooding from 1 mile west of Rte. 118 to Rte. 118 near Big County: Holt 60 Engineering: 168 0 0 0 MO 111 Lake. Flood resiliency project. Potential ER project. Route: 1S3380 R/W: Job No.: 18 1.00 MPO: N Length: Construction: 1,942 AC-State: 1,702 Fund Cat: Taking Care Of System 426 State: Local: FFOS: 0 0 0 0 Sec Cat: Rehab And Reconst Awd Date: Fall 21 Anticipated Fed Cat: STBG Payments: 0 TIP#: Let With: 1S3344, 1S3374, 1S3376 Future Cost: 0 Estimate Total: 2.188 Holt Bridge rehabilitation over Big Lake overflow, 1 mile west of Rte. 111, near Big Lake. County: 22 0 0 0 Engineering: Route: US 159 Project involves bridge A2716. 0 R/W: Job No.: 1P3254 0.02 MPO: N Length: Construction: 300 Fund Cat: Taking Care Of System FFOS: 0 0 0 0 Sec Cat: Rehab And Reconst Awd Date: Summer 21 Anticipated Fed Cat: NHPP 0 Payments: TIP#: Let With: 1S3058, 1S3203, 1I3271, 1S3251 Future Cost: 0 Estimate Total:

^{*} Subject to the approval of the Transportation Improvement Program by the governing Metropolitan Planning Organization.



P.O. Box 270 Jefferson City, MO 65102

Construction contingency applied to construction cost in the year the project is awarded. Three percent project growth factor compounded annually is applied to right-of-way and construction costs in program years 2, 3, 4, and 5. STATE FISCAL YEAR PROJECT BUDGETING No inflation is applied to the Funding From Other Sources (FFOS) or Payments. 7/2021- 7/2022- 7/2023- 7/2024- 7/2025-Engineering includes PE costs, CE costs and R/W incidentals. 6/2022 6/2023 6/2024 6/2025 6/2026 **Prior Prog** Urgent roadway repair due to flooding from the Missouri River to Little Tarkio Creek County: Holt Engineering: 150 817 0 US 159 near Big Lake. Flood resiliency project. Potential ER project. Route: Job No.: 1P3379 R/W: 31 Length: 7.56 MPO: N Construction: 11,106 0 0 Fund Cat: Taking Care Of System AC-State: **9.564** State: 2.390 Local: FFOS: A 0 0 0 Sec Cat: Rehab And Reconst Awd Date: Fall 21 Anticipated Fed Cat: STBG Payments: 0 TIP#: Let With: Future Cost: 0 Estimate Total: 12,104 Holt Payment to Nebraska DOT for bridge rehabilitation over the Missouri River, near Rulo County: Engineering: 1 1 0 Route: US 159 Nebraska. Project involves bridge A7698. 1P3383 R/W: 0 0 Job No.: 0.46 MPO: N Length: 350 Construction: 0 0 Fund Cat: Statewide Interstate And Major Bridge Fed: 283 State: 70 Local FFOS: Preventive Maint Awd Date: N/A Anticipated Fed Cat: NHPP 0 Payments: TIP #: Let With: Future Cost: 0 Estimate Total: Holt County: Urgent roadway repair due to flooding from Little Tarkio River bridge to Rte. 111 north 30 59 0 0 0 Engineering: US 159 Route: of Forest City. Potential ER project. Job No.: 1P3432 R/W: 5 1.85 MPO: N Length: 538 0 0 Construction: Fund Cat: Taking Care Of System AC-State: State: Local: 0 0 0 FFOS: 0 Awd Date: Fall 21 Anticipated Fed Cat: **STBG** Sec Cat: Rehab And Reconst Payments: 0 TIP#: Let With: **Future Cost: 0** Estimate Total: Payment to Nebraska DOT for scour repair on bridge over the Missouri River near Rulo, County: Holt 5 0 Engineering: 0 0 US 159 Nebraska. Project involves bridge A7698. Route: 1P3444 R/W: Job No.: Length: 0.25 MPO: N Construction: 75 Fund Cat: Statewide Interstate And Major Bridge Fed: 64 State: 16 Local: FFOS: 0 0 Sec Cat: Rehab And Reconst Awd Date: N/A Anticipated Fed Cat: **NHPP** Payments: 0 TIP#: Let With: Future Cost: **0** Estimate Total: Holt Bridge rehabilitation over Rte. 59 8.1 miles north of Rte. 118 near Craig. Project involves County: 41 152 0 0 0 Engineering: Route: IS 29 bridge A1907. 1I3271 R/W: Job No.: 0.03 MPO: N Length: Construction: 1,796 Fund Cat: Taking Care Of System Fed: 1.558 State: 390 Local: FFOS: 0 0 0 Anticipated Fed Cat: Sec Cat: Rehab And Reconst Awd Date: Summer 21 NHPP 0 Payments: TIP #: Let With: 1S3058, 1P3254, 1S3203, 1S3251 Future Cost: 0 Estimate Total: 1.989

^{*} Subject to the approval of the Transportation Improvement Program by the governing Metropolitan Planning Organization.



TIP #:

Let With:

2022-2026 Highway and Bridge Construction Schedule

P.O. Box 270 Jefferson City, MO 65102

Construction contingency applied to construction cost in the year the project is awarded. Three percent project growth factor compounded annually is applied to right-of-way and construction costs in program years 2, 3, 4, and 5. STATE FISCAL YEAR PROJECT BUDGETING No inflation is applied to the Funding From Other Sources (FFOS) or Payments. 7/2021- 7/2022- 7/2023- 7/2024- 7/2025-Engineering includes PE costs, CE costs and R/W incidentals. 6/2022 6/2023 6/2025 6/2026 Prior Prog. 6/2024 County: Holt Pavement resurfacing from Rte. 59 north of Nodaway River to Bus. 71 north of St. 44 108 564 Engineering: IS 29 Route: Job No.: 113317 R/W: Length: 14.03 MPO: Y Construction: 0 7,745 0 Fund Cat: Taking Care Of System AC-State: **7.615** State: **846** Local: FFOS: 0 A 0 Sec Cat: Thin Lift Overlay Awd Date: 2024 Anticipated Fed Cat: NHPP Payments: 0 TIP#: Let With: Future Cost: 0 Estimate Total: 8,468 Holt Pavement resurfacing on Rte. 59 from east of Rte. B to I-29 in Holt County and from Iowa County: Engineering: 10 19 167 0 State line to Tarkio in Atchison County, \$759,000 Open Container funds. Route: **US 59** 1S3325 R/W: 0 0 0 Job No.: 14.91 MPO: N Length: Construction: 0 0 2,097 Fund Cat: Taking Care Of System AC-State: 1,835 State: 458 Local FFOS: 759 0 Low Type Resurfacing Awd Date: 2024 Anticipated Fed Cat: STBG 0 0 Payments: TIP #: Let With: Future Cost: 0 Estimate Total: 2.300 County: Holt Bridge replacement over Hickory Creek 4.2 miles south of Rte. 113 near Mound City. 64 0 32 58 0 Engineering: RT B Route: Project involves bridge K0841. Job No.: 1S3276 R/W: 10 0 0.02 MPO: N Length: 0 **786** 0 Construction: Fund Cat: Taking Care Of System State: Local: 0 FFOS: 0 0 Awd Date: Fall 22 Anticipated Fed Cat: NHPP Sec Cat: Rehab And Reconst Payments: 0 Future Cost: TIP#: Let With: **0** Estimate Total: Curve safety improvements in the eastbound and westbound lanes 0.5 mile east of Rte. 5 County: Linn 0 Engineering: 13 0 0 **US 36** near Marceline and in the westbound lane 0.1 mile east of Rte. B near Wheeling in Route: 1P3333 R/W: Job No.: Livingston County. Length: 0.29 MPO: N Construction: 120 Fed: 119 State: Fund Cat: Safety 14 Local: FFOS: 0 0 0 Sec Cat: Safety Awd Date: Spring 22 Anticipated Fed Cat: Safety Payments: 0 TIP#: Let With: Future Cost: **0** Estimate Total: Linn Upgrade pedestrian facilities to comply with the ADA Transition Plan in Purdin including County: 125 199 0 0 0 Engineering: Rte. O and Rte. MM in Browning. \$423,000 Statewide Transportation Alternatives funds. Route: MO 5 1P3288 R/W: 20 Job No.: 1.12 MPO: N Length: Construction: 529 Fund Cat: Taking Care Of System Fed: 598 150 Local: State: FFOS: 0 0 423 0 Sec Cat: N- Ada Trans Awd Date: Fall 21 Anticipated Fed Cat: STBG 0 0

Future Cost:

0 Estimate Total:

Payments:

^{*} Subject to the approval of the Transportation Improvement Program by the governing Metropolitan Planning Organization.



P.O. Box 270 Jefferson City, MO 65102

Construction contingency applied to construction cost in the year the project is awarded. Three percent project growth factor compounded annually is applied to right-of-way and construction costs in program years 2, 3, 4, and 5. STATE FISCAL YEAR PROJECT BUDGETING No inflation is applied to the Funding From Other Sources (FFOS) or Payments. 7/2021- 7/2022- 7/2023- 7/2024- 7/2025-Engineering includes PE costs, CE costs and R/W incidentals. 6/2022 6/2023 6/2024 6/2025 6/2026 Prior Prog. County: Livingston Bridge rehabilitation over Blackwell Creek, 1.2 miles east of Rte. 65, near Chillicothe. 19 25 0 Engineering: **US 36** Project involves twin bridges A1180. Route: Job No.: 1P3255 R/W: Length: 0.03 MPO: N Construction: 343 0 0 Fund Cat: Taking Care Of System Fed: 294 74 State: Local: FFOS: A 0 0 0 Sec Cat: Rehab And Reconst Awd Date: Fall 21 Anticipated Fed Cat: NHPP Payments: 0 TIP#: Let With: 1S3259, 1P3252, 1S3266, 1S3265, 1S3264 Future Cost: **0** Estimate Total: Livingston Pavement resurfacing in the eastbound lane from Rte. C to Parsons Creek and in the County: Engineering: 125 424 0 0 0 Route: **US 36** westbound lanes from Coon Creek to Parsons Creek. 1P3277 R/W: Job No.: 17.34 MPO: N Length: Construction: 6,106 0 Fund Cat: Taking Care Of System Fed: 5,224 State: 1,306 Local FFOS: Thin Lift Overlay NHPP Awd Date: Fall 21 Anticipated Fed Cat: Payments: TIP #: Let With: Future Cost: 0 Estimate Total: County: Livingston Pavement resurfacing from Rte. 36 in Chillicothe to Rte. 24 in Carrollton. 646 39 64 0 Engineering: US 65 Route: Job No.: 1P3367 R/W: 0 0 30.66 MPO: N Length: 9,483 0 0 Construction: Fund Cat: Taking Care Of System State: 2.048 Local: 0 FFOS: 0 0 2024 Anticipated Fed Cat: **NHPP** Sec Cat: Low Type Resurfacing Awd Date: Payments: TIP#: **Future Cost:** 0 Estimate Total: 10,232 Let With: Upgrade pedestrian facilities to comply with the ADA Transition Plan on Rte. B in County: Livingston Engineering: 159 171 0 0 RT B Wheeling, Rte K in Chula and Rtes. D and DD in Ludlow. Route: 1S3393 R/W: Job No.: 10 Length: 0.89 MPO: N Construction: 1,250 AC-State: 1,271 Fund Cat: Taking Care Of System 319 State: Local: FFOS: 0 0 0 0 Sec Cat: N- Ada Trans Awd Date: 2023 Anticipated Fed Cat: **STBG** Payments: 0 TIP#: Let With: 0 Estimate Total: 1.590 Future Cost: Livingston Bridge replacement over Shoal Creek drainage ditch 4 miles south of Utica. Project County: 20 60 88 0 0 Engineering: Route: RT C involves bridge S0639. 1S3362 R/W: 0 0 Job No.: 0.04 MPO: N Length: Construction: 1.027 Fund Cat: Taking Care Of System Fed: 940 State: 235 Local: FFOS: 0 0 0 Sec Cat: Rehab And Reconst Awd Date: Fall 22 Anticipated Fed Cat: NHPP 0 Payments: TIP #: Let With: Future Cost: 0 Estimate Total: 1,195

^{*} Subject to the approval of the Transportation Improvement Program by the governing Metropolitan Planning Organization.



P.O. Box 270 Jefferson City, MO 65102

Construction contingency applied to construction cost in the year the project is awarded. Three percent project growth factor compounded annually is applied to right-of-way and construction costs in program years 2, 3, 4, and 5. STATE FISCAL YEAR PROJECT BUDGETING No inflation is applied to the Funding From Other Sources (FFOS) or Payments. 7/2021- 7/2022-7/2023- 7/2024- 7/2025-Engineering includes PE costs, CE costs and R/W incidentals. 6/2022 6/2023 6/2025 6/2026 Prior Prog. 6/2024 County: Mercer Pavement resurfacing from Rte. 65 in Princeton to Rte. C. 23 25 25 126 Engineering: **US 136** Route: Job No.: 1P3225 R/W: Length: 7.40 MPO: N Construction: 0 1,869 0 Fund Cat: Taking Care Of System 409 AC-State: 1.636 State: Local: FFOS: 0 A 0 Sec Cat: Thin Lift Overlay Awd Date: 2024 Anticipated Fed Cat: STBG Payments: 0 TIP#: Let With: Future Cost: 0 Estimate Total: 2,068 Mercer Pavement resurfacing from Harrison County line to Rte. 65 in Princeton. County: Engineering: 14 8 14 173 0 Route: **US 136** 1P3226 0 0 0 Job No.: 11.98 MPO: N Length: Construction: 0 2,592 0 Fund Cat: Taking Care Of System AC-State: 2,229 State: 558 Local FFOS: Anticipated Fed Cat: Thin Lift Overlay Awd Date: 2024 STBG 0 Payments: TIP #: Let With: Future Cost: 0 Estimate Total: 2.801 Mercer Scour repair on bridge due to flooding 0.9 mile west of Rte. Z near Rayanna. Project County: 0 20 0 0 Engineering: **US 136** involves culvert H0995. Potential ER project. Route: Job No.: 1P3435 R/W: 0.01 MPO: N Length: 220 0 0 Construction: Fund Cat: Taking Care Of System AC-State: State: Local: 0 0 0 FFOS: 0 Awd Date: Anticipated Fed Cat: **STBG** Sec Cat: Rehab And Reconst Summer 21 Payments: 0 245 TIP#: Future Cost: Let With: **0** Estimate Total: Section 14 streambank protection project at bridge over Weldon Fork. Corps of County: Mercer 0 Engineering: 20 0 0 **US 136** Engineers to design and administer project. Cost shown represents MoDOT's share. Route: 1S3396 Payment to Corps for design work. Project involves bridge A3767. R/W: Job No.: 20 0.11 MPO: N Length: Construction: 200 AC-State: Fund Cat: Taking Care Of System 192 State: 48 Local: FFOS: 0 0 0 0 Sec Cat: Rehab And Reconst Awd Date: N/A Anticipated Fed Cat: STBG Payments: 0 TIP#: Let With: Future Cost: **0** Estimate Total: Mercer Bridge rehabilitation over Sandy Creek 1.4 miles south of Rte, 136 near Mount Moriah. County: 16 33 0 0 0 Engineering: Route: RT D Project involves bridge N0561. 1S3279 R/W: 0 Job No.: 0.02 MPO: N Length: Construction: 330 Fund Cat: Taking Care Of System Fed: 290 State: 73 Local: FFOS: 0 0 0 0 Sec Cat: Rehab And Reconst Awd Date: Fall 21 Anticipated Fed Cat: NHPP 0 Payments: TIP #: Let With: Future Cost: 0 Estimate Total:

^{*} Subject to the approval of the Transportation Improvement Program by the governing Metropolitan Planning Organization.



P.O. Box 270 Jefferson City, MO 65102

Construction contingency applied to construction cost in the year the project is awarded. Three percent project growth factor compounded annually is applied to right-of-way and construction costs in program years 2, 3, 4, and 5. STATE FISCAL YEAR PROJECT BUDGETING No inflation is applied to the Funding From Other Sources (FFOS) or Payments. 7/2021- 7/2022-7/2023- 7/2024- 7/2025-Engineering includes PE costs, CE costs and R/W incidentals. 6/2022 6/2024 **Prior Prog** 6/2023 6/2025 6/2026 Bridge replacement over Little Muddy Creek 2.6 miles east of Rte. 65 near Mercer. County: Mercer 65 73 0 0 Engineering: RT M Project involves bridge T0087. Route: Job No.: 1S3218 R/W: Length: 0.02 MPO: N Construction: 702 0 0 Fund Cat: Taking Care Of System FFOS: A 0 0 0 Sec Cat: Rehab And Reconst Awd Date: Fall 21 Anticipated Fed Cat: NHPP Payments: 0 TIP#: Let With: 2S0502, 1P3270, 1S3263 0 Estimate Total: Future Cost: Nodaway Bridge replacement over Mozingo Creek 1 mile east of Rte. F near Maryville. Project County: 49 Engineering: 184 0 0 0 Route: **US 136** involves bridge H0512. 1P3107 R/W: 5 Job No.: 0.08 MPO: N Length: Construction: 986 0 0 Fund Cat: Taking Care Of System FFOS: Fall 21 NHPP Sec Cat: Rehab And Reconst Awd Date: Anticipated Fed Cat: Payments: O TIP #: Let With: Future Cost: 0 Estimate Total: **Nodaway** Bridge replacement over Long Branch 1.2 miles west of Rte. E near Rayenwood. Project County: 103 0 0 100 0 Engineering: US 136 Route: involves bridge H0513. Job No.: 1P3160 R/W: 13 0 0.02 MPO: Length: 832 0 0 Construction: Fund Cat: Taking Care Of System 0 0 FFOS: 0 0 Awd Date: Anticipated Fed Cat: NHPP Sec Cat: Rehab And Reconst Fall 21 Payments: 0 TIP#: **Future Cost:** 0 Estimate Total: 1,048 Let With: Bridge replacement over the Nodaway River, 1 mile west of Rte. 113 near Skidmore. County: Nodaway Engineering: 215 145 0 0 0 MO 46 Project involves bridge S0918. Route: R/W: Job No.: 1S3258 Length: 0.04 MPO: N Construction: 1,499 Fed: 1.322 Fund Cat: Taking Care Of System State: FFOS: 0 0 0 0 Sec Cat: Rehab And Reconst Awd Date: Winter 22 Anticipated Fed Cat: NHPP Payments: 0 TIP#: Let With: Future Cost: 0 Estimate Total: 1.868 Nodaway Pavement resurfacing from Icon Road to US 71 in Maryville and on Rte. 136 from Rte. J County: 113 274 0 0 Engineering: Route: MO 46 to bridge over Town Branch in Stanberry. 0 1S3429 R/W: 0 Job No.: 8.70 MPO: N Length: Construction: 3.397 Fund Cat: Taking Care Of System AC-State: 3.027 State: 757 Local: FFOS: 0 0 0 Awd Date: Sec Cat: Thin Lift Overlay Summer 22 Anticipated Fed Cat: STBG 0 Payments: TIP #: Let With: Future Cost: 0 Estimate Total: 3,784

^{*} Subject to the approval of the Transportation Improvement Program by the governing Metropolitan Planning Organization.



P.O. Box 270 Jefferson City, MO 65102

Construction contingency applied to construction cost in the year the project is awarded. Three percent project growth factor compounded annually is applied to right-of-way and construction costs in program years 2, 3, 4, and 5. STATE FISCAL YEAR PROJECT BUDGETING No inflation is applied to the Funding From Other Sources (FFOS) or Payments. 7/2021- 7/2022-7/2023- 7/2024- 7/2025-Engineering includes PE costs, CE costs and R/W incidentals. 6/2022 Prior Prog. 6/2023 6/2024 6/2025 6/2026 County: Nodaway Pavement resurfacing in Andrew County in the southbound lanes from south of Rte. B to Engineering: 21 127 434 **US 71** north of Rte. 48, and on various sections of the northbound lane in Andrew and Nodaway Route: Job No.: 1P3283 Counties from north of Rte. 59 south of Rte. V in Maryville. R/W: Length: 5.16 MPO: N Construction: 0 5,733 0 Fund Cat: Taking Care Of System AC-State: 5.052 State: 1.263 Local: FFOS: 0 A 0 Sec Cat: Thin Lift Overlay Awd Date: 2024 Anticipated Fed Cat: STBG Payments: 0 TIP#: Let With: Future Cost: 0 Estimate Total: 6.320 Putnam Pavement preservation treatment from Iowa State line to Rte. 136 in Unionville. 0 County: Engineering: 2 2 18 Route: MO₅ 1P3246 0 0 Job No.: 8.44 MPO: N Length: Construction: 0 261 0 Fund Cat: Taking Care Of System AC-State: 228 State: 55 Local FFOS: Sec Cat: Preventive Maint Awd Date: 2024 Anticipated Fed Cat: STBG 0 Payments: TIP #: Let With: Future Cost: 0 Estimate Total: Putnam Bridge rehabilitation over Sandy Creek, 2.5 miles north of Rte. 136 near Unionville. County: 14 0 0 30 0 Engineering: RT YY Route: Project involves bridge N0133. Job No.: 1S3278 R/W: 0.02 MPO: N Length: 319 0 0 Construction: Fund Cat: Taking Care Of System State: Local: 0 0 0 FFOS: 0 Awd Date: Anticipated Fed Cat: NHPP Sec Cat: Rehab And Reconst Fall 21 Payments: 0 TIP#: **Future Cost:** 363 Let With: **0** Estimate Total: Upgrade pedestrian facilities to comply with the ADA Transition Plan in Green City. County: Sullivan 169 0 Engineering: 11 66 0 MO 129 \$135,000 Statewide Transportation Alternatives funds. Route: 1P3168 R/W: 43 Job No.: Length: 1.19 MPO: N Construction: 621 AC-State: Fund Cat: Taking Care Of System 593 State: 148 Local: FFOS: 0 135 0 Sec Cat: N- Ada Trans Awd Date: 2023 Anticipated Fed Cat: STBG Payments: 0 TIP#: Let With: Future Cost: **0** Estimate Total: Sullivan Roadway and bridge improvements around the proposed East Locust Creek Reservoir on County: 1.091 1,250 0 0 0 Engineering: Rtes. 5, N. VV and RA near Milan. \$13,459,009 BUILD and \$9,227,601 Cost Share funds. Route: Various 1S3392 R/W: 52 Job No.: 0.00 MPO: N Length: Construction: 20,494 Fund Cat: Flexible & Other AC-State: 17.437 State: **4.359** Local: FFOS: 0 0 20,546 0 Sec Cat: Regional Awd Date: Fall 21 Anticipated Fed Cat: STBG 0 Payments: TIP #: Let With: Future Cost: 0 Estimate Total: 22.887

^{*} Subject to the approval of the Transportation Improvement Program by the governing Metropolitan Planning Organization.



P.O. Box 270 Jefferson City, MO 65102

Construction contingency applied to construction cost in the year the project is awarded. Three percent project growth factor compounded annually is applied to right-of-way and construction costs in program years 2, 3, 4, and 5. STATE FISCAL YEAR PROJECT BUDGETING No inflation is applied to the Funding From Other Sources (FFOS) or Payments. 7/2021- 7/2022- 7/2023- 7/2024- 7/2025-Engineering includes PE costs, CE costs and R/W incidentals. 6/2022 6/2024 Prior Prog. 6/2023 6/2025 6/2026 County: Various Job Order Contracting for guardrail and guard cable repair on various major route 145 Engineering: Various locations in the Northwest District. Route: Job No.: 1P3244 R/W: Length: 0.00 MPO: Y Construction: 2,060 0 Fund Cat: Taking Care Of System AC-State: 1.765 State: 441 Local: FFOS: 0 0 0 **Routine Maintenance** Awd Date: 2023 Anticipated Fed Cat: NHPP HE-2019-01 Let With: Payments: 0 TIP#: Future Cost: 0 Estimate Total: 2,212 Various Safety improvements at various locations in the Northwest District. \$1,186,000 Open County: Engineering: 22 47 281 310 0 Route: Various Container funds. 1P3289 R/W: 0 10 0 Job No.: 0.00 MPO: N Length: Construction: 0 2,642 Fed: **2,961** State: 329 Fund Cat: Safety Local FFOS: 1,186 Sec Cat: Safety Awd Date: 2024 Anticipated Fed Cat: Payments: 0 0 TIP #: Let With: Future Cost: 0 Estimate Total: 3.312 Various On-call work zone enforcement at various locations in the Northwest District. County: 2 0 0 0 Engineering: Route: Various Job No.: 1P3315 R/W: 0.00 MPO: N Length: 0 0 Construction: Fund Cat: Safety Local: 0 0 0 FFOS: Anticipated Fed Cat: Sec Cat: Awd Date: Safety Safety 10 Payments: TIP#: Let With: **Future Cost: 0** Estimate Total: Safety improvements at various locations in the Northwest District. \$505,000 Open County: Various Engineering: 124 207 0 0 Various Container funds. Route: 1P3373 R/W: Job No.: Length: 0.00 MPO: N Construction: 2,169 Fed: **2,250** 250 Fund Cat: Safety State: Local: FFOS: 0 505 0 Anticipated Fed Cat: Sec Cat: Safety Awd Date: 2023 Safety Payments: 0 TIP#: Let With: Future Cost: 0 Estimate Total: 2.500 Various On-call work zone enforcement at various locations in the Northwest District. County: 1 0 0 Engineering: Route: Various 1P3394 R/W: 0 Job No.: 0.00 MPO: N Length: Construction: Fund Cat: Safety Local: FFOS: 0 0 0 Sec Cat: Safety Awd Date: Anticipated Fed Cat: Safety 10 Payments: TIP#: Let With: Future Cost: 0 Estimate Total:

^{*} Subject to the approval of the Transportation Improvement Program by the governing Metropolitan Planning Organization.



TIP #:

Let With:

2022-2026 Highway and Bridge Construction Schedule

P.O. Box 270 Jefferson City, MO 65102

Construction contingency applied to construction cost in the year the project is awarded. Three percent project growth factor compounded annually is applied to right-of-way and construction costs in program years 2, 3, 4, and 5. STATE FISCAL YEAR PROJECT BUDGETING No inflation is applied to the Funding From Other Sources (FFOS) or Payments. 7/2021- 7/2022- 7/2023- 7/2024- 7/2025-Engineering includes PE costs, CE costs and R/W incidentals. 6/2022 6/2023 6/2024 6/2025 6/2026 Prior Prog. County: Various On-call work zone enforcement on various routes in the Northwest District. Engineering: Various Route: Job No.: 1P3439 R/W: Length: 0.00 MPO: Y Construction: 0 Fund Cat: Safety Local: FFOS: 0 0 0 Sec Cat: Safety Awd Date: Anticipated Fed Cat: Safety Let With: Payments: 0 10 TIP#: Future Cost: 0 Estimate Total: Various Pavement preservation treatment on various routes in the Northwest District. County: Engineering: 8 47 205 0 Route: Various 1S3329 0 0 Job No.: Length: 0.00MPO: N Construction: 0 2,844 0 Fund Cat: Taking Care Of System AC-State: 2,483 State: 621 Local FFOS: 0 Preventive Maint Awd Date: 2024 Anticipated Fed Cat: STBG 0 Payments: TIP #: Let With: Future Cost: 0 Estimate Total: 3.108 Various Bridge improvements at various locations in the Northwest District. County: 90 100 393 Engineering: Various Route: Job No.: 1S3413 R/W: 0 0 0.00 MPO: N Length: 0 5,464 Construction: Fund Cat: Taking Care Of System State: Local: 0 0 FFOS: 0 Awd Date: 2025 Anticipated Fed Cat: **NHPP** Sec Cat: Rehab And Reconst Payments: 0 TIP#: Let With: **Future Cost: 0** Estimate Total: **6.05**? Bridge improvements at various locations in the Northwest District. County: Various Engineering: 33 145 365 535 Various Route: 1S3414 R/W: Job No.: 0 21 0.00 MPO: Y Length: Construction: 5,464 Fund Cat: Taking Care Of System Fed: 5,250 State: 1,313 Local: FFOS: 0 0 0 Sec Cat: Rehab And Reconst Awd Date: 2025 Anticipated Fed Cat: **NHPP** Payments: 0 0 TIP#: Let With: Future Cost: **0** Estimate Total: **6.565** Various Bridge improvements on various locations in the Northwest District. Safe and Sound County: 7 42 124 0 Engineering: Route: Various bridges. 0 1S3415 R/W: 0 Job No.: 0.00MPO: Y Length: Construction: 1,591 Fund Cat: Taking Care Of System AC-State: 1.412 State: 352 Local: FFOS: 0 0 0 Sec Cat: Rehab And Reconst Awd Date: 2024 Anticipated Fed Cat: STBG

Future Cost:

0 Estimate Total: 1,766

Payments:

^{*} Subject to the approval of the Transportation Improvement Program by the governing Metropolitan Planning Organization.





P.O. Box 270 Jefferson City, MO 65102

Construction contingency applied to construction cost in the year the project is awarded. Three percent project growth factor compounded annually is applied to right-of-way and construction costs in program years 2, 3, 4, and 5. STATE FISCAL YEAR PROJECT BUDGETING No inflation is applied to the Funding From Other Sources (FFOS) or Payments. 7/2021- 7/2022-7/2023- 7/2024- 7/2025-Engineering includes PE costs, CE costs and R/W incidentals. 6/2022 6/2025 Prior Prog. 6/2023 6/2024 6/2026 County: Various Upgrade pedestrian facilities to comply with ADA Transition Plan on various routes in the Engineering: 53 391 254 Various Northwest District. \$802,000 Statewide Transportation Alternatives funds. Route: Job No.: 1S3438 R/W: 21 Length: 0.00 MPO: Y Construction: 0 2,295 0 Fund Cat: Taking Care Of System AC-State: **2,411** State: 603 Local: FFOS: 0 802 0 Sec Cat: N- Ada Trans Awd Date: 2024 Anticipated Fed Cat: STBG 0 Estimate Total: 3,01 Payments: 0 TIP#: Let With: Future Cost: Various Pavement resurfacing on various routes in the Northwest District. County: Engineering: 50 100 250 776 Route: Various 1S3442 R/W: 0 0 0 Job No.: 0.00MPO: N Length: Construction: 0 10,927 Fund Cat: Taking Care Of System AC-State: 9,683 State: 2,420 Local FFOS: 0 Low Type Resurfacing Awd Date: 2025 Anticipated Fed Cat: STBG Payments: 0 TIP #: Let With: Future Cost: 0 Estimate Total: 12.103 Payback beginning in SFY 2008 for Safe and Sound bridges in the Northwest District. Various County: 0 0 0 Engineering: Various Route: 5B0800O Job No.: R/W: 169 0.00 MPO: Y Length: 0 0 Construction: Fund Cat: Taking Care Of System State: 44.865 Sec Cat: Rehab And Reconst Awd Date: Anticipated Fed Cat 169 0 0 0 0 FFOS: TIP #: **BR-33** Let With: Estimate Total: 134,584 Future Cost: 89,550 8,973 8,973 8,973 8,973 8,973 Payments: Pavement resurfacing from the Iowa State line to Rte. 46 at Grant City. County: Worth 21 Engineering: 10 18 113 0 **US 169** Route: 1P3304 R/W: Job No.: Length: 5.86 MPO: N Construction: 1,338 AC-State: 1,183 Fund Cat: Taking Care Of System 296 State: Local: FFOS: 0 0 0 Sec Cat: Thin Lift Overlay Awd Date: 2024 Anticipated Fed Cat: **STBG** Payments: 0 TIP#: Let With: Future Cost: 0 Estimate Total: 1.500

Apr-19-2021 Section 4 - 23 District Northwest Dollars in Thousands

^{*} Subject to the approval of the Transportation Improvement Program by the governing Metropolitan Planning Organization.





P.O. Box 270 Jefferson City, MO 65102

Construction contingency applied to construction cost in the year the project is awarded. Three percent project growth factor compounded annually is applied to right-of-way and construction costs in program years 2, 3, 4, and 5.

No inflation is applied to the Funding From Other Sources (FFOS) or Payments.

Engineering includes PE costs, CE costs and R/W incidentals.

	STA	TE FISCA	L YEAR PE	ROJECT B	UDGETING	G
	Prior	7/2021-	7/2022-	7/2023-	7/2024-	7/2025-
	Prog.	6/2022	6/2023	6/2024	6/2025	6/2026
FFOS:	169	27,544	640	2,747	0	0
Total R/W:	234	318	52	21	0	0
Total Construction:	0	116,476	69,286	53,158	21,855	0
Paybacks:	89,550	8,983	8,983	8,983	8,973	8,973
Sub-Total:	89,784	125,777	78,321	62,162	30,828	8,973
Total Engineering:	4,644	12,006	7,063	4,767	1,704	0
Grand Total:	94,428	137,783	85,384	66,929	32,532	8,973
		2022	2023	2024	2025	2026
	State	31,336	22,825	19,313	13,685	8,973
	AC-State	36,400	29,480	26,573	9,363	0
	Local	4,575	0	0	0	0
Sub-total State		72,311	52,305	45,886	23,048	8,973
Federal Sub-t	otal Federal	65,472	33,079	21,043	9,484	0
	rand Total	137,783	85,384	66,929	32,532	8,973

Project Count: 114

^{*} Subject to the approval of the Transportation Improvement Program by the governing Metropolitan Planning Organization.

Apr-19-2021 Section 4 - 1 District Northwest

District Program Summary Northwest

(Dollars in Millions)

Amounts include construction and right of way, excludes engineering.

State Fiscal Year	2022	2023	2024	2025	2026
Statewide Interstate And Major Bridge - Available					
Statewide Interstate And Major Bridge - FFOS	4.500	0.000	0.000	0.000	0.000
Statewide Interstate And Major Bridge - Fund Transfers	4.655	7.868	0.350	-0.030	0.000
Statewide Interstate And Major Bridge - Carryover	0.170	0.000	0.000	0.000	0.000
Award and Completed Project Adjustments	0.000	0.000	0.000	0.000	0.000
Statewide Interstate And Major Bridge - Total Available	9.325	7.868	0.350	-0.030	0.000
Statewide Interstate And Major Bridge - Programmed	9.155	8.104	0.350	0.000	0.000
Safety - Available	1.705	1.659	1.624	1.624	1.624
Safety - FFOS	0.493	0.505	1.186	0.000	0.000
Safety - Fund Transfers	-0.430	0.000	0.000	0.000	0.000
Safety - Carryover	-0.404	0.000	0.000	0.000	0.000
Award and Completed Project Adjustments	0.000	0.050	-0.204	-0.063	0.000
Safety - Total Available	1.364	2.214	2.606	1.561	1.624
·					
Safety - Programmed	1,370	2.189	2.652	0.000	0.000
Taking Care Of System - Available	53.173	54.866	56.907	58.614	60.372
Taking Care Of System - FFOS	2.005	0.135	1.561	0.000	0.000
Taking Care Of System - Fund Transfers	5.963	18.400	16.140	0.000	0.000
Taking Care Of System - Carryover	-33.713	0.000	0.000	0.000	0.000
Award and Completed Project Adjustments	32.055	4.699	3.396	-2.065	0.000
Taking Care Of System - Total Available	59.483	78.100	78.004	56.549	60.372
Taking Care Of System - Programmed	94.706	68.027	59.162	30.828	8.973
Flexible & Other - Available					
Flexible & Other - FFOS	20.546	0.000	0.000	0.000	0.000
Flexible & Other - Fund Transfers	0.000	0.000	0.000	0.000	0.000
Flexible & Other - Carryover	1.242	0.000	0.000	0.000	0.000
Award and Completed Project Adjustments	0.000	0.000	0.000	0.000	0.000
Flexible & Other - Total Available	21.788	0.000	0.000	0.000	0.000
Texaste a care. Total / Italiante		0,000	5,000		
Flexible & Other - Programmed	20.546	0.000	0.000	0.000	0.000
Statewide Safety - Available					
Statewide Safety - FFOS	0.000	0.000	0.000	0.000	0.000
Statewide Safety - Fund Transfers	0.000	0.000	0.000	0.000	0.000
Statewide Safety - Carryover	0.000	0.000	0.000	0.000	0.000
Award and Completed Project Adjustments	0.000	0.000	0.000	0.000	0.000
Statewide Safety - Total Available	0.000	0.000	0.000	0.000	0.000
Statewide Safety - Programmed	0.000	0.000	0.000	0.000	0.000
Statewide Major Projects & Emerging Needs - Available	1				
Statewide Major Projects & Emerging Needs - FFOS	0.000	0.000	0.000	0.000	0.000
Statewide Major Projects & Emerging Needs - Fros Statewide Major Projects & Emerging Needs - Fund Transfers	0.000	0.000	0.000	0.000	0.000
Statewide Major Projects & Emerging Needs - Pund Transfers Statewide Major Projects & Emerging Needs - Carryover	2.020	0.000	0.000	0.000	0.000
Award and Completed Project Adjustments	0.000	0.000	0.000	0.000	0.000
Statewide Major Projects & Emerging Needs - Total Available	2.020	0.000	0.000	0.000	0.000
racewide major riojects & Efficiging Needs - Total Available	2.020	0.000	0.000	0.000	0.000
Statewide Major Projects & Emerging Needs - Programmed	0.000	0.000	0.000	0.000	0.000
Statewide Amendment 3 - Available					
Statewide Amendment 3 - FFOS	0.000	0.000	0.000	0.000	0.000
Statewide Amendment 3 - Fund Transfers	0.000	0.000	0.000	0.000	0.000
Statewide Amendment 3 - Carryover	0.010	0.000	0.000	0.000	0.000
Award and Completed Project Adjustments	0.000	0.000	0.000	0.000	0.000
Statewide Amendment 3 - Total Available	0.010	0.000	0.000	0.000	0.000
Statewide Amendment 3 - Programmed	0.000	0.000	0.000	0.000	0.000
	-	-		•	

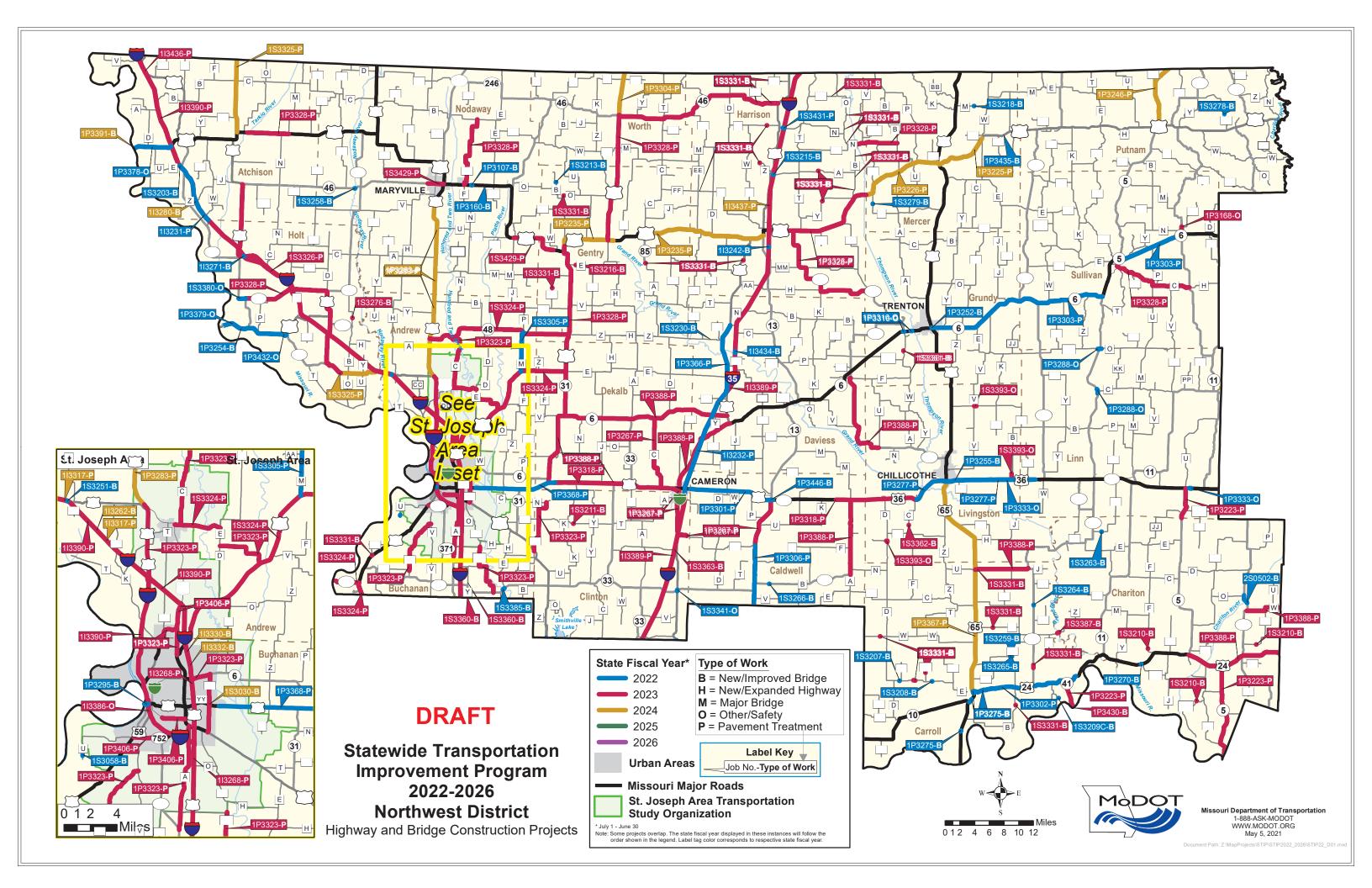
District Program Summary Northwest

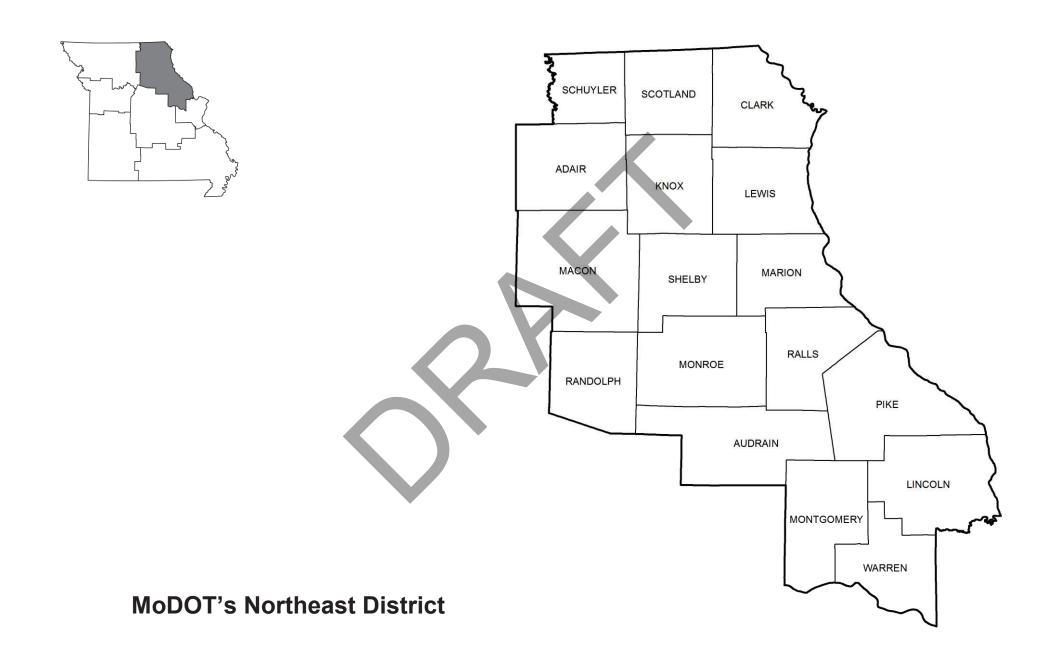
(Dollars in Millions)

Amounts include construction and right of way, excludes engineering.

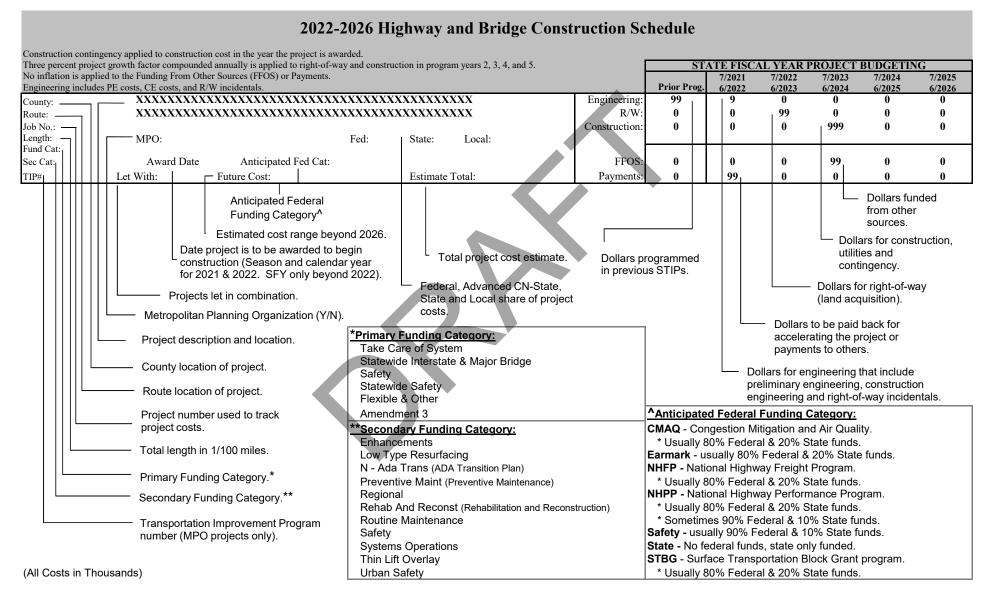
Total Categorized Funding Available by SFY	93.990	88.182	80.960	58.080	61.996
Total Flexible Funds Available	0.000	0.405	0.666	7.598	10.902
Adjustments	32.055	4.749	3.192	-2.128	0.000
Carryovers	-30.675				
Total Available by SFY	93.990	88.587	81.626	65.678	72.898
Total Programmed by SFY	125.777	78.320	62.164	30.828	8.973







PROJECT DESCRIPTION KEY







P.O. Box 270 Jefferson City, MO 65102

Construction contingency applied to construction cost in the year the project is awarded. Three percent project growth factor compounded annually is applied to right-of-way and construction costs in program years 2, 3, 4, and 5. STATE FISCAL YEAR PROJECT BUDGETING No inflation is applied to the Funding From Other Sources (FFOS) or Payments. 7/2021- 7/2022-7/2023- 7/2024- 7/2025-Engineering includes PE costs, CE costs and R/W incidentals. 6/2022 Prior Prog. 6/2023 6/2024 6/2025 6/2026 County: Adair Bridge improvements over Mussel Fork 2.6 miles north of Rte. 129 near Winigan. Project Engineering: 17 40 161 MO 11 involves bridge K0304. Route: Job No.: 2S3256 R/W: 2 Length: 0.07 MPO: N Construction: 0 1,022 0 Fund Cat: Taking Care Of System Fed: 995 State: 247 Local: FFOS: 0 0 0 Sec Cat: Rehab And Reconst Awd Date: 2024 Anticipated Fed Cat: NHPP Future Cost: Payments: 0 TIP#: Let With: 0 Estimate Total: 1,248 Adair Pavement improvements from Rte. 11 to Rte. 24 in Clifton Hill in Randolph County (three 0 County: Engineering: 2 2 296 Route: MO3 disconnected sections). 2S3410 R/W: 0 0 0 Job No.: 52.17 MPO: N Length: Construction: 0 4.032 0 Fund Cat: Taking Care Of System AC-State: 3,467 State: 865 Local FFOS: 0 Low Type Resurfacing Awd Date: 2024 Anticipated Fed Cat: STBG Payments: TIP #: Let With: Future Cost: 0 Estimate Total: Adair Bridge improvements over Chariton River 1 mile east of Rte. 149 near Novinger. Project County: 409 9 380 0 0 Engineering: **MO 6** involves bridge L0534. Route: Job No.: 2P2193 R/W: 2 0 0.17 MPO: N Length: 3,413 0 Construction: Fund Cat: Taking Care Of System State: Local: 0 0 FFOS: 0 Awd Date: 2023 Anticipated Fed Cat: NHPP Sec Cat: Rehab And Reconst Payments: 0 **Future Cost:** TIP#: 0 Estimate Total: 4,213 Let With: Pavement resurfacing from Bus, 63 to 1.6 miles south of Rte. 24 near Moberly in County: Adair 21 0 Engineering: 143 0 0 **US 63** Randolph County (eight disconnected sections). Route: 2P3279 R/W: Job No.: Length: 20.41 MPO: N Construction: 1,880 Fund Cat: Taking Care Of System Fed: 1,618 405 State: Local: FFOS: 0 0 0 0 Sec Cat: **Preventive Maint** Awd Date: Fall 21 Anticipated Fed Cat: **NHPP** Payments: 0 TIP#: Let With: Future Cost: **0** Estimate Total: **2.04**4 Adair Add center turn lane from Rte. 63 west outer road to Rte. 6 north junction in Kirksville County: 139 0 0 0 Engineering: Route: BU 63 and pavement resurfacing on Brewington Avenue from Bus. 63 to Rte. B. \$955,294 2S3369 Governor's Cost Share and \$955,294 Kirksville funds. R/W: Job No.: 1.86 Length: MPO: N Construction: 1,910 AC-State: 1.066 Fund Cat: Flexible & Other State: 28 Local: 955 FFOS: 0 0 1,910 0 Sec Cat: System Expansion Awd Date: Fall 21 Anticipated Fed Cat: STBG 0 Payments: TIP#: Let With: Future Cost: 0 Estimate Total: 2,049

^{*} Contingent upon the execution of the cost participation agreement.

^{*} Subject to the approval of the Transportation Improvement Program by the governing Metropolitan Planning Organization.



P.O. Box 270 Jefferson City, MO 65102

Construction contingency applied to construction cost in the year the project is awarded. Three percent project growth factor compounded annually is applied to right-of-way and construction costs in program years 2, 3, 4, and 5. STATE FISCAL YEAR PROJECT BUDGETING No inflation is applied to the Funding From Other Sources (FFOS) or Payments. 7/2021- 7/2022- 7/2023- 7/2024- 7/2025-Engineering includes PE costs, CE costs and R/W incidentals. 6/2022 6/2023 6/2024 6/2025 6/2026 Prior Prog. County: Audrain Pavement improvements and add rumblestripes from 0.1 mile west of Rte. E near Mexico Engineering: 25 2 5 10 171 MO 22 to Rte. F in Boone County. Route: Job No.: 2P3095 R/W: Length: 17.66 MPO: N Construction: 0 2,673 Fund Cat: Taking Care Of System Fed: 2.288 State: 573 Local: FFOS: 0 A 0 Sec Cat: **Preventive Maint** Awd Date: 2025 Anticipated Fed Cat: STBG Payments: 0 TIP #: Let With: Future Cost: 0 Estimate Total: 2,886 Audrain Add roundabout at Rte. 19 north junction (Basinger Corner) north of Laddonia. County: Engineering: 140 346 0 0 0 Route: **US 54** \$2,346,000 Open Container funds. 2P3156 R/W: 200 Job No.: 1.90 MPO: N Length: Construction: 3,024 0 Fed: **3,213** State: 357 Fund Cat: Safety Local FFOS: 2,346 Sec Cat: Safety Awd Date: Spring 22 Anticipated Fed Cat: 0 Payments: TIP#: Let With: 2P3153 Future Cost: 0 Estimate Total: 3.710 Audrain Pavement resurfacing from Rte. J in Mexico to Rte. 19 south junction near Martinsburg County: 0 233 0 0 Engineering: **US 54** (two disconnected sections). Route: Job No.: 2P3258 R/W: 11.75 MPO: N Length: 2,953 0 Construction: Fund Cat: Taking Care Of System State: Local: 0 0 FFOS: 0 Awd Date: Anticipated Fed Cat: NHPP Sec Cat: Thin Lift Overlay Winter 22 Payments: 0 TIP#: Let With: 2S3336, 2S3265 Future Cost: 0 Estimate Total: 3,192 Bridge painting over West Fork Cuivre River and on Rte. 61 over Norfolk Southern County: Audrain Engineering: 53 0 0 0 **US 54** Railroad and over Bear Creek in Ralls County. Project involves bridges G0870, A1060 Route: 2P3406 R/W: Job No.: and A1061. Length: 0.10 MPO: N Construction: 483 Fund Cat: Taking Care Of System Fed: 428 State: 108 Local: FFOS: 0 0 0 Sec Cat: **Preventive Maint** Awd Date: Spring 22 Anticipated Fed Cat: NHPP Payments: 0 TIP#: Let With: 2P3360, 2P3260, 2S3344 Future Cost: **0** Estimate Total: Audrain Pavement resurfacing from Bus. 54 in Mexico to Rte. 54 at Basinger Corner. County: 135 0 0 0 Engineering: Route: RT J 2S3265 R/W: Job No.: 18.06 MPO: N Length: Construction: 1,821 Fund Cat: Taking Care Of System AC-State: 1.565 State: 391 Local: FFOS: 0 0 0 Sec Cat: Low Type Resurfacing Awd Date: Winter 22 Anticipated Fed Cat: STBG 0 Payments: TIP#: Let With: 2P3258, 2S3336 Future Cost: 0 Estimate Total: 1,962

^{*} Subject to the approval of the Transportation Improvement Program by the governing Metropolitan Planning Organization.



P.O. Box 270 Jefferson City, MO 65102

Construction contingency applied to construction cost in the year the project is awarded. Three percent project growth factor compounded annually is applied to right-of-way and construction costs in program years 2, 3, 4, and 5. STATE FISCAL YEAR PROJECT BUDGETING No inflation is applied to the Funding From Other Sources (FFOS) or Payments. 7/2021- 7/2022-7/2023- 7/2024- 7/2025-Engineering includes PE costs, CE costs and R/W incidentals. 6/2022 6/2025 6/2026 Prior Prog. 6/2023 6/2024 County: Audrain Bridge improvements over Hickory Creek 1.7 miles west of Rte. W near Farber. Project Engineering: 11 40 102 RT K involves bridge X0614. Route: Job No.: 2S3314 R/W: 2 Length: 0.06 MPO: N Construction: 0 733 0 Fund Cat: Taking Care Of System Fed: 711 State: 177 Local: FFOS: 0 0 0 Sec Cat: Rehab And Reconst Awd Date: 2024 Anticipated Fed Cat: NHPP Payments: 0 TIP#: Let With: Future Cost: **0** Estimate Total: Audrain Pavement resurfacing from Rte. J to Rte. B near Rush Hill. County: Engineering: 40 0 0 0 Route: RT KK 2S3336 Job No.: 6.77 MPO: N Length: Construction: 505 0 Fund Cat: Taking Care Of System AC-State: 436 State: 109 Local FFOS: Low Type Resurfacing Awd Date: Winter 22 Anticipated Fed Cat: STBG 0 Payments: TIP #: Let With: 2P3258, 2S3265 Future Cost: 0 Estimate Total: Audrain Pavement improvements from Rte. FF to Rte. D near Mexico. County: 13 1 0 Engineering: RT M Route: Job No.: 2S3418 R/W: 0 0 2.22 MPO: N Length: 0 167 0 Construction: Fund Cat: Taking Care Of System AC-State: State: Local: 0 0 FFOS: 0 2024 Anticipated Fed Cat: **STBG** Sec Cat: Low Type Resurfacing Awd Date: Payments: Future Cost: TIP#: Let With: **0** Estimate Total: Pavement improvements from Rte. Z to 0.1 mile south of Rte. 15 in Mexico. County: **Boone** 2 2 91 Engineering: 0 RT D Route: 2S3415 R/W: Job No.: Length: 16.25 MPO: N Construction: 1,244 AC-State: 1,072 Fund Cat: Taking Care Of System 267 State: Local: FFOS: 0 0 Sec Cat: Low Type Resurfacing Awd Date: 2024 Anticipated Fed Cat: STBG Payments: 0 TIP#: Let With: 0 Estimate Total: 1.339 Future Cost: Boone Pavement improvements from Rte. Z to 1 mile east of Rte. 15 in Mexico. County: 2 74 0 Engineering: Route: RT FF 0 0 2S3417 R/W: Job No.: 13.57 MPO: N Length: Construction: 1,029 Fund Cat: Taking Care Of System AC-State: 886 State: 220 Local: FFOS: 0 0 0 Anticipated Fed Cat: Sec Cat: Low Type Resurfacing Awd Date: 2024 STBG 0 Payments: TIP#: Let With: Future Cost: 0 Estimate Total: 1,106

^{*} Subject to the approval of the Transportation Improvement Program by the governing Metropolitan Planning Organization.

Jefferson City, MO 65102



2022-2026 Highway and Bridge Construction Schedule

P.O. Box 270

Construction contingency applied to construction cost in the year the project is awarded. Three percent project growth factor compounded annually is applied to right-of-way and construction costs in program years 2, 3, 4, and 5. STATE FISCAL YEAR PROJECT BUDGETING No inflation is applied to the Funding From Other Sources (FFOS) or Payments. 7/2021- 7/2022- 7/2023- 7/2024- 7/2025-Engineering includes PE costs, CE costs and R/W incidentals. 6/2022 6/2023 6/2024 6/2025 6/2026 Prior Prog. County: Clark Pavement improvements from 2.5 miles east of Rte. BB to Rte. 61 near Alexandria (two Engineering: 245 0 **US 136** Route: disconnected sections). Job No.: 2P3335 R/W: Length: 19.01 MPO: N Construction: 3,356 0 Fund Cat: Taking Care Of System AC-State: 2,884 State: 721 Local: FFOS: 0 0 0 Sec Cat: Thin Lift Overlay Awd Date: Fall 22 Anticipated Fed Cat: STBG Let With: 2S3338 Payments: 0 TIP#: Future Cost: 0 Estimate Total: 3,605 Clark Roadway improvements from the Iowa State line to east of Rte. 136 near Alexandria. County: Engineering: 142 30 10 318 0 Route: US 61 2P3062 100 0 0 Job No.: 1.65 MPO: N Length: Construction: 0 0 4,758 0 Fund Cat: Flexible & Other Fed: **4,172** State: 1,044 Local FFOS: 0 NHPP Sec Cat: System Expansion Awd Date: 2024 Anticipated Fed Cat: Payments: TIP #: Let With: Future Cost: 0 Estimate Total: 5.358 County: Clark Pavement improvements from the Iowa State line to 0.5 mile north of Rte. B in Lewis 0 15 327 0 Engineering: **US 61** County near LaGrange (nine disconnected sections). Project includes southbound and Route: Job No.: 2P3353 northbound lanes on Rte. 27 from the Iowa State line to the Rte. 61 interchange. R/W: 0 45.14 MPO: N Length: 4,077 0 Construction: Fund Cat: Taking Care Of System Fed: 3.536 State: 883 Local: 0 0 FFOS: 0 Awd Date: 2023 Anticipated Fed Cat: **NHPP** Sec Cat: **Preventive Maint** Payments: Future Cost: TIP#: 0 Estimate Total: 4,423 Let With: Pavement improvements from Iowa State line to Rte. 136 at Kahoka. County: Clark 80 0 Engineering: 4 0 MO 81 Route: 2S3338 R/W: 2 Job No.: 0 Length: 14.59 MPO: N Construction: 1.031 AC-State: Fund Cat: Taking Care Of System 895 222 State: Local: FFOS: 0 0 0 Anticipated Fed Cat: Sec Cat: Low Type Resurfacing Awd Date: Fall 22 STBG Payments: 0 TIP#: Let With: 2P3335 Future Cost: **0** Estimate Total: **1.11**? Knox Payement resurfacing, upgrade pedestrian facilities to comply with the ADA Transition County: 20 366 0 0 0 Engineering: Route: MO 15 Plan and add rumblestripes from Rte. 6 north junction at Edina to Rte. 168 at Shelbyville 2P3103 in Shelby County, \$223,000 Statewide Transportation Alternatives funds. R/W: Job No.: 32.04 Length: Construction: 4.873 Fund Cat: Taking Care Of System Fed: **4.193** State: 1.050 Local: FFOS: 0 0 223 0 Sec Cat: Thin Lift Overlay Awd Date: Fall 21 Anticipated Fed Cat: STBG 0 Payments: TIP #: Let With: 2S3402, 2S3363 Future Cost: 0 Estimate Total: 5,263

^{*} Subject to the approval of the Transportation Improvement Program by the governing Metropolitan Planning Organization.



P.O. Box 270 Jefferson City, MO 65102

Construction contingency applied to construction cost in the year the project is awarded. Three percent project growth factor compounded annually is applied to right-of-way and construction costs in program years 2, 3, 4, and 5. STATE FISCAL YEAR PROJECT BUDGETING No inflation is applied to the Funding From Other Sources (FFOS) or Payments. 7/2021- 7/2022- 7/2023- 7/2024- 7/2025-Engineering includes PE costs, CE costs and R/W incidentals. 6/2022 6/2023 6/2024 6/2025 6/2026 Prior Prog. County: Knox Pavement preservation treatment from Rte. 15 to 0.2 mile west of Rte. 61 in Marion 97 0 Engineering: **MO 6** Route: County near Taylor. Job No.: 2P3277 R/W: Length: 40.94 MPO: N Construction: 1,325 0 0 Fund Cat: Taking Care Of System 284 Fed: 1.138 State: Local: FFOS: A 0 0 0 Sec Cat: **Preventive Maint** Awd Date: Fall 21 Anticipated Fed Cat: NHPP Let With: 2S3332 Payments: 0 TIP#: Future Cost: 0 Estimate Total: 1,427 Knox Upgrade pedestrian facilities to comply with the ADA Transition Plan from Rte. 15 to County: Engineering: 5 0 0 0 Route: RT BB Plevna Place in Plevna. 2S3402 2 Job No.: Length: 0.13 MPO: N Construction: 26 0 0 Fund Cat: Taking Care Of System AC-State: 28 State: Local FFOS: Fall 21 N- Ada Trans Awd Date: Anticipated Fed Cat: STBG Payments: 0 TIP #: Let With: 2P3103, 2S3363 Future Cost: 0 Estimate Total: Knox Upgrade pedestrian facilities to comply with the ADA Transition Plan from west of city County: 33 0 0 24 0 Engineering: RT P limits to Rte. 15 in Edina. Route: Job No.: 2S3363 R/W: 0.79 MPO: N Length: 177 0 0 Construction: Fund Cat: Taking Care Of System AC-State: State: Local: 0 0 FFOS: 0 0 Awd Date: Fall 21 Anticipated Fed Cat: **STBG** Sec Cat: N- Ada Trans Payments: 0 Let With: 2P3103, 2S3402 239 TIP#: **Future Cost: 0** Estimate Total: Bridge improvements over Rte. 61 0.7 mile north of Rte. P at Canton. Project involves County: Lewis Engineering: 17 85 0 0 **MO 16** Route: bridge A3381. 2S3328 R/W: Job No.: 0 Length: 0.09 MPO: N Construction: 626 583 Fund Cat: Taking Care Of System Fed: State: 145 Local: FFOS: 0 0 Sec Cat: Rehab And Reconst Awd Date: 2023 Anticipated Fed Cat: **NHPP** Payments: 0 TIP#: Let With: Future Cost: **0** Estimate Total: Bridge improvements over Rte. 61 0.7 mile south of Rte. 16 at Canton. Project involves County: Lewis 14 72 0 0 Engineering: Route: RT P bridge A3382. 0 2S3327 R/W: 0 Job No.: 0.08 MPO: N Length: Construction: 476 Fund Cat: Taking Care Of System Fed: 450 State: 112 Local: FFOS: 0 0 0 Sec Cat: Rehab And Reconst Awd Date: 2023 Anticipated Fed Cat: NHPP 0 Payments: TIP #: Let With: Future Cost: 0 Estimate Total:

^{*} Subject to the approval of the Transportation Improvement Program by the governing Metropolitan Planning Organization.





P.O. Box 270 Jefferson City, MO 65102

Construction contingency applied to construction cost in the year the project is awarded. Three percent project growth factor compounded annually is applied to right-of-way and construction costs in program years 2, 3, 4, and 5. STATE FISCAL YEAR PROJECT BUDGETING No inflation is applied to the Funding From Other Sources (FFOS) or Payments. 7/2021- 7/2022- 7/2023- 7/2024- 7/2025-Engineering includes PE costs, CE costs and R/W incidentals. 6/2022 6/2023 6/2024 6/2025 6/2026 Prior Prog. County: Lincoln Pavement improvements from beginning of state maintenance to Rte. 47 near Troy. 24 Engineering: MO 147 Route: Job No.: 2S3375 R/W: Length: 2.33 MPO: N Construction: 163 0 Fund Cat: Taking Care Of System 188 Fed: State: Local: FFOS: 0 0 0 Sec Cat: Low Type Resurfacing Awd Date: Fall 22 Anticipated Fed Cat: State Payments: 0 TIP#: Let With: 0 Estimate Total: Future Cost: Lincoln Interchange improvements at Rte. 61 in Troy. Project involves bridge A2604. County: Engineering: 422 215 500 1.072 0 MO 47 Route: 2P3043 1,985 0 0 Job No.: 0.52 MPO: N Length: Construction: 13,014 0 Fund Cat: Flexible & Other AC-State: 13,429 State: 3,357 Local FFOS: System Expansion Awd Date: 2024 Anticipated Fed Cat: STBG 0 Payments: TIP #: Future Cost: 0 Estimate Total: 17.208 County: Lincoln Pavement improvements from Rte. A in Hawk Point to 0.2 mile north of 1-70 in 99 0 20 0 Engineering: MO 47 Route: Warrenton. Job No.: 2P3304 R/W: 0 10.52 MPO: N Length: 1,415 0 Construction: Fund Cat: Taking Care Of System AC-State: 1.227 State: Local: 0 0 FFOS: 0 Fall 22 Anticipated Fed Cat: **STBG** Sec Cat: Low Type Resurfacing Awd Date: Payments: 0 Estimate Total: 1,537 TIP#: Let With: Future Cost: Pavement improvements from Rte. 79 to 0.7 mile east of Rte. 61 near Troy. County: Lincoln 2 Engineering: 184 0 0 MO 47 Route: 2P3393 R/W: Job No.: 0 12.75 MPO: N Length: Construction: 2,311 AC-State: 1,998 Fund Cat: Taking Care Of System 499 State: Local: FFOS: 0 0 0 Sec Cat: Thin Lift Overlay Awd Date: Fall 22 Anticipated Fed Cat: STBG Payments: 0 TIP#: Let With: Future Cost: **0** Estimate Total: **2.49**° Lincoln Pavement resurfacing on northbound lanes from Rte, V to 0.4 mile south of Rte, UU in County: 40 527 0 0 0 Engineering: Route: US 61 Pike County near Bowling Green. 2P3259 R/W: Job No.: MPO: N 25.71 Length: Construction: 7,347 Fund Cat: Taking Care Of System Fed: **6.299** State: 1.575 Local: FFOS: 0 0 0 Anticipated Fed Cat: Sec Cat: Thin Lift Overlay Awd Date: Winter 22 NHPP 0 Payments: TIP #: Let With: 2P3241 Future Cost: 0 Estimate Total: 7.914

^{*} Subject to the approval of the Transportation Improvement Program by the governing Metropolitan Planning Organization.



P.O. Box 270 Jefferson City, MO 65102

Construction contingency applied to construction cost in the year the project is awarded. Three percent project growth factor compounded annually is applied to right-of-way and construction costs in program years 2, 3, 4, and 5. STATE FISCAL YEAR PROJECT BUDGETING No inflation is applied to the Funding From Other Sources (FFOS) or Payments. 7/2021- 7/2022- 7/2023- 7/2024- 7/2025-Engineering includes PE costs, CE costs and R/W incidentals. 6/2022 6/2023 6/2024 6/2025 6/2026 Prior Prog. County: Lincoln Pavement resurfacing from Rte. N to 0.7 mile south of Rte. C near Old Monroe. 15 44 0 Engineering: MO 79 Route: Job No.: 2P3241 R/W: Length: 3.81 MPO: N Construction: 587 0 0 Fund Cat: Taking Care Of System 505 AC-State: State: **126** Local: FFOS: A 0 0 0 Sec Cat: Thin Lift Overlay Awd Date: Winter 22 Anticipated Fed Cat: STBG Let With: 2P3259 Payments: 0 TIP#: **0** Estimate Total: Future Cost: Lincoln Pavement resurfacing from Rte. DD to I-70 near Pendleton in Warren County. Project County: Engineering: 67 0 0 0 Route: RT A involves bridge R0069. 2S3239 R/W: Job No.: 13.03 MPO: N Length: 887 Construction: 0 0 Fund Cat: Taking Care Of System AC-State: 764 State: 190 Local FFOS: Fall 21 Low Type Resurfacing Awd Date: Anticipated Fed Cat: STBG 0 Payments: TIP #: Let With: 2S3240, 2S3208, 2S3441 Future Cost: 0 Estimate Total: Lincoln Pavement improvements from Rte. UU in Silex to Rte. 61. County: 1 16 0 Engineering: RT E Route: Job No.: 2S3407 R/W: 0 0 5.25 MPO: N Length: 221 0 0 Construction: Fund Cat: Taking Care Of System AC-State: State: Local: 0 0 FFOS: 0 Awd Date: 2024 Anticipated Fed Cat: **STBG** Sec Cat: **Preventive Maint** Payments: 0 TIP#: Let With: Future Cost: **0** Estimate Total: Pavement improvements from Rte. W to Rte. 79 near Elsberry. County: Lincoln 42 0 Engineering: 0 RT JJ Route: 2S3387 R/W: Job No.: 0 Length: 8.04 MPO: N Construction: 557 AC-State: Fund Cat: Taking Care Of System 481 State: 119 Local: FFOS: 0 0 Anticipated Fed Cat: Sec Cat: Low Type Resurfacing Awd Date: Fall 22 STBG Payments: 0 TIP#: Let With: Future Cost: **0** Estimate Total: Lincoln Pavement resurfacing from Rte. 47 to Rte. J south junction near Troy. County: 44 0 0 0 Engineering: Route: RT U 0 2S3240 R/W: Job No.: 8.89 MPO: N Length: Construction: 615 Fund Cat: Taking Care Of System AC-State: 528 State: 131 Local: FFOS: 0 0 0 0 Sec Cat: Low Type Resurfacing Awd Date: Fall 21 Anticipated Fed Cat: STBG 0 Payments: TIP#: Let With: 2S3239, 2S3208, 2S3441 Future Cost: 0 Estimate Total:

^{*} Subject to the approval of the Transportation Improvement Program by the governing Metropolitan Planning Organization.





P.O. Box 270 Jefferson City, MO 65102

Construction contingency applied to construction cost in the year the project is awarded. Three percent project growth factor compounded annually is applied to right-of-way and construction costs in program years 2, 3, 4, and 5. STATE FISCAL YEAR PROJECT BUDGETING No inflation is applied to the Funding From Other Sources (FFOS) or Payments. 7/2021- 7/2022- 7/2023- 7/2024- 7/2025-Engineering includes PE costs, CE costs and R/W incidentals. 6/2022 6/2023 6/2024 6/2025 6/2026 Prior Prog. County: Lincoln Pavement improvements from Rte. KK to Rte. 47 near Troy. 27 Engineering: RT W Route: Job No.: 283377 R/W: Length: 4.02 MPO: N Construction: 363 0 Fund Cat: Taking Care Of System AC-State: 312 State: 79 Local: FFOS: 0 0 0 Sec Cat: **Preventive Maint** Awd Date: Fall 22 Anticipated Fed Cat: STBG Payments: 0 TIP#: Let With: Future Cost: **0** Estimate Total: Lincoln Payment to Lincoln County to construct new two-lane roadway from Old Moscow Mills County: Engineering: 14 0 0 0 Rd. to Rte. C at Moscow Mills. \$2.035,240 Cost Share funds. Route: West Outer Road 61 2S3368 R/W: Job No.: 1.50 MPO: N Length: Construction: 2,035 0 Fund Cat: Flexible & Other Fed: State: 2,049 Local FFOS: 2,035 System Expansion Awd Date: Anticipated Fed Cat: 0 Payments: TIP #: Let With: Future Cost: 0 Estimate Total: 2.050 Macon Pavement improvements from Rte. 149 to Rte. 6 in Lewis County at Ewing (two County: 0 6 279 0 Engineering: MO 156 Route: disconnected sections). Job No.: 2S3266 R/W: 2 0 106.10 MPO: N Length: 3,730 0 Construction: Fund Cat: Taking Care Of System AC-State: 3.214 State: Local: 0 0 FFOS: 0 Fall 22 Anticipated Fed Cat: **STBG** Sec Cat: Low Type Resurfacing Awd Date: Payments: 0 TIP#: Future Cost: 0 Estimate Total: 4,019 Let With: Pavement improvements on southbound and northbound lanes from 0.6 mile south of Rte. County: Macon 2 Engineering: 40 573 0 **US 63** YY to 1.8 miles north of Rte. 24 in Randolph County near Moberly (five disconnected Route: 2P3245 R/W: Job No.: sections). 0 Length: 18.88 MPO: N Construction: 7,315 Fund Cat: Taking Care Of System Fed: **6,344** State: 1,586 Local: FFOS: 0 0 Sec Cat: Thin Lift Overlay Awd Date: 2024 Anticipated Fed Cat: **NHPP** Payments: 0 TIP#: Let With: Future Cost: **0** Estimate Total: **7.936** Macon Pavement improvements from Rte. 36 to Rte. JJ in Huntsville in Randolph County. County: 2 2 177 0 Engineering: Route: RT C 2S3414 R/W: 0 0 Job No.: 24.11 MPO: N Length: Construction: 2,505 Fund Cat: Taking Care Of System AC-State: **2.150** State: 536 Local: FFOS: 0 0 0 Sec Cat: Low Type Resurfacing Awd Date: 2024 Anticipated Fed Cat: STBG 0 Payments: TIP #: Let With: Future Cost: 0 Estimate Total: 2,686

 $^{{\}bf *Subject\ to\ the\ approval\ of\ the\ Transportation\ Improvement\ Program\ by\ the\ governing\ Metropolitan\ Planning\ Organization.}$





P.O. Box 270 Jefferson City, MO 65102

Construction contingency applied to construction cost in the year the project is awarded. Three percent project growth factor compounded annually is applied to right-of-way and construction costs in program years 2, 3, 4, and 5. STATE FISCAL YEAR PROJECT BUDGETING No inflation is applied to the Funding From Other Sources (FFOS) or Payments. 7/2021- 7/2022-7/2023- 7/2024- 7/2025-Engineering includes PE costs, CE costs and R/W incidentals. 6/2022 6/2025 6/2026 Prior Prog. 6/2023 6/2024 County: Macon Bridge improvements over Mussel Fork 0.8 mile east of Rte. 129 near New Boston. Project Engineering: 26 10 127 100 RT J involves bridge N0251. Route: Job No.: 2S2160 R/W: 2 Length: 0.07 MPO: N Construction: 0 933 0 Fund Cat: Taking Care Of System Fed: 938 State: 234 Local: FFOS: 0 0 0 **NHPP** Sec Cat: Rehab And Reconst Awd Date: 2024 Anticipated Fed Cat: 0 Estimate Total: 1,198 Payments: 0 TIP#: Let With: Future Cost: Macon Pavement resurfacing from Rte. 63 to Rte. V near Macon. County: Engineering: 42 0 0 0 Route: RT PP 2S3340 R/W: Job No.: 7.70 MPO: N Length: Construction: 567 0 0 Fund Cat: Taking Care Of System AC-State: 487 State: 122 Local FFOS: Low Type Resurfacing Awd Date: Winter 22 Anticipated Fed Cat: STBG 0 Payments: TIP #: Let With: 2S3341 Future Cost: 0 Estimate Total: Marion Payment to IDOT for deck sealing on Quincy Bayview bridge. Cost represents Missouri's County: 0 0 0 Engineering: **US 24** Route: share. Project involves bridge A4274. Job No.: 2P3162 R/W: 0.00 MPO: N Length: 30 0 0 Construction: Fund Cat: Taking Care Of System State: Local: 0 0 0 FFOS: Awd Date: Anticipated Fed Cat: NHPP Sec Cat: **Preventive Maint** N/A Payments: 0 TIP#: **Future Cost:** Let With: **0** Estimate Total: Payement resurfacing from 0.9 mile east of Rte. 61 to Mississippi River at West Quincy County: Marion 29 0 Engineering: 59 0 0 **US 24** Route: (two disconnected sections). 2P3281 R/W: Job No.: Length: 4.16 MPO: N Construction: 525 Fund Cat: Taking Care Of System Fed: 467 State: 117 Local: FFOS: 0 0 0 Sec Cat: **Preventive Maint** Awd Date: Fall 21 Anticipated Fed Cat: **NHPP** Payments: 0 TIP#: Let With: Future Cost: **0** Estimate Total: Marion Payment to IDOT for cable inspection on the Quincy Bayview bridge over the Mississippi County: 0 0 0 Engineering: Route: **US 24** River. Project involves bridge A4274. 0 2P3284 R/W: 0 Job No.: 0.46 MPO: N Length: Construction: 750 Fund Cat: Taking Care Of System Fed: 600 State: 150 Local: FFOS: 0 0 0 Sec Cat: Preventive Maint Awd Date: Anticipated Fed Cat: NHPP 0 Payments: TIP #: Let With: Future Cost: 0 Estimate Total:

^{*} Subject to the approval of the Transportation Improvement Program by the governing Metropolitan Planning Organization.



P.O. Box 270 Jefferson City, MO 65102

Dollars in Thousands

STATE FISCAL YEAR PROJECT BUDGETING

Construction contingency applied to construction cost in the year the project is awarded.

Three percent project growth factor compounded annually is applied to right-of-way and construction costs in program years 2, 3, 4, and 5.

No inflation is applied to the Funding From Other Sources (FFOS) or Payments.

7/2021- 7/2022- 7/2023- 7/2024- 7/2025-Engineering includes PE costs, CE costs and R/W incidentals. 6/2022 6/2023 6/2024 6/2025 6/2026 Prior Prog. County: Marion Payment to IDOT for bridge rehabilitation on the Quincy Memorial Bridge over the 0 Engineering: **US 24** Mississippi River. Project involves bridge L0099. Route: Job No.: 2P3285 R/W: Length: 0.43 MPO: N Construction: 6,000 0 Fund Cat: Taking Care Of System Fed: 4.801 State: 1.200 Local: FFOS: 0 0 0 Sec Cat: **Preventive Maint** Awd Date: N/A Anticipated Fed Cat: NHPP Payments: 0 TIP#: Let With: Future Cost: 0 Estimate Total: 6.004 Marion Payment to IDOT for deck sealing on the Quincy Bayview bridge over the Mississippi County: Engineering: 0 0 1 Route: **US 24** River. Project involves bridge A4274. 2P3365 Job No.: 0.46 MPO: N Length: Construction: 0 30 Fund Cat: Taking Care Of System Fed: 25 State: Local FFOS: Preventive Maint Awd Date: N/A Anticipated Fed Cat: NHPP 0 Payments: TIP #: Let With: Future Cost: 0 Estimate Total: County: Marion Pavement improvements on eastbound lanes from 0.9 mile east of Rte. H to 1.8 miles east 130 0 12 0 Engineering: **US 36** of Rte. 24 east junction and on westbound lanes from 0.7 mile west of Rte. 61 to 0.5 miles Route: Job No.: 2P3354 west of Rte. Z near Monroe City. R/W: 0 2.74 MPO: N Length: 1,656 0 Construction: Fund Cat: Taking Care Of System State: Local: 0 FFOS: 0 0 Awd Date: 2023 Anticipated Fed Cat: NHPP Sec Cat: **Preventive Maint** Payments: 0 Future Cost: TIP#: Let With: 0 Estimate Total: 1,802 Seal pier caps and joint repair on Mark Twain Memorial Bridge over Mississippi River at County: Marion 2 Engineering: 12 0 0 IS 72 Hannibal. \$70,000 IDOT funds. Project involves bridge A5054. Route: 213366 R/W: Job No.: 0 Length: 0.39 MPO: N Construction: 144 Fund Cat: Taking Care Of System Fed: 87 State: Local: FFOS: 0 70 0 0 Sec Cat: **Preventive Maint** Awd Date: 2023 Anticipated Fed Cat: **NHPP** Payments: 0 TIP#: Let With: Future Cost: **0** Estimate Total: Marion Bridge washing on Mark Twain Memorial Bridge over Mississippi River at Hannibal. County: 0 1 5 Engineering: Route: IS 72 \$24,000 IDOT funds. Project involves bridge A5054. 0 213367 R/W: 0 0 Job No.: 0.39 MPO: N Length: Construction: 52 Fund Cat: Taking Care Of System Fed: 34 State: 24 Local: FFOS: 0 0 24 Anticipated Fed Cat: Sec Cat: Preventive Maint Awd Date: 2025 NHPP 0 Payments: TIP #: Let With: Future Cost: 0 Estimate Total:

^{*} Subject to the approval of the Transportation Improvement Program by the governing Metropolitan Planning Organization.

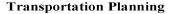




P.O. Box 270 Jefferson City, MO 65102

Construction contingency applied to construction cost in the year the project is awarded. Three percent project growth factor compounded annually is applied to right-of-way and construction costs in program years 2, 3, 4, and 5. STATE FISCAL YEAR PROJECT BUDGETING No inflation is applied to the Funding From Other Sources (FFOS) or Payments. 7/2021- 7/2022- 7/2023- 7/2024- 7/2025-Engineering includes PE costs, CE costs and R/W incidentals. 6/2022 6/2024 6/2025 6/2026 **Prior Prog** 6/2023 County: Marion Bridge replacement over Lyon Street, Warren Barrett Drive, Burlington Northern Santa Engineering: 760 60 347 0 MO 79 Fe Railroad and Bear Creek 0.4 mile north of Rte. T in Hannibal. Project involves bridge Route: Job No.: 2P3357 A1044. R/W: 80 Length: 0.29 MPO: N Construction: 5,067 0 Fund Cat: Statewide Interstate And Major Bridge State: 1.110 Local: Fed: **4.444** FFOS: A 0 0 0 Sec Cat: Rehab And Reconst Awd Date: Fall 22 Anticipated Fed Cat: NHPP Payments: 0 TIP #: Let With: 0 Estimate Total: 6.314 Future Cost: Marion Pavement improvements from 0.3 mile south of I-72 interchange to 0.5 mile north of Rte. County: Engineering: 2 2 25 0 Route: MO 79 T in Hannibal. 2P3412 0 0 Job No.: 0.94 MPO: N Length: 332 Construction: 0 0 Fund Cat: Taking Care Of System AC-State: 290 State: 71 Local FFOS: Preventive Maint Awd Date: 2024 Anticipated Fed Cat: STBG 0 Payments: TIP #: Let With: Future Cost: 0 Estimate Total: Marion Bridge painting over South Fabius River and on Rte. H over Salt River in Ralls County County: 27 0 0 65 0 Engineering: RT A and on Rte. 24 over Middle Fork Salt River in Monroe County, Project involves bridges Route: Job No.: 2S3344 X0345, A3513, R0434 and A1694. R/W: 0.35 MPO: N Length: 613 0 0 Construction: Fund Cat: Taking Care Of System State: 136 Local: 0 0 0 FFOS: 0 Anticipated Fed Cat: NHPP Sec Cat: **Preventive Maint** Awd Date: Spring 22 Payments: 0 Let With: 2P3360, 2P3406, 2P3260 TIP#: Future Cost: **0** Estimate Total: Pavement resurfacing from Rte. 24 to Rte. 61 in Hannibal and 0.4 mile east of Rte. 24 on County: Marion 92 0 Engineering: 0 0 RT MM Route: outer road. 2S3296 R/W: Job No.: Length: 7.03 MPO: N Construction: 1.087 AC-State: Fund Cat: Taking Care Of System 944 235 State: Local: FFOS: 0 0 0 Anticipated Fed Cat: Sec Cat: Low Type Resurfacing Awd Date: Fall 21 STBG Payments: 0 TIP#: Let With: Future Cost: 0 Estimate Total: 1.184 Marion Pavement preservation treatment from Rte. 6 to Rte. 61 in Lewis County near Maywood. County: 12 0 0 0 Engineering: Route: RT V 0 2S3332 R/W: Job No.: 6.20 MPO: N Length: Construction: 142 Fund Cat: Taking Care Of System AC-State: 124 State: 30 Local: FFOS: 0 0 0 0 Sec Cat: Preventive Maint Awd Date: Fall 21 Anticipated Fed Cat: STBG 0 Payments: TIP #: Let With: 2P3277 Future Cost: 0 Estimate Total:

^{*} Subject to the approval of the Transportation Improvement Program by the governing Metropolitan Planning Organization.





P.O. Box 270 Jefferson City, MO 65102

Construction contingency applied to construction cost in the year the project is awarded. Three percent project growth factor compounded annually is applied to right-of-way and construction costs in program years 2, 3, 4, and 5. STATE FISCAL YEAR PROJECT BUDGETING No inflation is applied to the Funding From Other Sources (FFOS) or Payments. 7/2021- 7/2022- 7/2023- 7/2024- 7/2025-Engineering includes PE costs, CE costs and R/W incidentals. 6/2022 6/2023 6/2024 6/2025 6/2026 Prior Prog. County: Monroe Bridge deck sealing over South Fork Salt River 0.6 mile south of Rte. U near Florida. 20 45 0 Engineering: MO 107 Project involves bridge A3799. Route: Job No.: 2S3373 R/W: Length: 0.32 MPO: N Construction: 217 0 0 Fund Cat: Taking Care Of System Fed: 210 State: 52 Local: FFOS: A 0 0 0 Sec Cat: **Preventive Maint** Awd Date: Winter 22 Anticipated Fed Cat: NHPP Let With: 2S3374 Payments: 0 TIP#: **0** Estimate Total: Future Cost: Monroe Bridge deck sealing over North Fork Salt River 0.5 mile north of Rte. U near Florida. County: Engineering: 20 49 0 0 0 Route: MO 107 Project involves bridge A3798. 2S3374 R/W: 0 Job No.: Length: 0.38 MPO: N Construction: 272 0 0 Fund Cat: Taking Care Of System Fed: **257** State: Local FFOS: Anticipated Fed Cat: Preventive Maint Awd Date: Winter 22 NHPP Payments: TIP #: Let With: 2S3373 Future Cost: 0 Estimate Total: Monroe Bridge improvements over Bee Creek 2.9 miles west of Rte. 15 near Paris. Project involves County: 128 16 50 0 Engineering: RT AA Route: bridge P0826. Job No.: 2S3317 R/W: 2 0 0 0.07 MPO: N Length: 894 0 0 Construction: Fund Cat: Taking Care Of System AC-State: State: Local: 0 0 FFOS: 0 Awd Date: 2024 Anticipated Fed Cat: STBG Sec Cat: Rehab And Reconst Payments: 0 Future Cost: TIP#: 0 Estimate Total: 1,095 Let With: Bridge improvements over South Fork Salt River 0.9 mile west of Rte. E near Santa Fe. County: Monroe 60 0 Engineering: 70 0 RT D Project involves bridge R0494. Route: 2S3244 R/W: Job No.: 0 Length: 0.09 MPO: N Construction: 793 Fund Cat: Taking Care Of System Fed: 738 State: 185 Local: FFOS: 0 0 Sec Cat: Rehab And Reconst Awd Date: 2023 Anticipated Fed Cat: **NHPP** Payments: 0 TIP#: Let With: 2S3257, 3S2164 Future Cost: **0** Estimate Total: Monroe Bridge improvements over Middle Fork Salt River 0.5 mile east of Rte. OO near Duncans County: 15 78 0 0 Engineering: Route: RT J Bridge. Project involves bridge X0624. 0 2S3257 R/W: 0 Job No.: 0.07 MPO: N Length: Construction: 571 Fund Cat: Taking Care Of System Fed: 531 State: 133 Local: FFOS: 0 0 0 Sec Cat: Rehab And Reconst Awd Date: 2023 Anticipated Fed Cat: NHPP 0 Payments: TIP #: Let With: 3S2164, 2S3244 Future Cost: 0 Estimate Total:

^{*} Subject to the approval of the Transportation Improvement Program by the governing Metropolitan Planning Organization.



P.O. Box 270 Jefferson City, MO 65102

Construction contingency applied to construction cost in the year the project is awarded. Three percent project growth factor compounded annually is applied to right-of-way and construction costs in program years 2, 3, 4, and 5. STATE FISCAL YEAR PROJECT BUDGETING No inflation is applied to the Funding From Other Sources (FFOS) or Payments. 7/2021- 7/2022- 7/2023- 7/2024- 7/2025-Engineering includes PE costs, CE costs and R/W incidentals. 6/2022 **Prior Prog** 6/2023 6/2024 6/2025 6/2026 County: Monroe Bridge improvements over Milligan Creek 0.9 mile west of Rte. Y near Middle Grove. 22 27 100 0 Engineering: RT M Project involves bridge T0382. Route: Job No.: 283147 R/W: 2 0 Length: 0.06 MPO: N Construction: 745 0 Fund Cat: Taking Care Of System Fed: 700 State: 174 Local: FFOS: 0 0 0 Sec Cat: Rehab And Reconst Awd Date: 2023 Anticipated Fed Cat: NHPP Payments: 0 TIP#: Let With: Future Cost: 0 Estimate Total: Monroe Bridge improvements over Brush Creek 1.9 miles north of Rte. D near Strother. Project County: Engineering: 16 7 54 0 0 Route: RT Z involves bridge R0056. 3S2164 R/W: 0 0 Job No.: 0.02 MPO: N Length: Construction: 438 Fund Cat: Taking Care Of System 399 State: 100 Fed: Local FFOS: 0 Rehab And Reconst Awd Date: 2023 Anticipated Fed Cat: NHPP 0 Payments: TIP#: Let With: 2S3257, 2S3244 Future Cost: 0 Estimate Total: Montgomery Upgrade pedestrian facilities to comply with the ADA Transition Plan in Montgomery County: 0 125 42 0 Engineering: MO 161 City and in Middletown and Rte, CC and Rte, ZZ in Wellsville, \$220,000 Statewide Route: Job No.: 2S3356 Transportation Alternatives funds. R/W: 10 0 0.53 MPO: N Length: 399 Construction: Fund Cat: Taking Care Of System 115 State: Local: 0 0 FFOS: 220 0 Awd Date: 2023 Anticipated Fed Cat: **STBG** Sec Cat: N- Ada Trans Payments: 0 Future Cost: 580 TIP#: Let With: **0** Estimate Total: Interchange improvements over 1-70 near New Florence. Project involves bridge A0986. County: Montgomery 799 Engineering: 208 630 0 0 MO 19 \$807,000 Open Container and \$443,195 private developer funds. Route: 2P3090 R/W: Job No.: 910 Length: 0.50 MPO: N Construction: 9.816 Fund Cat: Taking Care Of System Fed: **9,251** State: 1,870 Local: FFOS: 1,250 0 0 Anticipated Fed Cat: Sec Cat: Rehab And Reconst Awd Date: Summer 22 **NHPP** Payments: 0 TIP#: Let With: Future Cost: 0 Estimate Total: 12.363 Montgomery Payback for MTFC loan to add eastbound and westbound climbing lanes, replace County: 0 0 0 Engineering: Route: IS 70 westbound bridge over Loutre River Overflow from 1.1 miles east of Rte. N to 0.3 mile 2I3226Z west of Rte. 161 near Mineola. Total cost of \$3,878,000 with payments from 2024 to 2030. R/W: Job No.: 4.10 MPO: N Length: Construction: Fund Cat: Taking Care Of System AC-State: 1.497 State: 165 Local: FFOS: 0 0 0 Sec Cat: Rehab And Reconst Awd Date: N/A Anticipated Fed Cat: NHFP 0 554 554 554 Payments: TIP #: Let With: Future Cost: **2,001 - 5,000** Estimate Total: **1,662**

^{*} Subject to the approval of the Transportation Improvement Program by the governing Metropolitan Planning Organization.





P.O. Box 270 Jefferson City, MO 65102

Construction contingency applied to construction cost in the year the project is awarded. Three percent project growth factor compounded annually is applied to right-of-way and construction costs in program years 2, 3, 4, and 5. STATE FISCAL YEAR PROJECT BUDGETING No inflation is applied to the Funding From Other Sources (FFOS) or Payments. 7/2021- 7/2022-7/2023- 7/2024- 7/2025-Engineering includes PE costs, CE costs and R/W incidentals. 6/2022 6/2023 6/2025 6/2026 Prior Prog. 6/2024 County: Montgomery Pavement improvements from 1.4 miles east of Rte. F to the St. Charles County line near Engineering: 22 2 10 933 IS 70 Route: Job No.: 213309 R/W: Length: 21.59 MPO: N Construction: 0 13,860 0 Fund Cat: Taking Care Of System Fed: 13.324 State: 1.481 Local: FFOS: 0 0 0 Sec Cat: **Preventive Maint** Awd Date: 2024 Anticipated Fed Cat: NHPP Payments: O TIP#: Let With: Future Cost: 0 Estimate Total: 14.82 Montgomery Pavement resurfacing from the Callaway County line to 2 miles east of Rte. F near High County: Engineering: 10 558 0 0 0 Route: IS 70 213310 R/W: 0 Job No.: 17.01 MPO: N Length: Construction: 7,406 0 Fund Cat: Taking Care Of System Fed: **7,167** State: 797 Local FFOS: Preventive Maint Awd Date: Winter 22 Anticipated Fed Cat: NHPP 0 Payments: TIP #: Let With: Future Cost: 0 Estimate Total: 7.974 County: Montgomery Job Order Contracting for guard cable repair on I-70 in Montgomery and Warren 128 0 1 0 Engineering: IS 70 Counties, Rte. 61 in Lincoln County, Rte. T in Ralls County and Rte. 36 in Macon County, Route: Job No.: 213371 R/W: 0 83.23 MPO: N Length: 1,854 0 Construction: Fund Cat: Taking Care Of System AC-State: 1.587 State: Local: 0 FFOS: 0 0 Awd Date: 2023 Anticipated Fed Cat: STBG Sec Cat: **Routine Maintenance** Payments: 0 TIP#: Let With: Future Cost: 0 Estimate Total: 1,983 Job Order Contracting for pavement repair from the Callaway County line to the St. County: Montgomery Engineering: 1 38 0 0 IS 70 Route: **Charles County line.** 213372 R/W: Job No.: 0 77.17 MPO: N Length: Construction: 515 AC-State: Fund Cat: Taking Care Of System 498 State: 56 Local: FFOS: 0 0 0 0 Sec Cat: **Preventive Maint** Awd Date: 2023 Anticipated Fed Cat: **NHPP** Payments: 0 TIP#: Let With: Future Cost: **0** Estimate Total: Montgomery Pavement resurfacing from Rte. Y in Jonesburg to 0.15 mile west of West Warrenton County: 36 0 0 0 Engineering: Route: OR 70 Boulevard. 0 2S3441 R/W: Job No.: 15.03 MPO: N Length: Construction: 506 Fund Cat: Taking Care Of System Fed: State: **542** Local: FFOS: 0 0 0 0 Anticipated Fed Cat: Sec Cat: Low Type Resurfacing Awd Date: Fall 21 0 Payments: TIP#: Let With: 2S3239, 2S3240, 2S3208 Future Cost: 0 Estimate Total:

^{*} Subject to the approval of the Transportation Improvement Program by the governing Metropolitan Planning Organization.





P.O. Box 270 Jefferson City, MO 65102

Construction contingency applied to construction cost in the year the project is awarded. Three percent project growth factor compounded annually is applied to right-of-way and construction costs in program years 2, 3, 4, and 5. STATE FISCAL YEAR PROJECT BUDGETING No inflation is applied to the Funding From Other Sources (FFOS) or Payments. 7/2021- 7/2022-7/2023- 7/2024- 7/2025-Engineering includes PE costs, CE costs and R/W incidentals. 6/2022 6/2023 Prior Prog. 6/2024 6/2025 6/2026 County: Montgomery Pavement improvements from I-70 to Rte. UU in Silex. 2 2 193 Engineering: RT E Route: Job No.: 2S3408 R/W: Length: 35.40 MPO: N Construction: 0 2,667 0 Fund Cat: Taking Care Of System AC-State: 2.292 State: **572** Local: FFOS: 0 A 0 Sec Cat: Low Type Resurfacing Awd Date: 2024 Anticipated Fed Cat: STBG Payments: 0 TIP#: Let With: Future Cost: 0 Estimate Total: 2,864 Montgomery Bridge improvements over I-70 in Jonesburg. Project involves bridge A0866. County: Engineering: 2 300 50 205 Route: RT E 2S3439 0 0 0 Job No.: 0.03 MPO: N Length: Construction: 0 2,463 Fund Cat: Taking Care Of System Fed: **2,416** State: 604 Local FFOS: 0 Rehab And Reconst Awd Date: 2025 Anticipated Fed Cat: NHPP 0 Payments: TIP #: Let With: Future Cost: 0 Estimate Total: 3.020 Montgomery Bridge improvements over I-70 in High Hill. Project involves bridge A0865. County: 300 205 2 50 Engineering: RT F Route: Job No.: 2S3440 R/W: 0 0.04 MPO: N Length: 0 2,463 Construction: Fund Cat: Taking Care Of System State: Local: 0 0 FFOS: 0 Awd Date: 2025 Anticipated Fed Cat: NHPP Sec Cat: Rehab And Reconst Payments: 0 TIP#: Future Cost: 0 Estimate Total: 3,020 Let With: Pavement improvements from Rte. 19 to Rte. E in Jonesburg. County: Montgomery Engineering: 31 0 0 RT Y Route: 2S3392 R/W: Job No.: 0 14.93 MPO: N Length: Construction: 424 AC-State: Fund Cat: Taking Care Of System 364 State: 92 Local: FFOS: 0 0 Anticipated Fed Cat: Sec Cat: **Preventive Maint** Awd Date: Fall 22 STBG Payments: 0 TIP#: Let With: Future Cost: **0** Estimate Total: Montgomery Bridge improvements over Little Loutre Creek 0.5 mile south of Rte. RA near Wellsville. County: 17 35 95 0 Engineering: Route: RT ZZ Project involves bridge R0638. 0 2S3195 R/W: 2 0 Job No.: 0.06 MPO: N Length: Construction: 700 Fund Cat: Taking Care Of System AC-State: 680 State: 169 Local: FFOS: 0 0 0 Anticipated Fed Cat: Sec Cat: Rehab And Reconst Awd Date: 2024 STBG 0 Payments: TIP #: Let With: Future Cost: 0 Estimate Total:

^{*} Subject to the approval of the Transportation Improvement Program by the governing Metropolitan Planning Organization.





Fund Cat: Taking Care Of System

Sec Cat: N- Ada Trans

Pike

0.04

Pike

US 61

2P3243

Fund Cat: Taking Care Of System

Thin Lift Overlay

11.98

US 54

2P3260

Fund Cat: Taking Care Of System

Preventive Maint

TIP#:

County:

Job No.: Length:

Sec Cat:

TIP#:

County:

Job No.:

Length:

Sec Cat:

TIP #:

Route:

Route:

Awd Date:

Awd Date:

Awd Date:

Let With: 2P3360, 2P3406, 2S3344

Let With: 2P3346, 2P3211

MPO: N

MPO: N

Let With: 2P3278

2022-2026 Highway and Bridge Construction Schedule

P.O. Box 270 Jefferson City, MO 65102

0

0

0

0

0

0

0

0

236

3.392

472

0

22

235

40

0

0

0

0

0

0

0

0

0

0

Dollars in Thousands

Three percent project growth factor compounded annually is applied to right-of-way and construction costs in program years 2, 3, 4, and 5. STATE FISCAL YEAR PROJECT BUDGETING No inflation is applied to the Funding From Other Sources (FFOS) or Payments. 7/2021- 7/2022- 7/2023- 7/2024- 7/2025-Engineering includes PE costs, CE costs and R/W incidentals. 6/2022 6/2023 Prior Prog. 6/2024 6/2025 6/2026 County: Pike Pavement improvements from Bus. 61 to Rte. M near Middletown. 103 Engineering: MO 161 Route: Job No.: 2S3215 R/W: Length: 17.36 MPO: N Construction: 1.337 0 Fund Cat: Taking Care Of System 288 AC-State: 1.153 State: Local: FFOS: 0 0 0 Sec Cat: Low Type Resurfacing Awd Date: 2023 Anticipated Fed Cat: STBG Payments: 0 TIP#: Let With: Future Cost: 0 Estimate Total: 1,445 Pike Pavement improvements from Rte. M to Rte. I-70 near Danville in Montgomery County. County: Engineering: 57 0 0 Route: MO 161 2S3388 0 Job No.: 23.64 MPO: N Length: Construction: 739 0 Fund Cat: Taking Care Of System AC-State: 637 State: 160 Local FFOS: 0 Preventive Maint Awd Date: 2023 Anticipated Fed Cat: STBG 0 Payments: TIP #: Let With: Future Cost: 0 Estimate Total: Pike Upgrade pedestrian facilities to comply with the ADA Transition Plan from Dougherty County: 205 0 0 58 0 Engineering: Pike to 4th Street and on Rte. 79 from Noves Street to South Carolina Street in Louisiana. Route: **US 54** Job No.: 2P3218 \$472,000 Statewide Transportation Alternatives funds. R/W: 22 0.76 MPO: N Length: 609 0 0 Construction:

State:

State:

State:

Anticipated Fed Cat:

Future Cost:

Fed:

Future Cost:

Pavement improvements from 0.5 mile south of Rte, 19 in Ralls County to 0.7 mile south

Anticipated Fed Cat:

Fed: **2.935**

206

Bridge painting over Bus. 61 near Bowling Green. Project involves bridge A3483.

Local:

Local:

Local:

NHPP

0 Estimate Total: 3,671

NHPP

0 Estimate Total:

51

0 Estimate Total:

733

STBG

FFOS:

R/W:

FFOS:

R/W:

FFOS:

Payments:

Payments:

Engineering:

Construction:

Payments:

Engineering:

Construction:

2023

Winter 22

Spring 22

of Rte. UU near Bowling Green (3 disconnected sections).

Apr-19-2021 Section 4 - 16 District Northeast

Anticipated Fed Cat:

Future Cost:

 $^{{}^*\} Subject\ to\ the\ approval\ of\ the\ Transportation\ Improvement\ Program\ by\ the\ governing\ Metropolitan\ Planning\ Organization.$



P.O. Box 270 Jefferson City, MO 65102

Construction contingency applied to construction cost in the year the project is awarded. Three percent project growth factor compounded annually is applied to right-of-way and construction costs in program years 2, 3, 4, and 5. STATE FISCAL YEAR PROJECT BUDGETING No inflation is applied to the Funding From Other Sources (FFOS) or Payments. 7/2021- 7/2022- 7/2023- 7/2024- 7/2025-Engineering includes PE costs, CE costs and R/W incidentals. 6/2022 6/2023 6/2024 6/2025 6/2026 Prior Prog. County: Pike Add roundabout at Rte. 161 and South Court Street in Bowling Green. \$632,490 Cost 89 78 0 Engineering: **BU 61** Share and \$598,840 Bowling Green. Route: Job No.: 2S3358 R/W: Length: 0.26 MPO: N Construction: 1,147 0 0 Fund Cat: Taking Care Of System 16 Local: 599 AC-State: 610 State: FFOS: 1,147 0 0 0 Sec Cat: **Systems Operations** Awd Date: Fall 21 Anticipated Fed Cat: STBG Payments: 0 TIP#: Let With: Future Cost: 0 Estimate Total: 1,314 Pike Pavement improvements from 0.3 mile south of Rte. UU to roundabout in Bowling Green. County: Engineering: 10 33 0 0 Route: BU 61 2S3390 0 0 Job No.: 3.57 MPO: N Length: Construction: 0 420 0 Fund Cat: Taking Care Of System AC-State: 370 State: 93 Local FFOS: 0 Preventive Maint Awd Date: 2023 Anticipated Fed Cat: STBG 0 Payments: TIP #: Let With: Future Cost: 0 Estimate Total: County: Pike Pavement improvements from Rte. 54 to Rte. 61 near Bowling Green. 0 5 72 0 Engineering: RT NN Route: Job No.: 2S3378 R/W: 0 11.16 MPO: N Length: 914 0 Construction: Fund Cat: Taking Care Of System AC-State: State: Local: 0 FFOS: 0 0 2023 Anticipated Fed Cat: **STBG** Sec Cat: Low Type Resurfacing Awd Date: Payments: 0 TIP#: Future Cost: Let With: **0** Estimate Total: Pavement improvements from Rte. 61 to Rte. 54 near Louisiana. County: Pike Engineering: 19 0 0 RT UU Route: 2S3389 R/W: Job No.: 0 8.71 MPO: N Length: Construction: 259 AC-State: Fund Cat: Taking Care Of System 224 State: 55 Local: FFOS: 0 0 Sec Cat: **Preventive Maint** Awd Date: 2023 Anticipated Fed Cat: **STBG** Payments: 0 TIP#: Let With: Future Cost: **0** Estimate Total: Pavement improvements from 0.2 mile east of Rte. 61 to Rte. J in Audrain County. Ralls County: 12 25 457 0 0 Engineering: Route: MO 19 Project involves bridges J0429 and B0216. 2P3278 R/W: 0 0 Job No.: 27.01 MPO: N Length: Construction: 6.034 Fund Cat: Taking Care Of System Fed: **5.213** State: 1.303 Local: FFOS: 0 0 0 Sec Cat: Thin Lift Overlay Awd Date: 2023 Anticipated Fed Cat: NHPP 0 Payments: TIP #: Let With: 2P3243 Future Cost: **0** Estimate Total:

^{*} Subject to the approval of the Transportation Improvement Program by the governing Metropolitan Planning Organization.





16.81

Fund Cat: Taking Care Of System

Low Type Resurfacing

Length:

Sec Cat:

TIP #:

MPO: N

Let With:

Awd Date:

2022-2026 Highway and Bridge Construction Schedule

P.O. Box 270 Jefferson City, MO 65102

1,294

0

0

0

0

Construction contingency applied to construction cost in the year the project is awarded. Three percent project growth factor compounded annually is applied to right-of-way and construction costs in program years 2, 3, 4, and 5. STATE FISCAL YEAR PROJECT BUDGETING No inflation is applied to the Funding From Other Sources (FFOS) or Payments. 7/2021- 7/2022- 7/2023- 7/2024- 7/2025-Engineering includes PE costs, CE costs and R/W incidentals. 6/2022 6/2023 6/2024 6/2025 6/2026 Prior Prog. County: Ralls Bridge painting over Salt River 0.1 mile south of Rte. O near New London. Project 15 17 0 0 Engineering: US 61 involves bridge A1062. Route: Job No.: 2P3360 R/W: Length: 0.10 MPO: N Construction: 171 0 0 Fund Cat: Taking Care Of System Fed: 151 State: 37 Local: FFOS: 0 0 0 Sec Cat: **Preventive Maint** Awd Date: Spring 22 Anticipated Fed Cat: NHPP Let With: 2P3406, 2P3260, 2S3344 Payments: 0 TIP#: **0** Estimate Total: Future Cost: Ralls Pavement resurfacing and horizontal curve improvements from Rtes. E and N to 0.8 mile County: Engineering: 190 261 0 0 0 Route: MO 79 south of Rte. 54 east junction in Louisiana in Pike County and on Rte. 54 from Dougherty 2P3211 Pike to 7th Street. Job No.: 24.85 MPO: N Length: 3,591 Construction: 0 Fund Cat: Taking Care Of System AC-State: 3,082 State: 770 Local FFOS: Thin Lift Overlay Anticipated Fed Cat: Awd Date: Winter 22 STBG 0 Payments: TIP #: Let With: 2P3218, 2P3346 Future Cost: 0 Estimate Total: Ralls Add rumblestripes, horizontal curve improvements and upgrade guardrail from Rtes. E County: 50 0 260 0 0 Engineering: MO 79 and N to 0.1 mile north of Rte. 54 near Louisiana in Pike County, \$1,555,000 Open Route: Job No.: 2P3346 Container funds R/W: 23.61 MPO: N Length: 3,645 0 Construction: Fund Cat: Taking Care Of System AC-State: 3.124 State: Local: 0 0 0 FFOS: 1,555 Awd Date: Anticipated Fed Cat: STBG Sec Cat: **Routine Maintenance** Winter 22 Payments: 0 0 Estimate Total: 3,955 TIP#: Let With: 2P3218, 2P3211 Future Cost: Pavement improvements from Rte. 154 to Rte. 54 in Audrain County 5.2 miles east of County: Ralls 2 2 Engineering: 106 0 RT B Route: Mexico. 2S3413 R/W: 0 Job No.: 0 Length: 19.27 MPO: N Construction: 1,464 AC-State: 1,260 Fund Cat: Taking Care Of System 314 State: Local: FFOS: 0 0 Sec Cat: Low Type Resurfacing Awd Date: 2024 Anticipated Fed Cat: **STBG** Payments: 0 0 Let With: TIP #: Future Cost: 0 Estimate Total: 1.574 Ralls Pavement improvements from Rte. 19 to just north of Daniels Avenue near Vandalia. County: 2 8 88 0 Engineering: Route: RT F 2S3416 R/W: 0 0 Job No.:

2024

State:

279

Local:

STBG

0 Estimate Total: 1,392

AC-State: 1.113

Anticipated Fed Cat:

Future Cost:

Construction:

FFOS:

Payments:

^{*} Subject to the approval of the Transportation Improvement Program by the governing Metropolitan Planning Organization.



P.O. Box 270 Jefferson City, MO 65102

Construction contingency applied to construction cost in the year the project is awarded. Three percent project growth factor compounded annually is applied to right-of-way and construction costs in program years 2, 3, 4, and 5. STATE FISCAL YEAR PROJECT BUDGETING No inflation is applied to the Funding From Other Sources (FFOS) or Payments. 7/2021- 7/2022- 7/2023- 7/2024- 7/2025-Engineering includes PE costs, CE costs and R/W incidentals. 6/2022 6/2023 6/2024 6/2025 6/2026 Prior Prog. County: Ralls Pavement improvements from Bus. 61 in New London to Rte. T. 2 8 24 Engineering: RT V Route: Job No.: 2S3420 R/W: Length: 4.49 MPO: N Construction: 0 342 0 Fund Cat: Taking Care Of System 302 AC-State: State: 74 Local: FFOS: 0 0 0 Sec Cat: Low Type Resurfacing Awd Date: 2024 Anticipated Fed Cat: STBG Payments: 0 TIP#: Let With: Future Cost: **0** Estimate Total: Randolph Pavement resurfacing and add shoulders from 0.9 mile east of Rte. 63 to the Monroe County: Engineering: 122 0 0 0 Route: **US 24** County line near Milton. 2P3248 R/W: 0 Job No.: 5.85 MPO: N Length: Construction: 1,627 0 Fund Cat: Taking Care Of System Fed: 1,400 State: 349 Local FFOS: Thin Lift Overlay Awd Date: Winter 22 Anticipated Fed Cat: NHPP 0 Payments: TIP #: Let With: 2S3337 Future Cost: 0 Estimate Total: 1.758 County: Randolph Pavement improvements from Rte. 24 east junction to Rte. 129 in Roanoke. 1 21 0 Engineering: MO3 Route: Job No.: 2P3411 R/W: 0 0 9.07 MPO: N Length: 0 266 0 Construction: Fund Cat: Taking Care Of System AC-State: State: Local: 0 0 0 FFOS: Awd Date: 2024 Anticipated Fed Cat: **STBG** Sec Cat: **Preventive Maint** Payments: 289 TIP#: Future Cost: Let With: **0** Estimate Total: Payement improvements from 0.3 mile south of Rte. 24 at Moberly to the Boone County County: Randolph 2 177 Engineering: 12 0 **US 63** line (two disconnected sections). Route: 2P3351 R/W: Job No.: 0 Length: 14.54 MPO: N Construction: 2,268 Fund Cat: Taking Care Of System Fed: 1,968 491 State: Local: FFOS: 0 0 Sec Cat: Thin Lift Overlay Awd Date: 2024 Anticipated Fed Cat: **NHPP** Payments: 0 TIP#: Let With: Future Cost: 0 Estimate Total: 2.463 Randolph Upgrade pedestrian facilities to comply with the ADA Transition Plan from north of County: 15 64 0 0 0 Engineering: Havden Street to Clay Street in Huntsville. \$188,000 Statewide Transportation Route: RT C 2S3267 R/W: 5 Job No.: Alternatives funds. 0.80 MPO: N Length: Construction: 235 61 Local: Fund Cat: Taking Care Of System Fed: 243 State: FFOS: 188 0 0 0 Anticipated Fed Cat: Sec Cat: N- Ada Trans Awd Date: Spring 22 STBG 0 0 Payments: TIP #: Let With: 2S3268, 2S3269 Future Cost: 0 Estimate Total:

^{*} Subject to the approval of the Transportation Improvement Program by the governing Metropolitan Planning Organization.





Sec Cat:

TIP#:

County:

Job No.:

Length:

Sec Cat:

TIP#:

County:

Job No.:

Length:

Sec Cat:

TIP #:

Route:

Route:

Low Type Resurfacing

Schuyler

Fund Cat: Taking Care Of System

Schuvler

US 136

2P3197

Fund Cat: Taking Care Of System

Rehab And Reconst

0.06

Rehab And Reconst

US 136

2P0791

0.07

Let With: 2P3248

MPO: N

MPO: N

Let With:

Let With:

2022-2026 Highway and Bridge Construction Schedule

Anticipated Fed Cat:

Future Cost:

Fed:

Fed:

Anticipated Fed Cat:

Future Cost:

Anticipated Fed Cat:

Bridge improvements over North Fork Middle Fabius River 1.1 miles east of Rte. C near

Future Cost:

512

771

State:

State:

Bridge improvements over abandoned railroad 1,2 miles west of Rte. 63 near Lancaster.

P.O. Box 270 Jefferson City, MO 65102

0

35

0

0

0

97

0

0

0

749

455

0

0

0

0

0

0

0

Three percent project growth factor compounded annually is applied to right-of-way and construction costs in program years 2, 3, 4, and 5. STATE FISCAL YEAR PROJECT BUDGETING No inflation is applied to the Funding From Other Sources (FFOS) or Payments. 7/2021- 7/2022- 7/2023- 7/2024- 7/2025-Engineering includes PE costs, CE costs and R/W incidentals. 6/2022 6/2023 6/2024 6/2025 6/2026 Prior Prog. County: Randolph Upgrade pedestrian facilities to comply with the ADA Transition Plan from Bus. 63 to Engineering: 20 101 0 RT EE Mayo Street in Moberly. \$275,000 Statewide Transportation Alternatives funds. Route: Job No.: 2S3268 R/W: 5 Length: 0.50 MPO: N Construction: 517 0 0 Fund Cat: Taking Care Of System State: **124** Local: FFOS: 275 0 0 0 Sec Cat: N- Ada Trans Awd Date: Spring 22 Anticipated Fed Cat: STBG Let With: 2S3267, 2S3269 Payments: 0 TIP#: 0 Estimate Total: Future Cost: Randolph Upgrade pedestrian facilities to comply with the ADA Transition Plan from east of Rose County: Engineering: 20 102 0 0 0 Drive to 0.1 mile west of Rte, 63 in Cairo, \$292,000 Statewide Transportation Alternatives Route: RT Z 2S3269 funds. R/W: 5 Job No.: 0.54 MPO: N Length: Construction: 444 0 Fund Cat: Taking Care Of System 441 State: 110 Local Fed: FFOS: 292 Sec Cat: N- Ada Trans Awd Date: Spring 22 Anticipated Fed Cat: 0 0 Payments: TIP #: Let With: 2S3268, 2S3267 Future Cost: 0 Estimate Total: County: Randolph Pavement resurfacing from Rte. DD to Rte. 63 near Cairo. 0 18 0 0 Engineering: RT Z Route: 2S3337 Job No.: R/W: 3.29 MPO: N Length: 236 0 Construction: Fund Cat: Taking Care Of System State: Local: 0 0 0 FFOS: 0

STBG

Local:

NHPP

Local:

NHPP

0 Estimate Total:

128

0 Estimate Total:

192

0 Estimate Total:

Payments:

R/W:

FFOS:

R/W:

FFOS:

Payments:

Payments:

Engineering:

Construction:

Engineering:

Construction:

34

10

150

116

1

* Subject to the approval of the Transportation Improvement Program by the governing Metropolitan Planning Organization.

2023

Winter 22

2023

Awd Date:

Awd Date:

Awd Date:

Project involves bridge A0116.

Lancaster. Project involves bridge J0690.

Apr-19-2021 Section 4 - 20 District Northeast Dollars in Thousands





P.O. Box 270 Jefferson City, MO 65102

Construction contingency applied to construction cost in the year the project is awarded. Three percent project growth factor compounded annually is applied to right-of-way and construction costs in program years 2, 3, 4, and 5. STATE FISCAL YEAR PROJECT BUDGETING No inflation is applied to the Funding From Other Sources (FFOS) or Payments. 7/2021- 7/2022- 7/2023- 7/2024- 7/2025-Engineering includes PE costs, CE costs and R/W incidentals. 6/2022 6/2023 6/2024 6/2025 6/2026 Prior Prog. County: Schuvler Pavement improvements from Iowa State line to Rte. 63 near Lancaster. 57 Engineering: MO 202 Route: Job No.: 2S3333 R/W: Length: 8.55 MPO: N Construction: 708 0 Fund Cat: Taking Care Of System AC-State: 615 State: 154 Local: FFOS: 0 0 0 Sec Cat: Low Type Resurfacing Awd Date: Fall 22 Anticipated Fed Cat: STBG Payments: 0 TIP#: Let With: 0 Estimate Total: Future Cost: Schuvler Pavement improvements from the Iowa State line to 0.6 mile north of Bus. 63 near County: Engineering: 15 15 75 599 0 Route: **US 63** Kirksville in Adair County. 2P2212 0 0 0 Job No.: 24.68 MPO: N Length: Construction: 0 8,648 Fund Cat: Taking Care Of System Fed: 7,469 State: 1,868 Local FFOS: 0 Thin Lift Overlay Awd Date: 2024 Anticipated Fed Cat: NHPP 0 Payments: TIP #: Let With: Future Cost: 0 Estimate Total: Scotland Bridge improvements over North Fork Wyaconda River 0.4 mile south of Rte. EE near County: 0 16 127 0 Engineering: MO 15 Memphis. Project involves bridge H0898. Route: Job No.: 2P3249 R/W: 5 0 0.05 MPO: N Length: 1,009 0 Construction: Fund Cat: Taking Care Of System State: Local: 0 FFOS: 0 0 Awd Date: 2023 Anticipated Fed Cat: NHPP Sec Cat: Rehab And Reconst Payments: 0 Future Cost: TIP#: Let With: **0** Estimate Total: **1,163** Bridge improvements over Burlington Northern Santa Fe Railroad 0.3 mile east of Rte. M County: Scotland 2 9 43 Engineering: 0 RT A near Rutledge. Project involves bridge A2740. Route: 2S3324 R/W: Job No.: 0 Length: 0.07 MPO: N Construction: 349 322 Fund Cat: Taking Care Of System Fed: State: 81 Local: FFOS: 0 0 Sec Cat: Rehab And Reconst Awd Date: 2024 Anticipated Fed Cat: **NHPP** Payments: 0 TIP#: Let With: Future Cost: **0** Estimate Total: Bridge improvements over South Wyaconda River 1.3 miles west of Rte. DD near Brock. Scotland County: 90 76 111 0 0 Engineering: Route: RT C Project involves bridge T0074. 2S3319 R/W: 2 0 Job No.: 0.07 MPO: N Length: Construction: 905 Fund Cat: Taking Care Of System Fed: 876 State: 218 Local: FFOS: 0 0 0 Sec Cat: Rehab And Reconst Awd Date: 2023 Anticipated Fed Cat: NHPP 0 Payments: TIP #: Let With: Future Cost: 0 Estimate Total: 1,184

^{*} Subject to the approval of the Transportation Improvement Program by the governing Metropolitan Planning Organization.





P.O. Box 270 Jefferson City, MO 65102

Construction contingency applied to construction cost in the year the project is awarded. Three percent project growth factor compounded annually is applied to right-of-way and construction costs in program years 2, 3, 4, and 5. STATE FISCAL YEAR PROJECT BUDGETING No inflation is applied to the Funding From Other Sources (FFOS) or Payments. 7/2021- 7/2022- 7/2023- 7/2024- 7/2025-Engineering includes PE costs, CE costs and R/W incidentals. 6/2022 6/2023 6/2024 6/2025 6/2026 Prior Prog. County: Scotland Bridge improvements over North Branch Wyaconda River 3.2 miles east of Rte. 15 near Engineering: 97 95 RT H Brock. Project involves bridge X0173. Route: Job No.: 2S3320 R/W: 2 0 Length: 0.06 MPO: N Construction: 672 0 Fund Cat: Taking Care Of System Fed: 694 State: **172** Local: FFOS: 0 0 0 Sec Cat: Rehab And Reconst Awd Date: 2023 Anticipated Fed Cat: NHPP Payments: 0 TIP#: Let With: Future Cost: **0** Estimate Total: Scotland Bridge improvements over South Fork Middle Fabius River 4 miles east of Rte. A near County: Engineering: 88 82 78 0 0 Route: RT T Bible Grove. Project involves bridge P0401. 2S3322 2 0 Job No.: 0.06 MPO: N Length: Construction: 0 726 Fund Cat: Taking Care Of System 711 State: 177 Fed: Local FFOS: 0 Rehab And Reconst Awd Date: 2023 Anticipated Fed Cat: NHPP 0 Payments: TIP #: Let With: Future Cost: 0 Estimate Total: **Scotland** Bridge improvements over North Fork Middle Fabius River 1.9 miles west of Rte. 15 near County: 59 2 5 0 Engineering: RT T Route: Bible Grove. Project involves bridge A2885. Job No.: 2S3326 R/W: 0 0 0.08 MPO: N Length: 448 0 0 Construction: Fund Cat: Taking Care Of System State: Local: 0 0 FFOS: 0 Awd Date: 2024 Anticipated Fed Cat: NHPP Sec Cat: Rehab And Reconst Payments: 0 Future Cost: TIP#: Let With: **0** Estimate Total: Pavement improvements from Rte. 168 at Shelbyville to just north of Rte. 36 at Shelbina. County: Shelby 2 Engineering: 18 0 0 MO 15 Route: 2P3386 R/W: Job No.: 0 Length: 7.19 MPO: N Construction: 204 Fund Cat: Taking Care Of System AC-State: 179 State: 45 Local: FFOS: 0 0 Anticipated Fed Cat: Sec Cat: **Preventive Maint** Awd Date: Fall 22 STBG Payments: 0 TIP#: Let With: Future Cost: **0** Estimate Total: Various County: On-call work zone enforcement at various locations in the Northeast District. 0 0 0 Engineering: Route: Various 2P3361 R/W: Job No.: 0.00 MPO: N Length: Construction: Fund Cat: Safety Local: FFOS: 0 0 0 Sec Cat: Safety Awd Date: Anticipated Fed Cat: Safety 10 0 Payments: TIP#: Let With: Future Cost: 0 Estimate Total:

^{*} Subject to the approval of the Transportation Improvement Program by the governing Metropolitan Planning Organization.





TIP #:

Let With:

2022-2026 Highway and Bridge Construction Schedule

P.O. Box 270 Jefferson City, MO 65102

0

Construction contingency applied to construction cost in the year the project is awarded. Three percent project growth factor compounded annually is applied to right-of-way and construction costs in program years 2, 3, 4, and 5. STATE FISCAL YEAR PROJECT BUDGETING No inflation is applied to the Funding From Other Sources (FFOS) or Payments. 7/2021- 7/2022- 7/2023- 7/2024- 7/2025-Engineering includes PE costs, CE costs and R/W incidentals. 6/2022 Prior Prog. 6/2023 6/2024 6/2025 6/2026 County: Various Job Order Contracting for guardrail repair at various locations in the Northeast District. 87 0 Engineering: Various Route: Job No.: 2P3370 R/W: Length: 0.00 MPO: N Construction: 1,200 0 AC-State: 1.029 Fund Cat: Taking Care Of System State: 258 Local: FFOS: 0 0 0 0 Sec Cat: **Routine Maintenance** Awd Date: Summer 21 Anticipated Fed Cat: STBG Payments: 0 TIP#: Let With: 0 Estimate Total: 1,288 Future Cost: Various Upgrade pedestrian facilities to comply with the ADA Transition Plan at various locations County: Engineering: 53 5 17 0 Route: Various in Louisville, Olney, Elsberry, Eolia and Paynesville. \$138,000 Statewide Transportation 2P3395 Alternatives funds. 3 0 0 Job No.: 0.00 MPO: N Length: Construction: 0 0 184 0 Fund Cat: Taking Care Of System 209 State: 53 Fed: Local FFOS: 0 138 N- Ada Trans Awd Date: 2024 Anticipated Fed Cat: STBG 0 0 Payments: TIP #: Let With: Future Cost: 0 Estimate Total: Various Upgrade pedestrian facilities to comply with the ADA Transition Plan at various locations County: 205 15 72 0 Engineering: in Mexico and Farber, \$542,000 Statewide Transportation Alternatives funds. Various Route: Job No.: 2P3396 R/W: 5 0 0 0.00 MPO: N Length: 730 0 0 Construction: Fund Cat: Taking Care Of System State: Local: 0 542 FFOS: 0 Awd Date: 2024 Anticipated Fed Cat: STBG Sec Cat: N- Ada Trans Payments: 0 Future Cost: TIP#: Let With: 0 Estimate Total: 1,028 On-call work zone enforcement at various locations in the Northeast District. County: Various 0 Engineering: 1 0 0 Various Route: 2P3399 Job No.: R/W: Length: 0.00 MPO: N Construction: Fund Cat: Safety Local: FFOS: 0 0 Sec Cat: Safety Awd Date: Anticipated Fed Cat: Safety Payments: 10 Let With: TIP #: Future Cost: **0** Estimate Total: Various Job Order Contracting for guardrail repair at various locations in the Northeast District. County: 87 0 0 Engineering: Route: Various 2P3404 R/W: 0 Job No.: 0.00 MPO: N Length: Construction: 1,236 Fund Cat: Taking Care Of System AC-State: 1.058 State: 265 Local: FFOS: 0 0 0 Sec Cat: **Routine Maintenance** Awd Date: 2023 Anticipated Fed Cat: STBG

Future Cost:

0 Estimate Total: 1,323

Payments:

^{*} Subject to the approval of the Transportation Improvement Program by the governing Metropolitan Planning Organization.





P.O. Box 270 Jefferson City, MO 65102

Construction contingency applied to construction cost in the year the project is awarded. Three percent project growth factor compounded annually is applied to right-of-way and construction costs in program years 2, 3, 4, and 5. STATE FISCAL YEAR PROJECT BUDGETING No inflation is applied to the Funding From Other Sources (FFOS) or Payments. 7/2021- 7/2022- 7/2023- 7/2024- 7/2025-Engineering includes PE costs, CE costs and R/W incidentals. 6/2022 6/2023 6/2024 6/2025 6/2026 Prior Prog. County: Various On-call work zone enforcement at various locations in the Northeast District. 0 Engineering: Various Route: Job No.: 2P3405 R/W: Length: 0.00 MPO: N Construction: 0 Fund Cat: Safety Local: FFOS: 0 0 0 Safety Sec Cat: Safety Awd Date: Anticipated Fed Cat: Payments: 0 10 TIP#: Let With: Future Cost: 0 Estimate Total: Various Payback beginning in SFY 2008 for Safe and Sound bridges in the Northeast District. County: Engineering: 0 0 0 Various Route: Job No.: 5B0800O R/W: 96 Length: 0.00 MPO: N Construction: 0 State: 26,400 Fund Cat: Taking Care Of System Anticipated Fed Cat: Sec Cat: Rehab And Reconst Awd Date: FFOS: 96 TIP #: Let With: Future Cost: Estimate Total: 78.530 Payments: 52,034 5,280 5,280 5,280 5,280 5,280 Warren Pavement improvements from 0.1 mile south of Rtes. M and MM in Warrenton to County: 40 261 0 0 Engineering: MO 47 Route: Missouri River Bridge in Washington. Job No.: 2P3216 R/W: 0 21.70 MPO: N Length: 3,761 0 Construction: Fund Cat: Taking Care Of System AC-State: 3,250 State: Local: 0 FFOS: 0 0 Fall 22 Anticipated Fed Cat: **STBG** Sec Cat: Low Type Resurfacing Awd Date: Payments: 0 TIP#: Let With: Future Cost: **0** Estimate Total: **4.068** Payment to Warrenton to add sidewalk from Hickory Lick Road to 0.1 mile north of I-70 County: Warren 0 Engineering: 0 0 MO 47 at Warrenton. \$1,386,000 Cost Share funds. Route: 2P3301 R/W: Job No.: Length: 2.56 MPO: N Construction: 1.386 Fund Cat: Flexible & Other Fed: 0 State: 1,392 Local: FFOS: 1,386 0 0 Sec Cat: **Enhancements** Awd Date: Anticipated Fed Cat: State Payments: 0 TIP#: Let With: Future Cost: 0 Estimate Total: 1.400 Warren Update pedestrian facilities to comply with the ADA Transition Plan in Warrenton and on County: 85 74 0 0 Engineering: Rte. J and I-70 North Outer Road in Wright City. \$572,000 Statewide Transportation Route: MO 47 2P3355 R/W: 10 0 Job No.: Alternatives funds. 0.23 MPO: N Length: Construction: 736 Fund Cat: Taking Care Of System Fed: 724 State: 181 Local: FFOS: 0 572 0 0 Anticipated Fed Cat: Sec Cat: N- Ada Trans Awd Date: 2023 STBG 0 Payments: TIP #: Let With: Future Cost: 0 Estimate Total:

^{*} Subject to the approval of the Transportation Improvement Program by the governing Metropolitan Planning Organization.





P.O. Box 270 Jefferson City, MO 65102

Construction contingency applied to construction cost in the year the project is awarded. Three percent project growth factor compounded annually is applied to right-of-way and construction costs in program years 2, 3, 4, and 5. STATE FISCAL YEAR PROJECT BUDGETING No inflation is applied to the Funding From Other Sources (FFOS) or Payments. 7/2021- 7/2022- 7/2023- 7/2024- 7/2025-Engineering includes PE costs, CE costs and R/W incidentals. 6/2022 6/2023 Prior Prog. 6/2024 6/2025 6/2026 County: Warren Bridge improvements over I-70 near Pendleton. Project involves bridge R0069. 2 302 50 199 Engineering: RT A Route: Job No.: 2S3438 R/W: 2 Length: 0.04 MPO: N Construction: 0 2,367 Fund Cat: Taking Care Of System 583 Fed: **2.339** State: Local: FFOS: 0 A 0 Sec Cat: Rehab And Reconst Awd Date: 2025 Anticipated Fed Cat: NHPP Payments: 0 TIP#: Let With: Future Cost: 0 Estimate Total: 2.922 Warren Pavement improvements from I-70 north outer road in Warrenton to end of state County: Engineering: 10 0 0 Route: RT AA maintenance. 2S3384 0 Job No.: 3.65 MPO: N Length: Construction: 116 0 Fund Cat: Taking Care Of System 102 State: 25 AC-State: Local FFOS: 0 Preventive Maint Fall 22 Awd Date: Anticipated Fed Cat: STBG 0 Payments: TIP #: Let With: Future Cost: 0 Estimate Total: Warren Pavement improvements from I-70 near Pendleton to Rte. 94. County: 0 67 0 Engineering: RT B Route: Job No.: 2S3379 R/W: 0 11.92 MPO: N Length: 861 0 Construction: Fund Cat: Taking Care Of System AC-State: State: Local: 0 FFOS: 0 0 Fall 22 Anticipated Fed Cat: **STBG** Low Type Resurfacing Awd Date: Sec Cat: Payments: 0 TIP#: **Future Cost:** Let With: **0** Estimate Total: Bridge painting over I-70 and at Wildcat Drive over I-70. Project involves bridges A3759 County: Warren 35 Engineering: 315 0 0 0 RT F and A3757. Route: 2S3403 R/W: Job No.: 0.08 MPO: N Length: Construction: 1,670 Fund Cat: Taking Care Of System Fed: 1,588 State: 397 Local: FFOS: 0 0 Sec Cat: **Preventive Maint** Awd Date: Spring 22 Anticipated Fed Cat: NHPP Payments: 0 TIP#: Let With: Future Cost: 0 Estimate Total: 2.020 Warren Pavement improvements from Rte. F to Rte. M near Innsbrook. County: 1 10 0 0 Engineering: Route: RT H 2S3383 R/W: 0 Job No.: 3.62 MPO: N Length: Construction: 123 Fund Cat: Taking Care Of System AC-State: 107 State: 27 Local: FFOS: 0 0 0 Sec Cat: Preventive Maint Awd Date: Fall 22 Anticipated Fed Cat: STBG 0 Payments: TIP #: Let With: Future Cost: 0 Estimate Total:

^{*} Subject to the approval of the Transportation Improvement Program by the governing Metropolitan Planning Organization.





P.O. Box 270 Jefferson City, MO 65102

Construction contingency applied to construction cost in the year the project is awarded. Three percent project growth factor compounded annually is applied to right-of-way and construction costs in program years 2, 3, 4, and 5. STATE FISCAL YEAR PROJECT BUDGETING No inflation is applied to the Funding From Other Sources (FFOS) or Payments. 7/2021- 7/2022- 7/2023- 7/2024- 7/2025-Engineering includes PE costs, CE costs and R/W incidentals. 6/2022 6/2023 6/2024 6/2025 6/2026 Prior Prog. County: Warren Pavement improvements from Rte. M to Rte. 47 near Marthasville. 54 Engineering: RT O Route: Job No.: 2S3380 R/W: Length: 10.16 MPO: N Construction: 702 0 Fund Cat: Taking Care Of System AC-State: 607 State: 150 Local: FFOS: 0 0 0 Sec Cat: Low Type Resurfacing Awd Date: Fall 22 Anticipated Fed Cat: STBG Let With: Payments: 0 TIP#: Future Cost: **0** Estimate Total: Warren Pavement improvements from Rte. M to Rte. T near Innsbrook. County: Engineering: 1 11 0 0 RT OO Route: 2S3381 R/W: 0 Job No.: 1.51 MPO: N Length: Construction: 133 0 Fund Cat: Taking Care Of System AC-State: 116 State: 29 Local FFOS: 0 Fall 22 Low Type Resurfacing Awd Date: Anticipated Fed Cat: STBG Payments: 0 TIP #: Let With: Future Cost: 0 Estimate Total: County: Warren Pavement preservation treatment from Rte. 94 near Dutzow to Rte. T in St. Charles 0 0 0 Engineering: RT TT Route: County. Job No.: 2S3208 R/W: 3.55 MPO: Y Length: 102 0 Construction: Fund Cat: Taking Care Of System AC-State: State: Local: 0 0 0 FFOS: 0 Awd Date: Fall 21 Anticipated Fed Cat: **STBG** Sec Cat: **Preventive Maint** Payments: 0 Let With: 2S3239, 2S3240, 2S3441 TIP#: **Future Cost: 0** Estimate Total: Pavement improvements from Rte. MM in Warrenton to Rte. 94. County: Warren Engineering: 1 26 0 0 RT U Route: 2S3382 R/W: Job No.: 0 Length: 11.59 MPO: N Construction: 329 Fund Cat: Taking Care Of System AC-State: 285 State: 71 Local: FFOS: 0 0 0 0 Anticipated Fed Cat: Sec Cat: **Preventive Maint** Awd Date: Fall 22 **STBG** Future Cost: Payments: 0 TIP#: Let With: **0** Estimate Total:

Apr-19-2021 Section 4 - 26 District Northeast Dollars in Thousands

^{*} Subject to the approval of the Transportation Improvement Program by the governing Metropolitan Planning Organization.





P.O. Box 270 Jefferson City, MO 65102

Construction contingency applied to construction cost in the year the project is awarded. Three percent project growth factor compounded annually is applied to right-of-way and construction costs in program years 2, 3, 4, and 5.

No inflation is applied to the Funding From Other Sources (FFOS) or Payments.

Engineering includes PE costs, CE costs and R/W incidentals.

	STATE FISCAL YEAR PROJECT BUDGETING							
	Prior	7/2021-	7/2022-	7/2023-	7/2024-	7/2025-		
	Prog.	6/2022	6/2023	6/2024	6/2025	6/2026		
FFOS:	96	11,829	2,112	680	24	0		
Total R/W:	105	3,374	4	0	0	0		
Total Construction:	0	64,628	70,460	72,169	10,048	0		
Paybacks:	52,034	5,290	5,290	5,844	5,834	5,834		
Sub-Total:	52,139	73,292	75,754	78,013	15,882	5,834		
Total Engineering:	4,090	6,754	7,613	5,735	786	0		
Grand Total:	56,229	80,046	83,367	83,748	16,668	5,834		
		2022	2023	2024	2025	2026		
	State	21,627	20,510	19,436	7,492	5,335		
	AC-State	16,655	24,100	26,575	499	499		
	Local	1,554	513	0	24	0		
Sub-total State		39,836	45,123	46,011	8,015	5,834		
Federal								
Sub-total Federal		40,210	38,244	37,737	8,653	0		
Grand Total		80,046	83,367	83,748	16,668	5,834		

Project Count: 129

^{*} Subject to the approval of the Transportation Improvement Program by the governing Metropolitan Planning Organization. Apr-19-2021 Section 4 - 1 **District Northeast**

District Program Summary Northeast

(Dollars in Millions)

Amounts include construction and right of way, excludes engineering.

	,			1	1
State Fiscal Year	2022	2023	2024	2025	2026
Statewide Interstate And Major Bridge - Available	ļ				
Statewide Interstate And Major Bridge - FFOS	0.000	0.000	0.000	0.000	0.000
Statewide Interstate And Major Bridge - Fund Transfers		4.919	0.000	0.000	0.000
Statewide Interstate And Major Bridge - Carryover		0.000	0.000	0.000	0.000
Award and Completed Project Adjustments	0.000	0.000	0.000	0.000	0.000
Statewide Interstate And Major Bridge - Total Available	-0.016	4.919	0.000	0.000	0.000
Statewide Interstate And Major Bridge - Programmed	0.080	5.067	0.000	0.000	0.000
Safety - Available	2.351	2.315	2.128	2.129	2.128
Safety - FFOS	2.346	0.000	0.000	0.000	0.000
Safety - Fund Transfers	-0.216	0.000	0.000	0.000	0.000
Safety - Carryover	-3.428	0.000	0.000	0.000	0.000
Award and Completed Project Adjustments	-0.131	0.011	0.008	0.008	0.000
Safety - Total Available	0.922	2.326	2.136	2.137	2.128
Juliety Total / Wallable	0.522	2.520	2.130	2.137	2.120
Safety - Programmed	3.234	0.010	0.010	0.000	0.000
Taking Care Of System - Available	45.005	46.587	48.202	49.648	51.137
Taking Care Of System - FFOS	4.152	2.112	0.680	0.024	0.000
Taking Care Of System - Fund Transfers	11.226	13.657	8.267	0.971	0.000
Faking Care Of System - Carryover	-2.172	0.000	0.000	0.000	0.000
Award and Completed Project Adjustments	3.383	3.441	3.365	-0.412	0.000
Taking Care Of System - Total Available	61.594	65.797	60.514	50.231	51.137
Taking Care Of System - Total Available	01.534	03.737	00.514	30.231	31.137
Taking Care Of System - Programmed	62.562	70.675	60.231	15.882	5.834
Flexible & Other - Available					
Flexible & Other - FFOS	5,331	0.000	0.000	0.000	0.000
Flexible & Other - Fund Transfers	2.085	0.000	16.752	0.000	0.000
Flexible & Other - Carryover	-0.002	0.000	0.000	0.000	0.000
Award and Completed Project Adjustments	0.000	0.000	0.000	0.000	0.000
Flexible & Other - Total Available	7.414	0.000	16.752	0.000	0.000
Flexible & Other - Programmed	7.416	0.000	17.772	0.000	0.000
Statewide Safety - Available	1			İ	
Statewide Safety - FFOS	0.000	0.000	0.000	0.000	0.000
Statewide Safety - Fund Transfers	0.000	0.000	0.000	0.000	0.000
Statewide Safety - Carryover	0.000	0.000	0.000	0.000	0.000
Award and Completed Project Adjustments	0.000	0.000	0.000	0.000	0.000
Statewide Safety - Total Available	0.000	0.000	0.000	0.000	0.000
Statewide Safety - Programmed	0.000	0.000	0.000	0.000	0.000
Statewide Major Projects & Emerging Needs - Available					
Statewide Major Projects & Emerging Needs - FFOS	0.000	0.000	0.000	0.000	0.000
Statewide Major Projects & Emerging Needs - Fund Transfers	0.000	0.000	0.000	0.000	0.000
Statewide Major Projects & Emerging Needs - Carryover	2.170	0.000	0.000	0.000	0.000
Award and Completed Project Adjustments	0.000	0.000	0.000	0.000	0.000
Statewide Major Projects & Emerging Needs - Total Available	2.170	0.000	0.000	0.000	0.000
Statewide Major Projects & Emerging Needs - Programmed	0.000	0.000	0.000	0.000	0.000
Statewide Amendment 3 - Available					
Statewide Amendment 3 - FFOS	0.000	0.000	0.000	0.000	0.000
Statewide Amendment 3 - Fund Transfers		0.000	0.000	0.000	0.000
Statewide Amendment 3 - Carryover	0.179	0.000	0.000	0.000	0.000
Award and Completed Project Adjustments	0.000	0.000	0.000	0.000	0.000
Statewide Amendment 3 - Total Available	0.179	0.000	0.000	0.000	0.000
Statewide Amendment 3 - Programmed	0.000	0.000	0.000	0.000	0.000
Section Control of Tropiumina	0.000	0.000	0.000	0.000	0.000

District Program Summary Northeast

(Dollars in Millions)

Amounts include construction and right of way, excludes engineering.

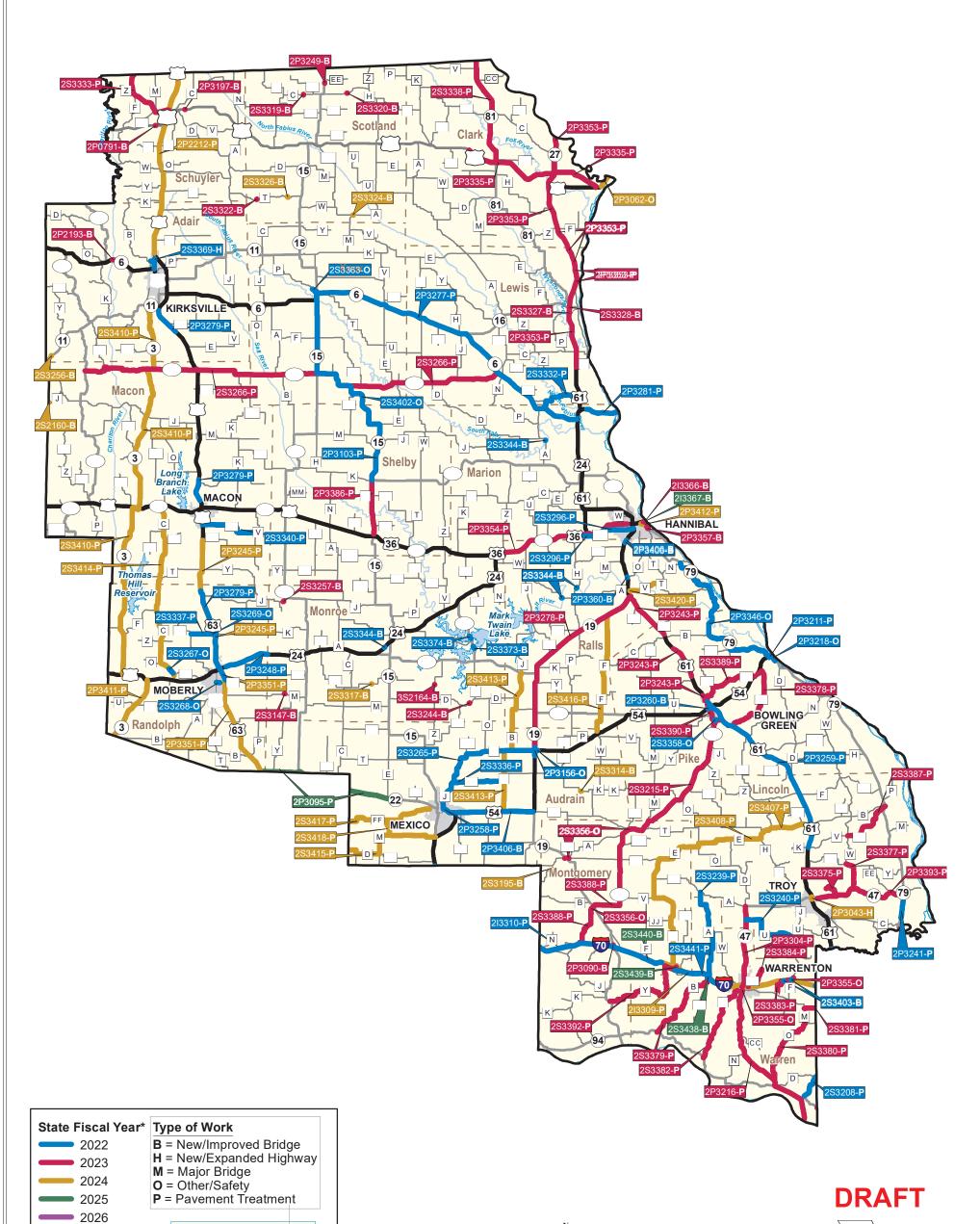
Total Categorized Funding Available by SFY	72.263	73.042	79.402	52.368	53.265
Total Flexible Funds Available	0.100	0.408	0.672	7.673	11.010
Adjustments	3.252	3.452	3.373	-0.404	0.000
Carryovers	-3.349				
Total Available by SFY	72.363	73.450	80.074	60.041	64.275
Total Programmed by SFY	73.292	75.752	78.013	15.882	5.834



Statewide Transportation Improvement Program 2022-2026

Northeast District

Highway and Bridge Construction Projects







Missouri Department of Transportation 1-888-ASK-MODOT WWW.MODOT.ORG May 5, 2021

Label Key

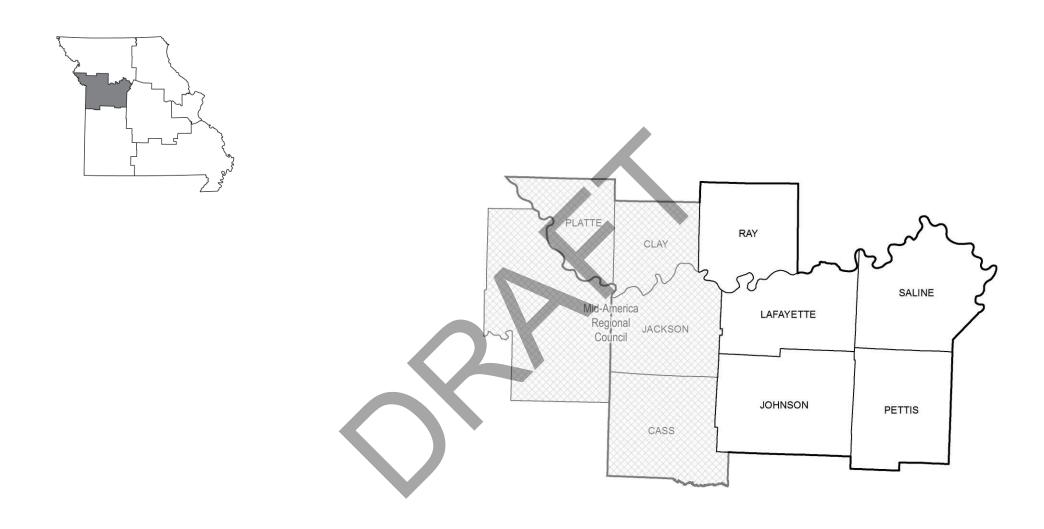
Job No.-Type of Work

Urban Areas

Missouri Major Roads

* July 1 - June 30


Note: Some projects overlap. The state fiscal year displayed in these instances will follow the order shown in the legend. Label tag color corresponds to respective state fiscal year.



MoDOT's Kansas City District

(Note: The following MoDOT projects are located outside the Mid-America Regional Council planning area boundary.)

PROJECT DESCRIPTION KEY





P.O. Box 270 Jefferson City, MO 65102

Construction contingency applied to construction cost in the year the project is awarded. Three percent project growth factor compounded annually is applied to right-of-way and construction costs in program years 2, 3, 4, and 5. STATE FISCAL YEAR PROJECT BUDGETING No inflation is applied to the Funding From Other Sources (FFOS) or Payments. 7/2021- 7/2022- 7/2023- 7/2024- 7/2025-Engineering includes PE costs, CE costs and R/W incidentals. 6/2022 6/2023 6/2025 6/2026 Prior Prog. 6/2024 County: Johnson Add turn lanes, grading and drainage at the intersection of Rte. E. 40 5 10 31 Engineering: MO 13 Route: Job No.: 3P3109 R/W: 5 Length: 0.23 MPO: N Construction: 0 451 0 Fund Cat: Safety State: 53 Local: FFOS: 0 0 0 Sec Cat: Safety Awd Date: 2024 Anticipated Fed Cat: Safety Let With: 4P2333 Payments: 0 TIP#: Future Cost: 0 Estimate Total: Johnson Bridge replacement, guardrail and grading over Mineral Creek 2.3 miles east of Rte. 13 County: Engineering: 15 41 110 0 0 Route: MO 2 and 0.5 mile west of Lee Street in Leeton. Project involves bridge G0095. 3S3156 5 0 Job No.: 0.12 MPO: N Length: Construction: 0 743 0 Fund Cat: Taking Care Of System AC-State: 719 State: 180 Local FFOS: 0 Awd Date: Low Type Resurfacing 2023 Anticipated Fed Cat: STBG 0 Payments: TIP #: Let With: 3S3173 Future Cost: 0 Estimate Total: Johnson Add turn lanes and shoulders at the intersection of Rte. D. County: 87 0 12 23 0 Engineering: MO 23 Route: Job No.: 3P3085E R/W: 10 0 0.18 MPO: N Length: 270 0 Construction: Fund Cat: Safety State: Local: 0 FFOS: 0 0 Awd Date: 2023 Anticipated Fed Cat: Sec Cat: Safety Safety Payments: 0 Future Cost: TIP#: Let With: 3S3076 **0** Estimate Total: Add turn lane at Whiteman Air Force Base entrance at Spirit Boulevard. County: Johnson 90 84 0 Engineering: 1 0 MO 23 Route: 3S3076 5 Job No.: R/W: 0 0.18 MPO: N Length: Construction: 336 AC-State: Fund Cat: Taking Care Of System 342 State: 84 Local: FFOS: 0 0 Sec Cat: **Systems Operations** Awd Date: 2023 Anticipated Fed Cat: STBG Payments: 0 Let With: 3P3085E TIP #: Future Cost: **0** Estimate Total: Johnson Pavement resurfacing from County Road 1501 to 0.1 mile east of Rte. 13 in Warrensburg. County: 116 811 0 0 0 Engineering: Route: US 50 3P3064 R/W: Job No.: 20.94 MPO: N Length: 10,994 Construction: Fund Cat: Flexible & Other Fed: **9.444** State: 2.361 Local: FFOS: 0 0 0 Sec Cat: Preventive Maint Awd Date: Fall 21 Anticipated Fed Cat: NHPP 0 Payments: TIP #: Let With: Future Cost: 0 Estimate Total: 11,921

^{*} Subject to the approval of the Transportation Improvement Program by the governing Metropolitan Planning Organization.



P.O. Box 270 Jefferson City, MO 65102

Construction contingency applied to construction cost in the year the project is awarded. Three percent project growth factor compounded annually is applied to right-of-way and construction costs in program years 2, 3, 4, and 5. STATE FISCAL YEAR PROJECT BUDGETING No inflation is applied to the Funding From Other Sources (FFOS) or Payments. 7/2021- 7/2022- 7/2023- 7/2024- 7/2025-Engineering includes PE costs, CE costs and R/W incidentals. 6/2022 6/2024 **Prior Prog** 6/2023 6/2025 6/2026 County: Johnson Bridge rehabilitation over Union Pacific Railroad 1.2 miles east of Rte. 23 and 0.5 mile Engineering: 115 80 184 **US 50** west of Rte. D. Project involves bridge L0801. Route: Job No.: 3P3095 R/W: 5 Length: 0.08 MPO: N Construction: 2,313 0 Fund Cat: Taking Care Of System Fed: 2.065 State: **517** Local: FFOS: 0 0 0 Sec Cat: Rehab And Reconst Awd Date: 2023 Anticipated Fed Cat: NHPP Payments: 0 TIP#: Let With: Future Cost: **0** Estimate Total: **2.69**° Johnson Slide repair and drainage westbound lanes from 0.7 mile east of Rte. D and 1 mile west of County: Engineering: 20 50 0 0 0 Route: **US 50** Rte. FF. 3P3211 R/W: 5 Job No.: 0.09 MPO: N Length: Construction: 562 0 0 Fund Cat: Taking Care Of System AC-State: 494 State: 123 Local FFOS: **Systems Operations** Awd Date: Spring 22 Anticipated Fed Cat: **STBG** 0 Payments: TIP #: Let With: Future Cost: 0 Estimate Total: Johnson Pavement resurfacing from Rte. 13 to Rte. NN. County: 30 0 144 0 0 Engineering: RT E Route: Job No.: 3S3161 R/W: 13.58 MPO: N Length: 1,798 0 Construction: Fund Cat: Taking Care Of System AC-State: 1,553 State: Local: 0 0 0 FFOS: Awd Date: Anticipated Fed Cat: **STBG** Sec Cat: Low Type Resurfacing Fall 21 Payments: 0 TIP#: Let With: **Future Cost:** 0 Estimate Total: 1,972 Bridge replacement over Muddy Creek 0.7 mile east of Rte. 23 and 0.5 mile west of 1101 County: Johnson 15 Engineering: 61 129 0 0 RT WW Road. Project involves bridge N0944. Route: 3S3173 R/W: Job No.: 10 Length: 0.06 MPO: N Construction: 946 AC-State: Fund Cat: Taking Care Of System 917 229 State: Local: FFOS: 0 0 0 0 Sec Cat: Rehab And Reconst Awd Date: 2023 Anticipated Fed Cat: STBG Payments: 0 TIP#: Let With: 3S3156 Future Cost: **0** Estimate Total: **1.161** Lafavette Signalize intersection at I-70. \$780,000 Open Container funds. County: 10 25 94 0 Engineering: Route: MO 13 0 3P3085H R/W: 0 Job No.: 0.00 MPO: N Length: Construction: 838 Fund Cat: Safety Fed: 870 State: 97 Local: FFOS: 0 780 0 Sec Cat: Safety Awd Date: 2024 Anticipated Fed Cat: Safety 0 0 Payments: TIP#: Let With: Future Cost: **0** Estimate Total:

^{*} Subject to the approval of the Transportation Improvement Program by the governing Metropolitan Planning Organization.



P.O. Box 270 Jefferson City, MO 65102

Construction contingency applied to construction cost in the year the project is awarded. Three percent project growth factor compounded annually is applied to right-of-way and construction costs in program years 2, 3, 4, and 5. STATE FISCAL YEAR PROJECT BUDGETING No inflation is applied to the Funding From Other Sources (FFOS) or Payments. 7/2021- 7/2022- 7/2023- 7/2024- 7/2025-Engineering includes PE costs, CE costs and R/W incidentals. 6/2022 6/2023 6/2024 6/2025 6/2026 Prior Prog. County: Lafavette Signal improvements at the intersection of Fairground Avenue and the intersection of Rte. Engineering: 5 21 MO 13 FF. \$224,000 Open Container funds. Route: Job No.: 3P3118E R/W: Length: 0.00 MPO: N Construction: 237 0 Fund Cat: Taking Care Of System AC-State: 211 State: 52 Local: FFOS: 224 0 0 Sec Cat: **Systems Operations** Awd Date: 2023 Anticipated Fed Cat: STBG Payments: 0 TIP#: Let With: Future Cost: **0** Estimate Total: Lafavette Slide repair from Rte. 224 to Delaware Street in Lexington. County: Engineering: 125 97 0 0 0 **SP 13** Route: 3S3209 Job No.: 0.28 MPO: N Length: Construction: 1.123 0 Fund Cat: Taking Care Of System AC-State: 976 State: 244 Local FFOS: **Systems Operations** Awd Date: Summer 21 Anticipated Fed Cat: Payments: TIP #: Let With: Future Cost: 0 Estimate Total: 1.345 County: Lafayette Pavement resurfacing and adding turn lanes from north of NW 435 Road to 0.5 mile 485 248 956 300 0 Engineering: MO 13 Route: south of I-70. Job No.: 4P2333 R/W: 0 515 0 11.55 MPO: N Length: 0 13,660 0 Construction: Fund Cat: Flexible & Other State: 3.136 Local: FFOS: 0 0 0 Awd Date: 2024 Anticipated Fed Cat: **NHPP** Sec Cat: System Expansion Payments: Let With: 3P3109 TIP#: **Future Cost: 0** Estimate Total: **16,164** Outside shoulder repair and resurfacing from Rte. 13 to Rte. Y. County: Lafavette 0 Engineering: 128 0 0 IS 70 Route: 313227 R/W: Job No.: Length: 13.24 MPO: N Construction: 1,452 Fund Cat: Taking Care Of System Fed: 1,422 State: 158 Local: FFOS: 0 0 0 Sec Cat: **Systems Operations** Awd Date: Winter 22 Anticipated Fed Cat: NHPP Payments: 0 0 Let With: TIP #: Future Cost: 0 Estimate Total: 1.580 Lafavette Pavement resurfacing, upgrade guardrail and shoulders westbound from Rte. Y to Rte. County: 5 5 5 24 298 Engineering: IS 70 Route: 0 4I3365B R/W: 0 Job No.: 13.24 MPO: N Length: Construction: 4,561 Fund Cat: Taking Care Of System Fed: **4.407** State: 491 Local: FFOS: 0 0 0 Awd Date: Sec Cat: Thin Lift Overlay 2026 Anticipated Fed Cat: NHPP 0 Payments: TIP #: Let With: Future Cost: 0 Estimate Total: 4,898

^{*} Subject to the approval of the Transportation Improvement Program by the governing Metropolitan Planning Organization.



P.O. Box 270 Jefferson City, MO 65102

Construction contingency applied to construction cost in the year the project is awarded. Three percent project growth factor compounded annually is applied to right-of-way and construction costs in program years 2, 3, 4, and 5. STATE FISCAL YEAR PROJECT BUDGETING No inflation is applied to the Funding From Other Sources (FFOS) or Payments. 7/2021- 7/2022- 7/2023- 7/2024- 7/2025-Engineering includes PE costs, CE costs and R/W incidentals. 6/2022 6/2023 6/2024 6/2025 6/2026 Prior Prog. County: Lafavette Pavement resurfacing on disconnected sections of westbound and eastbound I-70 outer Engineering: 40 303 0 OR 70 roads from 0.7 mile east of Salem Street to Rte. Y. Route: Job No.: 4S3394 R/W: Length: 60.19 MPO: N Construction: 4.093 0 Fund Cat: Taking Care Of System 888 AC-State: **3.548** State: Local: FFOS: 0 0 0 Sec Cat: **Preventive Maint** Awd Date: 2023 Anticipated Fed Cat: STBG Payments: 0 TIP#: Let With: Future Cost: 0 Estimate Total: 4,440 Lafavette Bridge replacement over Branch to City Lake between Airport Road and Country Club County: Engineering: 50 21 117 0 0 Route: RT AA Road. Project involves bridge Z0997. 3S3121 R/W: 10 Job No.: 0 0.10 MPO: N Length: Construction: 0 619 0 Fund Cat: Taking Care Of System Fed: 614 State: 153 Local FFOS: 0 Rehab And Reconst Awd Date: 2023 Anticipated Fed Cat: NHPP 0 Payments: TIP #: Let With: Future Cost: 0 Estimate Total: County: Lafayette Bridge replacement over I-70, 3.5 miles east of Higginsville. Project involves bridge 255 290 191 0 0 Engineering: RT T Route: A0099. Job No.: 3S3174 R/W: 0 0.06 MPO: N Length: 2,341 0 Construction: Fund Cat: Taking Care Of System AC-State: 2.258 State: Local: 0 0 FFOS: 0 Awd Date: 2023 Anticipated Fed Cat: STBG Sec Cat: Rehab And Reconst Payments: 0 TIP#: **Future Cost: 0** Estimate Total: **3,07** Let With: Bridge rehabilitation over I-70, 0.5 mile east of Alexander Road and 1.0 mile west of County: Lafavette 165 Engineering: 50 100 476 0 RT Ý Amber Road. Project involves bridge A0120. Route: 3S3162 R/W: 52 Job No.: Length: 0.14 MPO: N Construction: 0 4,251 AC-State: 3,944 Fund Cat: Taking Care Of System 985 State: Local: FFOS: 0 0 Sec Cat: Rehab And Reconst Awd Date: 2024 Anticipated Fed Cat: **STBG** Payments: 0 TIP#: Let With: Future Cost: 0 Estimate Total: 5.094 Pettis Bridge replacement over Basin Fork Creek 0.6 mile south of Dove Road and 0.7 mile County: 45 30 97 0 0 Engineering: Route: MO 127 north of Chaney Road. Project involves bridge X0439. 3S3154 R/W: 0 0 Job No.: 0.40 MPO: N Length: Construction: 888 Fund Cat: Taking Care Of System AC-State: 811 State: 204 Local: FFOS: 0 0 0 Anticipated Fed Cat: Sec Cat: Rehab And Reconst Awd Date: 2023 STBG 0 Payments: TIP #: Let With: 3P3164 Future Cost: 0 Estimate Total: 1,060

^{*} Subject to the approval of the Transportation Improvement Program by the governing Metropolitan Planning Organization.



TIP #:

Let With:

2022-2026 Highway and Bridge Construction Schedule

P.O. Box 270 Jefferson City, MO 65102

Construction contingency applied to construction cost in the year the project is awarded. Three percent project growth factor compounded annually is applied to right-of-way and construction costs in program years 2, 3, 4, and 5. No inflation is applied to the Funding From Other Sources (FFOS) or Payments.

STATE FISCAL YEAR PROJECT BUDGETING 7/2021- 7/2022- 7/2023- 7/2024- 7/2025-Engineering includes PE costs, CE costs and R/W incidentals. 6/2022 6/2023 6/2024 6/2025 6/2026 **Prior Prog** Add J-turns at Rte. 127. \$559,000 Open Container funds. County: Pettis 56 279 0 Engineering: US 50 Route: Job No.: 3P3078 R/W: 20 Length: 2.34 MPO: N Construction: 1,869 0 0 Fund Cat: Safety Fed: 1.951 State: **217** Local: FFOS: 559 0 0 0 Sec Cat: Safety Awd Date: Spring 22 Anticipated Fed Cat: Safety Let With: Payments: 0 TIP#: 0 Estimate Total: 2,224 Future Cost: **Pettis** Bridge rehabilitation, paving, grading, drainage, guardrail and pavement markings over County: Engineering: 10 50 50 20 20 294 Muddy Creek, 0.5 mile east of Rte, MM and 1.7 miles west of Main Street, Project Route: **US 50** 3P3205 involves bridge A2663. R/W: 0 0 0 Job No.: 0.20 MPO: N Length: Construction: 0 0 4,652 Fund Cat: Taking Care Of System Fed: 4,069 State: 1,017 Local FFOS: 0 0 Rehab And Reconst Awd Date: 2026 Anticipated Fed Cat: NHPP 0 Payments: TIP #: Let With: Future Cost: 0 Estimate Total: 5.096 **Pettis** Bridge replacement over South Flat Creek 0.1 mile east of Bennet Road and 1.0 mile west County: 100 152 0 30 0 Engineering: MO 52 Route: of Rte. E. Project involves bridge H0881. Job No.: 3P3164 R/W: 5 0 1.12 MPO: N Length: 954 0 Construction: Fund Cat: Taking Care Of System AC-State: State: Local: 0 0 FFOS: 0 Awd Date: 2023 Anticipated Fed Cat: STBG Sec Cat: Rehab And Reconst Payments: Let With: 3S3154 Future Cost: TIP#: 0 Estimate Total: 1,241 Bridge rehabilitation, guardrail, and payement resurfacing over Muddy Creek, 0.2 mile County: **Pettis** 10 40 Engineering: 30 160 0 **US 65** north of John Road and 0.3 mile north of Smelser Road. Project involves bridge A3040. Route: 3P3203 R/W: Job No.: 0 Length: 1.14 MPO: N Construction: 2,164 Fund Cat: Taking Care Of System Fed: 1,915 State: 479 Local: FFOS: 0 0 Sec Cat: Rehab And Reconst Awd Date: 2024 Anticipated Fed Cat: **NHPP** Payments: 0 0 TIP#: Let With: Future Cost: **0** Estimate Total: **2.40**4 Pettis Bridge replacement southbound only over Turkey Creek, 0.1 mile south of John Road and County: 10 15 15 15 132 Engineering: Route: US 65 1.2 miles north of Smelser Road. Project involves bridge A0808. 3P3206 R/W: 0 0 Job No.: 0.20 MPO: N Length: Construction: 1,940 Fund Cat: Taking Care Of System Fed: **1.694** State: 423 Local: FFOS: 0 0 0 Sec Cat: Rehab And Reconst Awd Date: 2025 Anticipated Fed Cat: NHPP 0 Payments:

0 Estimate Total: 2,127

Future Cost:

Apr-19-2021 Section 4 - 5 District Kansas City

^{*} Subject to the approval of the Transportation Improvement Program by the governing Metropolitan Planning Organization.



P.O. Box 270 Jefferson City, MO 65102

Construction contingency applied to construction cost in the year the project is awarded. Three percent project growth factor compounded annually is applied to right-of-way and construction costs in program years 2, 3, 4, and 5. STATE FISCAL YEAR PROJECT BUDGETING No inflation is applied to the Funding From Other Sources (FFOS) or Payments. 7/2021- 7/2022-7/2023- 7/2024- 7/2025-Engineering includes PE costs, CE costs and R/W incidentals. 6/2022 Prior Prog. 6/2023 6/2024 6/2025 6/2026 Bridge rehabilitation over Lake Creek, 0.1 mile south of Rte. V and 0.6 mile north of Echo County: Pettis Engineering: 10 50 60 96 RT M Road. Project involves bridge X0340. Route: Job No.: 383204 R/W: Length: 0.20 MPO: N Construction: 0 1,168 0 Fund Cat: Taking Care Of System Fed: 1.099 State: 275 Local: FFOS: 0 A 0 Sec Cat: Rehab And Reconst Awd Date: 2024 Anticipated Fed Cat: NHPP 0 Estimate Total: 1,384 Payments: 0 TIP#: Let With: Future Cost: **Pettis** Pavement resurfacing from Rte. 50 to Lamms Lane. County: Engineering: 15 19 0 0 0 Route: RT TT 3S3151 Job No.: 2.99 MPO: N Length: Construction: 233 0 0 Fund Cat: Taking Care Of System AC-State: 201 State: 51 Local FFOS: Low Type Resurfacing Awd Date: Fall 21 Anticipated Fed Cat: STBG 0 Payments: TIP #: Let With: 3S3170, 3S3165 Future Cost: 0 Estimate Total: Pettis Pavement resurfacing from 28th Street to Rte. V in Sedalia. County: 15 0 70 0 0 Engineering: RT U Route: Job No.: 3S3165 R/W: 8.00 MPO: N Length: 916 0 0 Construction: Fund Cat: Taking Care Of System AC-State: State: Local: 0 0 FFOS: 0 0 Awd Date: Anticipated Fed Cat: **STBG** Fall 21 Sec Cat: Low Type Resurfacing Payments: 0 TIP#: Let With: 3S3151, 3S3170 **Future Cost:** 0 Estimate Total: 1,001 Pavement resurfacing from Rte. V to the Benton County line. County: Pettis 15 Engineering: 26 0 0 0 RT U Route: 3S3170 R/W: Job No.: Length: 2.99 MPO: N Construction: 328 AC-State: Fund Cat: Taking Care Of System 282 72 State: Local: FFOS: 0 0 0 Low Type Resurfacing Anticipated Fed Cat: Sec Cat: Awd Date: Fall 21 STBG Payments: 0 Let With: 3S3151, 3S3165 TIP #: Future Cost: **0** Estimate Total: Rav Bridge replacement over Crooked River, 0.8 mile east of Ouarry Road and 0.2 mile west County: 10 81 236 0 0 Engineering: MO 10 Route: of West 118th Street. Project involves bridge G0949. 3P3198 R/W: 0 Job No.: 1 0.04 MPO: N Length: Construction: 1,252 Fund Cat: Taking Care Of System Fed: 1.256 State: 314 Local: FFOS: 0 0 0 Sec Cat: Rehab And Reconst Awd Date: 2023 Anticipated Fed Cat: NHPP 0 Payments: TIP #: Let With: Future Cost: 0 Estimate Total: 1,580

^{*} Subject to the approval of the Transportation Improvement Program by the governing Metropolitan Planning Organization.



P.O. Box 270 Jefferson City, MO 65102

Construction contingency applied to construction cost in the year the project is awarded. Three percent project growth factor compounded annually is applied to right-of-way and construction costs in program years 2, 3, 4, and 5. STATE FISCAL YEAR PROJECT BUDGETING No inflation is applied to the Funding From Other Sources (FFOS) or Payments. 7/2021- 7/2022-7/2023- 7/2024- 7/2025-Engineering includes PE costs, CE costs and R/W incidentals. 6/2022 6/2023 6/2025 6/2026 **Prior Prog** 6/2024 County: Rav Pavement resurfacing, guardrail and pavement repair from Caldwell County line to Black Engineering: 163 50 25 478 MO 13 Route: Job No.: 3P3108 R/W: Length: 17.50 MPO: N Construction: 0 7,084 0 Fund Cat: Taking Care Of System Fed: **6.109** State: 1.528 Local: FFOS: 0 0 0 Sec Cat: **Preventive Maint** Awd Date: 2024 Anticipated Fed Cat: NHPP Payments: 0 TIP#: Let With: Future Cost: 0 Estimate Total: 7,800 Rav Pavement resurfacing, pavement repair, sidewalks and ADA ramps from Black Diamond County: Engineering: 5 5 40 0 MO 13 Route: Street to Walmart Avenue. 3P3108B 0 0 Job No.: 1.31 MPO: N Length: 599 Construction: 0 0 Fund Cat: Taking Care Of System 519 State: 130 Fed: Local FFOS: 0 Preventive Maint Awd Date: 2024 Anticipated Fed Cat: NHPP 0 Payments: TIP #: Let With: Future Cost: 0 Estimate Total: Ray Pavement resurfacing from Clay County line to 0.3 mile west of Pendleton Road. County: 15 0 50 75 0 Engineering: MO 210 Route: Job No.: 3S3166 R/W: 0 2.90 MPO: N Length: 948 0 Construction: Fund Cat: Taking Care Of System AC-State: State: 215 Local: 0 0 FFOS: 0 Awd Date: Fall 22 Anticipated Fed Cat: **STBG** Sec Cat: Thin Lift Overlay Payments: 0 0 Let With: 4S3337 TIP#: **Future Cost:** 0 Estimate Total: 1,088 Ray Bridge replacement over Panther Creek, 30 feet west of Triple Springs Road. Project County: 15 Engineering: 50 50 45 85 RT T involves bridge S0700. Route: 3S3178 R/W: Job No.: 0 5 Length: 0.08 MPO: N Construction: 563 AC-State: Fund Cat: Taking Care Of System 638 State: 160 Local: FFOS: 0 0 0 Sec Cat: Rehab And Reconst Awd Date: 2025 Anticipated Fed Cat: STBG Payments: 0 TIP#: Let With: Future Cost: **0** Estimate Total: Saline Bridge replacement over Robertson Creek 0.3 mile south of 257th and 1.0 mile north of County: 15 45 91 0 0 Engineering: Route: MO 127 245th Road. Project involves bridge T0068. 3S3163 R/W: 5 0 Job No.: 0.09 MPO: N Length: Construction: 718 Fund Cat: Taking Care Of System AC-State: 686 State: 173 Local: FFOS: 0 0 0 Sec Cat: Rehab And Reconst Awd Date: 2023 Anticipated Fed Cat: STBG 0 Payments: TIP #: Let With: 3S3155 Future Cost: 0 Estimate Total:

^{*} Subject to the approval of the Transportation Improvement Program by the governing Metropolitan Planning Organization.

0

0

0

0

0

0

0

158

1,915

0

0

0

0

0

0

0

0



TIP#:

County:

Job No.: Length:

Sec Cat:

TIP #:

County:

Job No.:

Length:

Sec Cat:

TIP #:

Route:

Route:

Saline

US 65

3P3181

Fund Cat: Flexible & Other

Saline

US 65

3P3182

Fund Cat: Taking Care Of System

Preventive Maint

3.66

System Expansion

0.91

Let With:

Let With:

Let With:

MPO: N

MPO: N

Awd Date:

Awd Date:

2022-2026 Highway and Bridge Construction Schedule

Future Cost:

Future Cost:

Anticipated Fed Cat:

Future Cost:

Pavement resurfacing, pedestrian facility upgrades, guardrail upgrades and pavement

Fed: 1,059

Anticipated Fed Cat:

AC-State: 1.689

State:

State:

423

Relocate crossover at 116th Trail and extend north and south outer roads from I-70 to

110th Road. \$1,368,117 Saline County and \$788,130 Cost Share funds.

P.O. Box 270 Jefferson City, MO 65102

Three percent project growth factor compounded annually is applied to right-of-way and construction costs in program years 2, 3, 4, and 5. STATE FISCAL YEAR PROJECT BUDGETING No inflation is applied to the Funding From Other Sources (FFOS) or Payments. 7/2021- 7/2022- 7/2023- 7/2024- 7/2025-Engineering includes PE costs, CE costs and R/W incidentals. 6/2022 6/2024 6/2025 6/2026 Prior Prog. 6/2023 County: Saline Pavement resurfacing, pedestrian facility upgrades, guardrail upgrades and pavement 45 150 380 0 Engineering: **US 65** repair from east of Rte. 24 to Rte. 240 in Marshall. Route: Job No.: 3P3112 R/W: Length: 17.19 MPO: N Construction: 5,559 0 Fund Cat: Taking Care Of System Fed: **4.871** State: 1.218 Local: FFOS: 0 0 0 **NHPP** Sec Cat: Low Type Resurfacing Awd Date: 2023 Anticipated Fed Cat: Payments: 0 TIP#: Let With: Future Cost: 0 Estimate Total: 6.134 Saline Upgrading pedestrian facilities to comply with the ADA Transition Plan at two locations County: Engineering: 7 33 0 0 Route: **US 65** from Pine Street to Rose Street in Malta Bend and from 0.1 mile east of Crescent Drive to 3P3112B 0.1 mile west of Murray Avenue. \$299,000 Statewide Transportation Alternatives funds. R/W: 0 Job No.: 0.45 MPO: N Length: Construction: 0 384 0 Fund Cat: Taking Care Of System 341 State: Local Fed: FFOS: 299 Low Type Resurfacing Awd Date: 2023 Anticipated Fed Cat: NHPP 0 Payments: TIP #: Let With: 3P3199B Future Cost: 0 Estimate Total: County: Saline Add intersection turn lane at Morrow Street in Marshall. \$535,000 Open Container funds. 35 3 0 68 0 Engineering: **US 65** Route: Job No.: 3P3168 R/W: 0 0.33 Length: MPO: N 574 0 Construction: Fund Cat: Safety State: Local: 0 535 0 FFOS: 0 2023 Anticipated Fed Cat: Sec Cat: Awd Date: Safety Safety

0 Estimate Total:

Local: 1,368

NHPP

0 Estimate Total: **2.773**

Local:

STBG

0 Estimate Total: 2,132

Payments:

R/W:

FFOS:

R/W:

FFOS:

Payments:

Payments:

Engineering:

Construction:

Engineering:

Construction:

239

39

20

339

2,156

2,156

39

0

* Subject to the approval of the Transportation Improvement Program by the governing Metropolitan Planning Organization.

2023

Spring 22

repair from Rte. 240 to 0.3 mile north of Bus. 65 in Marshall.

Apr-19-2021 Section 4 - 8 District Kansas City



Length:

Sec Cat:

TIP #:

County:

Job No.:

Length:

Sec Cat:

TIP #:

Route:

11.81

Saline

RT K

0.12

3S3123

Fund Cat: Taking Care Of System

Rehab And Reconst

Fund Cat: Taking Care Of System

Low Type Resurfacing

MPO: N

Let With: 3S3171

MPO: N

Let With:

Awd Date:

Awd Date:

EE. Project involves bridge A0128.

2022-2026 Highway and Bridge Construction Schedule

AC-State: 1,150

Fed: **2.535**

Anticipated Fed Cat:

Future Cost:

Anticipated Fed Cat:

Future Cost:

Bridge replacement and ramp redesign over I-70, 0.1 mile south of 126th Road off of Rte

P.O. Box 270 Jefferson City, MO 65102

Construction contingency applied to construction cost in the year the project is awarded. Three percent project growth factor compounded annually is applied to right-of-way and construction costs in program years 2, 3, 4, and 5. STATE FISCAL YEAR PROJECT BUDGETING No inflation is applied to the Funding From Other Sources (FFOS) or Payments. 7/2021- 7/2022-7/2023- 7/2024- 7/2025-Engineering includes PE costs, CE costs and R/W incidentals. 6/2022 6/2025 **Prior Prog** 6/2023 6/2024 6/2026 County: Saline Pavement resurfacing westbound from Cooper County line to bridge over Blackwater 155 50 50 50 682 Engineering: IS 70 Route: Job No.: 413366 R/W: Length: 9.56 MPO: N Construction: 0 0 4,706 Fund Cat: Taking Care Of System Fed: **4.984** State: 554 Local: FFOS: 0 A 0 Sec Cat: Thin Lift Overlay Awd Date: 2025 Anticipated Fed Cat: NHPP Payments: 0 TIP#: Let With: Future Cost: 0 Estimate Total: 5,693 Saline Pavement resurfacing eastbound from bridge over Blackwater River to Cooper County County: Engineering: 10 10 308 0 Route: IS 70 line. 4I3366B 0 0 0 Job No.: 9.55 MPO: N Length: Construction: 0 0 4,614 0 Fund Cat: Taking Care Of System Fed: 4,448 State: 494 Local FFOS: 0 Thin Lift Overlay Awd Date: 2024 Anticipated Fed Cat: NHPP 0 Payments: TIP #: Let With: Future Cost: 0 Estimate Total: Saline Bridge replacement over Salt Branch Creek, 1.4 miles south of 230th Road and 0.7 mile County: 15 0 35 56 0 Engineering: RT EE north of Rte. 20. Project involves bridge N0100. Route: Job No.: 3S3155 R/W: 5 0 0.10 MPO: N Length: 697 0 Construction: Fund Cat: Taking Care Of System AC-State: State: Local: 0 FFOS: 0 0 Awd Date: 2023 Anticipated Fed Cat: **STBG** Sec Cat: Rehab And Reconst Payments: 0 Let With: 3S3163 TIP#: Future Cost: **0** Estimate Total: County: Saline Pavement resurfacing from Rte. 65 to Oleander Avenue. 15 0 Engineering: 194 0 0 RT H Route: 3S3148 Job No.: R/W:

288

634

Local:

Local:

NHPP

0 Estimate Total: 3,365

0 Estimate Total: 1.453

STBG

State:

State:

Construction:

FFOS:

R/W:

FFOS:

Payments:

Payments:

Engineering:

Construction:

1,244

95

0

196

0

0

0

0

0

343

2,731

0

0

0

2023

Fall 21

Apr-19-2021 Section 4 - 9 District Kansas City

0

0

^{*} Subject to the approval of the Transportation Improvement Program by the governing Metropolitan Planning Organization.



P.O. Box 270 Jefferson City, MO 65102

Construction contingency applied to construction cost in the year the project is awarded. Three percent project growth factor compounded annually is applied to right-of-way and construction costs in program years 2, 3, 4, and 5. STATE FISCAL YEAR PROJECT BUDGETING No inflation is applied to the Funding From Other Sources (FFOS) or Payments. 7/2021- 7/2022- 7/2023- 7/2024- 7/2025-Engineering includes PE costs, CE costs and R/W incidentals. 6/2022 6/2024 Prior Prog. 6/2023 6/2025 6/2026 County: Saline Pavement resurfacing from Odell Avenue to 197th Trail in Marshall. 15 39 0 Engineering: RT WW Route: Job No.: 3S3171 R/W: Length: 3.43 MPO: N Construction: 487 0 0 Fund Cat: Taking Care Of System AC-State: 421 State: 105 Local: FFOS: 0 0 0 Sec Cat: Low Type Resurfacing Awd Date: Fall 21 Anticipated Fed Cat: STBG Payments: 0 TIP#: Let With: 3S3148 **0** Estimate Total: Future Cost: Various Job Order Contracting for guard cable and guardrail repair at various locations in the County: Engineering: 10 28 0 0 Route: Various rural Kansas City District. 3I3103 0 Job No.: 0.00 MPO: N Length: Construction: 2,060 0 Fund Cat: Taking Care Of System AC-State: 1,671 State: 418 Local FFOS: 0 **Routine Maintenance** Awd Date: 2023 Anticipated Fed Cat: STBG 0 Payments: TIP #: Let With: Future Cost: 0 Estimate Total: Various Asphalt pavement repair at various locations on major routes and interstates in the rural County: 10 0 0 40 0 Engineering: Various Kansas City District. Route: Job No.: 3P3099 R/W: 0.00 MPO: N Length: 1,520 0 Construction: Fund Cat: Taking Care Of System AC-State: 1.248 State: Local: 0 0 FFOS: 0 Awd Date: Anticipated Fed Cat: **STBG** Sec Cat: **Preventive Maint** Spring 22 Payments: 0 0 Estimate Total: 1,570 TIP#: Future Cost: Let With: On-call work zone enforcement at various locations in the rural Kansas City District. County: Various Engineering: 1 0 0 0 Various \$13,000 Open Container funds. Route: 3P3102 R/W: Job No.: Length: 0.00 MPO: N Construction: Fund Cat: Safety Local: FFOS: 13 0 0 Sec Cat: Safety Awd Date: N/A Anticipated Fed Cat: Safety Payments: 14 0 TIP#: Let With: Future Cost: **0** Estimate Total: Various Upgrade pedestrian facilities to comply with the ADA Transition Plan at various locations County: 1 46 0 0 Engineering: in the rural Kansas City District. \$523,000 Statewide Transportation Alternatives funds. Route: Various 3P3202 R/W: 0 Job No.: 0.00 MPO: N Length: Construction: 675 Fund Cat: Taking Care Of System AC-State: 578 State: 144 Local: FFOS: 523 0 0 Sec Cat: N- Ada Trans Awd Date: 2023 Anticipated Fed Cat: STBG 0 Payments: TIP #: Let With: Future Cost: 0 Estimate Total:

^{*} Subject to the approval of the Transportation Improvement Program by the governing Metropolitan Planning Organization.





P.O. Box 270 Jefferson City, MO 65102

Construction contingency applied to construction cost in the year the project is awarded. Three percent project growth factor compounded annually is applied to right-of-way and construction costs in program years 2, 3, 4, and 5. STATE FISCAL YEAR PROJECT BUDGETING No inflation is applied to the Funding From Other Sources (FFOS) or Payments. 7/2021- 7/2022- 7/2023- 7/2024- 7/2025-Engineering includes PE costs, CE costs and R/W incidentals. 6/2022 6/2023 6/2024 6/2025 6/2026 Prior Prog. County: Various On-call work zone enforcement at various locations in the rural Kansas City District. Engineering: Various Route: 3P3221 Job No.: R/W: Length: 0.00MPO: N Construction: 0 Fund Cat: Safety Local: FFOS: 0 0 0 Sec Cat: Safety Awd Date: N/A Anticipated Fed Cat: Safety Let With: Payments: 14 TIP #: Future Cost: 0 Estimate Total: Various On-call work zone enforcement at various locations in the rural Kansas City District. County: Engineering: 0 1 0 Route: Various 3P3226 Job No.: R/W: 0.00MPO: N Length: Construction: 0 0 Fund Cat: Safety Local FFOS: Sec Cat: Safety Awd Date: Anticipated Fed Cat: Safety Payments: 0 14 TIP #: Let With: Future Cost: 0 Estimate Total: Various Payback beginning in SFY 2008 for Safe and Sound bridges in rural Kansas City District. County: 0 0 0 Engineering: Various Route: 5B0800R Job No.: R/W: 150 0.00MPO: N Length: 0 Construction: Fund Cat: Taking Care Of System State: 28.825 Sec Cat: Rehab And Reconst Awd Date: Anticipated Fed Cat: 150 0 0 FFOS: 25,001 - Estimate Total: 89,752 TIP #: Let With: Future Cost: Payments: 60,777 5,765 5,765 5,765 5,765 5,765

^{*} Subject to the approval of the Transportation Improvement Program by the governing Metropolitan Planning Organization.

Apr-19-2021 Section 4 - 11 District Kansas City





P.O. Box 270 Jefferson City, MO 65102

Construction contingency applied to construction cost in the year the project is awarded. Three percent project growth factor compounded annually is applied to right-of-way and construction costs in program years 2, 3, 4, and 5.

No inflation is applied to the Funding From Other Sources (FFOS) or Payments.

Engineering includes PE costs, CE costs and R/W incidentals.

	STA	UDGETING	G .			
	Prior	7/2021-	7/2022-	7/2023-	7/2024-	7/2025-
	Prog.	6/2022	6/2023	6/2024	6/2025	6/2026
FFOS:	150	2,728	1,581	780	0	0
Total R/W:	189	88	572	5	0	0
Total Construction:	0	24,682	31,253	34,829	7,209	9,213
Paybacks:	60,777	5,779	5,779	5,779	5,765	5,765
Sub-Total:	60,966	30,549	37,604	40,613	12,974	14,978
Total Engineering:	2,883	4,035	3,619	2,775	943	592
Grand Total:	63,849	34,584	41,223	43,388	13,917	15,570
	_	2022	2023	2024	2025	2026
	State	10,711	12,757	12,650	6,854	7,240
	AC-State	7,758	15,433	3,822	518	0
	Local	1,368	0	0	0	0
Sul	o-total State	19,837	28,190	16,472	7,372	7,240
Federal						
Sub-t	otal Federal	14,747	13,033	26,916	6,545	8,330
G	rand Total	34,584	41,223	43,388	13,917	15,570

Project Count: 53

^{*} Subject to the approval of the Transportation Improvement Program by the governing Metropolitan Planning Organization. Apr-19-2021 Section 4 - 1 **District Kansas City**

District Program Summary Kansas City (Rural) (Dollars in Millions)

Amounts include construction and right of way, excludes engineering.

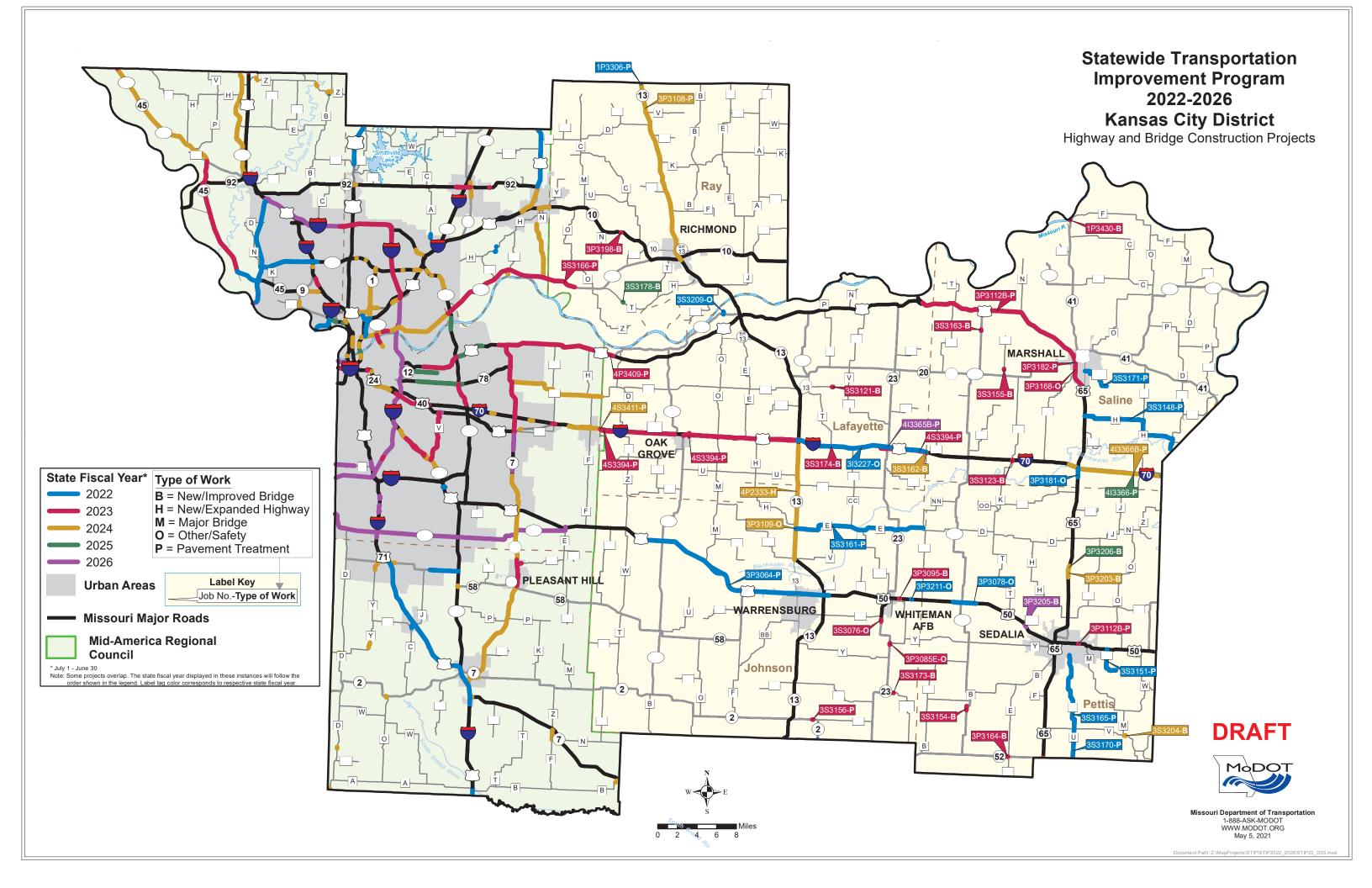
State Fiscal Year	2022	2023	2024	2025	2026
Statewide Interstate And Major Bridge - Available					
Statewide Interstate And Major Bridge - FFOS	0.000	0.000	0.000	0.000	0.000
Statewide Interstate And Major Bridge - Fund Transfers	0.000	0.000	0.000	0.000	0.000
Statewide Interstate And Major Bridge - Carryover	-0.800	0.000	0.000	0.000	0.000
Award and Completed Project Adjustments	0.000	0.000	0.000	0.000	0.000
Statewide Interstate And Major Bridge - Total Available	-0.800	0.000	0.000	0.000	0.000
Statewide Interstate And Major Bridge - Programmed	0.000	0.000	0.000	0.000	0.000
Safety - Available	0.967	0.995	1.068	1.068	1.068
Safety - FFOS	0.572	0.535	0.780	0.000	0.000
Safety - Fund Transfers	-0.668	0.000	0.000	0.000	0.000
Safety - Carryover	-0.249	0.000	0.000	0.000	0.000
Award and Completed Project Adjustments	-0.634	-0.021	-0.054	0.016	0.000
Safety - Total Available	-0.012	1.509	1.794	1.084	1.068
Safety - Programmed	1.914	0.863	1.303	0.000	0.000
Taking Care Of System - Available	21.259	21.844	24.932	25.680	26.451
Taking Care Of System - FFOS	0.000	1.046	0.000	0.000	0.000
Taking Care Of System - Fund Transfers	0.005	0.000	0.000	-1.270	0.000
Taking Care Of System - Carryover	-3.563	0.000	0.000	0.000	0.000
Award and Completed Project Adjustments	4.455	1.568	-0.488	-1.261	0.000
Taking Care Of System - Total Available	22.156	24.458	24.444	23.149	26.451
Taking Care Of System - Programmed	15.485	36.224	25.651	12.974	14.977
Flexible & Other - Available	2456	0.000	0.000	0.000	0.000
Flexible & Other - FFOS	2.156	0.000	0.000	0.000	0.000
Flexible & Other - Fund Transfers	10.994	0.500	12.876	0.000	0.000
Flexible & Other - Carryover	-4.235	0.000	0.000	0.000	0.000
Award and Completed Project Adjustments	0.000	0.000	0.000	0.000	0.000
Flexible & Other - Total Available	8.915	0.500	12.876	0.000	0.000
Flexible & Other - Programmed	13.150	0.515	13.660	0.000	0.000
Statewide Safety - Available					
Statewide Safety - FFOS	0.000	0.000	0.000	0.000	0.000
Statewide Safety - Fund Transfers	-0.065	0.000	0.000	0.000	0.000
Statewide Safety - Carryover	-0.005	0.000	0.000	0.000	0.000
Award and Completed Project Adjustments	0.000	0.000	0.000	0.000	0.000
Statewide Safety - Total Available	-0.070	0.000	0.000	0.000	0.000
Statewide Safety - Programmed	0.000	0.000	0.000	0.000	0.000
Statewide Major Projects & Emerging Needs - Available	0.000	0.000	0.000	0.000	0.000
Statewide Major Projects & Emerging Needs - FFOS	0.000	0.000	0.000	0.000	0.000
Statewide Major Projects & Emerging Needs - Fund Transfers	0.000	0.000	0.000	0.000	0.000
Statewide Major Projects & Emerging Needs - Carryover	1.230	0.000	0.000	0.000	0.000
Award and Completed Project Adjustments	0.000	0.000	0.000	0.000	0.000
Statewide Major Projects & Emerging Needs - Total Available	1.230	0.000	0.000	0.000	0.000
Statewide Major Projects & Emerging Needs - Programmed	0.000	0.000	0.000	0.000	0.000
Statewide Amendment 3 - Available	0.000	0.000	0.000	0.000	0.000
Statewide Amendment 3 - FFOS	0.000	0.000	0.000	0.000	0.000
Statewide Amendment 3 - Fund Transfers	0.000	0.000	0.000	0.000	0.000
Statewide Amendment 3 - Carryover	-3.856	0.000	0.000	0.000	0.000
Award and Completed Project Adjustments Statewide Amendment 3 - Total Available	0.000 -3.856	0.000	0.000	0.000	0.000
State-made Afficial menter 5 - Total Available	-5.050	0.000	0.000	0.000	0.000
Statewide Amendment 3 - Programmed	0.000	0.000	0.000	0.000	0.000

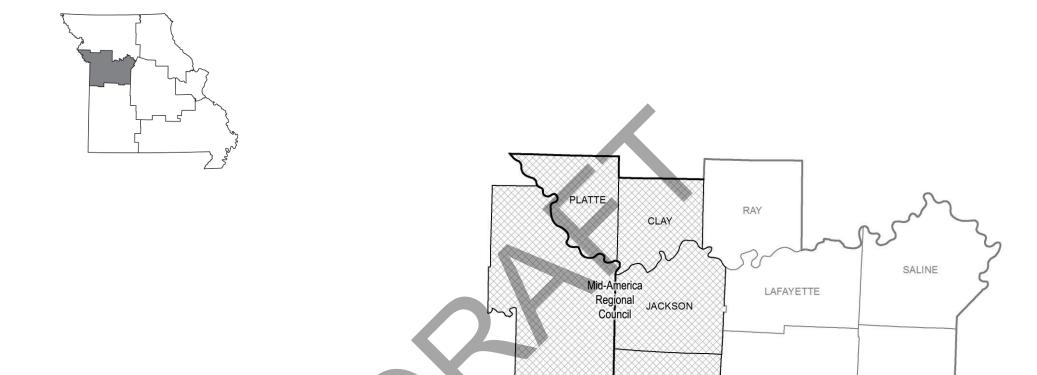
District Program Summary Kansas City (Rural) (Dollars in Millions)

Amounts include construction and right of way, excludes engineering.

Total Categorized Funding Available by SFY	27.563	26.467	39.114	24.233	27.519
Total Flexible Funds Available	-0.824	8.389	3.778	5.178	7.431
Adjustments	3.821	1.547	-0.542	-1.245	0.000
Carryovers	-11.478				
Total Available by SFY	26.739	34.856	42.892	29.411	34.950
Total Programmed by SFY	30.549	37.602	40.614	12.974	14.977







JOHNSON

CASS


PETTIS

MoDOT's Kansas City District

TMA: Mid-America Regional Council

(Note: The following MoDOT projects are located inside the Mid-America Regional Council planning area boundary.)

PROJECT DESCRIPTION KEY







MO 291

4P3488

MPO: Y

MPO: Y

MPO: Y

MPO: Y

MPO: Y

Let With: 4P3468

Let With:

Let With:

Let With:

Let With:

Awd Date:

Awd Date:

Awd Date:

Awd Date:

Awd Date:

0.15

Safety

Cass

IS 49 4I3332

18.80

Cass

0.72

Cass

0.03

Cass

0.20

OR 49

4S3449

Fund Cat: Taking Care Of System

Rehab And Reconst

OR 49

4S3444

Fund Cat: Taking Care Of System

Rehab And Reconst

OR 49

4S3399

Fund Cat: Taking Care Of System

Rehab And Reconst

Fund Cat: Taking Care Of System

Thin Lift Overlay

Fund Cat: Safety

County:

Route: Job No.:

Length:

Sec Cat:

County:

Job No.:

Length:

TIP #:

County:

Route: Job No.:

Length:

Sec Cat:

County:

Job No.:

Length:

Sec Cat:

TIP#:

County:

Job No.:

Length:

Sec Cat:

TIP #:

Route:

Route:

TIP#:

Route:

TIP#:

2022-2026 Highway and Bridge Construction Schedule

Fed: 2.526

Fed: **8,916**

Anticipated Fed Cat:

Anticipated Fed Cat:

Future Cost:

Future Cost:

AC-State:

Future Cost:

Anticipated Fed Cat:

Future Cost:

Fed:

Anticipated Fed Cat:

Future Cost:

501

Bridge rehabilitation over East Fork Creek, 0.6 mile east of Overpass Road and 0.6 mile

Fed: 1,000

Anticipated Fed Cat:

Bridge replacement over Grand River, 1.2 miles north of Miller Road and 0.1 mile south

Payment to the City of Belton for outer road improvements on the east outer road from

155th Street to Hill Street and 162nd Street to 163rd Street, \$976,813 Cost Share funds.

281

991

Local:

Safety

Local

Local:

STBG

Local:

NHPP

Local:

NHPP

Payments:

0 Estimate Total: 1.259

0 Estimate Total:

249

126

0 Estimate Total:

0 Estimate Total: 9.987

NHPP

0 Estimate Total: 2,81

State:

State:

State:

State:

State:

P.O. Box 270 Jefferson City, MO 65102

Construction contingency applied to construction cost in the year the project is awarded.

Three percent project growth factor compounded annually is applied to right-of-way and construction costs in program years 2, 3, 4, and 5.

No inflation is applied to the Funding From Other Sources (FFOS) or Payments.

Engineering includes PE costs, CE costs and R/W incidentals.

2024

Winter 22

N/A

2023

east of Indian Springs Road. Project involves bridge A2293.

of 237th Street. Project involves bridge G0484.

Add roundabout at Rte. 58 south junction. \$2,106,000 Open Container funds.

Pavement resurfacing from 163rd Street to 0.2 mile north of 283rd Street.

STATE FISCAL YEAR PROJECT BUDGETING 7/2021- 7/2022-7/2023- 7/2024- 7/2025-6/2022 Prior Prog. 6/2023 6/2024 6/2025 6/2026 13 205 345 Engineering: R/W: 10 Construction: 0 2,234 0 FFOS: 0 2,106 0 Payments: 0 Engineering: 80 725 0 0 0 R/W: 0 Construction: 9,182 0 FFOS: 0 0 Payments: 11 0 0 0 Engineering: R/W: 977 0 Construction: 977 0 0 0 FFOS: Payments: 0 10 Engineering: 6 132 0 0 5 R/W: 0 Construction: 1.106 FFOS: 0 0 0 Payments: 0 5 10 53 0 0 Engineering: R/W: 0 Construction: 568 FFOS: 0 0 0

0

2023

^{*} Subject to the approval of the Transportation Improvement Program by the governing Metropolitan Planning Organization.

STATE FISCAL YEAR PROJECT BUDGETING



2022-2026 Highway and Bridge Construction Schedule

P.O. Box 270 Jefferson City, MO 65102

Construction contingency applied to construction cost in the year the project is awarded. Three percent project growth factor compounded annually is applied to right-of-way and construction costs in program years 2, 3, 4, and 5.

	is applied to the Funding From Other Sources (FFOS) or Payments. includes PE costs, CE costs and R/W incidentals.	Prior Prog.	7/2021- 6/2022	7/2022- 6/2023	7/2023- 6/2024	7/2024- 6/2025	7/2025- 6/2026	
County: Route: Job No.:	Cass Upgrade pedestrian facilities to comply with the ADA Transition Plan at various locations MO 58 in Cass County. \$754,000 Statewide Transportation Alternatives funds. 4P3268D	Engineering:	0	5	125 30	203	0	
Length:	4.19 MPO: Y		0	Ů		v	0	
Fund Cat:	Taking Care Of System AC-State: 1,066 State: 267 Local: 0	Construction:	0	0	0	970	0	
Sec Cat:	N- Ada Trans Awd Date: 2024 Anticipated Fed Cat: STBG	FFOS:	0	0	23	731	0	
TIP #:	Let With: Future Cost: 0 Estimate Total: 1,333	Payments:	0	0	0	0	0	
County:	Cass Add roundabout at Prairie Road.	Engineering:	382	143	0	0	0	
Route: Job No.:	MO 58 4S3272	R/W:	15	0	0	0	0	
Length:	0.70 MPO: Y	Y	0	v	0	0	0	
Fund Cat:	Safety Fed: 2,086 State: 232 Local: 0	Construction:	0					
Sec Cat:	Safety Awd Date: Fall 21 Anticipated Fed Cat: Safety	FFOS:	0	0	0	0	0	
TIP#:	Let With: 4S3273 Future Cost: 0 Estimate Total: 2,715	Payments:	0	0	0	0	0	
County:	Cass Add roundabout at Ward Road, turn lanes and signal upgrades at Rte. 291 and Rte. 58	Engineering:	407	227	0	0	0	
Route: Job No.:	MO 58 and resurface 0.1 mile east of Prairie Road to Rte. 291. 483273	R/W:	22	0	0	0	0	
	2.41 MPO: Y	Construction:	0	3,391	0	0	0	
Fund Cat:	Safety Fed: 3,256 State: 362 Local: 0	ŀ	0					
Sec Cat:	Safety Awd Date: Fall 21 Anticipated Fed Cat: Safety	FFOS:	U	0	0	0	0	
TIP#:	Let With: 4S3272 Future Cost: 0 Estimate Total: 4,047	Payments:	0	0	0	0	0	
County:	Cass Payment to Belton to modify intersection configuration and add pedestrian trail from I-49	Engineering:	5	10	0	0	0	
Route: Job No.:	MO 58 to west of Powell Parkway. \$1,023,690 Cost Share funds. 4S3483	R/W:	0	0	0	0	0	
Length:	0.14 MPO: Y	Construction:	0	1,024	0	0	0	
Fund Cat:	Taking Care Of System AC-State: 827 State: 207 Local: 0	_	0					
Sec Cat:	Systems Operations Awd Date: N/A Anticipated Fed Cat: STBG	FFOS:	0	1,024	0	0	0	
TIP #:	Let With: Future Cost: 0 Estimate Total: 1,039	Payments:	0	0	0	0	0	
County:	Cass Upgrade pedestrian facilities to comply with the ADA Transition Plan from 163rd St. to	Engineering:	0	111	284	0	0	
Route: Job No.:	MO 7 Richland Parkway and Rte. VV from Rte. 7 to Lexington Rd. \$886,000 Statewide 4P3268C Transportation Alternatives funds.	R/W:	0	35	0	0	0	
Length:	3.14 MPO: Y	Construction:	0	0	1,105	0	0	
Fund Cat:	Taking Care Of System AC-State: 1,228 State: 307 Local: 0	-	,					
Sec Cat:	N- Ada Trans Awd Date: 2023 Anticipated Fed Cat: STBG	FFOS:	0	28	858	0	0	
TIP#:	Let With: Future Cost: 0 Estimate Total: 1,535	Payments:	0	0	0	0	0	

^{*} Subject to the approval of the Transportation Improvement Program by the governing Metropolitan Planning Organization.





P.O. Box 270 Jefferson City, MO 65102

Construction contingency applied to construction cost in the year the project is awarded. Three percent project growth factor compounded annually is applied to right-of-way and construction costs in program years 2, 3, 4, and 5. STATE FISCAL YEAR PROJECT BUDGETING No inflation is applied to the Funding From Other Sources (FFOS) or Payments. 7/2021- 7/2022-7/2023- 7/2024- 7/2025-Engineering includes PE costs, CE costs and R/W incidentals. 6/2022 6/2025 6/2026 **Prior Prog** 6/2023 6/2024 County: Cass Bridge rehabilitation at I-49, 1.4 miles south of Rte. 2 and 0.9 mile north of 283rd Street. Engineering: 735 600 552 721 **MO** 7 Project involves bridge A1496. Route: Job No.: 4P3443 R/W: 93 Length: 0.52 MPO: Y Construction: 0 9,653 0 Fund Cat: Taking Care Of System Fed: 9.295 State: 2.324 Local: FFOS: 0 0 0 Sec Cat: Rehab And Reconst Awd Date: 2024 Anticipated Fed Cat: NHPP Payments: 0 TIP#: Let With: Future Cost: 0 Estimate Total: 12,354 Cass Upgrade intersection and add turn lanes from Legend Lane to the south intersection of County: Engineering: 10 156 0 0 0 Peculiar Drive in the Peculiar, \$300,000 STBG-Urban and \$597,000 Peculiar funds. Route: RT C **4S3433** R/W: 0 Job No.: 0.44 Length: Contingent Construction: 2,126 0 AC-State: 1,654 State: 31 Local: 597 Fund Cat: Safety FFOS: 897 Sec Cat: Safety Awd Date: Winter 22 Anticipated Fed Cat: **STBG** 0 0 Payments: TIP#: Let With: Future Cost: 0 Estimate Total: 2.292 Cass Bridge replacement over Coldwater Road, 0.1 mile south of East 319th Street and 0.3 mile County: 10 31 134 30 0 Engineering: RT D north of 323rd Street. Project involves bridge A2568. Route: Job No.: 4S3453 R/W: 0 0.11 MPO: Y Length: 908 0 0 Construction: Fund Cat: Taking Care Of System State: Local: 0 0 FFOS: 0 Awd Date: 2024 Anticipated Fed Cat: NHPP Sec Cat: Rehab And Reconst Payments: 0 Future Cost: TIP#: Let With: **0** Estimate Total: **1,114** Pavement resurfacing from the south ramps of I-35 to Rte. 210. County: Clay 15 0 Engineering: 106 0 0 MO₁ Route: 4S3343 R/W: Job No.: 1 1.96 MPO: Y Length: Construction: 1,388 Fund Cat: Taking Care Of System Fed: 1,196 State: 299 Local: FFOS: 0 0 0 0 Sec Cat: Thin Lift Overlay Awd Date: Spring 22 Anticipated Fed Cat: NHPP Payments: 0 TIP#: Let With: Future Cost: 0 Estimate Total: 1.510 Clav Pavement resurfacing from 64th Street to I-35. County: 10 50 50 247 0 Engineering: Route: MO 1 2 4S3412 R/W: 0 0 Job No.: 2.57 MPO: Y Length: Construction: 1,868 Fund Cat: Taking Care Of System Fed: 1.774 State: 443 Local: FFOS: 0 0 0 Sec Cat: Thin Lift Overlay Awd Date: 2024 Anticipated Fed Cat: NHPP 0 Payments: TIP#: Let With: Future Cost: 0 Estimate Total: 2,22'

^{*} Contingent upon the execution of the cost participation agreement.

^{*} Subject to the approval of the Transportation Improvement Program by the governing Metropolitan Planning Organization. Apr-19-2021 Section 4-3 **District Kansas City**



P.O. Box 270 Jefferson City, MO 65102

Construction contingency applied to construction cost in the year the project is awarded. Three percent project growth factor compounded annually is applied to right-of-way and construction costs in program years 2, 3, 4, and 5. STATE FISCAL YEAR PROJECT BUDGETING No inflation is applied to the Funding From Other Sources (FFOS) or Payments. 7/2021- 7/2022- 7/2023- 7/2024- 7/2025-Engineering includes PE costs, CE costs and R/W incidentals. 6/2022 6/2024 6/2025 6/2026 **Prior Prog** 6/2023 County: Clav Improve sight distance and drainage and add turn lanes at 188th Street. 690 108 0 Engineering: US 169 Route: Job No.: 4P3295 R/W: 44 Length: 0.15 MPO: Y Construction: 1,527 0 0 Fund Cat: Safety Fed: **1.471** State: 164 Local: FFOS: 0 0 0 Sec Cat: Safety Awd Date: Fall 21 Anticipated Fed Cat: Safety Let With: 4P3295D, 4S3340 Payments: 0 TIP#: 0 Estimate Total: 2,369 Future Cost: Clay Pavement resurfacing from Clinton County line to 300 feet north of Rte. KK. County: Engineering: 20 86 0 0 0 **US 169** Route: 4S3340 0 Job No.: 4.19 MPO: Y Length: Construction: 1,157 0 Fund Cat: Taking Care Of System 995 State: 248 Local Fed: FFOS: Fall 21 Thin Lift Overlay Awd Date: Anticipated Fed Cat: NHPP 0 Payments: TIP #: Let With: 4P3295D, 4P3295 Future Cost: 0 Estimate Total: Clay Pavement resurfacing and add guardrail from west of Rte. 291 to Ray County line. County: 35 100 0 75 0 Engineering: MO 210 Route: Job No.: 4S3337 R/W: 0 12.04 MPO: Y Length: 6,303 0 Construction: Fund Cat: Taking Care Of System State: 1.296 Local: 0 0 FFOS: 0 Awd Date: Fall 22 Anticipated Fed Cat: NHPP Low Type Resurfacing Sec Cat: Payments: 0 0 TIP#: Let With: 3S3166 **Future Cost:** 0 Estimate Total: 6,513 County: Clay Pavement resurfacing from I-29 to I-435. 30 Engineering: 10 10 278 0 MO 210 Route: 483350 R/W: Job No.: 0 3.68 MPO: Y Length: Construction: 3,805 Fund Cat: Taking Care Of System Fed: **3,283** 820 State: Local: FFOS: 0 0 Sec Cat: Thin Lift Overlay Awd Date: 2024 Anticipated Fed Cat: NHPP Payments: 0 TIP#: Let With: Future Cost: 0 Estimate Total: 4.133 Clav Pavement resurfacing from I-435 to 0.3 mile west of Rte. 291. County: 10 30 30 264 0 Engineering: MO 210 Route: 4S3414 R/W: 0 0 Job No.: 5.89 MPO: Y Length: Construction: 4,001 Fund Cat: Taking Care Of System Fed: **3.460** State: 865 Local: FFOS: 0 0 0 Sec Cat: Thin Lift Overlay Awd Date: 2024 Anticipated Fed Cat: NHPP 0 Payments: TIP #: Let With: Future Cost: 0 Estimate Total: 4,335

^{*} Subject to the approval of the Transportation Improvement Program by the governing Metropolitan Planning Organization.



P.O. Box 270 Jefferson City, MO 65102

Construction contingency applied to construction cost in the year the project is awarded. Three percent project growth factor compounded annually is applied to right-of-way and construction costs in program years 2, 3, 4, and 5. No inflation is applied to the Funding From Other Sources (FFOS) or Payments.					2, 3, 4, and 5.	STATE FISCAL YEAR PROJECT BUDGETIN							
	is applied to the Funding includes PE costs, CE of			Payments.				Prior Prog.	7/2021- 6/2022	7/2022- 6/2023	7/2023- 6/2024	7/2024- 6/2025	7/2025- 6/2026
County: Route:	Clay MO 210	west of Searcy Creek	Parkway and	Avenue, 0.8 mile east of Cho l at Searcy Creek Parkway	, 0.9 mile east o	f I-435 and	Engineering:	10	401	1,011 0	0	0	0
Job No.: Length:	4S3418 0.50 MPO:	Ü	on Avenue. 1	Project involves bridges A2	1// and A2181.	•	R/W:		5	U	U	U	Ű
Fund Cat:				Fed: 8,466	State: 2,116	Local: 0	Construction:	0	0	9,165	0	0	0
Sec Cat:	Rehab And Reconst	Awd Date:	2023	Anticipated Fed Cat:	State: 2,110	NHPP	FFOS:	0	0	0	0	0	0
TIP #:	Let With:			Future Cost:	0 Estimate	Total: 10,592	Payments:	0	0	0	0	0	0
County:	Clay	Bridge rehabilitation	over the Mis	souri River from Riverboa	t Drive to West	Access Road.	Engineering:	0	200	180	0	0	0
Route: Job No.:	MO 269 4S3487	Project involves bridg	ge A5817.				R/W:	0	0	0	0	0	0
Length:	0.84 MPO:	Y					Construction:	0	0	2,101	0	0	0
Fund Cat:	Taking Care Of System	m		Fed: 1,985	State: 496	Local: 0		•					
Sec Cat:	Rehab And Reconst	Awd Date:	2023	Anticipated Fed Cat:		NHPP	FFOS:	0	0	0	0	0	0
TIP #:	Let With:			Future Cost:	0 Estimate	Total: 2,481	Payments:	0	0	0	0	0	0
County: Route:	Clay IS 29			te Avenue, 0.4 mile south of Avenue, 1.0 mile south of			Engineering:	10	1,000	1,001	2,945	0	0
Job No.:	413458	· ·		s bridges L0788 and L0789.		s mne north	R/W:	0	0	1	0	0	0
Length:	0.59 MPO:	Y					Construction:	0	0	0	38,857	0	0
Fund Cat:	Taking Care Of System	m		Fed: 39,423	State: 4,381	Local: 0	FFOS:	0	0	0	0	0	
Sec Cat:	Rehab And Reconst	Awd Date:	2024	Anticipated Fed Cat:		NHFP		0	0	0	0	0	0
TIP #:	Let With:			Future Cost:		Total: 43,814	Payments:	U	U	0	U		
County: Route:	Clay IS 35	Payback to Kearney f Street in Kearney. \$3,		ruction of new interchange t Share funds.	south of Rte. 92	at 19th	Engineering:	2	1	0	0	0	0
Job No.:	4I2006Z			N / 1 - N	1		R/W:	0	0	0	0	0	0
Length:	1.38 MPO:	Y	PA		VIII.		Construction:	0	0	0	0	0	0
Fund Cat:		A1 D-4	N/A	Fed: 0	State: 3,219	Local: 0	FFOS:	0	3,218	0	0	0	0
Sec Cat: TIP #:	System Expansion Let With:	Awd Date:	N/A	Anticipated Fed Cat: Future Cost:	0 Estimate	State Total: 3,221	Payments:	0	3,218	0	0	0	0
County:	Clay	Pavement resurfacing	from northe	east 108th Street to Rte. 69.		10.001. 0,221	Engineering:	205	16	480	0	0	
Route:	IS 435	i avement resurracing	, irom north	ast room street to Rec. o.							U	U	0
Job No.:	413334	*7					R/W:	0	0	0	0	0	0
Length: Fund Cat:	6.16 MPO: Taking Care Of System			Fed: 6,644	State: 739	Local: 0	Construction:	0	0	6,887	0	0	0
Sec Cat:	Thin Lift Overlay	Awd Date:	Fall 22	Anticipated Fed Cat:	State. 139	NHPP	FFOS:	0	0	0	0	0	0
TIP #:	Let With:	11		Future Cost:	0 Estimate	Total: 7,588	Payments:	0	0	0	0	0	0
						,							

^{*} Subject to the approval of the Transportation Improvement Program by the governing Metropolitan Planning Organization.



Sec Cat:

TIP #:

Rehab And Reconst

Let With:

2022-2026 Highway and Bridge Construction Schedule

P.O. Box 270 Jefferson City, MO 65102

Construction contingency applied to construction cost in the year the project is awarded. Three percent project growth factor compounded annually is applied to right-of-way and construction costs in program years 2, 3, 4, and 5. STATE FISCAL YEAR PROJECT BUDGETING No inflation is applied to the Funding From Other Sources (FFOS) or Payments. 7/2021- 7/2022- 7/2023- 7/2024- 7/2025-Engineering includes PE costs, CE costs and R/W incidentals. 6/2022 6/2023 6/2024 6/2025 6/2026 **Prior Prog** County: Clav Pavement resurfacing from Cookingham Drive to 108th Street. 105 50 571 Engineering: IS 435 Route: Job No.: 413335 R/W: Length: 6.58 MPO: Y Construction: 6,613 0 Fund Cat: Taking Care Of System Fed: **6.511** State: 723 Local: FFOS: 0 0 0 Sec Cat: Thin Lift Overlay Awd Date: Fall 22 Anticipated Fed Cat: NHPP Payments: 0 TIP#: Let With: 0 Estimate Total: 7,339 Future Cost: Clay Pavement resurfacing from Clinton County line to Rte. 92. County: Engineering: 15 82 0 0 0 **US 69** Route: 4P3346 0 Job No.: 6.02 MPO: Y Length: Construction: 1.112 0 Fund Cat: Taking Care Of System 956 State: 238 Fed: Local FFOS: Awd Date: Fall 21 NHPP Low Type Resurfacing Anticipated Fed Cat: 0 Payments: TIP #: 590260 Let With: Future Cost: 0 Estimate Total: Clay Remove the pedestrian bridge and upgrade pedestrian facilities from Park Avenue to County: 10 50 102 92 0 Engineering: US 69 Route: Randolph Road. Job No.: 4P3465 R/W: 21 0 0 0.80 MPO: Y Length: 1,123 0 0 Construction: Fund Cat: Taking Care Of System AC-State: 1.111 State: Local: 0 0 0 FFOS: 0 Awd Date: 2024 Anticipated Fed Cat: **STBG** Sec Cat: N- Ada Trans Payments: TIP#: Let With: Future Cost: 0 Estimate Total: 1,398 County: Clay Pavement resurfacing from Rte. 92 to McCleary Road. 10 Engineering: 15 15 110 0 US 69 Route: 4S3413 R/W: Job No.: 0 Length: 3.29 MPO: Y 1,550 Construction: Fund Cat: Taking Care Of System Fed: 1,352 338 State: Local: FFOS: 0 0 Sec Cat: Thin Lift Overlay Awd Date: 2024 Anticipated Fed Cat: **NHPP** Payments: 0 TIP#: Let With: Future Cost: **0** Estimate Total: **1.700** Clav Payment to Kansas City to add shared use path, upgrade pedestrian facilities and County: 10 0 0 0 Engineering: Route: **US 69** drainage improvements from Highland Avenue to Chouteau Trafficway. \$2,745,217 Cost 4S3482 R/W: Job No.: Share funds. 0.90 MPO: Y Length: Construction: 2,745 Fund Cat: Taking Care Of System Fed: **2.201** State: 550 Local:

Anticipated Fed Cat:

Future Cost:

Awd Date:

NHPP

0 Estimate Total: 2,761

FFOS:

Payments:

0

0

2,745

0

0

^{*} Subject to the approval of the Transportation Improvement Program by the governing Metropolitan Planning Organization.



P.O. Box 270 Jefferson City, MO 65102

Construction contingency applied to construction cost in the year the project is awarded. Three percent project growth factor compounded annually is applied to right-of-way and construction costs in program years 2, 3, 4, and 5. STATE FISCAL YEAR PROJECT BUDGETING No inflation is applied to the Funding From Other Sources (FFOS) or Payments. 7/2021- 7/2022- 7/2023- 7/2024- 7/2025-Engineering includes PE costs, CE costs and R/W incidentals. 6/2022 6/2023 6/2024 6/2025 6/2026 Prior Prog. County: Clav Payment to North Kansas City for payement resurfacing and ADA upgrades from 10th Engineering: 0 MO9 Avenue to 32nd Avenue. Route: Job No.: 483401 R/W: Length: 1.77 MPO: Y Construction: 288 0 0 Fund Cat: Taking Care Of System AC-State: 231 State: 58 Local: FFOS: A 0 0 0 Sec Cat: **Preventive Maint** Awd Date: N/A Anticipated Fed Cat: STBG Payments: 0 TIP#: Let With: Future Cost: **0** Estimate Total: Clay Bridge rehabilitation over NW Briarcliff Parkway 0.5 mile north of Rte. 169 and 0.8 mile County: Engineering: 50 50 50 297 **MO9** Route: south of Riverway Boulevard. Project involves twin bridges A2020. 4S3496 0 0 0 Job No.: 0.09 MPO: Y Length: Construction: 0 4,257 Fund Cat: Taking Care Of System Fed: **3,764** State: 940 Local FFOS: 0 Rehab And Reconst Awd Date: 2025 Anticipated Fed Cat: NHPP Payments: 0 TIP #: Let With: Future Cost: 0 Estimate Total: County: Clay Replace box culvert 0.1 mile west of Cordell Road between Excelsior Springs and 10 35 0 0 Engineering: MO 92 Route: Kearney. Job No.: 4P3323C R/W: 0 0.04 MPO: Y Length: 390 0 Construction: Fund Cat: Taking Care Of System State: Local: 0 0 FFOS: 0 Awd Date: 2023 Anticipated Fed Cat: NHPP Sec Cat: Rehab And Reconst Payments: 0 Future Cost: 451 TIP#: Let With: **0** Estimate Total: Pavement resurfacing, asphalt entrances and loop detector replacement from Nation County: Clay 10 0 Engineering: 5 79 0 MO 92 Road to Rte. 33. Route: 4P3420 R/W: Job No.: 0 Length: 1.48 MPO: Y Construction: 1,155 992 Fund Cat: Taking Care Of System Fed: State: 247 Local: FFOS: 0 0 0 Sec Cat: **Preventive Maint** Awd Date: Fall 22 Anticipated Fed Cat: NHPP Payments: 0 TIP#: Let With: Future Cost: 0 Estimate Total: 1.249 Clav Improve sight distance at 112th Street. \$416,000 Open Container funds. County: 110 110 0 0 0 Engineering: Route: RT A 30 4P3295D R/W: Job No.: 0.32 MPO: Y Length: Construction: 1,462 Fund Cat: Safety Fed: 1.414 State: 158 Local: FFOS: 0 0 416 0 Sec Cat: Safety Awd Date: Fall 21 Anticipated Fed Cat: Safety 0 0 Payments: TIP#: Let With: 4P3295, 4S3340 Future Cost: 0 Estimate Total: 1,712

^{*} Subject to the approval of the Transportation Improvement Program by the governing Metropolitan Planning Organization.



P.O. Box 270 Jefferson City, MO 65102

Construction contingency applied to construction cost in the year the project is awarded. Three percent project growth factor compounded annually is applied to right-of-way and construction costs in program years 2, 3, 4, and 5. STATE FISCAL YEAR PROJECT BUDGETING No inflation is applied to the Funding From Other Sources (FFOS) or Payments. 7/2021- 7/2022- 7/2023- 7/2024- 7/2025-Engineering includes PE costs, CE costs and R/W incidentals. 6/2022 6/2023 Prior Prog. 6/2024 6/2025 6/2026 Payment to the City of Kansas City for lane addition, bike/ped lanes and ADA traffic County: Clav 0 Engineering: CST CHOUTEAU signal upgrades at I-35. \$951,925 Cost Share funds. Route: TRFY R/W: 483400 Job No.: Construction: 952 0 0 0.25 MPO: Y Length: Fund Cat: Taking Care Of System AC-State: 763 State: Local: FFOS: 952 0 0 0 Sec Cat: Rehab And Reconst Awd Date: Anticipated Fed Cat: **STBG** N/A Payments: 0 TIP #: Let With: Future Cost: 0 Estimate Total: Clay Rebuild curve and intersection realignment at 100th Street and Crockett Road. County: 35 Engineering: 103 0 0 0 Route: RT H 4P3295E R/W: 12 Job No.: 0.14 MPO: Y Length: Construction: 682 0 0 Fed: **718** State: 79 Fund Cat: Safety Local FFOS: 0 Sec Cat: Safety Awd Date: Winter 22 Anticipated Fed Cat: 0 Payments: TIP #: Let With: Future Cost: 0 Estimate Total: Clay Slide repair on ramp from southbound I-29 to northbound I-35. County: 500 0 0 39 0 Engineering: RP IS29S TO IS35N Route: Job No.: 413484 R/W: 0.83 MPO: Y Length: 536 0 Construction: Fund Cat: Taking Care Of System State: Local: 0 0 FFOS: 0 0 Anticipated Fed Cat: NHPP Sec Cat: **Systems Operations** Awd Date: Winter 22 Payments: 0 0 TIP#: 0 Estimate Total: 1,076 Let With: Pavement resurfacing from Seybold Road to Rte. 210. County: Clay 15 Engineering: 5 5 59 0 RT N Route: 4S3367 Job No.: R/W: Length: 5.60 MPO: Y Construction: 830 AC-State: Fund Cat: Taking Care Of System 719 State: 180 Local: 0 0 FFOS: Sec Cat: Low Type Resurfacing Awd Date: 2024 Anticipated Fed Cat: STBG Payments: 0 0 TIP#: Let With: Future Cost: **0** Estimate Total: Jackson Upgrade pedestrian facilities to comply with the ADA Transition Plan from Arlington to County: 5 15 105 293 Engineering: Route: MO 12 Spring Street and Rte. 24 from Delaware Avenue to Little Blue River. \$935,000 Statewide 4P3268G R/W: 0 32 Job No.: Transportation Alternatives funds. 7.93 MPO: Y Length: Construction: 0 1,245 Fund Cat: Taking Care Of System AC-State: 1.356 State: 339 Local: FFOS: 0 24 911 Sec Cat: N- Ada Trans Awd Date: 2025 Anticipated Fed Cat: STBG 0 Payments: TIP #: Let With: Future Cost: 0 Estimate Total: 1,695

^{*} Subject to the approval of the Transportation Improvement Program by the governing Metropolitan Planning Organization.

Jefferson City, MO 65102



2022-2026 Highway and Bridge Construction Schedule

P.O. Box 270

Construction contingency applied to construction cost in the year the project is awarded. Three percent project growth factor compounded annually is applied to right-of-way and construction costs in program years 2, 3, 4, and 5. No inflation is applied to the Funding From Other Sources (FFOS) or Payments.

STATE FISCAL YEAR PROJECT BUDGETING 7/2021- 7/2022- 7/2023- 7/2024- 7/2025-Engineering includes PE costs, CE costs and R/W incidentals. 6/2022 6/2023 6/2024 6/2025 6/2026 Prior Prog. County: Jackson Payment to Grandview for construction of roundabout and turn lanes and installation of Engineering: 2 0 MO 150 traffic signals from Byars Road to Kelly Road in Grandview. \$915,628 Cost Share funds. Route: Job No.: 4S3395 R/W: Length: 0.99 MPO: Y Construction: 916 0 0 Fund Cat: Flexible & Other 183 Local: 735 State: FFOS: 916 0 0 0 Sec Cat: Rehab And Reconst Awd Date: N/A Anticipated Fed Cat: NHPP Payments: 0 TIP#: Let With: Future Cost: **0** Estimate Total: Jackson Pavement resurfacing, guardrail upgrades and adding rumblestripes from Rte. 7 to Rte. County: Engineering: 10 70 565 0 0 Route: **US 24** 224 near Napoleon. 4P3409 0 0 Job No.: 11.92 MPO: Y Length: Construction: 7,728 0 Fund Cat: Taking Care Of System Fed: 6,690 State: 1,673 Local FFOS: 0 Rehab And Reconst Awd Date: Fall 22 Anticipated Fed Cat: NHPP 0 Payments: TIP #: Let With: Future Cost: 0 Estimate Total: Jackson Add turn lanes, improve signage, upgrade pedestrian facilities, upgrade drainage, replace County: 20 0 74 355 0 Engineering: signals and access management from Sterling Avenue to River Boulevard, \$1,763,000 Route: **US 24** Job No.: 4S3405 Open Container funds. R/W: 80 0 0.96 MPO: Y Length: 5,590 0 Construction: Fund Cat: Safety State: Local: 0 FFOS: 0 1,763 0 Fall 22 Anticipated Fed Cat: Sec Cat: Awd Date: Safety Safety Payments: 0 Future Cost: Let With: 0 Estimate Total: 6,119 TIP #: Add intersection turn lane and bicycle/pedestrian facilities from River Boulevard to Rte. County: Jackson 53 Engineering: 50 664 0 0 **US 24** 291. \$4,491,000 Cost Share, \$3,435,332 STBG-Urban and \$1,680,833 Independence funds. Route: 4S3405B R/W: Job No.: Length: 2.92 MPO: Y Construction: 9,894 AC-State: 8,486 Fund Cat: Taking Care Of System 442 State: Local: 1,680 FFOS: 0 9,606 0 0 Sec Cat: Rehab And Reconst Awd Date: Fall 22 Anticipated Fed Cat: STBG Payments: 0 TIP#: **0** Estimate Total: **10.661** Let With: Future Cost: Jackson Pavement resurfacing from the Missouri River to Front Street. County: 10 20 20 86 0 Engineering: Route: MO 269 0 0 4S3452 R/W: Job No.: 0.80 MPO: Y Length: Construction: 1,247 Fund Cat: Taking Care Of System AC-State: 1.099 State: 274 Local: FFOS: 0 0 0 Sec Cat: Preventive Maint Awd Date: 2024 Anticipated Fed Cat: STBG 0 Payments: TIP #: Let With: Future Cost: 0 Estimate Total: 1,383

^{*} Subject to the approval of the Transportation Improvement Program by the governing Metropolitan Planning Organization.



P.O. Box 270 Jefferson City, MO 65102

Construction contingency applied to construction cost in the year the project is awarded. Three percent project growth factor compounded annually is applied to right-of-way and construction costs in program years 2, 3, 4, and 5. No inflation is applied to the Funding From Other Sources (FFOS) or Payments.

STATE FISCAL YEAR PROJECT BUDGETING 7/2021- 7/2022- 7/2023- 7/2024- 7/2025-Engineering includes PE costs, CE costs and R/W incidentals. 6/2022 Prior Prog. 6/2023 6/2024 6/2025 6/2026 County: Jackson Pavement resurfacing from Rte. 78 to 39th Street. 10 55 226 Engineering: MO 291 Route: Job No.: 4P3404 R/W: Length: 2.25 MPO: Y Construction: 2,961 0 Fund Cat: Taking Care Of System Fed: 2.594 State: 648 Local: FFOS: 0 0 0 Sec Cat: **Preventive Maint** Awd Date: Fall 22 Anticipated Fed Cat: NHPP Payments: 0 TIP#: Let With: Future Cost: 0 Estimate Total: 3,252 Jackson Bridge washing at various locations over the Missouri River in the urban Kansas City County: Engineering: 5 5 5 14 Route: MO 291 District. Project involves bridges L0568, A4757 and A7650. 4P3485 0 Job No.: 1.42 MPO: Y Length: Construction: 0 143 Fund Cat: Taking Care Of System 137 State: 35 Fed: Local FFOS: 0 0 NHPP Rehab And Reconst Awd Date: 2025 Anticipated Fed Cat: 0 Payments: TIP #: Let With: Future Cost: 0 Estimate Total: Jackson Add turn lanes, pedestrian crosswalks and signals from Laurel Avenue to Westridge County: 190 60 104 0 0 Engineering: MO 350 Route: Road. **4S3339** Job No.: R/W: 0 2.59 MPO: Y Length: 964 0 Construction: Fund Cat: Safety State: Local: 0 0 FFOS: 0 2023 Anticipated Fed Cat: Sec Cat: Awd Date: Safety Safety Payments: 0 0 Future Cost: TIP#: Let With: 0 Estimate Total: 1,318 Pavement resurfacing from 63rd Street to 0.7 mile west of Colbern Road. County: Jackson 10 378 Engineering: 55 55 0 MO 350 Route: 4S3410 R/W: Job No.: 0 5.67 MPO: Y Length: Construction: 5,766 Fund Cat: Taking Care Of System Fed: **5,003** State: 1,251 Local: FFOS: 0 0 Sec Cat: Thin Lift Overlay Awd Date: 2024 Anticipated Fed Cat: **NHPP** Payments: 0 TIP#: Let With: Future Cost: 0 Estimate Total: 6.264 Jackson Pavement and shoulder replacement at the north side of Moore Street. County: 15 5 2 14 0 Engineering: Route: US 40 4S3347 R/W: 0 0 Job No.: 0.12 MPO: Y Length: Construction: 187 Fund Cat: Safety Fed: 187 State: 21 Local: FFOS: 0 0 0 Sec Cat: Safety Awd Date: 2024 Anticipated Fed Cat: Safety 0 Payments: TIP#: Let With: Future Cost: **0** Estimate Total:

^{*} Subject to the approval of the Transportation Improvement Program by the governing Metropolitan Planning Organization.



P.O. Box 270 Jefferson City, MO 65102

Construction contingency applied to construction cost in the year the project is awarded. Three percent project growth factor compounded annually is applied to right-of-way and construction costs in program years 2, 3, 4, and 5. STATE FISCAL YEAR PROJECT BUDGETING No inflation is applied to the Funding From Other Sources (FFOS) or Payments. 7/2021- 7/2022- 7/2023- 7/2024- 7/2025-Engineering includes PE costs, CE costs and R/W incidentals. 6/2022 **Prior Prog** 6/2023 6/2024 6/2025 6/2026 County: Jackson Bridge replacement over 87th Street, 1.1 miles north of Rte. W and 2.2 miles south of 10 351 568 Engineering: IS 435 Gregory Boulevard. Project involves bridge A1642. Route: Job No.: 413451 R/W: 5 Length: 0.20 MPO: Y Construction: 5,575 0 Fund Cat: Taking Care Of System Fed: 5.199 State: 1.300 Local: FFOS: 0 0 0 Sec Cat: Rehab And Reconst Awd Date: 2023 Anticipated Fed Cat: NHPP Payments: 0 TIP#: Let With: Future Cost: 0 Estimate Total: 6.509 Jackson Bridge rehabilitation over Little Blue River 0.6 mile north of 155th Street and 0.6 mile County: Engineering: 120 120 120 121 354 Route: IS 49 south of Rte. 150. Project involves bridges L0530 and A0478. 413494 0 0 0 11 Job No.: 0.12 MPO: Y Length: Construction: 0 0 0 4.158 Fund Cat: Taking Care Of System Fed: 4,003 State: 1,001 Local FFOS: 0 0 Rehab And Reconst Awd Date: 2026 Anticipated Fed Cat: NHPP 0 Payments: TIP #: Let With: Future Cost: 0 Estimate Total: Jackson Upgrade pedestrian facilities to comply with the ADA Transition Plan at various locations County: 20 179 5 5 155 Engineering: IS 49 in Kansas City and Grandyiew, \$798,000 Statewide Transportation Alternatives funds. Route: Job No.: 4P3268H R/W: 0 0 8 28.58 MPO: Y Length: 0 1,114 Construction: Fund Cat: Taking Care Of System AC-State: 1.188 State: Local: 792 0 0 FFOS: 6 Awd Date: 2026 Anticipated Fed Cat: STBG Sec Cat: N- Ada Trans Payments: 0 Future Cost: TIP#: Let With: 0 Estimate Total: 1,486 Bridge replacement at Chipman Road in Lee's Summit. Project involves bridges A3262 County: Jackson 252 0 Engineering: 811 0 0 **US 50** and A2482. Route: 4P3009 R/W: Job No.: Length: 0.06 MPO: Y Construction: 4,974 Fund Cat: Taking Care Of System 4.628 State: 1,157 FFOS: 0 0 0 0 Sec Cat: Rehab And Reconst Awd Date: Fall 21 Anticipated Fed Cat: **NHPP** Payments: 0 690420 Let With: 4P3009B TIP #: Future Cost: 0 Estimate Total: 6.038 Jackson Payback to Kansas City for replacement of Wyandotte and Central bridges from Central County: 0 0 0 Engineering: Route: IS 670 Street to Wvandotte Street. 4P2316 R/W: Job No.: 0.08 MPO: Y Length: Construction: Fund Cat: Taking Care Of System Local: FFOS: 0 0 0 Awd Date: Sec Cat: Rehab And Reconst N/A Anticipated Fed Cat: State 3.381 0 Payments: TIP#: 690407 Let With: Future Cost: 0 Estimate Total: 3,389

^{*} Subject to the approval of the Transportation Improvement Program by the governing Metropolitan Planning Organization.



P.O. Box 270 Jefferson City, MO 65102

Construction contingency applied to construction cost in the year the project is awarded. Three percent project growth factor compounded annually is applied to right-of-way and construction costs in program years 2, 3, 4, and 5. STATE FISCAL YEAR PROJECT BUDGETING No inflation is applied to the Funding From Other Sources (FFOS) or Payments. 7/2021- 7/2022- 7/2023- 7/2024- 7/2025-Engineering includes PE costs, CE costs and R/W incidentals. 6/2022 6/2023 6/2024 Prior Prog. 6/2025 6/2026 County: Jackson Upgrade pedestrian facilities to comply with the ADA Transition Plan at various locations Engineering: 5 50 180 419 **MO** 7 in Jackson County. \$1,454,000 Statewide Transportation Alternatives funds. Route: Job No.: 4P3268I R/W: 19 Length: 4.53 MPO: Y Construction: 0 0 2,026 Fund Cat: Taking Care Of System AC-State: **2.163** State: **541** Local: FFOS: 0 0 14 1,440 Sec Cat: N- Ada Trans Awd Date: 2026 Anticipated Fed Cat: STBG Payments: 0 TIP#: Let With: Future Cost: 0 Estimate Total: 2,704 Jackson Upgrade pedestrian facilities to comply with the ADA Transition Plan from Roanoke County: Engineering: 1 1 15 Route: **MO** 7 Drive to Pink Hill Road. 4S3298B Job No.: 0 0.49 MPO: Y Length: 230 Construction: 0 Fund Cat: Taking Care Of System AC-State: 200 State: Local FFOS: N- Ada Trans Awd Date: 2026 Anticipated Fed Cat: STBG Payments: TIP #: Let With: Future Cost: 0 Estimate Total: Jackson Pavement resurfacing from Rte. 24 to Pink Hill Road. County: 15 190 0 25 0 Engineering: **MO** 7 Route: Job No.: 4S3348 R/W: 0 6.19 MPO: Y Length: 2,332 0 Construction: Fund Cat: Taking Care Of System State: Local: 0 0 FFOS: 0 Awd Date: Fall 22 Anticipated Fed Cat: NHPP Sec Cat: Thin Lift Overlay Payments: TIP#: **Future Cost:** 0 Estimate Total: 2,562 Let With: Pavement resurfacing from Colbern Road to Elm Street in Harrisonville. County: Jackson 10 40 295 Engineering: 30 0 **MO 7** Route: 4S3408 R/W: Job No.: 0 Length: 21.35 MPO: Y Construction: 4,408 Fund Cat: Taking Care Of System Fed: 3,818 955 State: Local: FFOS: 0 0 Sec Cat: Thin Lift Overlay Awd Date: 2024 Anticipated Fed Cat: **NHPP** Payments: 0 TIP#: Let With: Future Cost: 0 Estimate Total: 4.783 Jackson Pavement resurfacing from Pink Hill Road to Victor Road. County: 10 71 221 0 0 Engineering: Route: **MO** 7 4S3429 R/W: 20 0 Job No.: 3.32 MPO: Y Length: Construction: 3.096 Fund Cat: Taking Care Of System Fed: 2,727 681 Local: State: FFOS: 0 0 0 Sec Cat: Preventive Maint Awd Date: Fall 22 Anticipated Fed Cat: NHPP 0 Payments: TIP #: Let With: Future Cost: 0 Estimate Total: 3,418

^{*} Subject to the approval of the Transportation Improvement Program by the governing Metropolitan Planning Organization.



P.O. Box 270 Jefferson City, MO 65102

Construction contingency applied to construction cost in the year the project is awarded. Three percent project growth factor compounded annually is applied to right-of-way and construction costs in program years 2, 3, 4, and 5. STATE FISCAL YEAR PROJECT BUDGETING No inflation is applied to the Funding From Other Sources (FFOS) or Payments. 7/2021- 7/2022- 7/2023- 7/2024- 7/2025-Engineering includes PE costs, CE costs and R/W incidentals. 6/2022 **Prior Prog** 6/2023 6/2024 6/2025 6/2026 County: Jackson Bridge replacement at Rte. AA and Rte. BB, 4 miles east of Rte. 7 and 3.8 miles west of Engineering: 685 91 477 0 IS 70 Rte. F. Project involves twin bridges L0984. Route: Job No.: 413288 R/W: Length: 1.17 MPO: Y Construction: 7,132 0 Fund Cat: Taking Care Of System Fed: **6.931** State: 770 Local: FFOS: 0 0 0 Sec Cat: Rehab And Reconst Awd Date: 2023 Anticipated Fed Cat: NHFP Payments: TIP #: Let With: Future Cost: 0 Estimate Total: 8,386 Bridge and pavement improvements on I-70 corridor for bridges from 27th St. to Rte. 40 Jackson Engineering: 10 County: 515 452 2,324 0 and pavement from 27th St. to Lister Ave. Potential Design-Build project. Project includes IS 70 Route: bridges L0966, A0320, A0318, A0313, A0315, A0311 and A0310, \$576,000 Open Container 1,050 R/W: 0 0 Job No.: 413448 funds. Construction: 35,139 0 2.01 Length: MPO: Y Fund Cat: Taking Care Of System Fed: 31.584 State: **7.896** Local: FFOS: 576 Sec Cat: Rehab And Reconst Awd Date: 2024 Anticipated Fed Cat: 0 0 Payments: TIP #: Let With: Future Cost: 0 Estimate Total: 39,490 County: Jackson Replace median barrier from Manchester Trafficway to Chrysler Street. \$2,793,000 Open 10 5 0 235 0 Engineering: IS 70 Route: Container funds. Job No.: 4P3323B R/W: 0 3.70 MPO: Y Length: 2,994 0 Construction: Fund Cat: Safety State: Local: 2,793 0 0 FFOS: 2023 Anticipated Fed Cat: Sec Cat: Awd Date: Safety Safety Payments: 0 TIP#: Let With: **Future Cost:** 0 Estimate Total: 3,244 Pavement resurfacing from I-470 to Lafavette County line. County: Jackson 10 64 Engineering: 6 0 OR 70 Route: 4S3411 R/W: Job No.: 0 0 Length: 4.97 MPO: Y Construction: 917 AC-State: Fund Cat: Taking Care Of System 796 198 State: Local: FFOS: 0 0 0 Sec Cat: **Preventive Maint** Awd Date: 2024 Anticipated Fed Cat: **STBG** Payments: 0 0 TIP#: Let With: Future Cost: 0 Estimate Total: 1.004 Jackson Bridge rehabilitation over Rte, W (Bannister Road) 0.6 mile north of I-435 and 0.7 mile County: 240 40 30 31 615 Engineering: Route: **US 71** south of Blue River Road. Project involves bridges H0033, A2395 and twin bridges L0842. 22 4S3490 R/W: 0 0 Job No.: 0.71 MPO: Y Length: Construction: 9,757 Fund Cat: Taking Care Of System Fed: **8.589** State: 2.146 Local: FFOS: 0 0 0 Sec Cat: Rehab And Reconst Awd Date: 2026 Anticipated Fed Cat: NHPP 0 Payments: TIP #: Let With: Future Cost: 0 Estimate Total: 10.740

^{*} Subject to the approval of the Transportation Improvement Program by the governing Metropolitan Planning Organization.



P.O. Box 270 Jefferson City, MO 65102

Construction contingency applied to construction cost in the year the project is awarded. Three percent project growth factor compounded annually is applied to right-of-way and construction costs in program years 2, 3, 4, and 5. STATE FISCAL YEAR PROJECT BUDGETING No inflation is applied to the Funding From Other Sources (FFOS) or Payments. 7/2021- 7/2022-7/2023- 7/2024- 7/2025-Engineering includes PE costs, CE costs and R/W incidentals. 6/2022 6/2023 Prior Prog. 6/2024 6/2025 6/2026 County: Jackson Upgrade pedestrian facilities to comply with the ADA Transition Plan from Maywood Engineering: 5 10 119 289 **MO 78** Street to Redwood Avenue. \$946,000 Statewide Transportation Alternatives funds. Route: Job No.: 4P3268F R/W: 32 Length: 4.56 MPO: Y Construction: 0 0 1,259 Fund Cat: Taking Care Of System AC-State: **1.371** State: 343 Local: FFOS: 0 24 922 Sec Cat: N- Ada Trans Awd Date: 2025 Anticipated Fed Cat: STBG Payments: 0 TIP#: Let With: Future Cost: **0** Estimate Total: **1.71** Jackson Bridge replacement over I-70 in Independence. Project involves bridge L0997. County: Engineering: 251 100 58 20 0 **CST BLUE RIDGE** Route: BLVD 0 0 413024 Job No.: Construction: 2,347 0 Length: 0.08 Taking Care Of System 505 Fund Cat: State: FFOS: 0 Awd Date: NHPP Rehab And Reconst 2023 Sec Cat: Anticipated Fed Cat: Payments: 2,778 TIP#: 690421 Let With: 4I3024B Future Cost: 0 Estimate Total: County: Jackson Modify interchange configuration over I-70 in Independence. 285 350 0 205 0 Engineering: CST BLUE RIDGE Route: BLVD R/W: 624 0 Job No.: 4I3024B 4,239 0 Construction: Length: 0.08 MPO: Y Fed: 4,334 Fund Cat: Taking Care Of System State: 1.084 Local: 0 0 FFOS: 0 Sec Cat: Rehab And Reconst Awd Date: 2023 Anticipated Fed Cat: NHPP Payments: TIP#: Let With: 4I3024 Future Cost: 0 Estimate Total: 5,703 Bridge rehabilitation over I-70 from 25th Street and 0.1 mile north of 27th Street and 26th Jackson County: 10 Engineering: 220 240 520 0 CST CLEVELAND Street from Cleveland Avenue and Monroe Avenue. Project involves bridge A0307. Route: AVE R/W: 33 **4S3463** Job No.: Construction: 0 5,022 0.25 MPO: Y Length: Fund Cat: Taking Care Of System Fed: 4,828 State: 1,207 Local: FFOS: 0 0 NHPP Rehab And Reconst Awd Date: 2024 Anticipated Fed Cat: Sec Cat: Payments: 0 Future Cost: TIP#: Let With: **0** Estimate Total: Jackson Bridge rehabilitation over I-70 from 0.5 mile east of 18th Street and 0.5 mile west of 27th County: 10 215 231 512 0 Engineering: Route: CST E 23RD ST Street. Project involves bridge A0306. 4S3438 R/W: 0 0 Job No.: 1 0.13 MPO: Y Length: Construction: 4,845 Fund Cat: Taking Care Of System Fed: **4.644** State: 1.160 Local: FFOS: 0 0 0 Sec Cat: Rehab And Reconst Awd Date: 2024 Anticipated Fed Cat: NHPP 0 Payments: TIP #: Let With: Future Cost: 0 Estimate Total: 5,814

^{*} Subject to the approval of the Transportation Improvement Program by the governing Metropolitan Planning Organization.



P.O. Box 270 Jefferson City, MO 65102

Construction contingency applied to construction cost in the year the project is awarded. Three percent project growth factor compounded annually is applied to right-of-way and construction costs in program years 2, 3, 4, and 5. STATE FISCAL YEAR PROJECT BUDGETING No inflation is applied to the Funding From Other Sources (FFOS) or Payments. 7/2021- 7/2022- 7/2023- 7/2024- 7/2025-Engineering includes PE costs, CE costs and R/W incidentals. 6/2022 6/2023 Prior Prog. 6/2024 6/2025 6/2026 County: Jackson Pavement resurfacing from Rte. 7 to Webb Road. 15 5 5 89 Engineering: RT FF Route: Job No.: 483361 R/W: Length: 9.30 MPO: Y Construction: 0 1,224 0 Fund Cat: Taking Care Of System AC-State: 1.058 State: 265 Local: FFOS: 0 0 0 Low Type Resurfacing Awd Date: 2024 Anticipated Fed Cat: STBG Payments: TIP#: Let With: Future Cost: 0 Estimate Total: 1,338 Jackson Geometric improvements, signal upgrades, pavement widening, pavement resurfacing and County: Engineering: 161 143 0 0 0 CST NW CHIPMAN pedestrian facilities from Murray Road to just west of Blue Parkway. Route: RD 20 R/W: 4P3009B Job No.: Construction: 1,221 0 0.50 MPO: Y Length: State: 273 Fund Cat: Taking Care Of System Fed: 1.091 Local: FFOS: Awd Date: Rehab And Reconst Fall 21 Anticipated Fed Cat: Sec Cat: 0 Payments: Let With: 4P3009 TIP#: Future Cost: 0 Estimate Total: County: Jackson Bridge demolition at I-70 over Truman Road in Kansas City. Project involves bridge 5 10 23 0 Engineering: PVT OVERPASS A0295. Route: Job No.: 4I3170B R/W: 0 0 0.04 MPO: Y Length: 385 0 0 Construction: Fund Cat: Taking Care Of System State: Local: 0 0 FFOS: 0 2024 Anticipated Fed Cat: NHPP Sec Cat: **Systems Operations** Awd Date: Payments: Future Cost: 690501 TIP #: Let With: **0** Estimate Total: Jackson Bridge replacement over I-70, 0.1 mile south of 13th Street and 0.1 mile north of Truman County: 375 Engineering: 750 575 0 0 CST PROSPECT Road. Project involves bridge A0291. Route: AVE R/W: 1,050 4S3374 Job No.: Construction: 8,049 0.08 MPO: Y Length: Fund Cat: Taking Care Of System Fed: **8.339** State: 2,085 Local: FFOS: 0 0 0 0 Rehab And Reconst Awd Date: 2023 Anticipated Fed Cat: **NHPP** Sec Cat: Payments: 0 0 Future Cost: TIP#: Let With: 0 Estimate Total: 10.799 Jackson Bridge rehabilitation over Raytown Road 1 mile north of Sni A Bar Road and 0.4 mile County: 15 15 15 15 108 Engineering: south of Stadium Boulevard. Project involves bridges A2852 and A2853. RP STADIUM DR Route: **TO IS435S** 0 R/W: 0 Job No.: 4I3501 Construction: 1,608 0.13 MPO: Y Length: Fund Cat: Taking Care Of System Fed: 1.420 State: 356 Local: FFOS: 0 0 0 Sec Cat: Rehab And Reconst Awd Date: 2026 Anticipated Fed Cat: NHPP 0 Payments: TIP #: Let With: Future Cost: **0** Estimate Total: 1,781

^{*} Subject to the approval of the Transportation Improvement Program by the governing Metropolitan Planning Organization.



P.O. Box 270 Jefferson City, MO 65102

Construction contingency applied to construction cost in the year the project is awarded. Three percent project growth factor compounded annually is applied to right-of-way and construction costs in program years 2, 3, 4, and 5. STATE FISCAL YEAR PROJECT BUDGETING No inflation is applied to the Funding From Other Sources (FFOS) or Payments. 7/2021- 7/2022- 7/2023- 7/2024- 7/2025-Engineering includes PE costs, CE costs and R/W incidentals. 6/2022 Prior Prog. 6/2023 6/2024 6/2025 6/2026 County: Jackson Pavement resurfacing from Rte. 40 to Rte. 350. 15 118 Engineering: RT V Route: Job No.: 483351 R/W: Length: 5.16 MPO: Y Construction: 1,550 0 Fund Cat: Taking Care Of System Fed: 1.338 State: 335 Local: FFOS: 0 0 0 Sec Cat: Thin Lift Overlay Awd Date: Fall 22 Anticipated Fed Cat: NHPP Payments: 0 TIP#: Let With: Future Cost: 0 Estimate Total: 1,688 Jackson Upgrade pedestrian facilities to comply with the ADA Transition Plan at various locations County: Engineering: 40 1 1 6 642 in the urban Kansas City district, \$1,476,000 Statewide Transportation Alternatives Route: Various 4P3268 22 funds. Job No.: 0 0.00 MPO: Y Length: Construction: 0 1,661 Fund Cat: Taking Care Of System AC-State: 1,869 State: 465 Local FFOS: 10 1,476 N- Ada Trans Awd Date: 2026 Anticipated Fed Cat: STBG 0 0 0 Payments: TIP #: Let With: Future Cost: 0 Estimate Total: Payment to I-470 Western Gateway Transportation Development District to modify County: Jackson 0 0 0 Engineering: **CST VIEW HIGH** interchange configuration at I-470. \$3,992,500 Cost Share funds. Route: DR R/W: Job No.: 413470 3,993 0 Construction: Length: 0.19 MPO: Y Fund Cat: Flexible & Other AC-State: 3.200 State: 801 Local: 0 0 FFOS: 3,993 0 Sec Cat: **System Expansion** Awd Date: Anticipated Fed Cat: **STBG** Payments: TIP #: Let With: Future Cost: 0 Estimate Total: 4,008 Jackson Bridge rehabilitation on ramp from Wyoming Street to I-670 eastbound. Project involves County: Engineering: 101 145 0 0 RP WYOMING ST bridge A3139. Route: **TO IS670E** R/W: 10 413486 Job No.: Construction: 1,157 Length: 0.31 MPO: Y Fund Cat: Taking Care Of System Fed: 1,131 State: 282 Local: FFOS: 0 0 0 2023 Rehab And Reconst Awd Date: Anticipated Fed Cat: **NHPP** Sec Cat: Payments: 0 0 Estimate Total: 1.418 TIP #: Let With: Future Cost: Platte Pavement resurfacing from Rte. N to the west side of I-29. County: 68 190 0 0 0 Engineering: Route: MO 152 4S3247 R/W: Job No.: 5.91 MPO: Y Length: Construction: 4,512 Fund Cat: Taking Care Of System Fed: **3.762** 940 Local: State: FFOS: 0 0 0 0 Sec Cat: Preventive Maint Awd Date: Fall 21 Anticipated Fed Cat: NHPP 0 Payments: TIP #: Let With: Future Cost: 0 Estimate Total: 4,770

^{*} Subject to the approval of the Transportation Improvement Program by the governing Metropolitan Planning Organization.



P.O. Box 270 Jefferson City, MO 65102

Construction contingency applied to construction cost in the year the project is awarded. Three percent project growth factor compounded annually is applied to right-of-way and construction costs in program years 2, 3, 4, and 5. STATE FISCAL YEAR PROJECT BUDGETING No inflation is applied to the Funding From Other Sources (FFOS) or Payments. 7/2021- 7/2022- 7/2023- 7/2024- 7/2025-Engineering includes PE costs, CE costs and R/W incidentals. 6/2022 6/2024 **Prior Prog** 6/2023 6/2025 6/2026 County: Platte Bridge replacement over NW 72nd Street. Project involves bridge A1595. 10 700 1,109 Engineering: IS 29 Route: Job No.: 413450 R/W: Length: 0.72 MPO: Y Construction: 7,150 0 Fund Cat: Taking Care Of System Fed: **8.063** State: 896 Local: FFOS: 0 0 0 Sec Cat: Rehab And Reconst Awd Date: 2023 Anticipated Fed Cat: NHFP Payments: 0 TIP#: Let With: Future Cost: 0 Estimate Total: 8,969 **Platte** Pavement resurfacing from Rte. 273 to the Buchanan County line. County: Engineering: 45 20 26 216 0 Route: MO 371 4S3349 0 0 0 Job No.: 10.82 MPO: Y Length: Construction: 0 3,024 0 Fund Cat: Taking Care Of System Fed: 2,629 State: 657 Local FFOS: Thin Lift Overlay Awd Date: 2024 Anticipated Fed Cat: NHPP 0 Payments: TIP #: Let With: Future Cost: 0 Estimate Total: Platte Pavement resurfacing, guardrail upgrades and pavement repair from Platte County line County: 70 0 165 0 0 Engineering: IS 435 Route: to I-29. Job No.: 413333 R/W: 10.54 MPO: Y Length: 5,762 0 Construction: Fund Cat: Taking Care Of System State: Local: 0 0 0 FFOS: Awd Date: Anticipated Fed Cat: NHPP Sec Cat: Thin Lift Overlay Winter 22 Payments: 0 TIP#: Future Cost: **0** Estimate Total: **5,99**7 Let With: Payment to KDOT for column repair on I-435 from 0.16 mile south of Northwest River County: **Platte** 0 Engineering: 0 1 0 IS 435 Road and 1.17 miles north of Wolcott Drive. Project involves twin bridges A3289. Route: 413474 R/W: Job No.: Length: 0.53 MPO: Y Construction: 100 Fund Cat: Taking Care Of System Fed: 81 State: 20 Local: FFOS: 0 0 Sec Cat: Rehab And Reconst Awd Date: N/A Anticipated Fed Cat: **NHPP** Payments: 0 TIP#: Let With: Future Cost: **0** Estimate Total: Platte Pavement resurfacing from Moores Ferry Road to east of I-435. County: 15 55 0 0 0 Engineering: Route: MO 45 0 4P3344 R/W: Job No.: 2.55 MPO: Y Length: Construction: 685 Fund Cat: Taking Care Of System Fed: 592 State: 148 Local: FFOS: 0 0 0 0 Sec Cat: Thin Lift Overlay Awd Date: Fall 21 Anticipated Fed Cat: NHPP 0 Payments: TIP #: Let With: Future Cost: 0 Estimate Total:

^{*} Subject to the approval of the Transportation Improvement Program by the governing Metropolitan Planning Organization.



Sec Cat:

TIP #:

Rehab And Reconst

Let With:

2022-2026 Highway and Bridge Construction Schedule

P.O. Box 270 Jefferson City, MO 65102

0

Construction contingency applied to construction cost in the year the project is awarded. Three percent project growth factor compounded annually is applied to right-of-way and construction costs in program years 2, 3, 4, and 5. STATE FISCAL YEAR PROJECT BUDGETING No inflation is applied to the Funding From Other Sources (FFOS) or Payments. 7/2021- 7/2022-7/2023- 7/2024- 7/2025-Engineering includes PE costs, CE costs and R/W incidentals. 6/2022 6/2025 6/2026 Prior Prog. 6/2023 6/2024 County: Platte Pavement resurfacing from Buchanan County line to Rte. 273. 10 40 383 Engineering: MO 45 Route: Job No.: 4P3460 R/W: Length: 13.67 MPO: Y Construction: 0 5,271 0 Fund Cat: Taking Care Of System Fed: **4.560** State: 1.139 Local: FFOS: 0 A 0 Sec Cat: Thin Lift Overlay Awd Date: 2024 Anticipated Fed Cat: NHPP Payments: TIP#: Let With: Future Cost: 0 Estimate Total: 5.709 **Platte** Pavement resurfacing and replacement from Rte. 273 to Moore's Ferry Road. County: Engineering: 175 992 0 0 Route: MO 45 4P3460B 0 0 Job No.: 12.18 MPO: Y Length: Construction: 12,260 0 Fund Cat: Taking Care Of System Fed: 10,742 State: 2,685 Local FFOS: 0 Thin Lift Overlay Awd Date: 2023 Anticipated Fed Cat: NHPP 0 Payments: TIP #: Let With: Future Cost: 0 Estimate Total: 13.427 Platte Pavement resurfacing, guardrail upgrades and pavement marking from 1-29 to the County: 85 0 0 125 0 Engineering: IS 635 Route: Kansas State line. Job No.: 413331 R/W: 3.69 MPO: Y Length: 3,763 0 Construction: Fund Cat: Taking Care Of System State: Local: 0 0 0 FFOS: Awd Date: Anticipated Fed Cat: NHPP Sec Cat: Thin Lift Overlay Fall 21 Payments: TIP#: **Future Cost:** 0 Estimate Total: 3,973 Let With: Upgrade pedestrian facilities to comply with the ADA Transition Plan at various locations County: **Platte** Engineering: 5 220 382 0 IS 635 in Clay and Platte County. \$1,353,000 Statewide Transportation Alternatives funds. Route: 4P3268E 33 Job No.: R/W: Length: 17.35 MPO: Y Construction: 1,760 AC-State: 1,919 Fund Cat: Taking Care Of System 481 State: Local: FFOS: 1,327 26 Sec Cat: N- Ada Trans Awd Date: 2024 Anticipated Fed Cat: **STBG** Payments: 0 0 TIP#: Let With: Future Cost: **0** Estimate Total: **2.400** Platte Payment to Parkville for added sidewalks, bicycle/pedestrian trails, and for lighting and County: 0 0 0 Engineering: Route: MO9 traffic signal improvements from Rte. 45 to Lakeview Drive. \$1,734,500 Cost Share funds. 4S3391 R/W: Job No.: 0.68 MPO: Y Length: Construction: 1,734 Fund Cat: Taking Care Of System Fed: 1.392 State: 348 Local: FFOS: 0 0 1,734 0

Anticipated Fed Cat:

Future Cost:

Awd Date:

NHPP

0 Estimate Total: 1,745

Payments:

^{*} Subject to the approval of the Transportation Improvement Program by the governing Metropolitan Planning Organization.



P.O. Box 270 Jefferson City, MO 65102

Three percent project growth factor compounded annually is applied to right-of-way and construction costs in program years 2, 3, 4, and 5. STATE FISCAL YEAR PROJECT BUDGETING No inflation is applied to the Funding From Other Sources (FFOS) or Payments. 7/2021- 7/2022- 7/2023- 7/2024- 7/2025-Engineering includes PE costs, CE costs and R/W incidentals. 6/2022 6/2023 6/2024 6/2025 6/2026 Prior Prog. County: Platte Payment to City of Parkville to add intersection turn lanes and bicycle/pedestrian Engineering: 12 0 **MO 9** facilities from 7th Street to 4th Street. \$400,000 Governor's Cost Share Program funds. Route: Job No.: 4S3476 R/W: Length: 0.11 MPO: Y Construction: 400 0 0 Fund Cat: Flexible & Other AC-State: 330 State: 82 Local: FFOS: 400 0 0 0 Sec Cat: System Expansion Awd Date: N/A Anticipated Fed Cat: STBG Payments: 0 TIP#: Let With: Future Cost: **0** Estimate Total: **Platte** Bridge rehabilitation over Riverway Boulevard 0.8 mile north of NW Briarcliff Parkway County: Engineering: 50 50 20 195 Route: MO9 and 0.7 mile south of I-635. Project involves twin bridges A2019. 4S3497 Job No.: R/W: 0 0 0 0.07 MPO: Y Length: Construction: 0 2,942 Fund Cat: Taking Care Of System Fed: **2,606** State: 651 Local FFOS: 0 Rehab And Reconst Awd Date: 2025 Anticipated Fed Cat: NHPP 0 Payments: TIP #: Let With: Future Cost: 0 Estimate Total: County: Platte Bridge rehabilitation over Line Creek 0.2 mile north of Riverway Boulevard and 0.4 mile 20 20 15 584 Engineering: **MO9** south of I-635. Project involves twin bridges A2029. Route: Job No.: 4S3498 R/W: 0 0.09 MPO: Y Length: 6,185 0 Construction: Fund Cat: Taking Care Of System State: 1.365 Local: 0 0 FFOS: 0 Awd Date: 2025 Anticipated Fed Cat: NHPP Sec Cat: Rehab And Reconst Payments: 0 Future Cost: TIP#: 0 Estimate Total: 6,829 Let With:

800

Local:

NHPP

0 Estimate Total: 4.005

50 Local:

0 Estimate Total:

NHPP

State:

State:

* Subject to the approval of the Transportation Improvement Program by the governing Metropolitan Planning Organization.

N/A

N/A

Rte. 92). Project involves twin bridges K0941.

Awd Date:

Awd Date:

bridge K0941.

Apr-19-2021 Section 4 - 19 District Kansas City

Payment to KDOT for bridge rehabilitation at Leavenworth (Missouri River bridge on

Anticipated Fed Cat:

Leavenworth (Missouri River bridge on Rte. 92). Project involves twin bridges K0941. at

Anticipated Fed Cat:

Future Cost:

Centennial Bridge at Leavenworth (Missouri River bridge on Rte. 92). Project involves

Payment to KDOT for short-term deck and lighting repair at Centennial Bridge at

Future Cost:

Fed:

201

Fed: **3,202**

Engineering:

Construction:

R/W:

FFOS:

R/W:

FFOS:

Payments:

Payments:

Engineering:

Construction:

0

0

0

0

0

0

0

1

0

0

0

0

0

0

250

0

4,000

County:

Job No.:

Length:

Sec Cat:

County:

Route:

Job No.:

Length:

Sec Cat:

TIP #:

TIP#:

Route:

Platte

MO 92

4P3329

Fund Cat: Taking Care Of System

Rehab And Reconst

MPO: Y

MPO: Y

Let With:

Let With:

0.20

Platte

MO 92

4P3393

Fund Cat: Taking Care Of System

Rehab And Reconst

0.20



P.O. Box 270 Jefferson City, MO 65102

Construction contingency applied to construction cost in the year the project is awarded. Three percent project growth factor compounded annually is applied to right-of-way and construction costs in program years 2, 3, 4, and 5. STATE FISCAL YEAR PROJECT BUDGETING No inflation is applied to the Funding From Other Sources (FFOS) or Payments. 7/2021- 7/2022- 7/2023- 7/2024- 7/2025-Engineering includes PE costs, CE costs and R/W incidentals. 6/2022 6/2023 6/2024 6/2025 6/2026 Prior Prog. County: Platte Payment to KDOT for the repair of navigation lights at Centennial Bridge at 0 Engineering: MO 92 Leavenworth (Missouri River bridge on Rte. 92) from 0.2 mile east of North 4th Street Route: Job No.: 4P3473 and 0.5 mile west of Rte. 45. Project involves bridge K0941. R/W: Length: 0.63 MPO: Y Construction: 238 0 Fund Cat: Taking Care Of System Fed: 191 State: 48 Local: FFOS: A 0 0 0 Sec Cat: Rehab And Reconst Awd Date: N/A Anticipated Fed Cat: NHPP Payments: 0 TIP #: Let With: Future Cost: **0** Estimate Total: **Platte** Bridge replacement over Grove Creek 0.1 mile north of Perrin Street and 0.1 mile south County: Engineering: 50 50 20 42 Route: RT B of Main Street. Project involves bridge R0247. 4S3492 0 0 0 Job No.: 0.03 MPO: Y Length: 502 Construction: 0 Fund Cat: Taking Care Of System 532 State: 132 Fed: Local FFOS: 0 Rehab And Reconst Awd Date: 2025 Anticipated Fed Cat: NHPP 0 Payments: TIP #: Let With: Future Cost: 0 Estimate Total: Platte Payback to Tax Increment Financing Commission of Kansas City to reconstruct Rte. 152 County: 0 0 0 Engineering: CST N PLATTE and Platte Purchase Interchange. \$2,273,673 Cost Share funds. Route: PURCHASE DR R/W: Job No.: 4S3477Z 0 0 Construction: Length: 0.12 MPO: Y Fund Cat: Flexible & Other 455 Local: 0 0 0 FFOS: 2,274 Sec Cat: **System Expansion** Awd Date: Anticipated Fed Cat: **STBG** Payments: 2,274 0 TIP#: Let With: **Future Cost:** 0 Estimate Total: 2,275 Bridge rehabilitation over I-435 1 mile west of Rte. 169 and 1 mile east of NW Robinhood Platte County: 80 Engineering: 80 80 522 CST NW Lane. Project involves bridge A3287. Route: COOKINGHAM DR R/W: 0 0 **4S3489** Job No.: Construction: 7.034 0.11 Length: MPO: Y Fund Cat: Taking Care Of System Fed: **6,237** State: 1,559 Local: FFOS: 0 0 0 Rehab And Reconst Awd Date: 2025 Anticipated Fed Cat: **NHPP** Sec Cat: Payments: 0 Future Cost: TIP #: Let With: **0** Estimate Total: Platte Bridge replacement, guardrail and striping over Platte River, 1.4 mile east of Rte, F and County: 10 200 201 497 0 Engineering: Route: RT Z 0.7 mile west of Sherwood Forest. Project involves bridge S0025. 5 4S3454 R/W: 0 Job No.: 0.27 MPO: Y Length: Construction: 4,595 Fed: 4,399 Fund Cat: Taking Care Of System State: 1.099 Local: FFOS: 0 0 0 Sec Cat: Rehab And Reconst Awd Date: 2024 Anticipated Fed Cat: NHPP 0 Payments: TIP #: Let With: Future Cost: 0 Estimate Total: 5,508

^{*} Subject to the approval of the Transportation Improvement Program by the governing Metropolitan Planning Organization.



P.O. Box 270 Jefferson City, MO 65102

Construction contingency applied to construction cost in the year the project is awarded. Three percent project growth factor compounded annually is applied to right-of-way and construction costs in program years 2, 3, 4, and 5. STATE FISCAL YEAR PROJECT BUDGETING No inflation is applied to the Funding From Other Sources (FFOS) or Payments. 7/2021- 7/2022- 7/2023- 7/2024- 7/2025-Engineering includes PE costs, CE costs and R/W incidentals. 6/2022 6/2023 6/2024 6/2025 6/2026 Prior Prog. County: Various Job Order Contracting for guard cable and guardrail repair at various locations in the Engineering: 10 15 Various urban Kansas City District. Route: Job No.: 413155 R/W: Length: 0.00 MPO: Y Construction: 6,483 0 Fund Cat: Taking Care Of System AC-State: **5.198** State: 1.300 Local: FFOS: 0 0 0 Sec Cat: **Routine Maintenance** Awd Date: 2023 Anticipated Fed Cat: STBG Payments: 0 TIP #: 990264 Let With: Future Cost: 0 Estimate Total: 6.508 Various Job Order Contracting for lighting repair at various locations in the urban Kansas City County: Engineering: 1 1 0 Route: Various District. 4I3174 0 0 Job No.: 0.00 MPO: Y Length: Construction: 0 2,546 0 Fund Cat: Taking Care Of System Fed: State: 2,549 Local FFOS: **Routine Maintenance** Awd Date: 2024 Anticipated Fed Cat: Payments: 0 TIP #: 990268 Let With: Future Cost: 0 Estimate Total: Various Job Order Contracting for bridge repairs at various locations in the urban Kansas City County: 0 120 0 Engineering: Route: Various District. Job No.: 4I3176 R/W: 0 0 0.00 MPO: Y Length: 1,591 0 0 Construction: Fund Cat: Taking Care Of System AC-State: 1.369 State: Local: 0 0 FFOS: 0 Awd Date: 2024 Anticipated Fed Cat: STBG Sec Cat: **Preventive Maint** Payments: 0 990270 Future Cost: 0 Estimate Total: 1,711 TIP #: Let With: On-call work zone enforcement at various locations in the urban Kansas City District. County: Various 0 Engineering: 0 0 \$170,000 Open Container funds. Route: Various 413236 R/W: Job No.: Length: 0.00 MPO: Y Construction: Fund Cat: Safety Local: FFOS: 170 0 0 0 Sec Cat: Safety Awd Date: N/A Anticipated Fed Cat: Safety Payments: 170 0 TIP#: Let With: Future Cost: **0** Estimate Total: Various Job Order Contracting for bridge repairs at various locations in the urban Kansas City County: 10 5 0 0 0 Engineering: Route: Various District. 413240 R/W: Job No.: 0.00 MPO: Y Length: Construction: 1,500 Fund Cat: Taking Care Of System AC-State: 1.204 State: 301 Local: FFOS: 0 0 0 0 Sec Cat: Preventive Maint Awd Date: Spring 22 Anticipated Fed Cat: STBG 0 Payments: TIP #: Let With: Future Cost: 0 Estimate Total: 1,515

^{*} Subject to the approval of the Transportation Improvement Program by the governing Metropolitan Planning Organization.



P.O. Box 270 Jefferson City, MO 65102

Construction contingency applied to construction cost in the year the project is awarded. Three percent project growth factor compounded annually is applied to right-of-way and construction costs in program years 2, 3, 4, and 5. STATE FISCAL YEAR PROJECT BUDGETING No inflation is applied to the Funding From Other Sources (FFOS) or Payments. 7/2021- 7/2022- 7/2023- 7/2024- 7/2025-Engineering includes PE costs, CE costs and R/W incidentals. 6/2022 6/2024 Prior Prog. 6/2023 6/2025 6/2026 County: Various Job Order Contracting for fence repair at various locations in the urban Kansas City 14 15 0 Engineering: Various Route: Job No.: 413270 R/W: Length: 0.00 MPO: Y Construction: 200 0 0 Fund Cat: Taking Care Of System Fed: State: 215 Local: FFOS: 0 0 0 0 Sec Cat: **Routine Maintenance** Awd Date: Spring 22 Anticipated Fed Cat: State Payments: 0 TIP#: Let With: Future Cost: 0 Estimate Total: Various On-call work zone enforcement at various locations in the urban Kansas City District. County: Engineering: 1 0 0 Route: Various 4I3516 Job No.: 0.00 MPO: Y Length: Construction: 0 0 Fund Cat: Safety Local FFOS: Sec Cat: Safety Awd Date: Anticipated Fed Cat: 170 Payments: TIP #: Let With: Future Cost: 0 Estimate Total: Various On-call work zone enforcement at various locations in the urban Kansas City District. County: 0 1 0 Engineering: Route: Various Job No.: 413522 R/W: 0.00 MPO: Y Length: 0 0 Construction: Fund Cat: Safety Local: 0 0 0 FFOS: Anticipated Fed Cat: Sec Cat: Awd Date: Safety Safety 170 Payments: 0 TIP#: Let With: **Future Cost:** 171 **0** Estimate Total: County: Various Job Order Contracting for asphalt pavement repair at various locations on major and Engineering: 20 0 0 0 Various interstate routes in the urban Kansas City District. Route: 4P3060 R/W: Job No.: Length: 0.00 MPO: Y 4,000 Construction: AC-State: 3,216 Fund Cat: Taking Care Of System State: 804 Local: FFOS: 0 0 0 0 Sec Cat: **Preventive Maint** Awd Date: Spring 22 Anticipated Fed Cat: STBG Payments: 0 990221 TIP #: Let With: Future Cost: 0 Estimate Total: 4.028 Various Job Order Contracting for concrete pavement repair at various major route and County: 25 0 0 0 Engineering: Route: Various interstate locations in the urban Kansas City District. 4P3061 R/W: Job No.: 0.00MPO: Y Length: Construction: 2,000 Fund Cat: Taking Care Of System AC-State: 1.620 State: 405 Local: FFOS: 0 0 0 Sec Cat: **Preventive Maint** Awd Date: Spring 22 Anticipated Fed Cat: STBG 0 Payments: TIP#: 990222 Let With: Future Cost: 0 Estimate Total: 2,027

^{*} Subject to the approval of the Transportation Improvement Program by the governing Metropolitan Planning Organization.



P.O. Box 270 Jefferson City, MO 65102

Construction contingency applied to construction cost in the year the project is awarded. Three percent project growth factor compounded annually is applied to right-of-way and construction costs in program years 2, 3, 4, and 5. STATE FISCAL YEAR PROJECT BUDGETING No inflation is applied to the Funding From Other Sources (FFOS) or Payments. 7/2021- 7/2022- 7/2023- 7/2024- 7/2025-Engineering includes PE costs, CE costs and R/W incidentals. 6/2022 6/2023 6/2024 6/2025 6/2026 Prior Prog. County: Various Job Order Contracting for fence repair at various locations in the urban Kansas City 0 16 Engineering: Various Route: Job No.: 4P3117 R/W: Length: 0.00 MPO: Y Construction: 0 212 0 Fund Cat: Taking Care Of System 228 Fed: State: Local: FFOS: 0 0 0 Sec Cat: **Routine Maintenance** Awd Date: 2024 Anticipated Fed Cat: State Payments: 0 TIP#: Let With: Future Cost: 0 Estimate Total: Various Job Order Contracting for concrete pavement repair at various major route locations in County: Engineering: 1 40 0 Route: Various the urban Kansas City District. 4P3188 0 0 Job No.: Length: 0.00 MPO: Y Construction: 0 2,122 0 Fund Cat: Taking Care Of System AC-State: 1,732 State: 432 Local FFOS: Preventive Maint Awd Date: 2024 Anticipated Fed Cat: STBG 0 Payments: TIP #: Let With: Future Cost: 0 Estimate Total: 2.167 Various Job Order Contracting for lighting repair at various locations in the urban Kansas City County: 20 0 173 0 0 Engineering: Route: Various District. Job No.: 4P3271 R/W: 0.00 MPO: Y Length: 2,400 0 0 Construction: Fund Cat: Taking Care Of System State: 2.573 0 0 0 FFOS: Anticipated Fed Cat: Sec Cat: **Routine Maintenance** Awd Date: Spring 22 State Payments: 0 0 Estimate Total: 2,593 TIP#: Let With: Future Cost: Replace signage at various locations in the urban Kansas City District. County: Various 60 0 Engineering: 50 95 0 Various Route: 4P3402 R/W: Job No.: 0 0.00 MPO: Y Length: Construction: 1,030 AC-State: Fund Cat: Taking Care Of System 940 235 State: Local: FFOS: 0 0 Anticipated Fed Cat: Sec Cat: **Routine Maintenance** Awd Date: Fall 22 STBG Payments: 0 TIP#: Let With: Future Cost: 0 Estimate Total: 1.235 Various Signal interconnect at various locations in the urban Kansas City District. County: 30 151 0 0 0 Engineering: Route: Various 4P3403 R/W: Job No.: 0.00 MPO: Y Length: Construction: 1,075 Fund Cat: Taking Care Of System AC-State: 981 State: **245** Local: FFOS: 0 0 0 0 Sec Cat: **Systems Operations** Awd Date: Spring 22 Anticipated Fed Cat: STBG 0 Payments: TIP #: Let With: Future Cost: 0 Estimate Total: 1,256

^{*} Subject to the approval of the Transportation Improvement Program by the governing Metropolitan Planning Organization.



TIP #:

Let With:

2022-2026 Highway and Bridge Construction Schedule

P.O. Box 270 Jefferson City, MO 65102

5.355

Payments:

Construction contingency applied to construction cost in the year the project is awarded. Three percent project growth factor compounded annually is applied to right-of-way and construction costs in program years 2, 3, 4, and 5. STATE FISCAL YEAR PROJECT BUDGETING No inflation is applied to the Funding From Other Sources (FFOS) or Payments. 7/2021- 7/2022- 7/2023- 7/2024- 7/2025-Engineering includes PE costs, CE costs and R/W incidentals. 6/2022 Prior Prog. 6/2023 6/2024 6/2025 6/2026 County: Various Bridge rehabilitation at various locations within the urban Kansas City District. Project 10 45 177 0 Engineering: Various involves bridge L0232. Route: Job No.: 4P3468 R/W: Length: 0.00 MPO: Y Construction: 2,060 0 Fund Cat: Taking Care Of System Fed: 1.826 State: 456 Local: FFOS: 0 0 0 Sec Cat: Rehab And Reconst Awd Date: 2023 Anticipated Fed Cat: NHPP Let With: 4S3449 Future Cost: Payments: 0 TIP #: 0 Estimate Total: 2,292 Various Job Order Contracting for asphalt pavement repair at various locations on major and 0 County: Engineering: 5 5 5 Route: Various interstate routes in the urban Kansas City District. 4P3523 R/W: 0 Job No.: 0.00 MPO: Y Length: Construction: 0 4,244 Fund Cat: Taking Care Of System AC-State: 3,407 State: 852 Local FFOS: Preventive Maint Awd Date: 2024 Anticipated Fed Cat: STBG 0 Payments: TIP #: Let With: Future Cost: 0 Estimate Total: Various ITS operations, staffing, and equipment for the KC Scout Intelligent Transportation County: 0 0 0 Engineering: System at the Transportation Management Center (TMC) building, Payment transfer Route: Various Job No.: 403237 \$2.885 million to MoDOT's operations budget, \$2.47 million from KDOT. R/W: 0.00 MPO: Y Length: 0 Construction: Fund Cat: Taking Care Of System AC-State: 2.886 Local: 2,470 0 FFOS: 2,470 0 0 Anticipated Fed Cat: STBG Sec Cat: **Systems Operations** Awd Date: N/A Payments: 5,355 Future Cost: TIP#: 0 Estimate Total: 5,356 Let With: Emergency response operations and staffing in the urban Kansas City District. These County: Various 0 Engineering: 1 0 0 Various funds will be transferred to the District Operations budget. Route: 403238 R/W: Job No.: Length: 0.00 MPO: Y Construction: Fund Cat: Taking Care Of System 333 Local: FFOS: 0 0 0 Sec Cat: **Systems Operations** Awd Date: N/A Anticipated Fed Cat: STBG Payments: 1,665 0 Future Cost: TIP #: Let With: **0** Estimate Total: **1.666** Various ITS operations, staffing, and equipment for the KC Scout Intelligent Transportation County: 1 0 0 Engineering: Route: Various System at the Transportation Management Center (TMC) building. Payment transfer of 403479 \$2,885,000 to the District Operation budget and \$2,470,000 KDOT. R/W: Job No.: 0.00 Length: MPO: Y Construction: Fund Cat: Taking Care Of System AC-State: 2.886 State: 0 Local: 2,470 FFOS: 0 0 2,470 0 Sec Cat: Systems Operations Awd Date: N/A Anticipated Fed Cat: STBG

Future Cost:

0 Estimate Total: 5,356

^{*} Subject to the approval of the Transportation Improvement Program by the governing Metropolitan Planning Organization.



P.O. Box 270 Jefferson City, MO 65102

Construction contingency applied to construction cost in the year the project is awarded. Three percent project growth factor compounded annually is applied to right-of-way and construction costs in program years 2, 3, 4, and 5. STATE FISCAL YEAR PROJECT BUDGETING No inflation is applied to the Funding From Other Sources (FFOS) or Payments. 7/2021- 7/2022- 7/2023- 7/2024- 7/2025-Engineering includes PE costs, CE costs and R/W incidentals. 6/2022 6/2023 6/2024 6/2025 6/2026 Prior Prog. County: Various Emergency response operations and staffing in the urban Kansas City District. STIP Engineering: Various funds will be transferred to the District Operation budget. Route: Job No.: 403480 R/W: Length: 0.00 MPO: Y Construction: 0 0 Fund Cat: Taking Care Of System 333 Local: FFOS: 0 0 0 Sec Cat: **Systems Operations** Awd Date: N/A Anticipated Fed Cat: STBG Payments: 1,665 TIP#: Let With: 0 Estimate Total: 1,666 Future Cost: Various ITS asset management and device replacements at various locations in the urban Kansas County: Engineering: 155 30 0 0 Route: Various City District. 4Q3481 R/W: 0 0 Job No.: 0.00MPO: Y Length: Construction: 2,154 0 Fund Cat: Taking Care Of System AC-State: 1,871 State: 468 Local FFOS: 0 **Systems Operations** Awd Date: Summer 22 Anticipated Fed Cat: STBG 0 Payments: TIP#: Let With: Future Cost: 0 Estimate Total: Various Emergency response operations and staffing in the urban Kansas City District. These County: 0 1 0 Engineering: funds will be transferred to the District Operation budget. Route: Various Job No.: 403524 R/W: 0.00 MPO: Y Length: 0 0 Construction: Fund Cat: Taking Care Of System Local: 0 0 0 FFOS: Anticipated Fed Cat: STBG Sec Cat: **Systems Operations** Awd Date: N/A Payments: 0 1,665 TIP#: **Future Cost:** 0 Estimate Total: 1,666 Let With: ITS operations, staffing, and equipment for the KC Scout Intelligent Transportation County: Various 0 Engineering: 0 1 0 Various System at the Transportation Management Center (TMC) building. Payment transfer of Route: 403525 \$2.885 million to the MoDOT's operations budget and \$2.496 million from KDOT. R/W: Job No.: Length: 0.00 MPO: Y Construction: AC-State: 2,886 Fund Cat: Taking Care Of System State: Local: 2,496 FFOS: 0 2,496 Sec Cat: **Systems Operations** Awd Date: N/A Anticipated Fed Cat: STBG 5,381 Payments: 0 Let With: 0 Estimate Total: 5.382 TIP #: Future Cost: Various Bridge rehabilitation at various locations in the urban Kansas City District. County: 10 226 0 0 0 Engineering: Route: Various 4S3383B R/W: Job No.: 0.00 MPO: Y Length: Construction: 1,987 Fund Cat: Taking Care Of System Fed: **1.771** State: 442 Local: FFOS: 0 0 0 0 Anticipated Fed Cat: Sec Cat: Preventive Maint Awd Date: Winter 22 NHPP 0 Payments: TIP #: Let With: Future Cost: 0 Estimate Total: 2.223

^{*} Subject to the approval of the Transportation Improvement Program by the governing Metropolitan Planning Organization.



Jefferson City, MO 65102



2022-2026 Highway and Bridge Construction Schedule

P.O. Box 270

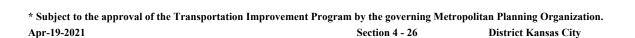
Construction contingency applied to construction cost in the year the project is awarded.

Three percent project growth factor compounded annually is applied to right-of-way and construction costs in program years 2, 3, 4, and 5.

No inflation is applied to the Funding From Other Sources (FFOS) or Payments. Engineering includes PE costs, CE costs and R/W incidentals.

STATE FISCAL YEAR PROJECT BUDGETING

Engineering includes I E costs, CE costs and R/W includentais.					Prior Prog.	6/2022	6/2023	6/2024	6/2025	6/2026		
County: Various Payback beginning in SFY 2008 for Safe and Sound bridges in urban Kansas City Route: Various District.				Engineering:	0	0	0	0	0	0		
Job No.:	5B0800S	District.	-			R/W:	61	0	0	0	0	0
Length: Fund Cat:	0.00 MPO: Taking Care Of System		PA	Fed:	0 State: 19,335 Local: 0	Construction:	0	0	0	0	0	0
Sec Cat:	Rehab And Reconst	Awd Date:	N/A	Anticipated Fed Cat:	State	FFOS:	61	0	0	0	0	0
TIP #:	990107 Let With:			Future Cost:	25,001 - Estimate Total: 61,257	Payments:	41,861	3,867	3,867	3,867	3,867	3,867







P.O. Box 270 Jefferson City, MO 65102

Construction contingency applied to construction cost in the year the project is awarded. Three percent project growth factor compounded annually is applied to right-of-way and construction costs in program years 2, 3, 4, and 5.

No inflation is applied to the Funding From Other Sources (FFOS) or Payments.

Engineering includes PE costs, CE costs and R/W incidentals.

	STATE FISCAL YEAR PROJECT BUDGETING							
	Prior	7/2021-	7/2022-	7/2023-	7/2024-	7/2025-		
	Prog.	6/2022	6/2023	6/2024	6/2025	6/2026		
FFOS:	61	22,214	17,539	7,284	1,863	3,708		
Total R/W:	194	2,929	209	64	82	0		
Total Construction:	0	72,334	136,138	150,404	23,567	20,554		
Paybacks:	41,861	19,930	11,057	11,083	3,867	3,867		
Sub-Total:	42,055	95,193	147,404	161,551	27,516	24,421		
Total Engineering:	6,615	11,886	14,307	12,030	2,745	2,332		
Grand Total:	48,670	107,079	161,711	173,581	30,261	26,753		
	_	2022	2023	2024	2025	2026		
	State	27,270	28,478	34,477	9,144	8,445		
	AC-State	21,323	22,051	18,250	2,781	5,029		
	Local	3,067	4,150	2,496	0	0		
Sul	o-total State	51,660	54,679	55,223	11,925	13,474		
Federal								
Sub-t	Sub-total Federal			118,358	18,336	13,279		
G	rand Total	107,079	161,711	173,581	30,261	26,753		

Project Count: 126

^{*} Subject to the approval of the Transportation Improvement Program by the governing Metropolitan Planning Organization.

Apr-19-2021 Section 4 - 1 District Kansas City

District Program Summary Kansas City (Urban) (Dollars in Millions)

Amounts include construction and right of way, excludes engineering.

State Fiscal Year	2022	2023	2024	2025	2026
Statewide Interstate And Major Bridge - Available					
Statewide Interstate And Major Bridge - FFOS	0.000	0.000	0.000	0.000	0.000
Statewide Interstate And Major Bridge - Fund Transfers	0.000	0.000	0.000	0.000	0.000
Statewide Interstate And Major Bridge - Carryover	-33.140	0.000	0.000	0.000	0.000
Award and Completed Project Adjustments	0.000	0.000	0.000	0.000	0.000
Statewide Interstate And Major Bridge - Total Available	-33.140	0.000	0.000	0.000	0.000
Statewide Interstate And Major Bridge - Programmed	0.000	0.000	0.000	0.000	0.000
Safety - Available	3.562	3.665	3.671	3.670	3.670
Safety - FFOS	1.483	4.556	2.106	0.000	0.000
Safety - Fund Transfers	0.000	0.000	0.000	0.000	0.000
Safety - Carryover	1.320	0.000	0.000	0.000	0.000
Award and Completed Project Adjustments	-0.148	-0.428	0.093	-0.052	0.000
Safety - Total Available	6.217	7.793	5.870	3.618	3.670
Safety - Programmed	11.625	9.728	2.591	0.000	0.000
Taking Care Of System - Available	81.539	84.089	83.864	86.380	88.971
Taking Care Of System - FFOS	9.930	12.983	5.178	1.863	3.708
Taking Care Of System - Fund Transfers	1.248	10.434	36.828	0.131	0.000
Taking Care Of System - Carryover	-21.348	0.000	0.000	0.000	0.000
Award and Completed Project Adjustments	6,996	-1.141	-3.439	-8.024	0.000
Taking Care Of System - Total Available	78.365	106.365	122.431	80.350	92.679
Taking Care Of System - Programmed	72.767	137.676	158.959	27.514	24.421
Flexible & Other - Available					
Flexible & Other - FFOS	10.801	0.000	0.000	0.000	0.000
Flexible & Other - Fund Transfers	0.000	0.000	0.000	0.000	0.000
Flexible & Other - Carryover	-9.674	0.000	0.000	0.000	0.000
Award and Completed Project Adjustments	0.000	0.000	0.000	0.000	0.000
Flexible & Other - Total Available	1.127	0.000	0.000	0.000	0.000
Flexible & Other - Programmed	10.801	0.000	0.000	0.000	0.000
Statewide Safety - Available					
Statewide Safety - FFOS	0.000	0.000	0.000	0.000	0.000
Statewide Safety - Fund Transfers	0.000	0.000	0.000	0.000	0.000
Statewide Safety - Carryover	-1.453	0.000	0.000	0.000	0.000
Award and Completed Project Adjustments	0.000	0.000	0.000	0.000	0.000
Statewide Safety - Total Available	-1.453	0.000	0.000	0.000	0.000
Statewide Safety - Programmed	0.000	0.000	0.000	0.000	0.000
Statewide Major Projects & Emerging Needs - Available					
Statewide Major Projects & Emerging Needs - FFOS	0.000	0.000	0.000	0.000	0.000
Statewide Major Projects & Emerging Needs - Fund Transfers	0.000	0.000	0.000	0.000	0.000
Statewide Major Projects & Emerging Needs - Carryover	0.000	0.000	0.000	0.000	0.000
Award and Completed Project Adjustments		0.000	0.000		
Statewide Major Projects & Emerging Needs - Total Available	0.000	0.000	0.000	0.000	0.000
Statewide Major Projects & Emerging Needs - Programmed	0.000	0.000	0.000	0.000	0.000
Statewide Amendment 3 - Available					
Statewide Amendment 3 - FFOS	0.000	0.000	0.000	0.000	0.000
Statewide Amendment 3 - Fund Transfers	0.000	0.000	0.000	0.000	0.000
Statewide Amendment 3 - Carryover	6.200	0.000	0.000	0.000	0.000
Award and Completed Project Adjustments	0.000	0.000	0.000	0.000	0.000
Statewide Amendment 3 - Total Available	6.200	0.000	0.000	0.000	0.000
Statewide Amendment 3 - Programmed	0.000	0.000	0.000	0.000	0.000
Parente / anendment 3 - 110grammed	0.000	0.000	0.000	0.000	0.000

District Program Summary Kansas City (Urban) (Dollars in Millions)

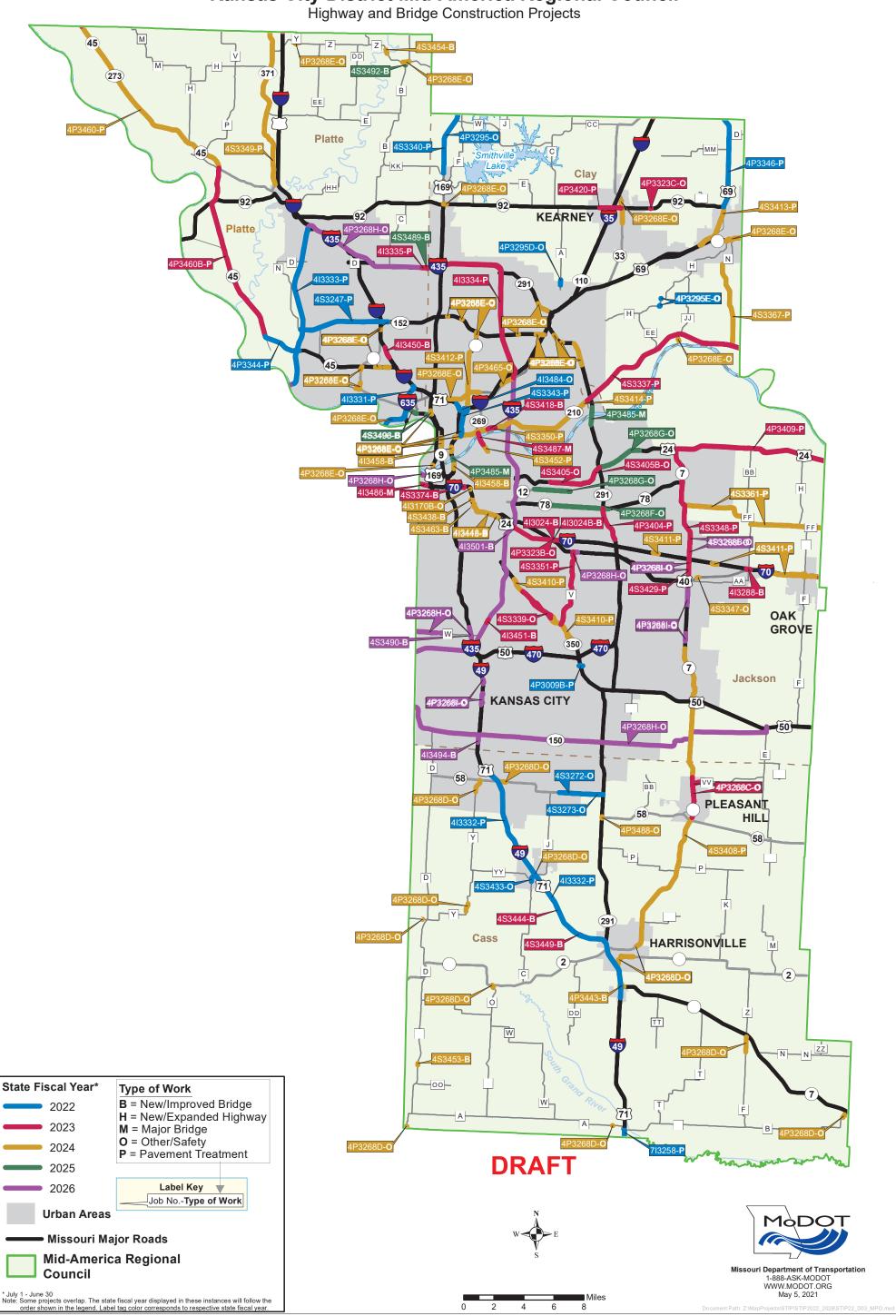
Amounts include construction and right of way, excludes engineering.

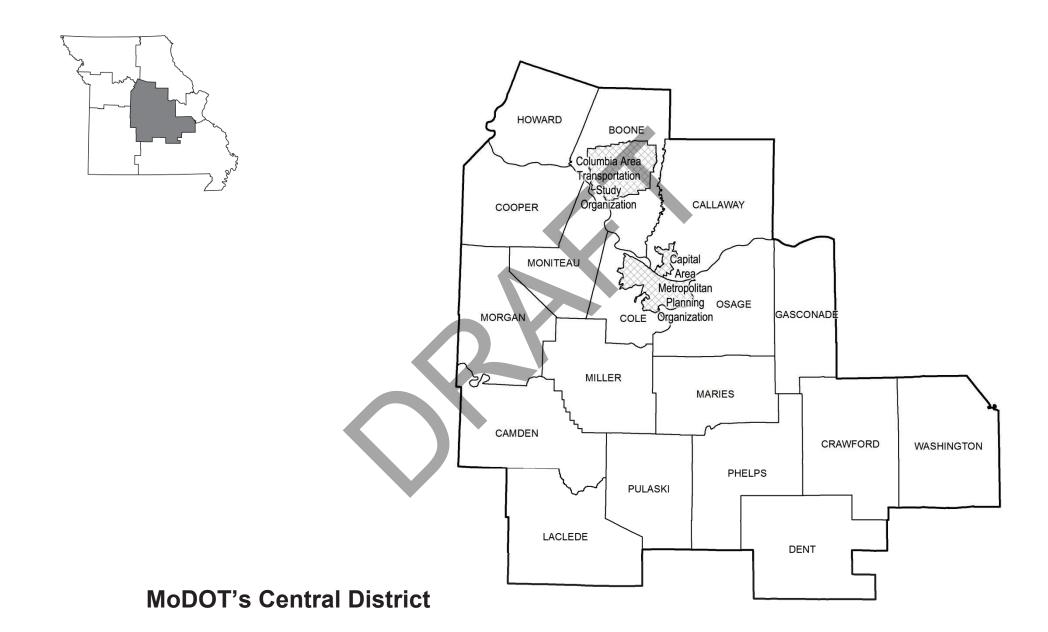
Total Categorized Funding Available by SFY		114.158	128.301	83.968	96.349
Total Flexible Funds Available	20.187	51.254	39.931	29.920	42.185
Adjustments	6.848	-1.569	-3.346	-8.076	0.000
Carryovers	-58.095				
Total Available by SFY	77.503	165.412	168.232	113.888	138.534
Total Programmed by SFY	95.193	147.404	161.550	27.514	24.421




Statewide Transportation Improvement Program 2022-2026

Kansas City District Mid-America Regional Council





PROJECT DESCRIPTION KEY







P.O. Box 270 Jefferson City, MO 65102

Construction contingency applied to construction cost in the year the project is awarded. Three percent project growth factor compounded annually is applied to right-of-way and construction costs in program years 2, 3, 4, and 5. STATE FISCAL YEAR PROJECT BUDGETING No inflation is applied to the Funding From Other Sources (FFOS) or Payments. 7/2021- 7/2022- 7/2023- 7/2024- 7/2025-Engineering includes PE costs, CE costs and R/W incidentals. 6/2022 6/2023 6/2024 6/2025 6/2026 Prior Prog. County: Benton Pavement improvement from Rte. 5 to Rte. AA. 10 125 Engineering: **MO** 7 Route: Job No.: 5P3325 R/W: Length: 15.83 MPO: N Construction: 0 1,616 0 Fund Cat: Taking Care Of System Fed: **1.407** State: 352 Local: FFOS: 0 0 0 Sec Cat: Thin Lift Overlay Awd Date: 2024 Anticipated Fed Cat: NHPP Payments: 0 TIP#: Let With: Future Cost: 0 Estimate Total: 1,762 **Boone** Bridge improvement over Bonne Femme Creek. Project involves bridge W0559. County: Engineering: 10 66 146 0 0 Route: MO 163 5S3412 10 Job No.: 0 0.16 MPO: Y Length: Construction: 0 700 0 Fund Cat: Taking Care Of System 738 State: 184 Fed: Local FFOS: 0 Rehab And Reconst Awd Date: 2023 Anticipated Fed Cat: NHPP 0 Payments: TIP #: Let With: Future Cost: 0 Estimate Total: **Boone** Pavement resurfacing from I-70 to Rte. K. County: 402 0 87 0 Engineering: MO 163 Route: Job No.: 5S3496 R/W: 0 5.52 MPO: Y Length: 3,876 0 Construction: Fund Cat: Taking Care Of System State: Local: 0 FFOS: 0 0 Awd Date: Fall 22 Anticipated Fed Cat: NHPP Sec Cat: Thin Lift Overlay Payments: Future Cost: TIP#: 0 Estimate Total: 4,365 Let With: Pavement resurfacing from Rte. B to Rte. 54. Tom Bass Road from south of E Mever County: **Boone** 50 0 Engineering: 1.890 0 0 **US 63** Industrial Drive to north of E Meyer Industrial Drive and Ponderosa Street from E Meyer Route: 5P3409 Industrial Drive to Gans Creek and high friction surface treatment on various curves. R/W: Job No.: Length: 63.01 MPO: Y Construction: 14,898 Fund Cat: Taking Care Of System Fed: 13,430 State: **3,358** Local: FFOS: 0 0 Sec Cat: Thin Lift Overlay Awd Date: Fall 21 Anticipated Fed Cat: **NHPP** Payments: 0 TIP#: Let With: Future Cost: 0 Estimate Total: 16.838 Boone Pavement improvement from Rte. 763 to Rte. B and Rte. K from Rte. 163 to Katy Trail. County: 5 594 0 0 Engineering: Route: US 63 5P3511 R/W: 0 Job No.: 10.79 MPO: Y Length: Construction: 4,729 Fund Cat: Taking Care Of System Fed: **4.262** State: **1.066** Local: FFOS: 0 0 0 Sec Cat: Thin Lift Overlay Awd Date: 2023 Anticipated Fed Cat: NHPP 0 Payments: TIP #: Let With: Future Cost: 0 Estimate Total: 5,328

^{*} Subject to the approval of the Transportation Improvement Program by the governing Metropolitan Planning Organization.



P.O. Box 270 Jefferson City, MO 65102

Construction contingency applied to construction cost in the year the project is awarded. Three percent project growth factor compounded annually is applied to right-of-way and construction costs in program years 2, 3, 4, and 5. STATE FISCAL YEAR PROJECT BUDGETING No inflation is applied to the Funding From Other Sources (FFOS) or Payments. 7/2021- 7/2022- 7/2023- 7/2024- 7/2025-Engineering includes PE costs, CE costs and R/W incidentals. 6/2022 6/2023 6/2024 6/2025 6/2026 Prior Prog. County: **Boone** Bridge rehabilitation over Little Cedar Creek and over Cedar Creek, Project involves 64 77 0 Engineering: IS 70 bridges L0948 and L0949. Route: Job No.: 513413 R/W: Length: 0.08 MPO: Y Construction: 775 0 0 Fund Cat: Taking Care Of System State: 86 Fed: 766 Local: FFOS: 0 0 0 Sec Cat: Rehab And Reconst Awd Date: Winter 22 Anticipated Fed Cat: NHFP Payments: 0 TIP#: Let With: 0 Estimate Total: Future Cost: **Boone** Pavement improvement from Cooper County line to Callaway County line. County: 1,186 Engineering: 1 20 200 Route: IS 70 513534 0 0 0 Job No.: 21.65 MPO: Y Length: Construction: 0 12,163 Fund Cat: Taking Care Of System Fed: 12,214 State: 1,357 Local FFOS: Thin Lift Overlay Awd Date: 2026 Anticipated Fed Cat: NHPP Payments: TIP #: Let With: Future Cost: 0 Estimate Total: 13.571 Boone Pavement improvement from Stadium Boulevard to Rte. 63. County: 709 1,000 2,308 0 Engineering: Route: IS 70 Job No.: 513577 R/W: 0 4.99 MPO: Y Length: 31,920 0 0 Construction: Fund Cat: Taking Care Of System State: 3,594 Local: FFOS: 0 0 0 Awd Date: 2024 Anticipated Fed Cat: NHPP Sec Cat: Thin Lift Overlay Payments: **Future Cost:** TIP#: 0 Estimate Total: 35,937 Let With: Payement improvement from Big Bear Boulevard to Bus, 70, Bus, 70 from Sexton Road to County: **Boone** 80 Engineering: 244 0 0 MO 763 Eastland Circle and Rte. 763 from Rte. 63 to Rte. VV. Route: 5S3519 R/W: Job No.: Length: 4.24 MPO: Y Construction: 1,784 Fund Cat: Taking Care Of System Fed: 1,686 422 State: Local: FFOS: 0 0 Sec Cat: Thin Lift Overlay Awd Date: 2023 Anticipated Fed Cat: **NHPP** Payments: 0 TIP#: Let With: Future Cost: 0 Estimate Total: 2.108 Boone Pavement resurfacing from Rte, 63 to end of state maintenance, Rte, H from Rte, 63 to County: 25 151 0 0 Engineering: Route: RT AB end of state maintenance and Log Providence Road from Rte. 163 to end of state 0 5S3471 R/W: 0 Job No.: maintenance. 8.56 MPO: N Length: Construction: 1.093 Fund Cat: Taking Care Of System AC-State: 1.015 State: 254 Local: FFOS: 0 0 0 Thin Lift Overlay Sec Cat: Awd Date: Fall 22 Anticipated Fed Cat: STBG 0 Payments: TIP #: Let With: Future Cost: 0 Estimate Total: 1,269

^{*} Subject to the approval of the Transportation Improvement Program by the governing Metropolitan Planning Organization.



P.O. Box 270 Jefferson City, MO 65102

Construction contingency applied to construction cost in the year the project is awarded. Three percent project growth factor compounded annually is applied to right-of-way and construction costs in program years 2, 3, 4, and 5. STATE FISCAL YEAR PROJECT BUDGETING No inflation is applied to the Funding From Other Sources (FFOS) or Payments. 7/2021- 7/2022-7/2023- 7/2024- 7/2025-Engineering includes PE costs, CE costs and R/W incidentals. 6/2022 **Prior Prog** 6/2023 6/2024 6/2025 6/2026 County: **Boone** Interchange improvement at Rte. 63 in Columbia. 275 100 424 407 Engineering: RT AC Route: Job No.: 5P3433 R/W: 5,150 Length: 0.19 MPO: Y Construction: 0 4,321 0 Fund Cat: Flexible & Other Fed: **8.322** State: **2.080** Local: FFOS: 0 A 0 Sec Cat: System Expansion Awd Date: 2024 Anticipated Fed Cat: NHPP 0 Estimate Total: 10,67 Payments: 0 TIP#: Let With: Future Cost: **Boone** Bridge improvement over I-70. Project involves bridge L0286. County: Engineering: 1 1 48 168 Route: RT B 5S3531 0 0 11 Job No.: 0.04 MPO: Y Length: Construction: 0 0 1.327 Fund Cat: Taking Care Of System Fed: 1,247 State: 310 Local FFOS: 0 Rehab And Reconst Awd Date: 2026 Anticipated Fed Cat: NHPP 0 Payments: TIP #: Let With: Future Cost: 0 Estimate Total: Boone Bridge improvement over Coon Creek and over Perche Creek, Project involves bridges County: 0 221 245 0 Engineering: RT F P0384 and P0383. Route: Job No.: 5S3447 R/W: 20 0 0.31 MPO: N Length: 1,470 0 Construction: Fund Cat: Taking Care Of System State: Local: 0 FFOS: 0 0 Awd Date: 2023 Anticipated Fed Cat: NHPP Sec Cat: Rehab And Reconst Payments: 0 TIP#: **Future Cost:** 0 Estimate Total: 1,956 Let With: Boone Bridge rehabilitation over I-70. Project involves bridge A0491. County: 10 0 Engineering: 290 0 0 CRD SORRELS Route: OVERPASS DR R/W: 1 5S3410 Job No.: Construction: 1,017 0.04 Length: MPO: Y Fund Cat: Taking Care Of System Fed: 1.047 State: 261 Local: FFOS: 0 0 Rehab And Reconst Awd Date: Winter 22 Anticipated Fed Cat: **NHPP** Sec Cat: Payments: 0 TIP #: Let With: Future Cost: **0** Estimate Total: **1.318** Callaway Pavement resurfacing from Audrain County line to County Road 143. County: 41 180 0 0 0 Engineering: Route: **US 54** 5P3401 R/W: Job No.: 7.03 MPO: N Length: Construction: 2,306 Fund Cat: Taking Care Of System Fed: 1.989 State: 497 Local: FFOS: 0 0 0 Sec Cat: Thin Lift Overlay Awd Date: Fall 21 Anticipated Fed Cat: NHPP 0 Payments: TIP#: Let With: Future Cost: 0 Estimate Total: 2,527

^{*} Subject to the approval of the Transportation Improvement Program by the governing Metropolitan Planning Organization.



P.O. Box 270 Jefferson City, MO 65102

Construction contingency applied to construction cost in the year the project is awarded. Three percent project growth factor compounded annually is applied to right-of-way and construction costs in program years 2, 3, 4, and 5. STATE FISCAL YEAR PROJECT BUDGETING No inflation is applied to the Funding From Other Sources (FFOS) or Payments. 7/2021- 7/2022-7/2023- 7/2024- 7/2025-Engineering includes PE costs, CE costs and R/W incidentals. 6/2022 6/2025 6/2026 **Prior Prog** 6/2023 6/2024 County: Callaway Roadway improvement north of Missouri River bridge in Jefferson City. 200 50 104 269 Engineering: **US 54** Route: Job No.: 5P3497 R/W: 663 Length: 0.51 MPO: Y Construction: 0 2,981 0 Fund Cat: Flexible & Other Fed: **3.253** State: 814 Local: FFOS: 0 A 0 Sec Cat: System Expansion Awd Date: 2024 Anticipated Fed Cat: NHPP Payments: TIP#: Let With: Future Cost: 0 Estimate Total: 4,26 Callaway Interchange improvement at Simon Boulevard and Rte. OO. County: Engineering: 305 679 0 0 Route: **US 54** 5P3576 90 0 Job No.: 0.60 MPO: Y Length: Construction: 3,587 0 Fund Cat: Flexible & Other AC-State: 3,730 State: 931 Local FFOS: 0 Sec Cat: System Expansion Awd Date: 2023 Anticipated Fed Cat: STBG 0 Payments: TIP #: Let With: Future Cost: 0 Estimate Total: County: Callaway Bridge improvement over Rte. 54 includes Rte. 94, Rte. H and Rte. W over Rte. 54. 0 115 364 0 Engineering: **US 63** Project involves bridges A3508, A4635 and twin bridges A3539. Route: Job No.: 5S3458 R/W: 0 0.15 MPO: Y Length: 1,708 0 Construction: Fund Cat: Taking Care Of System Fed: 1,749 State: Local: 0 FFOS: 0 0 Awd Date: 2023 Anticipated Fed Cat: NHPP Sec Cat: Rehab And Reconst Payments: Let With: 5S3443 **Future Cost:** TIP#: **0** Estimate Total: **2,187** Payement improvement from 0.7 mile west of Rte. Z and Rte. A to Montgomery County County: Callaway Engineering: 13 205 0 0 **IS 70** Route: line. 513455 R/W: Job No.: 10.18 MPO: N Length: Construction: 2,339 Fund Cat: Taking Care Of System Fed: 2,301 256 State: Local: FFOS: 0 0 0 Sec Cat: Thin Lift Overlay Awd Date: 2023 Anticipated Fed Cat: NHPP Payments: 0 TIP#: Let With: Future Cost: **0** Estimate Total: **2.55**? Callaway Pavement improvement from Rte. 54 to the Montgomery County line. County: 2 62 517 0 Engineering: Route: IS 70 513529 R/W: 0 0 Job No.: 6.59 MPO: N Length: Construction: 4,725 Fund Cat: Taking Care Of System Fed: **4.776** State: 530 Local: FFOS: 0 0 0 Sec Cat: Thin Lift Overlay Awd Date: 2024 Anticipated Fed Cat: NHPP 0 Payments: TIP#: Let With: Future Cost: 0 Estimate Total: 5,306

^{*} Subject to the approval of the Transportation Improvement Program by the governing Metropolitan Planning Organization.



P.O. Box 270 Jefferson City, MO 65102

Construction contingency applied to construction cost in the year the project is awarded. Three percent project growth factor compounded annually is applied to right-of-way and construction costs in program years 2, 3, 4, and 5. STATE FISCAL YEAR PROJECT BUDGETING No inflation is applied to the Funding From Other Sources (FFOS) or Payments. 7/2021- 7/2022- 7/2023- 7/2024- 7/2025-Engineering includes PE costs, CE costs and R/W incidentals. 6/2022 6/2023 6/2024 6/2025 6/2026 Prior Prog. County: Callaway Bridge improvement over Hillers Creek. Project involves bridge A2361. 24 123 Engineering: RT BB Route: Job No.: 583463 R/W: 5 Length: 0.10 MPO: N Construction: 0 472 0 Fund Cat: Taking Care Of System 500 State: 125 Local: FFOS: 0 0 0 Sec Cat: Rehab And Reconst Awd Date: 2024 Anticipated Fed Cat: NHPP Payments: TIP#: Let With: Future Cost: **0** Estimate Total: Callaway Pavement improvement from Bus. 54 to Rte. 94, Rte. AE from Rte. J to Rte. TT, Rte. TT County: Engineering: 150 231 0 0 Route: RT C from Rte. AE to end of state maintenance, Rte. OO from Rte. AA to end of state 5S3520 maintenance and Rte. AA from Rte. OO to Rte. 94. 0 0 Job No.: 35.51 MPO: N Length: Construction: 2,900 0 Fund Cat: Taking Care Of System AC-State: 2,625 State: 656 Local FFOS: 0 Thin Lift Overlay Sec Cat: Awd Date: 2023 Anticipated Fed Cat: STBG 0 Payments: TIP #: Let With: Future Cost: 0 Estimate Total: 3.281 County: Callaway Pavement improvement from Rte. O to Rte. 94 and Rte. AD from Rte. C to the end of 0 3 55 0 Engineering: RT CC Route: state maintenance. Job No.: 5S3441 R/W: 0 9.62 MPO: N Length: 615 0 Construction: Fund Cat: Taking Care Of System AC-State: State: Local: 0 0 FFOS: 0 Awd Date: 2023 Anticipated Fed Cat: STBG Sec Cat: Thin Lift Overlay Payments: 0 TIP#: Future Cost: Let With: **0** Estimate Total: Pavement resurfacing and add rumblestripes from I-70 to Rte. 94. \$1,857,000 Open County: Callaway 219 0 Engineering: 446 0 0 RT D Route: Container funds. 5S3317 R/W: Job No.: 10 18.36 MPO: N Length: Construction: 3,370 AC-State: 3,061 Fund Cat: Taking Care Of System State: 765 Local: FFOS: 1,857 0 0 Sec Cat: Thin Lift Overlay Awd Date: Fall 21 Anticipated Fed Cat: STBG Payments: 0 TIP#: Let With: Future Cost: **0** Estimate Total: **4.045** Callaway Bridge improvement over Millers Creek. Project involves bridge N0743. County: 71 143 0 0 Engineering: Route: RT J 5S3443 R/W: 5 0 Job No.: 0.08 MPO: N Length: Construction: 649 Fund Cat: Taking Care Of System Fed: 694 State: 174 Local: FFOS: 0 0 0 Sec Cat: Rehab And Reconst Awd Date: 2023 Anticipated Fed Cat: NHPP 0 Payments: TIP #: Let With: 5S3458 Future Cost: 0 Estimate Total:

^{*} Subject to the approval of the Transportation Improvement Program by the governing Metropolitan Planning Organization.



P.O. Box 270 Jefferson City, MO 65102

Construction contingency applied to construction cost in the year the project is awarded. Three percent project growth factor compounded annually is applied to right-of-way and construction costs in program years 2, 3, 4, and 5. STATE FISCAL YEAR PROJECT BUDGETING No inflation is applied to the Funding From Other Sources (FFOS) or Payments. 7/2021- 7/2022- 7/2023- 7/2024- 7/2025-Engineering includes PE costs, CE costs and R/W incidentals. 6/2022 6/2023 6/2024 Prior Prog. 6/2025 6/2026 County: Camden Bridge rehabilitation over the Lake of the Ozarks. Project involves bridge J0832. 76 33 Engineering: **US 54** Route: Job No.: 5P3270 R/W: Length: 0.37 Construction: 354 0 Fund Cat: Taking Care Of System FFOS: 0 0 0 Sec Cat: Rehab And Reconst Awd Date: 2023 Anticipated Fed Cat: NHPP Payments: 0 TIP#: Let With: 5P3460 **0** Estimate Total: Future Cost: Camden Bridge improvement over Grand Glaize arm and over Niangua River. Project involves County: Engineering: 15 55 0 0 Route: **US 54** bridges A5310 and A5753. 5P3460 0 0 Job No.: Length: 0.57 MPO: N Construction: 0 387 Fund Cat: Taking Care Of System 366 State: 91 Fed: Local FFOS: 0 Rehab And Reconst Awd Date: 2023 Anticipated Fed Cat: NHPP 0 Payments: TIP #: Let With: 5P3270 Future Cost: 0 Estimate Total: Camden Pavement resurfacing from the Grand Glaize bridge to west of East Osage Beach County: 0 120 0 0 Engineering: **US 54** Parkway. Route: Job No.: 5P3499 R/W: 8.51 MPO: N Length: 1,248 0 Construction: Fund Cat: Taking Care Of System State: Local: 0 0 0 FFOS: Awd Date: Anticipated Fed Cat: NHPP Sec Cat: Thin Lift Overlay Winter 22 Payments: 0 TIP#: Future Cost: 0 Estimate Total: 1,368 County: Camden Pavement improvement from west of the Niangua River to the Osage River in Miller 2 2 637 Engineering: 20 150 **US 54** County. Route: 5P3554 R/W: Job No.: 0 0 Length: 19.88 MPO: N Construction: 9,507 Fund Cat: Taking Care Of System Fed: **8,256** State: 2,062 Local: FFOS: 0 0 0 Sec Cat: Thin Lift Overlay Awd Date: 2026 Anticipated Fed Cat: NHPP Payments: 0 TIP#: Let With: Future Cost: 0 Estimate Total: 10.318 Camden Roadway improvement from Bus. 5 South to city limits of Camdenton. County: 20 80 224 700 Engineering: Route: **US 54** 74 5P3573 R/W: 0 Job No.: 1.37 MPO: N Length: Construction: 5,762 Fund Cat: Flexible & Other Fed: 5,488 State: 1.372 Local: FFOS: 0 0 0 Anticipated Fed Cat: Sec Cat: System Expansion Awd Date: 2025 NHPP 0 Payments: TIP#: Let With: Future Cost: **0** Estimate Total:

 $^{{}^*\} Subject\ to\ the\ approval\ of\ the\ Transportation\ Improvement\ Program\ by\ the\ governing\ Metropolitan\ Planning\ Organization.$





P.O. Box 270 Jefferson City, MO 65102

Construction contingency applied to construction cost in the year the project is awarded. Three percent project growth factor compounded annually is applied to right-of-way and construction costs in program years 2, 3, 4, and 5. STATE FISCAL YEAR PROJECT BUDGETING No inflation is applied to the Funding From Other Sources (FFOS) or Payments. 7/2021- 7/2022- 7/2023- 7/2024- 7/2025-Engineering includes PE costs, CE costs and R/W incidentals. 6/2022 6/2023 6/2024 6/2025 6/2026 **Prior Prog** County: Camden Pavement resurfacing and add rumblestripes from Rte. 5 to Rte. 133, Rte. 133 from Rte. 7 Engineering: 475 257 0 **MO** 7 to south of Rte. 7 in Richland and Rte. 52 from Rte. 17 to Rte. 133. \$392,000 Open Route: Job No.: 5P3328 Container funds. R/W: 10 Length: 42.88 MPO: N Construction: 7,577 0 0 Fund Cat: Taking Care Of System AC-State: **6.276** State: 1.568 Local: FFOS: 392 0 0 0 Sec Cat: Thin Lift Overlay Awd Date: Fall 21 Anticipated Fed Cat: STBG Payments: 0 TIP#: Let With: Future Cost: 0 Estimate Total: 8,319 Camden Bridge improvement over Wet Glaize Creek south of Rte. T. Project involves bridges County: Engineering: 2 2 10 23 155 Route: **MO** 7 A1236 and A1237. 5P3538 0 0 Job No.: 0.25 MPO: N Length: Construction: 0 1.155 Fund Cat: Taking Care Of System Fed: 1,078 State: 269 Local FFOS: 0 Awd Date: Anticipated Fed Cat: Rehab And Reconst 2026 NHPP 0 Payments: TIP #: Let With: Future Cost: 0 Estimate Total: County: Camden Pavement improvement from Rte. 54 to Rte. 7. 50 152 907 1 Engineering: RT A Route: Job No.: 5S3578 R/W: 0 0 11 26.15 MPO: N Length: 5,184 0 0 Construction: Fund Cat: Taking Care Of System AC-State: 5,046 State: 1.260 Local: 0 0 FFOS: 0 Awd Date: 2026 Anticipated Fed Cat: STBG Sec Cat: Thin Lift Overlay Payments: 0 TIP#: Future Cost: 0 Estimate Total: 6,306 Let With: Pavement resurfacing from Rte. 7 to Rte. F, Rte. MM from I-44 to Rte. N, Rte. Z from County: Camden Engineering: 40 156 0 0 RT BB Rte. 7 to end of state maintenance and Rte. NN from Rte. 7 to end of state maintenance. Route: 5S3493 R/W: Job No.: 0 Length: 33.55 MPO: N Construction: 2,101 AC-State: 1,838 Fund Cat: Taking Care Of System 459 State: Local: FFOS: 0 0 0 Sec Cat: Thin Lift Overlay Awd Date: Fall 22 Anticipated Fed Cat: STBG Payments: 0 TIP#: Let With: Future Cost: 0 Estimate Total: 2.29' Camden Pavement improvement from Rte. 54 to Rte. E. County: 94 1 47 273 Engineering: Route: RT D 5S3336 R/W: 0 Job No.: 1 16.45 MPO: N Length: Construction: 2,310 Fund Cat: Taking Care Of System AC-State: **2.107** State: 526 Local: FFOS: 0 0 0 Sec Cat: Thin Lift Overlay Awd Date: 2025 Anticipated Fed Cat: STBG 0 Payments: TIP #: Let With: 5S3438 Future Cost: **0** Estimate Total: **2,72**7

^{*} Subject to the approval of the Transportation Improvement Program by the governing Metropolitan Planning Organization.



P.O. Box 270 Jefferson City, MO 65102

Construction contingency applied to construction cost in the year the project is awarded. Three percent project growth factor compounded annually is applied to right-of-way and construction costs in program years 2, 3, 4, and 5. STATE FISCAL YEAR PROJECT BUDGETING No inflation is applied to the Funding From Other Sources (FFOS) or Payments. 7/2021- 7/2022- 7/2023- 7/2024- 7/2025-Engineering includes PE costs, CE costs and R/W incidentals. 6/2022 6/2023 6/2024 6/2025 6/2026 Prior Prog. County: Camden Pavement preservation treatment from Rte. TT to end of state maintenance, Rte. P from Engineering: 5 26 0 RT F Rte. 5 to end of state maintenance and Rte. TT from Rte. MM to end of state maintenance. Route: Job No.: 5S3475 R/W: Length: 8.04 MPO: N Construction: 193 0 Fund Cat: Taking Care Of System AC-State: 179 State: 45 Local: FFOS: 0 0 0 Sec Cat: Thin Lift Overlay Awd Date: Fall 22 Anticipated Fed Cat: STBG Payments: 0 TIP#: Let With: Future Cost: 0 Estimate Total: Camden Bridge removal over the Niangua River. Project involves bridge S0391. County: Engineering: 10 32 0 0 0 Route: RT J 5S3321 Job No.: R/W: 0.12 MPO: N Length: Construction: 209 0 Fund Cat: Taking Care Of System AC-State: 193 State: 48 Local FFOS: Awd Date: Anticipated Fed Cat: **Systems Operations** Spring 22 STBG 0 Payments: TIP #: Let With: Future Cost: 0 Estimate Total: County: Camden Pavement preservation treatment from Rte. 7 to Rte. 54 and Rte. AA from Maritime Road 0 61 0 0 Engineering: RT J Route: to Rte. 54. Job No.: 5S3438 R/W: 16.34 MPO: N Length: 367 0 Construction: Fund Cat: Taking Care Of System AC-State: State: Local: 0 0 0 FFOS: 0 Awd Date: Anticipated Fed Cat: **STBG** Sec Cat: Thin Lift Overlay Fall 21 Payments: Let With: 5S3336 Future Cost: TIP#: **0** Estimate Total: Payement improvement and safety improvement from Rte. 7 to I-44, Rte. J from I-44 to County: Camden 92 Engineering: 10 326 0 RT T Rte. 5, Rte. A from Rte. 32 to I-44, Rte. F from Rte. BB to I-44, Rte. YY from Hemlock Route: 5S3535 Road to Rte. 5 and Rte. BB from Rte. F to Rte. 5. \$493,000 Open Container funds. R/W: 10 Job No.: Length: 45.24 MPO: N Construction: 0 4.017 AC-State: 3,565 Fund Cat: Taking Care Of System 890 State: Local: FFOS: 0 493 Sec Cat: Thin Lift Overlay Awd Date: 2024 Anticipated Fed Cat: STBG Payments: 0 0 TIP#: Let With: Future Cost: 0 Estimate Total: 4.455 Camden Payment to the city of Osage Beach to construct roadway extension to Executive Drive County: 0 0 0 Engineering: and close Rte. 54 access at Executive Drive. \$189,395 Cost Share funds. CST WEST OSAGE Route: BEACH PKWY R/W: Job No.: 5S3508 Construction: 21 168 0.01 Length: MPO: N Fund Cat: Flexible & Other AC-State: 137 State: 35 Local: FFOS: 21 0 0 168 0 Sec Cat: System Expansion Awd Date: N/A Anticipated Fed Cat: STBG 0 0 Payments: TIP #: Let With: Future Cost: **0** Estimate Total:

^{*} Subject to the approval of the Transportation Improvement Program by the governing Metropolitan Planning Organization.



P.O. Box 270 Jefferson City, MO 65102

Construction contingency applied to construction cost in the year the project is awarded. Three percent project growth factor compounded annually is applied to right-of-way and construction costs in program years 2, 3, 4, and 5. STATE FISCAL YEAR PROJECT BUDGETING No inflation is applied to the Funding From Other Sources (FFOS) or Payments. 7/2021- 7/2022- 7/2023- 7/2024- 7/2025-Engineering includes PE costs, CE costs and R/W incidentals. 6/2022 6/2023 6/2024 6/2025 6/2026 Prior Prog. County: Cole Pavement improvement from north of Truman Boulevard to Rte. B, Bus. 50 from Rte. 50 Engineering: 31 488 MO 179 to Rte. 179, Rte. 50 from south of Truman Boulevard to west of Dix Road and east of Route: Job No.: 5S3454 Vetter Lane to 0.5 mile east of Moreau River. R/W: Length: 13.95 MPO: Y Construction: 5,587 0 Fund Cat: Taking Care Of System Fed: 4.885 State: 1.221 Local: FFOS: 0 0 0 Sec Cat: Thin Lift Overlay Awd Date: 2023 Anticipated Fed Cat: NHPP Let With: 5P3453 Payments: 0 TIP#: Future Cost: 0 Estimate Total: 6.106 Cole Bridge rehabilitation and upgrade guardrail over Osage River 0.3 mile west of the Rte. 63 County: Engineering: 101 27 0 0 0 Route: **US 50** iunction. Project involves bridge A5552. 5P2190 R/W: Job No.: 0.22 MPO: Y Length: Construction: 285 Fund Cat: Taking Care Of System 250 State: 62 Local Fed: FFOS: Rehab And Reconst Fall 21 NHPP Awd Date: Anticipated Fed Cat: 0 Payments: TIP #: Let With: 5P3442, 5P3449 Future Cost: 0 Estimate Total: County: Cole Bridge rehabilitation over Moreau River. Project involves bridge A0723. 0 54 0 0 Engineering: **US 50** Route: Job No.: 5P3449 R/W: 0.11 MPO: Y Length: 290 0 Construction: Fund Cat: Taking Care Of System State: Local: 0 0 0 FFOS: Awd Date: Fall 21 Anticipated Fed Cat: NHPP Sec Cat: Rehab And Reconst Payments: 0 Future Cost: TIP#: Let With: 5P3442, 5P2190 344 **0** Estimate Total: Payement improvement from 0.2 mile east of Vetter Lane to 0.3 mile west of Dix Road. County: Cole Engineering: 29 215 0 0 **US 50** Route: 5P3453 R/W: Job No.: 0 Length: 3.77 MPO: Y Construction: 2,616 Fund Cat: Taking Care Of System Fed: 2,288 State: 572 Local: FFOS: 0 0 0 Sec Cat: Thin Lift Overlay Awd Date: 2023 Anticipated Fed Cat: NHPP Payments: 0 TIP#: Let With: 5S3454 Future Cost: 0 Estimate Total: 2.860 Cole Bridge improvement over Vetter Lane. Includes Bolivar Street over Rte. 50. Project County: 20 53 144 Engineering: Route: US 50 involves bridges A1420 and twin bridges A0722. 5P3523 R/W: 0 0 0 Job No.: 0.08 MPO: Y Length: Construction: 824 Fund Cat: Taking Care Of System Fed: 833 State: 209 Local: FFOS: 0 0 0 Anticipated Fed Cat: Sec Cat: Rehab And Reconst Awd Date: 2025 NHPP 0 Payments: TIP #: Let With: Future Cost: 0 Estimate Total: 1,042

^{*} Subject to the approval of the Transportation Improvement Program by the governing Metropolitan Planning Organization.





P.O. Box 270 Jefferson City, MO 65102

Construction contingency applied to construction cost in the year the project is awarded. Three percent project growth factor compounded annually is applied to right-of-way and construction costs in program years 2, 3, 4, and 5. STATE FISCAL YEAR PROJECT BUDGETING No inflation is applied to the Funding From Other Sources (FFOS) or Payments. 7/2021- 7/2022- 7/2023- 7/2024- 7/2025-Engineering includes PE costs, CE costs and R/W incidentals. 6/2022 6/2023 6/2024 6/2025 6/2026 Prior Prog. County: Cole Bridge improvement over Missouri River. Project involves bridges A4497 and L0550. Engineering: **US 54** Route: Job No.: 5P3451 R/W: Length: 0.35 MPO: Y Construction: 73 0 Fund Cat: Taking Care Of System State: 16 Local: FFOS: 0 0 0 Sec Cat: Rehab And Reconst Awd Date: 2024 Anticipated Fed Cat: NHPP Payments: TIP#: Let With: Future Cost: 0 Estimate Total: Cole Bridge improvement over McCarty Street and Rte. 50. Project involves bridges A1416 County: Engineering: 46 119 253 0 Route: **US 54** and A1417. 5P3467 0 0 0 Job No.: Length: 0.29 MPO: Y Construction: 0 0 1,538 0 Fund Cat: Taking Care Of System Fed: 1,564 State: 392 Local FFOS: Rehab And Reconst Awd Date: 2024 Anticipated Fed Cat: NHPP Payments: TIP #: Let With: Future Cost: 0 Estimate Total: 1,956 Cole Intersection improvement at Clark Fork Road and Penny Hollow Lane. County: 150 420 40 0 Engineering: **US 54** Route: Job No.: 5P3507B R/W: 0 0 2.32 MPO: N Length: 2,758 0 0 Construction: Fund Cat: Taking Care Of System State: Local: FFOS: 0 0 0 Awd Date: 2024 Anticipated Fed Cat: NHPP **Systems Operations** Sec Cat: Payments: 0 **Future Cost:** TIP#: 0 Estimate Total: 3,368 Let With: Bridge improvement over Bus. 50, Linden Drive, Moreau Overflow, and Stadium County: Cole Engineering: 1 21 112 228 **US 54** Boulevard. Includes Madison Street Ramp over Rte. 54. Project involves bridges A1415, Route: 5P3525 A1309 and twin bridges A1305, A1307 and A1672. R/W: Job No.: 0 0 Length: 0.19 MPO: Y Construction: 1.369 Fund Cat: Taking Care Of System Fed: 1,386 State: 345 Local: FFOS: 0 0 0 Sec Cat: Rehab And Reconst Awd Date: 2025 Anticipated Fed Cat: **NHPP** Payments: 0 TIP#: Let With: Future Cost: 0 Estimate Total: 1.731 Cole Bridge improvement over Neighorn Branch. Project involves bridges K0760 and G0302. County: 1 100 100 540 Engineering: Route: **US 54** 5P3560 R/W: 0 0 Job No.: 0.36 MPO: Y Length: Construction: 2,300 Fund Cat: Taking Care Of System Fed: **2.433** State: 608 Local: FFOS: 0 0 0 Sec Cat: Rehab And Reconst Awd Date: 2025 Anticipated Fed Cat: NHPP 0 Payments: TIP #: Let With: Future Cost: 0 Estimate Total: 3,041

^{*} Subject to the approval of the Transportation Improvement Program by the governing Metropolitan Planning Organization.



P.O. Box 270 Jefferson City, MO 65102

Construction contingency applied to construction cost in the year the project is awarded. Three percent project growth factor compounded annually is applied to right-of-way and construction costs in program years 2, 3, 4, and 5. STATE FISCAL YEAR PROJECT BUDGETING No inflation is applied to the Funding From Other Sources (FFOS) or Payments. 7/2021- 7/2022-7/2023- 7/2024- 7/2025-Engineering includes PE costs, CE costs and R/W incidentals. 6/2022 6/2024 **Prior Prog** 6/2023 6/2025 6/2026 County: Cole Bridge replacement over Moreau Creek. Project involves bridge R0235. 115 330 0 Engineering: RT A Route: Job No.: 5S3334 R/W: Length: 0.08 Construction: 1,323 0 0 Fund Cat: Taking Care Of System FFOS: 0 0 0 Sec Cat: Rehab And Reconst Awd Date: Winter 22 Anticipated Fed Cat: NHPP 0 Estimate Total: 1,770 Payments: 0 TIP#: Let With: 5S3273 Future Cost: Cole Bridge improvement over Moreau River. Project involves bridge R0445. County: Engineering: 1 1 17 53 Route: RT AA 5S3551 Job No.: 0 0.12 MPO: N Length: Construction: 0 440 Fund Cat: Taking Care Of System 412 State: 101 Fed: Local FFOS: Rehab And Reconst Awd Date: 2026 Anticipated Fed Cat: NHPP 0 Payments: TIP #: Let With: Future Cost: 0 Estimate Total: Cole Bridge improvement over Moreau River. Project involves bridge A3618. County: 26 105 0 Engineering: RT B Route: Job No.: 5S3464 R/W: 0 0 0.25 MPO: Y Length: 582 0 0 Construction: Fund Cat: Taking Care Of System State: Local: 0 0 FFOS: 0 Awd Date: 2024 Anticipated Fed Cat: NHPP Sec Cat: Rehab And Reconst Payments: **Future Cost:** TIP#: Let With: **0** Estimate Total: Bridge improvement over North Moreau Creek. Project involves bridge A1470. County: Cole Engineering: 23 41 177 0 RT D Route: R/W: 0 Job No.: 5S3526 5 0.09 MPO: Y Length: Construction: 879 Fund Cat: Taking Care Of System Fed: 900 State: 225 Local: FFOS: 0 0 Sec Cat: Rehab And Reconst Awd Date: 2024 Anticipated Fed Cat: NHPP Payments: 0 TIP#: Let With: Future Cost: 0 Estimate Total: 1.125 Bridge improvement over Rte. 50. Project involves bridge A1419. County: Cole 25 76 304 0 Engineering: RP US50E TO US54E Route: 5P3459 R/W: 0 0 Job No.: 0.06 MPO: Y Length: Construction: 1,324 Fund Cat: Taking Care Of System Fed: 1.384 State: 345 Local: FFOS: 0 0 0 Anticipated Fed Cat: Sec Cat: Rehab And Reconst Awd Date: 2024 NHPP 0 Payments: TIP #: Let With: Future Cost: 0 Estimate Total: 1,730

^{*} Subject to the approval of the Transportation Improvement Program by the governing Metropolitan Planning Organization.



P.O. Box 270 Jefferson City, MO 65102

Construction contingency applied to construction cost in the year the project is awarded. Three percent project growth factor compounded annually is applied to right-of-way and construction costs in program years 2, 3, 4, and 5. STATE FISCAL YEAR PROJECT BUDGETING No inflation is applied to the Funding From Other Sources (FFOS) or Payments. 7/2021- 7/2022- 7/2023- 7/2024- 7/2025-Engineering includes PE costs, CE costs and R/W incidentals. 6/2022 6/2023 6/2024 6/2025 6/2026 Prior Prog. Bridge improvement over Rte. 50 and Rte. D over Rte. 50. Project involves bridges A3978 County: Cole Engineering: 57 124 0 CST W TRUMAN and A4154. Route: BLVD R/W: 5S3457 Job No.: Construction: 749 0 0.18 MPO: Y Length: Fund Cat: Taking Care Of System 745 State: 185 Fed: Local: FFOS: 0 0 0 Sec Cat: **Preventive Maint** Awd Date: 2023 Anticipated Fed Cat: NHPP Payments: 0 TIP #: Let With: Future Cost: 0 Estimate Total: Cooper Pavement improvement from Cooper County line to I-70. County: Engineering: 30 144 0 MO 41 Route: 5P3530 0 0 0 Job No.: 11.72 MPO: N Length: Construction: 0 1.119 0 Fund Cat: Taking Care Of System Fed: 1,035 State: 259 Local FFOS: 0 Rehab And Reconst Awd Date: 2024 Anticipated Fed Cat: NHPP 0 Payments: TIP #: Let With: Future Cost: 0 Estimate Total: 1.294 County: Cooper Bridge improvement over Petite Saline Creek. Project involves bridge A4366. 3 40 16 0 Engineering: MO 5 Route: Job No.: 5P3513 R/W: 5 0 0.10 MPO: N Length: 342 0 0 Construction: Fund Cat: Taking Care Of System State: Local: 0 0 FFOS: 0 Awd Date: 2024 Anticipated Fed Cat: NHPP Sec Cat: Rehab And Reconst Payments: 0 **Future Cost:** 406 TIP#: Let With: **0** Estimate Total: Pavement resurfacing from Saline County line to 0.4 mile west of Boone County line. County: Cooper 173 0 Engineering: 1,537 0 0 IS 70 High Friction Surface Treatment 1 mile east of Rte. K in eastbound and westbound lanes Route: 513252 and 1 mile east of Rte. 179 in eastbound lanes. \$455,000 Open Container funds. R/W: Job No.: Length: 26.33 MPO: N Construction: 13,126 Fund Cat: Taking Care Of System Fed: 13,196 State: 1,467 Local: FFOS: 455 0 0 Sec Cat: Thin Lift Overlay Awd Date: Winter 22 Anticipated Fed Cat: NHPP Payments: 0 TIP#: Let With: Future Cost: 0 Estimate Total: 14.836 Bridge replacement over the Missouri River near Rocheport. Design-Build. Project Cooper County: 4.847 4,231 0 0 0 Engineering: involves bridge L0962. \$78.4M INFRA Grant. \$58.75M State Infrastructure Bank. IS 70 Route: \$36.559M Cost Share, \$2M Columbia, \$2M Boone County, \$100,000 Boonville and 1,500 R/W: Job No.: 513358 \$100,000 Cooper County. Construction: 229,422 4.80 Length: MPO: N Fund Cat: Taking Care Of System Fed: 186.923 State: 42.530 Local: 4.200 FFOS: 177,909 0 0 0 Summer 21 **NHPP** Sec Cat: Rehab And Reconst Awd Date: Anticipated Fed Cat: 0 Payments: 0 Estimate Total: 240,000 TIP #: Let With: Future Cost:

^{*} Subject to the approval of the Transportation Improvement Program by the governing Metropolitan Planning Organization.





156.03

Cooper

IS 70

513585

156.04

Fund Cat: Taking Care Of System

Preventive Maint

Fund Cat: Taking Care Of System

Preventive Maint

Length:

Sec Cat:

TIP#:

County:

Job No.:

Length:

Sec Cat:

TIP #:

Route:

MPO: Y

MPO: Y

Let With:

Let With:

Awd Date:

Awd Date:

Counties.

2022-2026 Highway and Bridge Construction Schedule

P.O. Box 270 Jefferson City, MO 65102

Construction contingency applied to construction cost in the year the project is awarded. Three percent project growth factor compounded annually is applied to right-of-way and construction costs in program years 2, 3, 4, and 5. STATE FISCAL YEAR PROJECT BUDGETING No inflation is applied to the Funding From Other Sources (FFOS) or Payments. 7/2021- 7/2022- 7/2023- 7/2024- 7/2025-Engineering includes PE costs, CE costs and R/W incidentals. 6/2022 6/2023 6/2024 Prior Prog. 6/2025 6/2026 Payback for MTFC loan to construct new Missouri River bridge at Rocheport. Total cost Cooper County: 0 Engineering: Route: IS 70 of \$60,739,000 with payments from SFY 2024 to SFY 2030. 5I3358Z Job No.: R/W: 4.80 MPO: N Length: Construction: 0 0 Fund Cat: Taking Care Of System AC-State: 23,427 State: 2,604 Local: Anticipated Fed Cat: NHFP Sec Cat: Rehab And Reconst Awd Date: FFOS: 0 A 0 TIP #: Estimate Total: 26.031 Let With: Future Cost: 8,677 Payments: 0 8,677 8,677 Cooper Bridge rehabilitation over Chouteau Creek, Project involves bridges A5118 and A5119. County: Engineering: 11 108 0 0 0 Route: IS 70 513400 R/W: Job No.: 0.05 MPO: N Length: Construction: 651 0 0 Fund Cat: Taking Care Of System 683 State: 76 Fed: Local FFOS: Rehab And Reconst Awd Date: Winter 22 Anticipated Fed Cat: NHFP 0 Payments: TIP #: Let With: Future Cost: 0 Estimate Total: County: Cooper Job Order Contracting for asphalt pavement repair in Cooper, Boone and Callaway 0 40 0 0 Engineering: IS 70 Route: Counties. Job No.: 513581 R/W: 156.04 MPO: Y Length: 500 0 Construction: Fund Cat: Taking Care Of System AC-State: State: Local: 0 0 FFOS: 0 0 Awd Date: Anticipated Fed Cat: NHPP Sec Cat: **Preventive Maint** Spring 22 Payments: 0 TIP#: 540 Let With: **0** Estimate Total: County: Cooper Job Order Contracting for concrete pavement repair Engineering: 40 0 0 0 IS 70 in Cooper, Boone and Callaway Counties. Route: 513583 Job No.: R/W:

2024

Spring 22

AC-State:

Future Cost:

AC-State:

Anticipated Fed Cat:

Future Cost:

Job Order Contracting for asphalt pavement repair in Cooper, Boone and Callaway

Anticipated Fed Cat:

485

514

State:

State:

55

0 Estimate Total:

58

0 Estimate Total:

Local:

Local:

NHPP

NHPP

Apr-19-2021 Section 4 - 13 District Central Dollars in Thousands

Construction:

FFOS:

R/W:

FFOS:

Payments:

Payments:

Engineering:

Construction:

500

0

0

0

1

0

0

0

0

40

0

0

530

0

0

0

^{*} Subject to the approval of the Transportation Improvement Program by the governing Metropolitan Planning Organization.



P.O. Box 270 Jefferson City, MO 65102

Construction contingency applied to construction cost in the year the project is awarded. Three percent project growth factor compounded annually is applied to right-of-way and construction costs in program years 2, 3, 4, and 5. STATE FISCAL YEAR PROJECT BUDGETING No inflation is applied to the Funding From Other Sources (FFOS) or Payments. 7/2021- 7/2022- 7/2023- 7/2024- 7/2025-Engineering includes PE costs, CE costs and R/W incidentals. 6/2022 6/2023 6/2025 6/2026 Prior Prog. 6/2024 County: Cooper Job Order Contracting for concrete pavement repair in Cooper, Boone and Callaway 40 Engineering: IS 70 Route: Job No.: 513587 R/W: Length: 156.04 MPO: Y Construction: 0 530 0 Fund Cat: Taking Care Of System AC-State: 514 State: 58 Local: FFOS: 0 0 0 Sec Cat: **Preventive Maint** Awd Date: 2024 Anticipated Fed Cat: NHPP Payments: 0 TIP#: Let With: Future Cost: **0** Estimate Total: Cooper Bridge rehabilitation over Stephens Branch. Project involves bridge A1859. County: Engineering: 10 99 0 0 0 Route: RT F 5S3403 Job No.: 0.03 MPO: N Length: Construction: 400 0 0 Fund Cat: Taking Care Of System 399 State: 100 Fed: Local FFOS: Rehab And Reconst Awd Date: Winter 22 Anticipated Fed Cat: NHPP 0 Payments: TIP #: Let With: Future Cost: 0 Estimate Total: County: Cooper Bridge improvement over Brushy Creek. Project involves bridge N0401. 0 101 314 0 Engineering: RT HH Route: Job No.: 5S3462 R/W: 20 0 0.25 MPO: N Length: 1,301 0 Construction: Fund Cat: Taking Care Of System State: Local: 0 FFOS: 0 0 Awd Date: 2023 Anticipated Fed Cat: **NHPP** Sec Cat: Rehab And Reconst Payments: 0 **Future Cost:** TIP#: 0 Estimate Total: 1,736 Let With: Bridge rehabilitation over I-70. Project involves bridges A0868 and R0231. County: Cooper 0 Engineering: 169 0 0 RT M Route: 5S3448 R/W: Job No.: 0.16 MPO: N Length: Construction: 908 Fund Cat: Taking Care Of System Fed: 861 State: 216 Local: FFOS: 0 0 Sec Cat: Rehab And Reconst Awd Date: Winter 22 Anticipated Fed Cat: NHPP Payments: 0 TIP#: Let With: Future Cost: **0** Estimate Total: **1.077** Cooper Bridge improvement over Clear Creek. Project involves bridge R0560. County: 101 134 0 0 Engineering: Route: RT N 5S3445 R/W: 5 0 Job No.: 0.03 MPO: N Length: Construction: 651 Fund Cat: Taking Care Of System Fed: 713 State: 178 Local: FFOS: 0 0 0 Sec Cat: Rehab And Reconst Awd Date: 2023 Anticipated Fed Cat: NHPP 0 Payments: TIP #: Let With: Future Cost: 0 Estimate Total:

^{*} Subject to the approval of the Transportation Improvement Program by the governing Metropolitan Planning Organization.



P.O. Box 270 Jefferson City, MO 65102

Construction contingency applied to construction cost in the year the project is awarded. Three percent project growth factor compounded annually is applied to right-of-way and construction costs in program years 2, 3, 4, and 5. STATE FISCAL YEAR PROJECT BUDGETING No inflation is applied to the Funding From Other Sources (FFOS) or Payments. 7/2021- 7/2022-7/2023- 7/2024- 7/2025-Engineering includes PE costs, CE costs and R/W incidentals. 6/2022 6/2023 Prior Prog. 6/2024 6/2025 6/2026 County: Cooper Bridge improvement over Moniteau Creek. Project involves bridge A1861. 41 106 Engineering: RT O Route: Job No.: 5S3450 R/W: 5 Length: 0.05 MPO: N Construction: 0 885 0 Fund Cat: Taking Care Of System 209 836 State: Local: FFOS: 0 0 0 Sec Cat: Rehab And Reconst Awd Date: 2024 Anticipated Fed Cat: NHPP Payments: 0 TIP#: Let With: Future Cost: 0 Estimate Total: 1,045 Cooper Bridge improvement over Petite Saline Creek. Project involves bridge N0983. County: Engineering: 30 63 0 0 Route: RT U **5S3465** 0 0 Job No.: 0.09 MPO: N Length: Construction: 0 526 0 Fund Cat: Taking Care Of System 496 State: 123 Fed: Local FFOS: 0 Rehab And Reconst Awd Date: 2023 Anticipated Fed Cat: NHPP 0 Payments: TIP #: Let With: Future Cost: 0 Estimate Total: Bridge improvement over I-70 on Woodland School Road, Project involves bridge A0007, County: Cooper 0 151 297 0 Engineering: CRD WOODLAND Route: SCHOOL DR R/W: 10 0 Job No.: 5S3512 1,236 0 Construction: 0.03 MPO: N Length: Fund Cat: Taking Care Of System Fed: 1.356 State: 338 Local: 0 0 FFOS: 0 Sec Cat: **Preventive Maint** Awd Date: 2023 Anticipated Fed Cat: NHPP Payments: 0 TIP#: Let With: Future Cost: 0 Estimate Total: 1,694 Bridge improvement over I-44. Includes Rte. F and Rte. H. over I-44. Project involves County: Crawford Engineering: 27 50 175 0 MO 19 bridges A1191, A1383 and A1192. Route: 5P3515 R/W: Job No.: 0 0.27 MPO: N Length: Construction: 1,426 AC-State: 1,343 Fund Cat: Taking Care Of System 335 State: Local: FFOS: 0 0 Sec Cat: Rehab And Reconst Awd Date: 2024 Anticipated Fed Cat: STBG Payments: 0 TIP#: Let With: Future Cost: **0** Estimate Total: **1.678** Crawford Pavement improvement from Phelps County line to Franklin County line. County: 2 60 574 0 Engineering: Route: IS 44 0 513477 R/W: 0 Job No.: 19.33 MPO: N Length: Construction: 6,312 Fund Cat: Taking Care Of System Fed: **6.254** 694 Local: State: FFOS: 0 0 0 Sec Cat: Thin Lift Overlay Awd Date: 2024 Anticipated Fed Cat: NHPP 0 Payments: TIP #: Let With: Future Cost: **0** Estimate Total:

^{*} Subject to the approval of the Transportation Improvement Program by the governing Metropolitan Planning Organization.



P.O. Box 270 Jefferson City, MO 65102

Construction contingency applied to construction cost in the year the project is awarded. Three percent project growth factor compounded annually is applied to right-of-way and construction costs in program years 2, 3, 4, and 5. STATE FISCAL YEAR PROJECT BUDGETING No inflation is applied to the Funding From Other Sources (FFOS) or Payments. 7/2021- 7/2022- 7/2023- 7/2024- 7/2025-Engineering includes PE costs, CE costs and R/W incidentals. 6/2022 6/2023 6/2025 6/2026 Prior Prog. 6/2024 County: Crawford Bridge improvement over Little Bourbeuse River. Project involves bridge A1385. 20 69 Engineering: **OR 44** Route: Job No.: 583533 R/W: Length: 0.03 MPO: N Construction: 0 431 0 Fund Cat: Taking Care Of System Fed: 421 State: 105 Local: FFOS: 0 0 0 Sec Cat: Rehab And Reconst Awd Date: 2024 Anticipated Fed Cat: NHPP Payments: 0 TIP#: Let With: Future Cost: 0 Estimate Total: Pavement resurfacing from Rte. 8 to the end of state maintenance, Rte. UU from 1-44 Crawford Engineering: County: 22 155 0 0 0 south outer road to the end of state maintenance, I-44 south outer road from Rte. ZZ to RT BB Route: the Crawford County line and Rte. KK in Phelps County from Rte. 8 to the Crawford 10 R/W: 0 Job No.: 5S3394 County line. Construction: 1,732 0 17.66 Length: MPO: N Fund Cat: Taking Care Of System AC-State: 1.510 State: 377 Local: FFOS: STBG Thin Lift Overlay Awd Date: Fall 21 Anticipated Fed Cat: Sec Cat: 0 Payments: Let With: 5S3340 TIP #: Future Cost: 0 Estimate Total: 1,919 County: Crawford Bridge improvement over I-44. Project involves bridge A2055. 4 18 Engineering: CRD BEAMER LN Route: Job No.: 5S3545 R/W: 0 0 0.04 MPO: N Length: 137 0 Construction: Fund Cat: Taking Care Of System State: Local: 0 0 FFOS: 0 Awd Date: 2025 Anticipated Fed Cat: NHPP Sec Cat: Rehab And Reconst Payments: 0 TIP#: **Future Cost:** Let With: **0** Estimate Total: Payement resurfacing from Rte. 19 to I-44 includes adding rumblestripes from Rte. P to County: Crawford 20 Engineering: 159 0 0 0 RT C Route: I-44. 5S3346 R/W: Job No.: 10 Length: 12.58 MPO: N Construction: 1,772 Fund Cat: Taking Care Of System AC-State: 1,553 State: 388 Local: FFOS: 0 0 0 Sec Cat: Thin Lift Overlay Awd Date: Winter 22 Anticipated Fed Cat: STBG Payments: 0 TIP#: Let With: Future Cost: 0 Estimate Total: 1.961 Crawford Bridge improvement over I-44. Project involves bridge A1753. County: 1 14 59 Engineering: Route: RT C 5S3550 R/W: 0 0 Job No.: 0.04 MPO: N Length: Construction: 436 Fund Cat: Taking Care Of System Fed: 410 State: 101 Local: FFOS: 0 0 0 Sec Cat: Rehab And Reconst Awd Date: 2025 Anticipated Fed Cat: NHPP 0 Payments: TIP #: Let With: Future Cost: 0 Estimate Total:

^{*} Subject to the approval of the Transportation Improvement Program by the governing Metropolitan Planning Organization.



P.O. Box 270 Jefferson City, MO 65102

Construction contingency applied to construction cost in the year the project is awarded. Three percent project growth factor compounded annually is applied to right-of-way and construction costs in program years 2, 3, 4, and 5. STATE FISCAL YEAR PROJECT BUDGETING No inflation is applied to the Funding From Other Sources (FFOS) or Payments. 7/2021- 7/2022- 7/2023- 7/2024- 7/2025-Engineering includes PE costs, CE costs and R/W incidentals. 6/2022 6/2023 6/2024 6/2025 6/2026 Prior Prog. County: Crawford Pavement preservation treatment from I-44 to Rte. 19, Rte. CC from Rte. 19 to Rte. C and Engineering: 118 0 RT F Rte. 68 from Rte. 63 to 0.5 mile west of I-44. Route: Job No.: 5P3347 R/W: Length: 29.89 MPO: N Construction: 766 0 0 Fund Cat: Taking Care Of System AC-State: 708 State: **176** Local: FFOS: A 0 0 0 Sec Cat: Thin Lift Overlay Awd Date: Fall 21 Anticipated Fed Cat: STBG Payments: 0 TIP#: Let With: Future Cost: **0** Estimate Total: Crawford Bridge improvement over I-44. Project involves bridge A1853. County: Engineering: 1 12 49 Route: RT FF 5S3579 0 0 Job No.: 0.05 MPO: N Length: Construction: 0 366 Fund Cat: Taking Care Of System Fed: 344 State: 85 Local FFOS: 0 NHPP Rehab And Reconst Awd Date: 2025 Anticipated Fed Cat: 0 Payments: TIP #: Let With: Future Cost: 0 Estimate Total: Crawford Bridge improvement over Dry Creek. Project involves bridge N0898. County: 16 61 0 Engineering: RT HH Route: Job No.: 5S3479 R/W: 0 0 0.06 MPO: N Length: 456 0 0 Construction: Fund Cat: Taking Care Of System State: Local: 0 0 0 FFOS: Awd Date: 2024 Anticipated Fed Cat: NHPP Sec Cat: Rehab And Reconst Payments: 0 **Future Cost:** TIP#: Let With: **0** Estimate Total: Bridge improvement over Boone Creek. Project involves bridge P0020. County: Crawford Engineering: 1 50 159 RT J Route: 5S3552 R/W: Job No.: 0 21 0.02 MPO: N Length: Construction: 673 Fund Cat: Taking Care Of System Fed: 724 State: 181 Local: FFOS: 0 0 0 Sec Cat: Rehab And Reconst Awd Date: 2025 Anticipated Fed Cat: **NHPP** Payments: 0 TIP#: Let With: Future Cost: **0** Estimate Total: Crawford Pavement preservation treatment from I-44 to end of state maintenance and on Rte. FF County: 47 0 0 0 Engineering: Route: RT WW from I-44 to end of state maintenance. 5S3340 R/W: 0 Job No.: 7.20 MPO: N Length: Construction: 522 Fund Cat: Taking Care Of System AC-State: 455 State: 114 Local: FFOS: 0 0 0 0 Thin Lift Overlay Sec Cat: Awd Date: Fall 21 Anticipated Fed Cat: STBG 0 Payments: TIP #: Let With: 5S3394 Future Cost: 0 Estimate Total:

^{*} Subject to the approval of the Transportation Improvement Program by the governing Metropolitan Planning Organization.





P.O. Box 270 Jefferson City, MO 65102

Construction contingency applied to construction cost in the year the project is awarded. Three percent project growth factor compounded annually is applied to right-of-way and construction costs in program years 2, 3, 4, and 5. STATE FISCAL YEAR PROJECT BUDGETING No inflation is applied to the Funding From Other Sources (FFOS) or Payments. 7/2021- 7/2022- 7/2023- 7/2024- 7/2025-Engineering includes PE costs, CE costs and R/W incidentals. 6/2022 6/2024 Prior Prog. 6/2023 6/2025 6/2026 County: Dent Bridge improvement over Pigeon Creek. Project involves bridge A5335. 20 Engineering: MO 119 Route: Job No.: 5S3466 R/W: Length: 0.05 MPO: N Construction: 147 0 Fund Cat: Taking Care Of System Fed: 139 State: 34 Local: FFOS: 0 0 0 Sec Cat: Rehab And Reconst Awd Date: 2023 Anticipated Fed Cat: NHPP Payments: 0 TIP#: Let With: Future Cost: **0** Estimate Total: Dent Bridge improvement over Gladden Creek. Project involves bridge G0537. County: Engineering: **78** 28 245 0 0 Route: MO 19 5P3420 0 Job No.: 6 0.05 MPO: N Length: Construction: 1.014 Fund Cat: Taking Care Of System Fed: 1,035 State: 258 Local FFOS: 0 Rehab And Reconst Awd Date: 2023 Anticipated Fed Cat: NHPP 0 Payments: TIP #: Let With: Future Cost: 0 Estimate Total: Dent Bridge improvement over Dry Creek. Project involves bridge T0582. County: 104 1 1 25 Engineering: RT B Route: Job No.: 5S3559 R/W: 0 0.04 MPO: N Length: 450 0 Construction: Fund Cat: Taking Care Of System State: Local: 0 0 0 FFOS: 2026 Anticipated Fed Cat: NHPP Sec Cat: Rehab And Reconst Awd Date: Payments: 0 TIP#: **Future Cost:** Let With: **0** Estimate Total: Pavement improvement from Rtc. 19 to Rtc. KK, Includes Rtc. J from Rtc. 72 to Rtc. 32. County: Dent Engineering: 1 26 199 RT K Route: **5S3564** Job No.: R/W: 0 0 19.14 MPO: N Length: Construction: 1,499 AC-State: 1,382 Fund Cat: Taking Care Of System State: 344 Local: FFOS: 0 0 0 Sec Cat: Thin Lift Overlay Awd Date: 2025 Anticipated Fed Cat: **STBG** Payments: 0 TIP#: Let With: Future Cost: 0 Estimate Total: 1.726 Gasconade Bridge rehabilitation over Gasconade River. Includes Rte. 89 in Osage County and Rte. 42 County: 322 214 0 0 0 Engineering: Route: MO 100 in Maries County over Gasconade River. Project involves bridges A4735, A1411 and R/W: Job No.: 5S3284 A2550. 0.59 MPO: N Length: Construction: 2,451 Fund Cat: Taking Care Of System FFOS: 0 0 0 Sec Cat: Rehab And Reconst Awd Date: Fall 21 Anticipated Fed Cat: NHPP 0 Payments: TIP#: Let With: 5S3344 Future Cost: 0 Estimate Total: 2,987

^{*} Subject to the approval of the Transportation Improvement Program by the governing Metropolitan Planning Organization.



P.O. Box 270 Jefferson City, MO 65102

Construction contingency applied to construction cost in the year the project is awarded. Three percent project growth factor compounded annually is applied to right-of-way and construction costs in program years 2, 3, 4, and 5. STATE FISCAL YEAR PROJECT BUDGETING No inflation is applied to the Funding From Other Sources (FFOS) or Payments. 7/2021- 7/2022-7/2023- 7/2024- 7/2025-Engineering includes PE costs, CE costs and R/W incidentals. 6/2022 Prior Prog. 6/2023 6/2024 6/2025 6/2026 County: Gasconade Bridge improvement over Frene Creek. Project involves bridge J0009. 36 70 Engineering: MO 19 Route: Job No.: 5P3542 R/W: Length: 0.06 MPO: N Construction: 0 393 0 Fund Cat: Taking Care Of System 400 State: 100 Local: FFOS: 0 0 0 Sec Cat: Rehab And Reconst Awd Date: 2024 Anticipated Fed Cat: NHPP Payments: 0 TIP#: Let With: Future Cost: 0 Estimate Total: Gasconade Bridge improvement over Dry Fork Creek. Project involves bridge R0500. County: Engineering: 60 232 0 0 Route: RT B 5S3446 10 0 Job No.: 0.05 MPO: N Length: Construction: 0 729 Fund Cat: Taking Care Of System Fed: 825 State: 206 Local FFOS: 0 Rehab And Reconst Awd Date: 2023 Anticipated Fed Cat: NHPP 0 Payments: TIP #: Let With: Future Cost: 0 Estimate Total: Howard Bridge replacement over Moniteau Creek in Rocheport. Project involves bridge K0857. County: 202 0 432 0 0 Engineering: SP 240 Route: Job No.: 5S3359 R/W: 10 0.22 MPO: N Length: 1,924 0 0 Construction: Fund Cat: Taking Care Of System State: Local: 0 0 FFOS: 0 Awd Date: Anticipated Fed Cat: NHPP Sec Cat: Rehab And Reconst Winter 22 Payments: 0 Let With: 5S3330 TIP#: Future Cost: 0 Estimate Total: 2,568 Pavement improvement from Rte. 87 to I-70 and Rte. 3 from the Randolph County line to County: Howard 3 97 Engineering: 1 0 **US 40** Rte. 5. Route: 5P3518 R/W: Job No.: 0 26.98 MPO: Y Length: Construction: 1,220 AC-State: 1,057 Fund Cat: Taking Care Of System State: 264 Local: FFOS: 0 0 Sec Cat: **Preventive Maint** Awd Date: 2024 Anticipated Fed Cat: **STBG** Payments: 0 TIP#: Let With: Future Cost: 0 Estimate Total: 1.321 Howard Bridge replacement over Katy Trail and Salt Creek. Project involves bridge K0936. County: 202 1.080 0 0 0 Engineering: Route: **US 40** R/W: Job No.: 5S3330 10 0.35 Length: Construction: 3,885 Fund Cat: Taking Care Of System FFOS: 0 0 0 Sec Cat: Rehab And Reconst Awd Date: Winter 22 Anticipated Fed Cat: NHPP 0 Payments: TIP#: Let With: 5S3359 Future Cost: **0** Estimate Total: **5,177**

^{*} Subject to the approval of the Transportation Improvement Program by the governing Metropolitan Planning Organization.





P.O. Box 270 Jefferson City, MO 65102

Construction contingency applied to construction cost in the year the project is awarded. Three percent project growth factor compounded annually is applied to right-of-way and construction costs in program years 2, 3, 4, and 5. STATE FISCAL YEAR PROJECT BUDGETING No inflation is applied to the Funding From Other Sources (FFOS) or Payments. 7/2021- 7/2022-7/2023- 7/2024- 7/2025-Engineering includes PE costs, CE costs and R/W incidentals. 6/2022 6/2024 **Prior Prog** 6/2023 6/2025 6/2026 County: Howard Bridge improvement over Bonne Femme Creek. Project involves bridge L0119. 10 118 152 Engineering: US 40 Route: Job No.: 5S3416 R/W: 10 Length: 0.05 MPO: N Construction: 865 0 Fund Cat: Taking Care Of System 917 State: 228 Local: FFOS: 0 0 0 0 Sec Cat: Rehab And Reconst Awd Date: 2023 Anticipated Fed Cat: NHPP 0 Estimate Total: 1.155 Payments: 0 TIP#: Let With: 5S3461 Future Cost: Howard Bridge improvement over Bear Creek. Project involves bridge J0007. County: Engineering: 10 176 429 0 Route: MO₅ 5P3498 0 21 0 Job No.: 0.05 MPO: N Length: Construction: 0 0 1,998 0 Fund Cat: Taking Care Of System Fed: **2,107** State: 527 Local FFOS: 0 Rehab And Reconst Awd Date: 2024 Anticipated Fed Cat: NHPP Payments: TIP #: Let With: Future Cost: 0 Estimate Total: Howard Pavement improvement and safety improvement from Rte. 87 to Rte. 40 and Rte. 240 County: 10 286 1,097 0 Engineering: **MO 5** from Rte. 5 to Rte. 40. \$1,771,000 Open Container funds. Route: Job No.: 5P3517 R/W: 21 0 37.78 MPO: N Length: 7,525 0 0 Construction: Fund Cat: Taking Care Of System AC-State: 7.152 State: 1,787 Local: FFOS: 0 1,771 0 Awd Date: 2024 Anticipated Fed Cat: STBG Sec Cat: Thin Lift Overlay Payments: 0 0 Estimate Total: 8,939 TIP#: Future Cost: Let With: Bridge improvement over Sulphur Creek. Project involves bridge H0266. County: Howard Engineering: 1 1 31 **MO 5** Route: 5P3532 R/W: Job No.: 11 0.03 MPO: N Length: Construction: 796 Fund Cat: Taking Care Of System Fed: 752 State: 187 Local: FFOS: 0 0 0 Sec Cat: Rehab And Reconst Awd Date: 2026 Anticipated Fed Cat: NHPP Payments: 0 TIP#: Let With: Future Cost: **0** Estimate Total: Howard Pavement resurfacing from Rte. Z to Rte. 5 and Rte. DD from Rte. 5 to Rte. P. County: 50 265 0 0 Engineering: Route: RT J 0 5S3469 R/W: 0 Job No.: 16.71 MPO: N Length: Construction: 1,957 Fund Cat: Taking Care Of System AC-State: 1.818 State: 454 Local: FFOS: 0 0 0 Sec Cat: Thin Lift Overlay Awd Date: Fall 22 Anticipated Fed Cat: STBG 0 Payments: TIP#: Let With: Future Cost: 0 Estimate Total: 2,272

^{*} Subject to the approval of the Transportation Improvement Program by the governing Metropolitan Planning Organization.





P.O. Box 270 Jefferson City, MO 65102

Construction contingency applied to construction cost in the year the project is awarded. Three percent project growth factor compounded annually is applied to right-of-way and construction costs in program years 2, 3, 4, and 5. STATE FISCAL YEAR PROJECT BUDGETING No inflation is applied to the Funding From Other Sources (FFOS) or Payments. 7/2021- 7/2022- 7/2023- 7/2024- 7/2025-Engineering includes PE costs, CE costs and R/W incidentals. 6/2022 6/2023 6/2024 6/2025 6/2026 Prior Prog. County: Howard Bridge improvement over Bonne Femme Creek. Project involves bridge A0724. 35 72 Engineering: RT P Route: Job No.: 583461 R/W: Length: 0.06 MPO: N Construction: 600 0 Fund Cat: Taking Care Of System Fed: 565 State: 142 Local: FFOS: 0 0 0 Sec Cat: Rehab And Reconst Awd Date: 2023 Anticipated Fed Cat: NHPP Payments: 0 TIP#: Let With: 5S3416 Future Cost: **0** Estimate Total: Laclede Bridge replacement over Mill Creek. Project involves bridge T0672. County: Engineering: 112 187 0 0 0 MO 32 Route: 5P3332 10 Job No.: 0.13 MPO: N Length: Construction: 612 0 0 Fund Cat: Taking Care Of System FFOS: Sec Cat: Rehab And Reconst Awd Date: Winter 22 Anticipated Fed Cat: NHPP 0 Payments: TIP #: Let With: Future Cost: 0 Estimate Total: Laclede Pavement improvement from Rte. 5 to Rte. 17 in Texas County. County: 105 20 0 Engineering: MO 32 Route: Job No.: 5P3527 R/W: 0 0 37.37 MPO: N Length: 809 0 0 Construction: Fund Cat: Taking Care Of System AC-State: State: Local: 0 0 FFOS: 0 Awd Date: 2024 Anticipated Fed Cat: **STBG** Sec Cat: Thin Lift Overlay Payments: 0 **Future Cost:** TIP#: Let With: **0** Estimate Total: Job Order Contracting for asphalt pavement repair in Laclede, Pulaski, Phelps and County: Laclede Engineering: 54 0 0 0 **IS 44 Crawford Counties.** Route: 513580 R/W: Job No.: Length: 224.51 MPO: N Construction: 700 Fund Cat: Taking Care Of System AC-State: 678 State: 76 Local: FFOS: 0 0 0 0 Sec Cat: **Preventive Maint** Awd Date: Spring 22 Anticipated Fed Cat: NHPP Payments: 0 TIP#: Let With: Future Cost: **0** Estimate Total: Laclede Job Order Contracting for concrete pavement repair County: 40 0 0 0 Engineering: Route: IS 44 in Laclede, Pulaski, Phelps and Crawford Counties. 513582 R/W: 0 Job No.: 212.49 MPO: N Length: Construction: 500 Fund Cat: Taking Care Of System AC-State: 485 State: 55 Local: FFOS: 0 0 0 0 Sec Cat: Preventive Maint Awd Date: Spring 22 Anticipated Fed Cat: NHPP 0 Payments: TIP #: Let With: Future Cost: 0 Estimate Total:

^{*} Subject to the approval of the Transportation Improvement Program by the governing Metropolitan Planning Organization.



P.O. Box 270 Jefferson City, MO 65102

Construction contingency applied to construction cost in the year the project is awarded. Three percent project growth factor compounded annually is applied to right-of-way and construction costs in program years 2, 3, 4, and 5. STATE FISCAL YEAR PROJECT BUDGETING No inflation is applied to the Funding From Other Sources (FFOS) or Payments. 7/2021- 7/2022- 7/2023- 7/2024- 7/2025-Engineering includes PE costs, CE costs and R/W incidentals. 6/2022 6/2023 6/2024 6/2025 6/2026 Prior Prog. County: Laclede Job Order Contracting for asphalt pavement repair 54 Engineering: IS 44 in Laclede, Pulaski, Phelps and Crawford Counties. Route: Job No.: 513584 R/W: Length: 224.51 MPO: N Construction: 0 743 0 Fund Cat: Taking Care Of System 80 AC-State: 719 State: Local: FFOS: 0 0 0 NHPP Sec Cat: **Preventive Maint** Awd Date: 2024 Anticipated Fed Cat: Payments: 0 TIP#: Let With: Future Cost: **0** Estimate Total: Laclede Job Order Contracting for concrete pavement repair County: Engineering: 1 40 0 Route: **IS 44** in Laclede, Pulaski, Phelps and Crawford Counties. 513586 0 0 Job No.: 224.51 MPO: N Length: Construction: 0 530 0 Fund Cat: Taking Care Of System AC-State: 514 State: 58 Local FFOS: NHPP Sec Cat: Preventive Maint Awd Date: 2024 Anticipated Fed Cat: Payments: TIP #: Let With: Future Cost: 0 Estimate Total: County: Laclede Pavement improvement from Lawson Avenue to Wright County line. Includes Rte. V 100 0 15 0 Engineering: MO₅ from Lake Street to Rte. 7, Rte. E from Rte. 7 to Rte. A. Rte. Y from Rte. 54 to end of state Route: Job No.: 5P3494 maintenance and east and west Rte. 54 outer roads at Rte. Y intersection. R/W: 0 29.06 MPO: N Length: 717 0 Construction: Fund Cat: Taking Care Of System AC-State: 666 State: 166 Local: 0 0 FFOS: 0 Awd Date: Fall 22 Anticipated Fed Cat: **STBG** Sec Cat: Thin Lift Overlay Payments: 0 TIP#: Future Cost: Let With: **0** Estimate Total: Bridge improvement over Goodwin Creek. Project involves bridge J0560. County: Laclede 5 5 Engineering: 115 5 286 MO 64 Route: 5P3244 R/W: 11 Job No.: 0 Length: 0.42 MPO: N Construction: 1.375 Fund Cat: Taking Care Of System Fed: 1,350 337 State: Local: FFOS: 0 0 Sec Cat: Rehab And Reconst Awd Date: 2025 Anticipated Fed Cat: **NHPP** Payments: 0 TIP#: Let With: Future Cost: 0 Estimate Total: 1.802 Laclede Bridge improvement over Osage Fork of Gasconade River. Project involves bridge R0482. County: 5 35 138 0 Engineering: Route: RT B 0 5S3484 R/W: 0 Job No.: 0.16 MPO: N Length: Construction: 1,011 Fund Cat: Taking Care Of System Fed: 951 State: 238 Local: FFOS: 0 0 0 Sec Cat: Rehab And Reconst Awd Date: 2024 Anticipated Fed Cat: NHPP 0 Payments: TIP #: Let With: Future Cost: 0 Estimate Total: 1,189

^{*} Subject to the approval of the Transportation Improvement Program by the governing Metropolitan Planning Organization.



P.O. Box 270 Jefferson City, MO 65102

Construction contingency applied to construction cost in the year the project is awarded. Three percent project growth factor compounded annually is applied to right-of-way and construction costs in program years 2, 3, 4, and 5. STATE FISCAL YEAR PROJECT BUDGETING No inflation is applied to the Funding From Other Sources (FFOS) or Payments. 7/2021- 7/2022- 7/2023- 7/2024- 7/2025-Engineering includes PE costs, CE costs and R/W incidentals. 6/2022 6/2023 6/2024 6/2025 Prior Prog. 6/2026 County: Laclede Bridge improvement over I-44. Project involves bridge A2892. Engineering: CRD DOVE RD Route: Job No.: 583562 R/W: Length: 0.10 MPO: N Construction: 0 371 Fund Cat: Taking Care Of System 85 348 State: Local: FFOS: 0 0 0 Sec Cat: Rehab And Reconst Awd Date: 2026 Anticipated Fed Cat: NHPP Payments: 0 TIP#: Let With: Future Cost: **0** Estimate Total: Laclede Bridge removal over Gasconade River. Project involves bridge G0245. County: Engineering: 49 0 0 0 CRD RT 66 Route: 5S3322 Job No.: Length: 0.20 MPO: N Construction: 180 0 0 Fund Cat: Taking Care Of System AC-State: 183 State: Local FFOS: **Systems Operations** Awd Date: 2022 Anticipated Fed Cat: STBG 0 Payments: TIP #: Let With: Future Cost: 0 Estimate Total: Maries Bridge improvement over Dry Fork Creek, Rte. C over Peavine Creek and Rte. P over County: 384 0 67 0 Engineering: MO 28 Lanes Fork Creek, Project involves bridges H0980, R0561 and A1882. Route: Job No.: 5P3476 R/W: 10 0 0.16 MPO: N Length: 1,476 0 Construction: Fund Cat: Taking Care Of System Fed: 1.550 State: Local: 0 0 FFOS: 0 Awd Date: 2023 Anticipated Fed Cat: NHPP Sec Cat: Rehab And Reconst Payments: 0 **Future Cost:** TIP#: 0 Estimate Total: 1,937 Let With: Bridge improvement over Fly Creek and Maries River, Project involves bridges L0187 County: Maries 38 Engineering: 1 153 MO 42 and A1177. Route: 5P3565 Job No.: R/W: 0 0 Length: 0.07 MPO: N Construction: 1,129 Fund Cat: Taking Care Of System Fed: 1,058 State: 264 Local: FFOS: 0 0 0 Sec Cat: Rehab And Reconst Awd Date: 2025 Anticipated Fed Cat: **NHPP** Payments: 0 0 TIP#: Let With: Future Cost: 0 Estimate Total: 1.322 Maries Pavement resurfacing from Rte, 63 to Rte, 28 includes Rte, 63 from 0.1 mile east of County: 874 0 0 0 Engineering: County Road 541 to 0.1 mile east of County Road 519 and Rte. EE from Rte. 28 to end of Route: MO 42 5S3473 R/W: Job No.: state maintenance. 26.60 MPO: N Length: Construction: 3,917 Fund Cat: Taking Care Of System AC-State: 3.833 State: 958 Local: FFOS: 0 0 0 0 Awd Date: Sec Cat: Thin Lift Overlay Winter 22 Anticipated Fed Cat: STBG 0 Payments: TIP #: Let With: Future Cost: 0 Estimate Total: 4,791

^{*} Subject to the approval of the Transportation Improvement Program by the governing Metropolitan Planning Organization.



P.O. Box 270 Jefferson City, MO 65102

Construction contingency applied to construction cost in the year the project is awarded. Three percent project growth factor compounded annually is applied to right-of-way and construction costs in program years 2, 3, 4, and 5. STATE FISCAL YEAR PROJECT BUDGETING No inflation is applied to the Funding From Other Sources (FFOS) or Payments. 7/2021- 7/2022- 7/2023- 7/2024- 7/2025-Engineering includes PE costs, CE costs and R/W incidentals. 6/2022 6/2023 6/2024 6/2025 Prior Prog. 6/2026 County: Maries Bridge improvement over Maries River and over Little Maries River. Project involves 38 154 Engineering: RT AA bridges A1857 and A1858. Route: Job No.: 583543 R/W: Length: 0.08 MPO: N Construction: 0 0 1,131 Fund Cat: Taking Care Of System Fed: 1.060 State: 265 Local: FFOS: 0 A 0 Sec Cat: Rehab And Reconst Awd Date: 2025 Anticipated Fed Cat: NHPP 0 Estimate Total: 1,325 Payments: 0 TIP#: Let With: Future Cost: Miller Pavement improvement from Rte. 42 to end of state maintenance. County: Engineering: 1 1 72 6 Route: MO 134 5S3571 Job No.: 0 5.07 MPO: N Length: 554 Construction: 0 Fund Cat: Taking Care Of System AC-State: 509 State: 126 Local FFOS: Thin Lift Overlay Awd Date: 2026 Anticipated Fed Cat: STBG 0 Payments: TIP #: Let With: Future Cost: 0 Estimate Total: Miller Pavement preservation treatment from Rte. 52 to Rte. 42 includes Rte. 52 from just east County: 0 88 0 0 Engineering: **MO 17** Route: Rte. 54 to Rte. 17. Job No.: 5P3326 R/W: 22.97 MPO: N Length: 578 0 Construction: Fund Cat: Taking Care Of System AC-State: State: Local: 0 0 0 FFOS: 0 Awd Date: Fall 21 Anticipated Fed Cat: **STBG** Sec Cat: Thin Lift Overlay Payments: 0 TIP#: **Future Cost:** Let With: **0** Estimate Total: Pavement resurfacing from Rtc. 17 to East Osage Beach Parkway and East Osage Beach County: Miller Engineering: 311 0 0 0 MO 42 Parkway from Rte. 42 to 0.1 mile west of Beach Drive. Route: 5P3439 R/W: Job No.: Length: 21.96 MPO: N Construction: 3,244 AC-State: 2,844 Fund Cat: Taking Care Of System 711 State: Local: FFOS: 0 0 0 Sec Cat: Thin Lift Overlay Awd Date: Winter 22 Anticipated Fed Cat: STBG Payments: 0 TIP#: Let With: 0 Estimate Total: 3.555 Future Cost: Miller Pavement improvement from Iberia to Vienna. County: 1 10 46 Engineering: Route: MO 42 5P3569 R/W: 0 0 0 Job No.: 21.68 MPO: N Length: Construction: 599 Fund Cat: Taking Care Of System AC-State: 526 State: 131 Local: FFOS: 0 0 0 Awd Date: Sec Cat: Thin Lift Overlay 2025 Anticipated Fed Cat: STBG 0 Payments: TIP #: Let With: Future Cost: 0 Estimate Total:

^{*} Subject to the approval of the Transportation Improvement Program by the governing Metropolitan Planning Organization.



P.O. Box 270 Jefferson City, MO 65102

Construction contingency applied to construction cost in the year the project is awarded. Three percent project growth factor compounded annually is applied to right-of-way and construction costs in program years 2, 3, 4, and 5. STATE FISCAL YEAR PROJECT BUDGETING No inflation is applied to the Funding From Other Sources (FFOS) or Payments. 7/2021- 7/2022- 7/2023- 7/2024- 7/2025-Engineering includes PE costs, CE costs and R/W incidentals. 6/2022 6/2023 Prior Prog. 6/2024 6/2025 6/2026 County: Miller Pavement improvement from 0.4 mile east of Rte. AA to 0.4 mile east of Rte. 242. 50 220 1,160 Engineering: **US 54** Route: Job No.: 5P3500 R/W: 22.08 MPO: N Length: Construction: 0 12,060 Fund Cat: Taking Care Of System Fed: 10,796 State: 2,699 Local: FFOS: 0 A 0 Sec Cat: Thin Lift Overlay Awd Date: 2025 Anticipated Fed Cat: NHPP Payments: 0 TIP#: Let With: Future Cost: 0 Estimate Total: 13,495 Miller Bridge improvement over Mill Creek and over Brumley Creek, Project involves bridges County: Engineering: 31 135 0 0 Route: RT C A1951 and A1952. 5S3444 0 0 Job No.: Length: 0.21 MPO: N Construction: 0 914 0 Fund Cat: Taking Care Of System 864 State: 216 Fed: Local FFOS: 0 Rehab And Reconst Awd Date: 2023 Anticipated Fed Cat: NHPP 0 Payments: TIP #: Let With: Future Cost: 0 Estimate Total: Miller Pavement improvement from Rte. 52 to end of state maintenance, Rte. AA from Rte. C to County: 97 0 12 0 Engineering: RT Y Rte. 54 and Rte. D from Riddle Road to East Osage Beach Parkway. Route: Job No.: 5S3474 R/W: 0 28.64 MPO: N Length: 674 0 Construction: Fund Cat: Taking Care Of System AC-State: State: Local: 0 FFOS: 0 0 Awd Date: Fall 22 Anticipated Fed Cat: **STBG** Sec Cat: Thin Lift Overlay Payments: 0 TIP#: **Future Cost:** Let With: **0** Estimate Total: Pavement resurfacing from Rte. 87 to 0.2 mile north of Truman Boulevard and Rte. AA County: Moniteau 0 Engineering: 422 0 0 MO 179 from Rte. 87 to Rte. 179. Route: 5S3470 Job No.: R/W: 22.33 MPO: Y Length: Construction: 1,919 AC-State: 1,873 Fund Cat: Taking Care Of System State: 468 Local: FFOS: 0 0 0 Sec Cat: Thin Lift Overlay Awd Date: Winter 22 Anticipated Fed Cat: STBG Payments: 0 TIP#: Let With: Future Cost: **0** Estimate Total: **2.341** Moniteau Bridge replacement over Enon Creek. Project involves bridge K0851. County: 186 122 0 0 0 Engineering: Route: RT A 5S3273 R/W: 10 Job No.: 0.14 MPO: N Length: Construction: 730 Fund Cat: Taking Care Of System Fed: 690 State: 172 Local: FFOS: 0 0 0 0 Anticipated Fed Cat: Sec Cat: Rehab And Reconst Awd Date: Winter 22 NHPP 0 Payments: TIP #: Let With: 5S3334 Future Cost: 0 Estimate Total: 1.048

^{*} Subject to the approval of the Transportation Improvement Program by the governing Metropolitan Planning Organization.



P.O. Box 270 Jefferson City, MO 65102

Construction contingency applied to construction cost in the year the project is awarded. Three percent project growth factor compounded annually is applied to right-of-way and construction costs in program years 2, 3, 4, and 5. STATE FISCAL YEAR PROJECT BUDGETING No inflation is applied to the Funding From Other Sources (FFOS) or Payments. 7/2021- 7/2022- 7/2023- 7/2024- 7/2025-Engineering includes PE costs, CE costs and R/W incidentals. 6/2022 6/2023 6/2024 6/2025 6/2026 Prior Prog. County: Moniteau Pavement resurfacing from Rte. E to Rte. 52 includes Rte. M from Rte. 87 to end of state Engineering: 551 0 RT CC maintenance, Bus. 54 from Rte. 54 to Rte. 52 and Rte. 52 from 0.1 mile west of Rte. Y to Route: Job No.: 5S3492 Bus. 54. R/W: Length: 66.15 MPO: N Construction: 3,330 0 0 Fund Cat: Taking Care Of System AC-State: 3.105 State: **776** Local: FFOS: 0 0 0 Sec Cat: Thin Lift Overlay Awd Date: Winter 22 Anticipated Fed Cat: STBG Payments: 0 TIP#: Let With: Future Cost: 0 Estimate Total: 3,881 Morgan Pavement preservation treatment from Rte. 52 to Rte. 5, Rte. 135 from Rte. 50 to Rte. 52 County: 17 Engineering: 234 0 0 0 Route: MO 135 and Rte. W from Rte. Y to Bus. 54. 5P3329 R/W: Job No.: 47.65 MPO: N Length: Construction: 1,514 0 Fund Cat: Taking Care Of System AC-State: 1,398 State: 350 Local: FFOS: Thin Lift Overlay Fall 21 Awd Date: Anticipated Fed Cat: STBG Payments: TIP #: Let With: Future Cost: 0 Estimate Total: Morgan County: Pavement improvement from Rte. 50 to 1.3 miles south of Rte. 7 and add turn lane at Rte. 37 142 0 476 0 Engineering: MO 5 Route: Job No.: 5P3044 R/W: 0 29.47 MPO: N Length: 9,114 0 Construction: Fund Cat: Taking Care Of System State: 1.946 Local: 0 0 FFOS: 0 Awd Date: Fall 22 Anticipated Fed Cat: NHPP Sec Cat: Thin Lift Overlay Payments: TIP#: **Future Cost:** 0 Estimate Total: 9,769 Let With: Roadway improvement from Fairgrounds Road to Rte. 5. County: Morgan 44 260 Engineering: 10 0 MO 52 Route: 5P3575 R/W: 103 Job No.: Length: 0.38 MPO: N Construction: 2,139 AC-State: 2,044 Fund Cat: Flexible & Other 512 State: Local: FFOS: 0 0 Sec Cat: **System Expansion** Awd Date: 2024 Anticipated Fed Cat: STBG Payments: 0 TIP#: 0 Estimate Total: 2.556 Let With: Future Cost: Morgan Bridge improvement over Haw Creek. Project involves bridge R0592. County: 149 244 0 0 Engineering: RT DD Route: 5S3440 R/W: 0 Job No.: 1 0.23 MPO: N Length: Construction: 1,220 Fund Cat: Taking Care Of System AC-State: 1.291 State: 323 Local: FFOS: 0 0 0 Sec Cat: Thin Lift Overlay Awd Date: 2023 Anticipated Fed Cat: STBG 0 Payments: TIP #: Let With: Future Cost: 0 Estimate Total: 1,614

Apr-19-2021 Section 4 - 26 District Central Dollars in Thousands

^{*} Subject to the approval of the Transportation Improvement Program by the governing Metropolitan Planning Organization.



P.O. Box 270 Jefferson City, MO 65102

Construction contingency applied to construction cost in the year the project is awarded. Three percent project growth factor compounded annually is applied to right-of-way and construction costs in program years 2, 3, 4, and 5. STATE FISCAL YEAR PROJECT BUDGETING No inflation is applied to the Funding From Other Sources (FFOS) or Payments. 7/2021- 7/2022-7/2023- 7/2024- 7/2025-Engineering includes PE costs, CE costs and R/W incidentals. 6/2022 6/2023 6/2025 6/2026 Prior Prog. 6/2024 County: Morgan Pavement improvement and add rumblestripes from Rte. 52 to the end of state 47 115 306 Engineering: RT T Route: maintenance. Job No.: 5S3398 R/W: 10 14.70 Length: MPO: N Construction: 0 2,263 0 Fund Cat: Taking Care Of System AC-State: **2.193** State: 548 Local: FFOS: 0 A 0 Sec Cat: Thin Lift Overlay Awd Date: 2024 Anticipated Fed Cat: STBG Payments: 0 TIP#: Let With: Future Cost: 0 Estimate Total: 2.744 Morgan Pavement improvement from Rte. 5 north junction to Rte. 5 south junction, Rte. K from County: Engineering: 10 195 0 0 Route: RT TT Rte. E to end of state maintenance, Rte. FF from Rte. 52 to end of state maintenance and 5S3456 Rte. 52 from Benton County line to Rte. 5. 0 0 Job No.: 51.50 MPO: N Length: Construction: 2.196 Fund Cat: Taking Care Of System AC-State: 1,921 State: 480 Local FFOS: 0 Thin Lift Overlay Awd Date: 2023 Anticipated Fed Cat: STBG 0 Payments: TIP #: Let With: Future Cost: 0 Estimate Total: 2.401 County: Morgan Bridge improvement over Indian Creek south of Rte. AA. Project involves bridge R0605. 5 118 1 16 Engineering: RT W Route: Job No.: 5S3536 R/W: 0 0.13 MPO: N Length: 635 0 Construction: Fund Cat: Taking Care Of System State: Local: 0 0 0 FFOS: Awd Date: 2026 Anticipated Fed Cat: NHPP Sec Cat: Rehab And Reconst Payments: 0 Future Cost: TIP#: Let With: **0** Estimate Total: Osage Bridge rehabilitation over Deer Creek. Project involves bridge A1822. County: 92 0 Engineering: 134 0 0 MO 100 Route: 5S3283 R/W: Job No.: 1 Length: 0.08 Construction: 681 Fund Cat: Taking Care Of System 654 State: FFOS: 0 0 0 0 Sec Cat: Rehab And Reconst Awd Date: Winter 22 Anticipated Fed Cat: NHPP Payments: 0 TIP#: Let With: 5S3348 Future Cost: **0** Estimate Total: Osage Bridge replacement over Cedar Creek. Project involves bridge A1848. County: 80 308 0 0 0 Engineering: Route: MO 100 R/W: 15 Job No.: 5S3348 0.03 Length: Construction: 1,165 Fund Cat: Taking Care Of System FFOS: 0 0 0 Sec Cat: Rehab And Reconst Awd Date: Winter 22 Anticipated Fed Cat: NHPP 0 Payments: TIP #: Let With: 5S3283 Future Cost: 0 Estimate Total: 1,568

^{*} Subject to the approval of the Transportation Improvement Program by the governing Metropolitan Planning Organization.



P.O. Box 270 Jefferson City, MO 65102

Construction contingency applied to construction cost in the year the project is awarded. Three percent project growth factor compounded annually is applied to right-of-way and construction costs in program years 2, 3, 4, and 5. STATE FISCAL YEAR PROJECT BUDGETING No inflation is applied to the Funding From Other Sources (FFOS) or Payments. 7/2021- 7/2022- 7/2023- 7/2024- 7/2025-Engineering includes PE costs, CE costs and R/W incidentals. 6/2022 6/2023 6/2024 6/2025 6/2026 Prior Prog. County: Osage Bridge rehabilitation over Osage River. Project involves bridge A0506. 63 0 Engineering: US 50 Route: Job No.: 5P3442 R/W: Length: 0.23 MPO: Y Construction: 340 0 Fund Cat: Taking Care Of System 80 Fed: 323 State: Local: FFOS: A 0 0 0 Sec Cat: Rehab And Reconst Awd Date: Fall 21 Anticipated Fed Cat: NHPP Payments: 0 TIP#: Let With: 5P3449, 5P2190 Future Cost: **0** Estimate Total: Osage Intersection improvement at Rte. CC in Linn. County: Engineering: 123 143 363 0 Route: **US 50** 5P3574 824 R/W: 0 0 Job No.: 0.68 MPO: N Length: Construction: 0 0 2,200 0 Fund Cat: Flexible & Other Fed: **2,921** State: 732 Local FFOS: 0 NHPP System Expansion Awd Date: 2024 Anticipated Fed Cat: 0 Payments: TIP #: Let With: Future Cost: 0 Estimate Total: 3,653 Osage Bridge rehabilitation over Swan Creek. Project involves bridge A1410. County: 28 0 0 78 0 Engineering: MO 89 Route: Job No.: 5S3344 R/W: 0.04 Length: 558 0 Construction: Fund Cat: Taking Care Of System 0 0 0 FFOS: 0 Awd Date: Anticipated Fed Cat: NHPP Sec Cat: Rehab And Reconst Fall 21 Payments: 0 Let With: 5S3284 TIP#: **Future Cost: 0** Estimate Total: County: Osage Pavement improvement, add rumblestripes and upgrade guardrail from Rte. 50 to Rte. E. 56 Engineering: 58 438 0 0 RT U Pavement improvement and add rumblestripes on Rte. E from Rte. 63 to Rte. 89. Route: 5S3354 \$1,390,000 Open Container funds. R/W: Job No.: 15 Length: 14.70 MPO: N Construction: 2,551 AC-State: 2,449 Fund Cat: Taking Care Of System 613 State: Local: FFOS: 1,390 0 0 0 Sec Cat: Thin Lift Overlay Awd Date: 2023 Anticipated Fed Cat: **STBG** Payments: 0 TIP#: Let With: Future Cost: 0 Estimate Total: 3.118 Phelps Pavement resurfacing from Sugar Tree Road interchange to east of Rte. F/ZZ County: 2,873 0 0 0 Engineering: interchange, includes I-44 westbound lanes from Crawford County line to Sugar Tree Route: IS 44 513397 R/W: Job No.: Road. 28.10 MPO: N Length: Construction: 11,416 Fund Cat: Taking Care Of System Fed: 12.860 State: 1,429 Local: FFOS: 0 0 0 Thin Lift Overlay Awd Date: Sec Cat: Fall 21 Anticipated Fed Cat: NHPP 0 Payments: TIP #: Let With: Future Cost: 0 Estimate Total: 14,291

^{*} Subject to the approval of the Transportation Improvement Program by the governing Metropolitan Planning Organization.





P.O. Box 270 Jefferson City, MO 65102

Construction contingency applied to construction cost in the year the project is awarded. Three percent project growth factor compounded annually is applied to right-of-way and construction costs in program years 2, 3, 4, and 5. STATE FISCAL YEAR PROJECT BUDGETING No inflation is applied to the Funding From Other Sources (FFOS) or Payments. 7/2021- 7/2022- 7/2023- 7/2024- 7/2025-Engineering includes PE costs, CE costs and R/W incidentals. 6/2022 6/2023 Prior Prog. 6/2024 6/2025 6/2026 County: Phelps Bridge improvement over Little Piney Creek. Project involves bridge A6671. 13 57 Engineering: IS 44 Route: Job No.: 513481 R/W: Length: 0.22 MPO: N Construction: 0 421 0 Fund Cat: Taking Care Of System 99 396 State: Local: FFOS: 0 0 0 Sec Cat: Rehab And Reconst Awd Date: 2024 Anticipated Fed Cat: NHPP Payments: 0 TIP#: Let With: Future Cost: **0** Estimate Total: **Phelps** Bridge improvement over Bourbouse Creek. Project involves bridges A1275 and L0527. County: Engineering: 8 34 0 0 Route: **IS 44** 513482 0 Job No.: 0.01 MPO: N Length: Construction: 245 0 Fund Cat: Taking Care Of System 229 State: 58 Fed: Local FFOS: 0 Rehab And Reconst Awd Date: 2023 Anticipated Fed Cat: NHPP 0 Payments: TIP #: Let With: Future Cost: 0 Estimate Total: **Phelps** Bridge improvement over Little Piney and Burlington Northern Santa Fe railroad. County: 105 1 26 Engineering: IS 44 Route: Project involves bridge G0418. Job No.: 513561 R/W: 0 0 0 0.35 MPO: N Length: 780 0 Construction: Fund Cat: Taking Care Of System State: Local: 0 0 FFOS: 0 Awd Date: 2025 Anticipated Fed Cat: NHFP Sec Cat: Rehab And Reconst Payments: 0 TIP#: Future Cost: Let With: **0** Estimate Total: County: **Phelps** Pavement improvement from east of Rte. 63 to west of Rte. 68. Engineering: 1,501 2,837 0 IS 44 Route: 513572 R/W: Job No.: 8.20 MPO: N Length: Construction: 17,180 Fund Cat: Taking Care Of System Fed: 19,366 State: 2,152 Local: FFOS: 0 0 0 Sec Cat: Thin Lift Overlay Awd Date: 2023 Anticipated Fed Cat: NHPP Payments: 0 TIP#: Let With: 0 Estimate Total: 21.518 Future Cost: Phelps Bridge improvement over I-44. Project involves bridge A1259. County: 1 22 87 Engineering: Route: LP 44 5S3563 R/W: 0 0 0 Job No.: 0.06 MPO: N Length: Construction: 652 Fund Cat: Taking Care Of System Fed: 687 State: 76 Local: FFOS: 0 0 0 Anticipated Fed Cat: Sec Cat: Rehab And Reconst Awd Date: 2025 NHPP 0 Payments: TIP #: Let With: Future Cost: 0 Estimate Total:

^{*} Subject to the approval of the Transportation Improvement Program by the governing Metropolitan Planning Organization.



P.O. Box 270 Jefferson City, MO 65102

Construction contingency applied to construction cost in the year the project is awarded. Three percent project growth factor compounded annually is applied to right-of-way and construction costs in program years 2, 3, 4, and 5. STATE FISCAL YEAR PROJECT BUDGETING No inflation is applied to the Funding From Other Sources (FFOS) or Payments. 7/2021- 7/2022-7/2023- 7/2024- 7/2025-Engineering includes PE costs, CE costs and R/W incidentals. 6/2022 6/2024 6/2025 6/2026 **Prior Prog** 6/2023 County: Phelps Pavement resurfacing from Rte. 63 to Rte. 32. 66 346 0 Engineering: MO 72 Route: Job No.: 5P3382 R/W: 10 25.70 MPO: N Length: Construction: 4,196 0 0 Fund Cat: Taking Care Of System 908 AC-State: **3.634** State: Local: FFOS: 0 0 0 Sec Cat: Thin Lift Overlay Awd Date: Fall 21 Anticipated Fed Cat: STBG Payments: 0 TIP #: Let With: Future Cost: 0 Estimate Total: 4,618 **Phelps** Pavement improvement from I-44 to east of Berryman Road. County: Engineering: 382 816 0 0 Route: MO8 5P3568 0 0 Job No.: 35.26 MPO: N Length: Construction: 4,366 0 Fund Cat: Taking Care Of System Fed: **4,452** State: 1,112 Local FFOS: 0 0 Thin Lift Overlay Awd Date: 2023 Anticipated Fed Cat: NHPP 0 Payments: TIP #: Let With: Future Cost: 0 Estimate Total: County: **Phelps** Bridge improvement over I-44. Project involves bridge A1627. 8 1 34 Engineering: CRD 8490 Route: Job No.: 5S3547 R/W: 0 0 0.04 MPO: N Length: 257 0 Construction: Fund Cat: Taking Care Of System State: Local: 0 0 FFOS: 0 Awd Date: 2025 Anticipated Fed Cat: NHPP Sec Cat: Rehab And Reconst Payments: 0 301 TIP#: Future Cost: Let With: **0** Estimate Total: Bridge replacement over Clear Creek. Project involves bridge S0634. County: **Phelps** 70 Engineering: 242 0 0 0 RT B Route: 5S3350 R/W: 10 Job No.: 0.04 Length: Construction: 947 959 State: Fund Cat: Taking Care Of System FFOS: 0 0 0 0 Sec Cat: Rehab And Reconst Awd Date: Winter 22 Anticipated Fed Cat: NHPP Payments: 0 TIP#: 0 Estimate Total: 1.269 Let With: Future Cost: Phelps Upgrade signals at Forum Drive in Rolla. County: 33 0 0 0 Engineering: RT BB Route: 5S3505 R/W: 1 Job No.: 0.04 MPO: N Length: Construction: 168 Fund Cat: Taking Care Of System AC-State: 162 State: 40 Local: FFOS: 0 0 0 0 Sec Cat: **Systems Operations** Awd Date: Winter 22 Anticipated Fed Cat: STBG 0 Payments: TIP#: Let With: Future Cost: 0 Estimate Total:

^{*} Subject to the approval of the Transportation Improvement Program by the governing Metropolitan Planning Organization.



P.O. Box 270 Jefferson City, MO 65102

Construction contingency applied to construction cost in the year the project is awarded. Three percent project growth factor compounded annually is applied to right-of-way and construction costs in program years 2, 3, 4, and 5. STATE FISCAL YEAR PROJECT BUDGETING No inflation is applied to the Funding From Other Sources (FFOS) or Payments. 7/2021- 7/2022- 7/2023- 7/2024- 7/2025-Engineering includes PE costs, CE costs and R/W incidentals. 6/2022 6/2023 6/2024 6/2025 Prior Prog. 6/2026 County: Phelps Bridge improvement over I-44. Project involves bridge A1634. 14 55 Engineering: RT D Route: Job No.: 583549 R/W: Length: 0.04 MPO: N Construction: 0 412 Fund Cat: Taking Care Of System 96 Fed: 387 State: Local: FFOS: 0 0 0 Sec Cat: Rehab And Reconst Awd Date: 2025 Anticipated Fed Cat: NHPP Payments: 0 TIP#: Let With: Future Cost: **0** Estimate Total: **Phelps** Payment to Rolla for pedestrian bridge construction over I-44 at Rolla. County: Engineering: 1 0 0 Route: RT E 5S3310 0 Job No.: Length: 0.10 MPO: N Construction: 500 0 Fund Cat: Flexible & Other AC-State: 402 State: 100 Local FFOS: 0 System Expansion Awd Date: N/A Anticipated Fed Cat: STBG 0 Payments: TIP #: Let With: Future Cost: 0 Estimate Total: County: **Phelps** Bridge improvement over I-44. Project involves bridge A1261. 5 1 21 Engineering: RT E Route: Job No.: 5S3541 R/W: 0 0 0.04 MPO: N Length: 167 0 Construction: Fund Cat: Taking Care Of System State: Local: 0 0 FFOS: 0 Awd Date: 2025 Anticipated Fed Cat: NHPP Sec Cat: Rehab And Reconst Payments: 0 0 Future Cost: TIP#: Let With: **0** Estimate Total: Bridge improvement over I-44. Project involves bridge A1633. County: **Phelps** Engineering: 1 12 47 RT J Route: 5S3548 R/W: Job No.: 0 0.04 MPO: N Length: Construction: 353 332 Fund Cat: Taking Care Of System Fed: State: 82 Local: FFOS: 0 0 0 Sec Cat: Rehab And Reconst Awd Date: 2025 Anticipated Fed Cat: **NHPP** Payments: 0 TIP#: Let With: Future Cost: **0** Estimate Total: Phelps Pavement improvement and add rumblestripes from Rte. 72 to end of state maintenance. County: 15 286 0 0 Engineering: Route: RT O \$380,000 Open Container funds. 0 5S3468 R/W: 0 Job No.: 18.88 MPO: N Length: Construction: 3.233 Fund Cat: Taking Care Of System AC-State: 2.827 State: 707 Local: FFOS: 380 0 0 Sec Cat: Thin Lift Overlay Awd Date: 2023 Anticipated Fed Cat: STBG 0 Payments: TIP #: Let With: Future Cost: 0 Estimate Total: 3,534

^{*} Subject to the approval of the Transportation Improvement Program by the governing Metropolitan Planning Organization.



P.O. Box 270 Jefferson City, MO 65102

Construction contingency applied to construction cost in the year the project is awarded. Three percent project growth factor compounded annually is applied to right-of-way and construction costs in program years 2, 3, 4, and 5. STATE FISCAL YEAR PROJECT BUDGETING No inflation is applied to the Funding From Other Sources (FFOS) or Payments. 7/2021- 7/2022- 7/2023- 7/2024- 7/2025-Engineering includes PE costs, CE costs and R/W incidentals. 6/2022 6/2023 6/2024 **Prior Prog** 6/2025 6/2026 County: Phelps Bridge rehabilitation over I-44. Project involves bridge A1869. 70 117 0 Engineering: RT U Route: Job No.: 5S3349 R/W: Length: 0.07 Construction: 797 0 0 Fund Cat: Taking Care Of System FFOS: A 0 0 0 Anticipated Fed Cat: NHPP Sec Cat: Rehab And Reconst Awd Date: Winter 22 Payments: 0 TIP#: Let With: **0** Estimate Total: Future Cost: **Phelps** Pavement improvement from Hypoint Boulevard to Rte. 68, Rte. DD from Rte. 68 to end County: Engineering: 9 56 0 0 Route: RT V of state maintenance and Rte. U from I-44 outer road to end of state maintenance. 5S3472 R/W: 0 Job No.: 15.34 MPO: N Length: Construction: 402 Fund Cat: Taking Care Of System AC-State: 374 State: 93 Local FFOS: 0 Thin Lift Overlay Awd Date: 2023 Anticipated Fed Cat: STBG 0 Payments: TIP #: Let With: Future Cost: 0 Estimate Total: County: **Phelps** Bridge improvement over I-44. Project involves bridge A1296. 3 9 39 2 Engineering: RT V Route: Job No.: 5S3539 R/W: 0 0 0.06 MPO: N Length: 313 0 Construction: Fund Cat: Taking Care Of System State: Local: 0 0 FFOS: 0 Awd Date: 2025 Anticipated Fed Cat: NHPP Sec Cat: Rehab And Reconst Payments: 0 Future Cost: TIP#: 366 Let With: **0** Estimate Total: Bridge rehabilitation over Roubidoux Creek and over Trophy Lane. Project involves County: Pulaski 20 Engineering: 256 0 0 0 **IS 44** bridge A3053 and twin bridges A3062. Route: 513381 R/W: Job No.: Length: 0.23 MPO: N Construction: 1,479 Fund Cat: Taking Care Of System Fed: 1,561 State: 174 Local: FFOS: 0 0 Sec Cat: Rehab And Reconst Awd Date: Winter 22 Anticipated Fed Cat: NHFP Payments: 0 TIP#: Let With: Future Cost: 0 Estimate Total: 1.755 Pulaski Bridge improvement over Big Pinev River, Roubidoux River and Gasconade River. County: 89 797 0 0 Engineering: Route: IS 44 Project involves bridges L0093, L0697 and twin bridges A3061. 513483 R/W: 0 0 Job No.: 0.28 MPO: N Length: Construction: 4.878 Fund Cat: Taking Care Of System Fed: **5.187** State: 577 Local: FFOS: 0 0 0 Anticipated Fed Cat: Sec Cat: Rehab And Reconst Awd Date: 2023 NHFP 0 Payments: TIP #: Let With: Future Cost: 0 Estimate Total: 5,764

^{*} Subject to the approval of the Transportation Improvement Program by the governing Metropolitan Planning Organization.



TIP #:

Let With:

2022-2026 Highway and Bridge Construction Schedule

P.O. Box 270 Jefferson City, MO 65102

0

Construction contingency applied to construction cost in the year the project is awarded. Three percent project growth factor compounded annually is applied to right-of-way and construction costs in program years 2, 3, 4, and 5. STATE FISCAL YEAR PROJECT BUDGETING No inflation is applied to the Funding From Other Sources (FFOS) or Payments. 7/2021- 7/2022- 7/2023- 7/2024- 7/2025-Engineering includes PE costs, CE costs and R/W incidentals. 6/2022 6/2023 6/2025 6/2026 Prior Prog. 6/2024 County: Pulaski Bridge improvement over I-44. Project involves bridges A0803 and twin bridges A0801. Engineering: 2 59 140 LP 44 Route: Job No.: 5S3480 R/W: Length: 0.20 MPO: N Construction: 0 1,139 0 Fund Cat: Taking Care Of System Fed: 1.072 State: 268 Local: FFOS: 0 0 0 Sec Cat: Rehab And Reconst Awd Date: 2024 Anticipated Fed Cat: NHPP Payments: 0 TIP#: Let With: Future Cost: 0 Estimate Total: 1,340 Pulaski Bridge improvement over Gasconade River. Project involves bridge A0843. County: Engineering: 5 22 0 Route: **MO** 7 5P3544 0 0 Job No.: Length: 0.12 MPO: N Construction: 0 162 0 Fund Cat: Taking Care Of System 152 State: 38 Fed: Local FFOS: Rehab And Reconst Awd Date: 2024 Anticipated Fed Cat: NHPP 0 Payments: TIP #: Let With: Future Cost: 0 Estimate Total: Pulaski Payment to St. Robert to add sidewalks and upgrade signalized intersection at St. Robert County: 0 1 0 Engineering: RT Y Boulevard in St. Robert. Route: Job No.: 5S3312 R/W: 0 0.08 MPO: N Length: 679 0 Construction: Fund Cat: Taking Care Of System AC-State: State: Local: 0 0 FFOS: 0 Anticipated Fed Cat: STBG Sec Cat: **Systems Operations** Awd Date: N/A Payments: Future Cost: TIP#: Let With: **0** Estimate Total: Pavement improvement and add rumblestripes from I-44 outer road to end of state County: Pulaski Engineering: 5 24 211 0 RT Y maintenance. Pavement improvement on Rte. W from Rte. 7 to end of state maintenance Route: 5S3352 and Rte. O from Rte. 28 to end of state maintenance. \$179,000 Open Container funds. R/W: 21 Job No.: Length: 17.14 MPO: N Construction: 2,046 AC-State: 1,846 Fund Cat: Taking Care Of System State: 461 Local: FFOS: 0 179 Sec Cat: Thin Lift Overlay Awd Date: 2024 Anticipated Fed Cat: STBG Payments: 0 0 TIP#: Let With: 0 Estimate Total: 2.310 Future Cost: Pulaski Bridge improvement over I-44. Project involves twin bridges A0802. County: 10 93 0 0 Engineering: Route: RT Y 5S3510 R/W: 0 0 Job No.: 0.06 MPO: N Length: Construction: 568 Fund Cat: Taking Care Of System Fed: 537 State: 134 Local: FFOS: 0 0 0 Sec Cat: Rehab And Reconst Awd Date: 2023 Anticipated Fed Cat: NHPP

Future Cost:

0 Estimate Total:

Payments:

^{*} Subject to the approval of the Transportation Improvement Program by the governing Metropolitan Planning Organization.



P.O. Box 270 Jefferson City, MO 65102

Construction contingency applied to construction cost in the year the project is awarded. Three percent project growth factor compounded annually is applied to right-of-way and construction costs in program years 2, 3, 4, and 5. STATE FISCAL YEAR PROJECT BUDGETING No inflation is applied to the Funding From Other Sources (FFOS) or Payments. 7/2021- 7/2022- 7/2023- 7/2024- 7/2025-Engineering includes PE costs, CE costs and R/W incidentals. 6/2022 6/2023 6/2024 Prior Prog. 6/2025 6/2026 Payback beginning in SFY 2008 for Safe and Sound bridges in the Central District. Various County: 0 Engineering: Route: Various 5B0800T Job No.: R/W: 107 0.00MPO: Y Length: Construction: 0 0 Fund Cat: Taking Care Of System State: 21,995 Local: Rehab And Reconst Sec Cat: Awd Date: Anticipated Fed Cat: FFOS: 107 0 A 0 Estimate Total: 71,293 TIP #: Let With: Future Cost: 4,399 4,399 Payments: 49,191 4,399 4,399 4,399 Various On-call work zone enforcement at various locations in the Central District. County: Engineering: 0 0 0 1 Route: Various 5P3407 Job No.: 0.00 MPO: N Length: Construction: 0 0 Fund Cat: Safety Local FFOS: Sec Cat: Safety Awd Date: Anticipated Fed Cat: Safety 63 0 Payments: TIP #: Let With: Future Cost: 0 Estimate Total: Various Job Order Contracting for guard cable and guardrail repair on various routes in the County: 0 1 155 0 Engineering: northern portion of the Central District. Various Route: Job No.: 5P3485 R/W: 0 0.00 MPO: Y Length: 2,266 0 Construction: Fund Cat: Taking Care Of System AC-State: 1.938 State: Local: 0 FFOS: 0 0 Awd Date: 2023 Anticipated Fed Cat: STBG Sec Cat: **Routine Maintenance** Payments: TIP#: Let With: Future Cost: 0 Estimate Total: 2,422 Job Order Contracting for guard cable and guardrail repair on various routes in the County: Various Engineering: 169 0 0 Various southern portion of the Central District. Route: 5P3486 Job No.: R/W: 0.00 MPO: N Length: Construction: 2,472 AC-State: 2,114 Fund Cat: Taking Care Of System 528 State: Local: FFOS: 0 0 0 Sec Cat: **Routine Maintenance** Awd Date: 2023 Anticipated Fed Cat: **STBG** Payments: 0 TIP#: Let With: Future Cost: 0 Estimate Total: 2.642 Various Job Order Contracting for guard cable and guardrail repair on various routes in the County: 1 1 169 Engineering: Route: Various northern portion of the Central District. 0 5P3487 R/W: 0 Job No.: 0.00 MPO: Y Length: Construction: 2,623 Fund Cat: Taking Care Of System AC-State: 2,236 State: 559 Local: FFOS: 0 0 0 Sec Cat: **Routine Maintenance** Awd Date: 2025 Anticipated Fed Cat: STBG 0 Payments: TIP #: Let With: Future Cost: 0 Estimate Total: 2,795

^{*} Subject to the approval of the Transportation Improvement Program by the governing Metropolitan Planning Organization.



P.O. Box 270 Jefferson City, MO 65102

Dollars in Thousands

Construction contingency applied to construction cost in the year the project is awarded. Three percent project growth factor compounded annually is applied to right-of-way and construction costs in program years 2, 3, 4, and 5. STATE FISCAL YEAR PROJECT BUDGETING No inflation is applied to the Funding From Other Sources (FFOS) or Payments. 7/2021- 7/2022- 7/2023- 7/2024- 7/2025-Engineering includes PE costs, CE costs and R/W incidentals. 6/2022 6/2023 6/2024 6/2025 Prior Prog. 6/2026 County: Various Job Order Contracting for guard cable and guardrail repair on various routes in the Engineering: 183 Various southern portion of the Central District. Route: Job No.: 5P3488 R/W: Length: 0.00 MPO: N Construction: 0 2,841 Fund Cat: Taking Care Of System AC-State: **2.423** State: 604 Local: FFOS: 0 A 0 Sec Cat: **Routine Maintenance** Awd Date: 2025 Anticipated Fed Cat: STBG Payments: 0 TIP#: Let With: Future Cost: 0 Estimate Total: 3,02 Various Upgrade pedestrian facilities at various locations in Central District. County: Engineering: 165 385 0 0 Route: Various 5P3490 19 R/W: 0 Job No.: 0.00 MPO: Y Length: Construction: 0 1,022 Fund Cat: Taking Care Of System AC-State: 1,273 State: 318 Local FFOS: 0 **Routine Maintenance** Awd Date: 2023 Anticipated Fed Cat: STBG 0 Payments: TIP #: Let With: Future Cost: 0 Estimate Total: 1,591 Various On-call work zone enforcement at various locations in the Central District. County: 0 0 Engineering: Route: Various Job No.: 5P3495 R/W: 0.00 MPO: N Length: 0 0 Construction: Fund Cat: Safety Local: 0 0 0 FFOS: Anticipated Fed Cat: Sec Cat: Awd Date: Safety Safety 63 Payments: TIP#: Let With: **Future Cost: 0** Estimate Total: On-call work zone enforcement at various locations in the Central District. County: Various 0 Engineering: 0 1 0 Various Route: 5P3521 R/W: Job No.: Length: 0.00 MPO: N Construction: Fund Cat: Safety Local: FFOS: 0 0 Sec Cat: Safety Awd Date: Anticipated Fed Cat: Safety Payments: 0 63 TIP#: Let With: Future Cost: **0** Estimate Total: Various Upgrade pedestrian facilities to comply with the ADA Transition Plan and address County: 1,059 4,394 0 0 0 Engineering: Route: Various nonstandard ADA facilities at various locations in the Central and Northwest Districts. 5S3369 R/W: Job No.: \$9,197,000 Statewide Transportation Alternatives funds. Design-Build project. 628 0.00 Length: MPO: N Construction: 17,115 Fund Cat: Taking Care Of System AC-State: 17.709 State: **4.428** Local: FFOS: 0 0 9,197 0 Sec Cat: **Systems Operations** Awd Date: Summer 21 Anticipated Fed Cat: STBG 0 Payments: TIP#: Let With: Future Cost: 0 Estimate Total: 23,196

^{*} Subject to the approval of the Transportation Improvement Program by the governing Metropolitan Planning Organization.





P.O. Box 270 Jefferson City, MO 65102

Construction contingency applied to construction cost in the year the project is awarded. Three percent project growth factor compounded annually is applied to right-of-way and construction costs in program years 2, 3, 4, and 5. STATE FISCAL YEAR PROJECT BUDGETING No inflation is applied to the Funding From Other Sources (FFOS) or Payments. 7/2021- 7/2022- 7/2023- 7/2024- 7/2025-Engineering includes PE costs, CE costs and R/W incidentals. 6/2022 Prior Prog. 6/2023 6/2024 6/2025 6/2026 County: Various Upgrade pedestrian facilities at various locations in Central District. 40 89 Engineering: Various Route: Job No.: 583546 R/W: 10 Length: 0.00 MPO: Y Construction: 0 205 0 Fund Cat: Taking Care Of System AC-State: 276 State: 69 Local: FFOS: 0 0 0 Sec Cat: **Routine Maintenance** Awd Date: 2024 Anticipated Fed Cat: STBG Payments: 0 TIP#: Let With: Future Cost: **0** Estimate Total: Washington Bridge improvement over Miller Swan Brook. Project involves bridge A0761. County: Engineering: 1 1 20 Route: MO 185 5S3557 Job No.: 0 Length: 0.03 MPO: N Construction: 0 645 Fund Cat: Taking Care Of System 602 State: 150 Fed: Local FFOS: 0 Rehab And Reconst Awd Date: 2026 Anticipated Fed Cat: NHPP 0 Payments: TIP #: Let With: Future Cost: 0 Estimate Total: Washington Pavement improvement from Jefferson County line to Rte. 8. Includes Phelps County Rte. County: 30 289 15 0 Engineering: MO 21 E from I-44 to end of state maintenance, Rte, BB from Independence Drive to Rte, 68 and Route: Job No.: 5P3528 Rte. F from Rte. 72 to Rte. 68. Also includes all of Rte. H and Rte. E in Crawford County. R/W: 0 0 64.40 MPO: N Length: 2,135 0 0 Construction: Fund Cat: Taking Care Of System AC-State: 1.976 State: Local: 0 FFOS: 0 0 Awd Date: 2024 Anticipated Fed Cat: STBG Sec Cat: Thin Lift Overlay Payments: Future Cost: TIP#: 0 Estimate Total: 2,469 Let With: Bridge improvement over Mineral Fork Creek, Project involves bridge A3775. County: Washington Engineering: 17 30 125 0 MO 47 Route: 5P3516 0 Job No.: R/W: 0 0.08 MPO: N Length: Construction: 975 AC-State: Fund Cat: Taking Care Of System 918 229 State: Local: FFOS: 0 0 Sec Cat: Rehab And Reconst Awd Date: 2024 Anticipated Fed Cat: STBG Payments: 0 0 TIP#: Let With: Future Cost: 0 Estimate Total: 1.147 Washington Bridge improvement over Mill Creek. Project involves bridge R0514. County: 2 16 61 Engineering: Route: MO 47 5S3540 R/W: 0 0 Job No.: 0.03 MPO: N Length: Construction: 486 Fund Cat: Taking Care Of System Fed: 456 State: 113 Local: FFOS: 0 0 0 Sec Cat: Rehab And Reconst Awd Date: 2025 Anticipated Fed Cat: NHPP 0 Payments: TIP #: Let With: Future Cost: 0 Estimate Total:

^{*} Subject to the approval of the Transportation Improvement Program by the governing Metropolitan Planning Organization.



P.O. Box 270 Jefferson City, MO 65102

Construction contingency applied to construction cost in the year the project is awarded. Three percent project growth factor compounded annually is applied to right-of-way and construction costs in program years 2, 3, 4, and 5. STATE FISCAL YEAR PROJECT BUDGETING No inflation is applied to the Funding From Other Sources (FFOS) or Payments. 7/2021- 7/2022-7/2023- 7/2024- 7/2025-Engineering includes PE costs, CE costs and R/W incidentals. 6/2022 Prior Prog. 6/2023 6/2024 6/2025 6/2026 County: Washington Bridge improvement over Union Pacific Railroad. Project involves bridge A1997. 29 109 Engineering: **MO8** Route: Job No.: 5P3522 R/W: Length: 0.04 MPO: N Construction: 0 820 0 Fund Cat: Taking Care Of System 192 Local: 773 State: FFOS: 0 0 0 Sec Cat: Rehab And Reconst Awd Date: 2024 Anticipated Fed Cat: NHPP Payments: 0 TIP#: Let With: Future Cost: 0 Estimate Total: Washington Bridge improvement over Bates Creek. Project involves bridge A4741. County: Engineering: 2 9 29 0 Route: MO8 5P3524 0 0 Job No.: 0.03 MPO: N Length: Construction: 0 178 0 Fund Cat: Taking Care Of System Fed: 174 State: Local FFOS: Rehab And Reconst Awd Date: 2024 Anticipated Fed Cat: NHPP 0 Payments: TIP #: Let With: Future Cost: 0 Estimate Total: Washington Bridge improvement over Allen Creek, over Mid Fork Fourche a Renault and over North County: 270 1 1 68 Engineering: **MO8** Fork Fourche a Renault. Project involves bridges A1437, A1438 and A1439. Route: Job No.: 5P3558 R/W: 0 0.10 MPO: N Length: 2,054 0 Construction: Fund Cat: Taking Care Of System Fed: 1.916 State: Local: 0 0 FFOS: 0 Awd Date: 2026 Anticipated Fed Cat: NHPP Sec Cat: Rehab And Reconst Payments: 0 **Future Cost:** TIP#: 0 Estimate Total: 2,395 Let With: Bridge improvement over Cyclone Hollow and over Richwoods Creek. Project involves County: Washington Engineering: 126 296 0 0 RT A bridges R0313 and Y0412. Route: 5S3478 Job No.: R/W: 20 0.12 MPO: N Length: Construction: 866 Fund Cat: Taking Care Of System Fed: 1,047 State: 261 Local: FFOS: 0 0 0 0 Sec Cat: Rehab And Reconst Awd Date: 2023 Anticipated Fed Cat: NHPP Payments: 0 TIP#: Let With: Future Cost: 0 Estimate Total: 1.308 Washington Bridge improvement over Big River near Belgrade. Project involves bridge T0114. County: 1 100 359 Engineering: Route: RT C 5S3506 R/W: 0 21 Job No.: 0.06 MPO: N Length: Construction: 1,515 Fund Cat: Taking Care Of System Fed: 1.598 State: 399 Local: FFOS: 0 0 0 Sec Cat: Rehab And Reconst Awd Date: 2025 Anticipated Fed Cat: NHPP 0 Payments: TIP #: Let With: Future Cost: **0** Estimate Total:

^{*} Subject to the approval of the Transportation Improvement Program by the governing Metropolitan Planning Organization.





P.O. Box 270 Jefferson City, MO 65102

Construction contingency applied to construction cost in the year the project is awarded. Three percent project growth factor compounded annually is applied to right-of-way and construction costs in program years 2, 3, 4, and 5. STATE FISCAL YEAR PROJECT BUDGETING No inflation is applied to the Funding From Other Sources (FFOS) or Payments. 7/2021- 7/2022- 7/2023- 7/2024- 7/2025-Engineering includes PE costs, CE costs and R/W incidentals. 6/2022 6/2023 6/2024 6/2025 6/2026 Prior Prog. County: Washington Pavement resurfacing from 0.1 mile south of Coleman Avenue to the end of state Engineering: 53 0 RT F Route: Job No.: 5S3396 R/W: Length: 8.30 MPO: N Construction: 605 0 0 Fund Cat: Taking Care Of System AC-State: 526 State: 132 Local: FFOS: 0 0 0 0 Sec Cat: Thin Lift Overlay Awd Date: Fall 21 Anticipated Fed Cat: STBG Let With: 5S3356 Payments: 0 TIP #: Future Cost: 0 Estimate Total: Washington Pavement resurfacing and add rumblestripes from Rte. 8 to Rte. C and Rte. O from Rte. 8 County: Engineering: 104 196 0 0 0 Route: RT P to the end of state maintenance. 5S3356 Job No.: R/W: 20 16.62 MPO: N Length: Construction: 2,615 Fund Cat: Taking Care Of System AC-State: 2,265 State: 566 Local FFOS: Anticipated Fed Cat: Thin Lift Overlay Awd Date: Fall 21 STBG Payments: 0 TIP #: Let With: 5S3396 Future Cost: 0 Estimate Total: Bridge improvement over Big Indian Creek. Project involves bridge W0217. County: Washington 29 1 1 7 Engineering: RT T Route: 5S3556 Job No.: R/W: 0.05 MPO: N Length: 234 Construction: Fund Cat: Taking Care Of System State: Local: 0 0 0 0 FFOS: Awd Date: 2026 Anticipated Fed Cat: NHPP Sec Cat: Rehab And Reconst Payments: 0 **Future Cost:** TIP#: Let With: 0 Estimate Total: 273

Apr-19-2021 Section 4 - 38 District Central Dollars in Thousands

^{*} Subject to the approval of the Transportation Improvement Program by the governing Metropolitan Planning Organization.





P.O. Box 270 Jefferson City, MO 65102

STATE FISCAL VEAR PROJECT RUDGETING

Construction contingency applied to construction cost in the year the project is awarded. Three percent project growth factor compounded annually is applied to right-of-way and construction costs in program years 2, 3, 4, and 5.

No inflation is applied to the Funding From Other Sources (FFOS) or Payments.

Engineering includes PE costs, CE costs and R/W incidentals.

Prior	7/2021-	7/2022-	7/2023-	7/2024-	7/2025-					
Prog.	6/2022	6/2023	6/2024	6/2025	6/2026					
128	189,978	1,770	2,443	0	0					
1,642	990	6,853	128	33	0					
21	351,698	104,002	98,149	42,369	35,515					
49,191	4,462	4,462	13,139	13,076	13,076					
50,854	357,150	115,317	111,416	55,478	48,591					
9,805	30,419	18,126	11,902	6,097	3,934					
60,659	387,569	133,443	123,318	61,575	52,525					
_	2022	2023	2024	2025	2026					
State	73,110	27,254	22,412	14,736	11,821					
AC-State	55,474	27,996	32,447	16,539	13,183					
Local	4,200	0	0	0	0					
b-total State	132,784	55,250	54,859	31,275	25,004					
otal Federal	254,785	78,193	68,459	30,300	27,521					
rand Total	387,569	133,443	123,318	61,575	52,525					
	Prior Prog. 128 1,642 21 49,191 50,854 9,805 60,659 State AC-State Local b-total State	Prior 7/2021- Prog. 6/2022 128 189,978 1,642 990 21 351,698 49,191 4,462 50,854 357,150 9,805 30,419 60,659 387,569 State AC-State Local 4,200 b-total State 132,784 otal Federal 254,785	Prior Prog. 7/2021- 7/2022- 6/2023 128 189,978 1,770 1,642 990 6,853 21 351,698 104,002 49,191 4,462 4,462 50,854 357,150 115,317 9,805 30,419 18,126 60,659 387,569 133,443 2022 2023 State 73,110 27,254 AC-State 55,474 27,996 Local 4,200 0 b-total State 132,784 55,250 otal Federal 254,785 78,193	Prior Prog. 7/2021- 7/2022- 7/2023- 6/2024 Prog. 6/2022 6/2023 6/2023 6/2024 128 189,978 1,770 2,443 1,642 990 6,853 128 21 351,698 104,002 98,149 49,191 4,462 4,462 13,139 50,854 357,150 115,317 111,416 9,805 30,419 18,126 11,902 60,659 387,569 133,443 123,318 AC-State 73,110 27,254 22,412 AC-State 55,474 27,996 32,447 Local 4,200 0 0 b-total State 132,784 55,250 54,859 otal Federal 254,785 78,193 68,459	Prog. 6/2022 6/2023 6/2024 6/2025 128 189,978 1,770 2,443 0 1,642 990 6,853 128 33 21 351,698 104,002 98,149 42,369 49,191 4,462 4,462 13,139 13,076 50,854 357,150 115,317 111,416 55,478 9,805 30,419 18,126 11,902 6,097 60,659 387,569 133,443 123,318 61,575 State 73,110 27,254 22,412 14,736 AC-State 55,474 27,996 32,447 16,539 Local 4,200 0 0 0 b-total State 132,784 55,250 54,859 31,275					

Project Count: 188

^{*} Subject to the approval of the Transportation Improvement Program by the governing Metropolitan Planning Organization.

Apr-19-2021 Section 4 - 1 District Central

District Program Summary Central

(Dollars in Millions)

Amounts include construction and right of way, excludes engineering.

		1			
State Fiscal Year	2022	2023	2024	2025	2026
Statewide Interstate And Major Bridge - Available					
Statewide Interstate And Major Bridge - FFOS	0.000	0.000	0.000	0.000	0.000
Statewide Interstate And Major Bridge - Fund Transfers	0.000	0.000	0.000	0.000	0.000
Statewide Interstate And Major Bridge - Carryover	-5.540	0.000	0.000	0.000	0.000
Award and Completed Project Adjustments	0.000	0.000	0.000	0.000	0.000
Statewide Interstate And Major Bridge - Total Available	-5.540	0.000	0.000	0.000	0.000
Statewide Interstate And Major Bridge - Programmed	0.000	0.000	0.000	0.000	0.000
Safety - Available	3.561	3.434	3.344	3.345	3.344
Safety - FFOS	0.000	0.000	0.000	0.000	0.000
Safety - Fund Transfers	-5.915	0.000	-1.047	0.000	0.000
Safety - Carryover	-32.276	0.000	0.000	0.000	0.000
Award and Completed Project Adjustments	0.092	0.242	0.005	-0.016	0.000
Safety - Total Available	-34.538	3.676	2.302	3.329	3.344
,					
Safety - Programmed	0.063	0.063	0.063	0.000	0.000
Taking Care Of System - Available	74.155	76.399	78.650	81.009	83.440
Taking Care Of System - FFOS	189.810	1.770	2.443	0.000	0.000
Taking Care Of System - Fund Transfers	60.627	0.824	1.399	0.000	0.000
Taking Care Of System - Carryover	-49.895	0.000	0.000	0.000	0.000
Award and Completed Project Adjustments	9.546	0.225	1.324	-2.163	0.000
Taking Care Of System - Total Available	284.243	79.218	83.816	78.846	83.440
Taking Care Of Custom. December and	355,030	104.420	00.641	40.715	40.501
Taking Care Of System - Programmed	356.829	104.428	99.641	49.715	48.591
Flexible & Other - Available	0.150	0.000	0.000	0.000	0.000
Flexible & Other - FFOS	0.168	0.000	0.000	0.000	0.000
Flexible & Other - Fund Transfers	0.090	10.527	11.043	5.273	0.000
Flexible & Other - Carryover	23.638	0.000	0.000	0.000	0.000
Award and Completed Project Adjustments	0.000	0.000	0.000	0.000	0.000
Flexible & Other - Total Available	23.896	10.527	11.043	5.273	0.000
Flexible & Other - Programmed	0.258	10.828	11.716	5.762	0.000
Statewide Safety - Available					
Statewide Safety - FFOS	0.000	0.000	0.000	0.000	0.000
Statewide Safety - Fund Transfers	0.000	0.000	0.000	0.000	0.000
Statewide Safety - Carryover	0.000	0.000	0.000	0.000	0.000
Award and Completed Project Adjustments	0.000	0.000	0.000	0.000	0.000
Statewide Safety - Total Available	0.000	0.000	0.000	0.000	0.000
Stands City Day	2.000				
Statewide Safety - Programmed	0.000	0.000	0.000	0.000	0.000
Statewide Major Projects & Emerging Needs - Available	0.000	0.000	0.000	0.000	0.000
Statewide Major Projects & Emerging Needs - FFOS	0.000	0.000	0.000	0.000	0.000
Statewide Major Projects & Emerging Needs - Fund Transfers	0.000	0.000	0.000	0.000	0.000
Statewide Major Projects & Emerging Needs - Carryover	1.080	0.000	0.000	0.000	0.000
Award and Completed Project Adjustments	0.000	0.000	0.000	0.000	0.000
Statewide Major Projects & Emerging Needs - Total Available	1.080	0.000	0.000	0.000	0.000
Statewide Major Projects & Emerging Needs - Programmed	0.000	0.000	0.000	0.000	0.000
Statewide Amendment 3 - Available					
Statewide Amendment 3 - FFOS	0.000	0.000	0.000	0.000	0.000
Statewide Amendment 3 - Fund Transfers	0.000	0.000	0.000	0.000	0.000
Statewide Amendment 3 - Carryover	-16.615	0.000	0.000	0.000	0.000
Award and Completed Project Adjustments	0.000	0.000	0.000	0.000	0.000
Statewide Amendment 3 - Total Available	-16.615	0.000	0.000	0.000	0.000
Statewide Amendment 3 - Programmed	0.000	0.000	0.000	0.000	0.000
	0.000	0.500	0.000	0.500	5.500

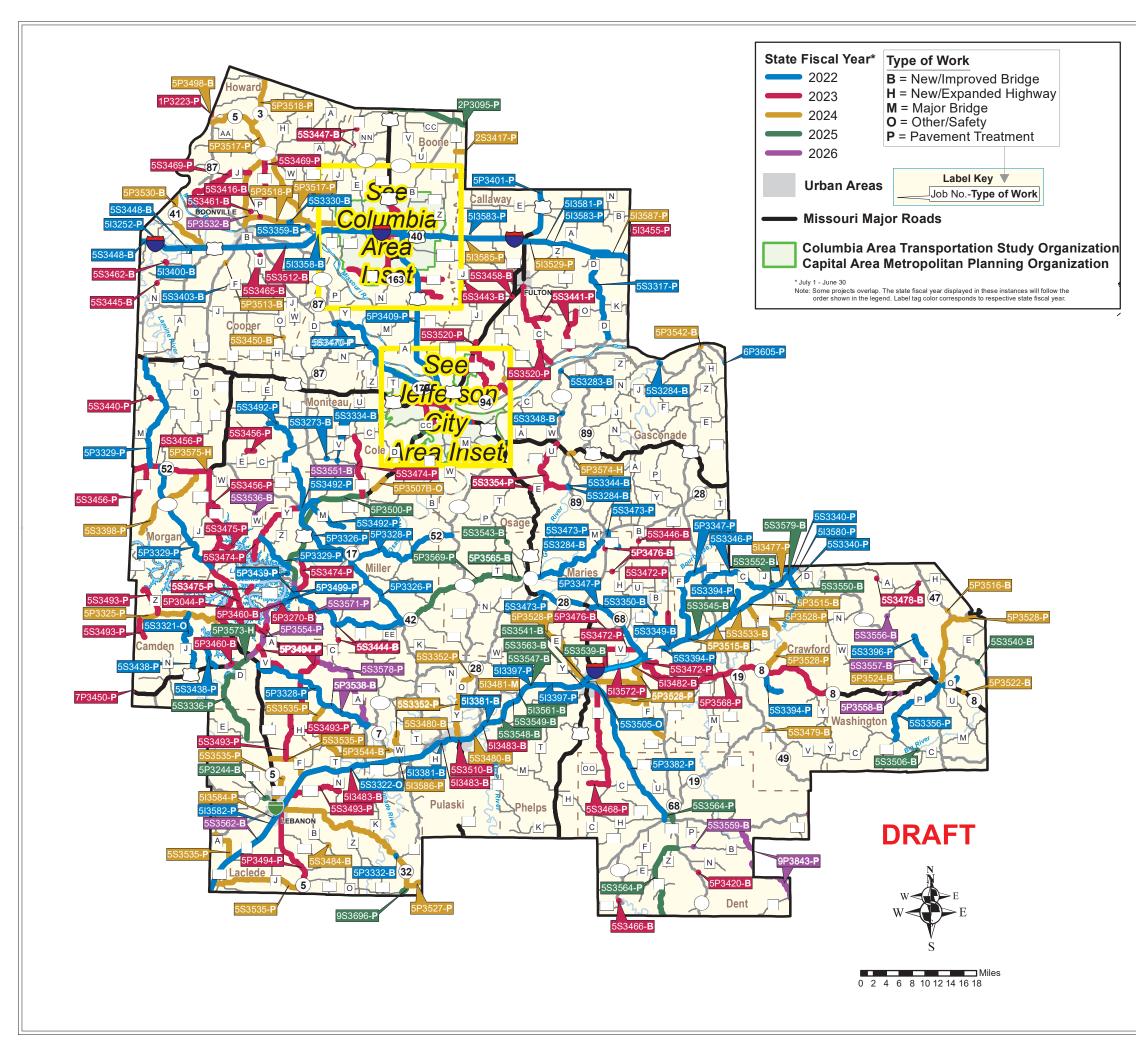
District Program Summary Central

(Dollars in Millions)

Amounts include construction and right of way, excludes engineering.

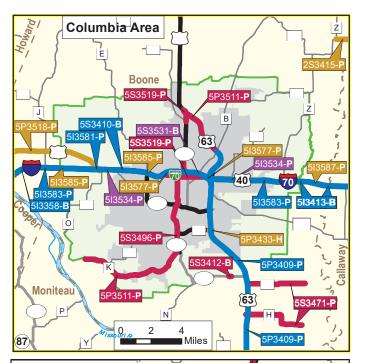
Total Categorized Funding Available by SFY	252.526	93.421	97.161	87.448	86.784
Total Flexible Funds Available	96.918	22.288	15.763	13.143	26.425
Adjustments	9.638	0.467	1.329	-2.179	0.000
Carryovers	-79.608				
Total Available by SFY	349.444	115.709	112.924	100.591	113.209
Total Programmed by SFY	357.150	115.319	111.420	55.477	48.591

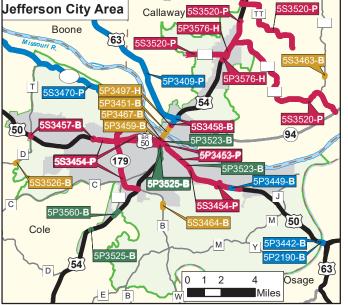




Statewide Transportation Improvement Program 2022-2026 Central District

Highway and Bridge Construction Projects

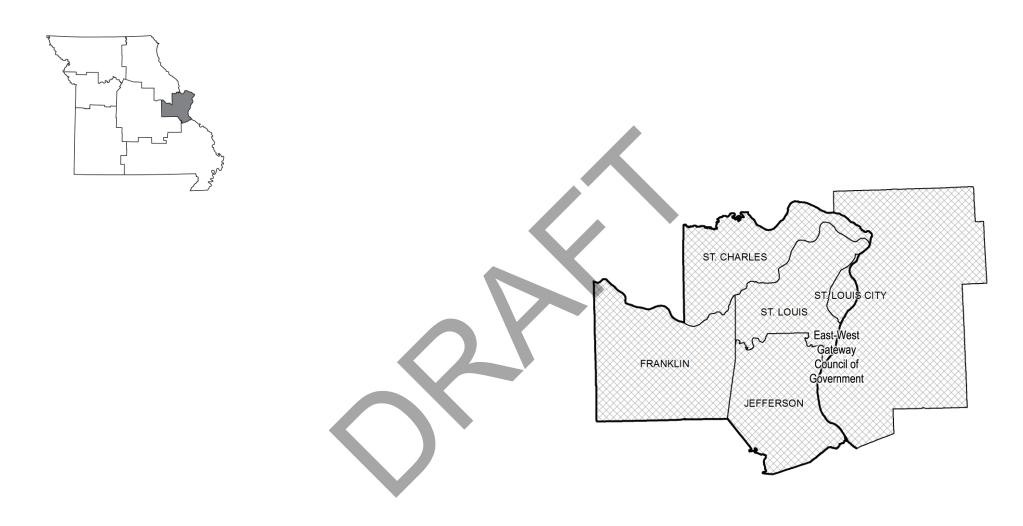






Missouri Department of Transportation 1-888-ASK-MODOT WWW.MODOT.ORG May 5, 2021

Document Path: Z:\MapProjects\STIP\STIP2022_2026\STIP22_D04.mxd




MoDOT's St Louis District

TMA: East-West Gateway Council of Governments

(Note: The following MoDOT projects are located inside the East-West Gateway Council of Governments planning area boundary.)

PROJECT DESCRIPTION KEY







P.O. Box 270 Jefferson City, MO 65102

Construction contingency applied to construction cost in the year the project is awarded. Three percent project growth factor compounded annually is applied to right-of-way and construction costs in program years 2, 3, 4, and 5. STATE FISCAL YEAR PROJECT BUDGETING No inflation is applied to the Funding From Other Sources (FFOS) or Payments. 7/2021- 7/2022- 7/2023- 7/2024- 7/2025-Engineering includes PE costs, CE costs and R/W incidentals. 6/2022 6/2023 6/2024 6/2025 6/2026 Prior Prog. County: Franklin Pavement resurfacing, upgrade guardrail and upgrade pedestrian facilities to comply with Engineering: 36 114 0 MO 100 the ADA Transition Plan from Washington Crossing to east of Fifth Street. Route: Job No.: 6P3561 R/W: 10 Length: 1.97 MPO: Y Construction: 1,491 0 Fund Cat: Taking Care Of System Fed: **1.321** State: 330 Local: FFOS: A 0 0 0 Sec Cat: Rehab And Reconst Awd Date: 2023 Anticipated Fed Cat: NHPP Payments: 0 TIP #: Let With: Future Cost: 0 Estimate Total: 1,651 Franklin Pavement preservation treatment from Gasconade county line to Rte. KK. Potential County: Engineering: 59 0 0 0 Route: MO 100 pavement preservation treatment on Rte. YY from Rte. 185 to Rte. A. 6P3605 R/W: 0 Job No.: 27.13 MPO: Y Length: Construction: 554 0 Fund Cat: Taking Care Of System AC-State: 490 State: 123 Local FFOS: Anticipated Fed Cat: Sec Cat: Preventive Maint Awd Date: Winter 22 STBG O Payments: TIP #: Let With: Future Cost: 0 Estimate Total: County: Franklin Pavement resurfacing, guardrail upgrades and upgrade pedestrian facilities to comply 155 0 138 0 0 Engineering: MO 185 with the ADA Transition Plan from Rte. AC to West Springfield Road and Rte. D from Route: Job No.: 6S3434 Rte. WW to West Springfield Road. R/W: 8.48 MPO: Y Length: 1,907 0 Construction: Fund Cat: Taking Care Of System AC-State: 1.637 State: Local: 0 0 0 FFOS: 0 Awd Date: Anticipated Fed Cat: **STBG** Sec Cat: Thin Lift Overlay Summer 21 Payments: TIP#: Future Cost: 0 Estimate Total: 2,200 Let With: County: Franklin Pavement resurfacing, bridge replacement, upgrade guardrail and upgrade pedestrian 400 Engineering: 751 750 1.345 0 MO 30 facilities to comply with the ADA Transition Plan from I-44 North Outer Road to Rte. PP. Route: Project involves bridges H0995 and H0994. 6S3435 R/W: Job No.: 20 0 Length: 31.42 MPO: Y Construction: 19,252 AC-State: 17,695 Fund Cat: Taking Care Of System State: 4,423 Local: FFOS: 0 0 Sec Cat: Rehab And Reconst Awd Date: 2024 Anticipated Fed Cat: **STBG** Payments: 0 0 TIP#: Let With: 0 Estimate Total: 22.518 Future Cost: Franklin Upgrade lighting at Rte. 50 interchange east of Union. County: 177 1 1 1 1 35 Engineering: Route: IS 44 0 613388 R/W: 0 Job No.: 0.96 MPO: Y Length: Construction: 204 Fund Cat: Taking Care Of System Fed: 195 State: 48 Local: FFOS: 0 0 0 Anticipated Fed Cat: Sec Cat: **Systems Operations** Awd Date: 2026 NHPP 0 Payments: TIP #: Let With: Future Cost: 0 Estimate Total:

Apr-19-2021 Section 4 - 1 District St. Louis TMA Dollars in Thousands

^{*} Subject to the approval of the Transportation Improvement Program by the governing Metropolitan Planning Organization.





P.O. Box 270 Jefferson City, MO 65102

Construction contingency applied to construction cost in the year the project is awarded. Three percent project growth factor compounded annually is applied to right-of-way and construction costs in program years 2, 3, 4, and 5. STATE FISCAL YEAR PROJECT BUDGETING No inflation is applied to the Funding From Other Sources (FFOS) or Payments. 7/2021- 7/2022-7/2023- 7/2024- 7/2025-Engineering includes PE costs, CE costs and R/W incidentals. 6/2022 6/2024 6/2025 6/2026 Prior Prog. 6/2023 County: Franklin Pavement resurfacing, pavement repairs and upgrade guardrail from Crawford County Engineering: 50 200 423 **OR 44** line to Rte. 47 and South Outer Road from Rte. WW to Rte. AF. Route: Job No.: 683609 R/W: Length: 35.97 MPO: Y Construction: 0 4,729 0 Fund Cat: Taking Care Of System AC-State: 4.321 State: 1.081 Local: FFOS: 0 A 0 Sec Cat: Thin Lift Overlay Awd Date: 2024 Anticipated Fed Cat: STBG Payments: TIP #: Let With: Future Cost: 0 Estimate Total: 5.402 Franklin Bridge rehabilitation on Rte. 47 and Rte. 30 over I-44. Project involves bridges A2017 and County: Engineering: 225 260 0 0 0 MO 47 Route: A4313. 6P3291 Job No.: R/W: 0.33 MPO: Y Length: Construction: 2,701 0 Fund Cat: Taking Care Of System FFOS: Sec Cat: Rehab And Reconst Awd Date: Winter 22 Anticipated Fed Cat: NHPP Payments: 0 TIP #: Let With: 613505, 6S3298 Future Cost: 0 Estimate Total: 3.186 County: Franklin Bridge deck sealing over the Missouri River. Project involves bridge A8141. 0 30 54 0 Engineering: MO 47 Route: Job No.: 6P3537 R/W: 0 0.49 MPO: Y Length: 354 0 Construction: Fund Cat: Taking Care Of System State: Local: 0 0 FFOS: 0 Awd Date: 2023 Anticipated Fed Cat: NHPP Sec Cat: **Preventive Maint** Payments: **Future Cost:** TIP#: Let With: **0** Estimate Total: County: Franklin Pavement resurfacing, upgrade guardrail, drainage pipe replacement and upgrade 567 Engineering: 124 404 0 0 **US 50** pedestrian facilities to comply with the ADA Transition Plan from 0.5 miles west of Route: 6P3436 R/W: 188 Job No.: **Independence Drive to Rte. 47.** Length: 2.42 MPO: Y Construction: 5,316 Fund Cat: Taking Care Of System Fed: 4,825 State: 1,207 Local: FFOS: 0 0 0 Sec Cat: Thin Lift Overlay Awd Date: Fall 22 Anticipated Fed Cat: **NHPP** Payments: 0 TIP#: Let With: Future Cost: **0** Estimate Total: **6.599** Franklin Pavement resurfacing and upgrade guardrail and box culvert from 0.2 miles east of Rte. County: 281 0 0 0 Engineering: Route: **US 50** C to 0.2 miles east of Rte. BB. 6P3560 R/W: 5 Job No.: 11.43 MPO: Y Length: Construction: 2,981 Fund Cat: Taking Care Of System Fed: **2.614** State: 653 Local: FFOS: 0 0 0 Sec Cat: Rehab And Reconst Awd Date: Spring 22 Anticipated Fed Cat: NHPP 0 Payments: TIP #: Let With: Future Cost: 0 Estimate Total: 3.26'

^{*} Subject to the approval of the Transportation Improvement Program by the governing Metropolitan Planning Organization.





P.O. Box 270 Jefferson City, MO 65102

Construction contingency applied to construction cost in the year the project is awarded. Three percent project growth factor compounded annually is applied to right-of-way and construction costs in program years 2, 3, 4, and 5. STATE FISCAL YEAR PROJECT BUDGETING No inflation is applied to the Funding From Other Sources (FFOS) or Payments. 7/2021- 7/2022- 7/2023- 7/2024- 7/2025-Engineering includes PE costs, CE costs and R/W incidentals. 6/2022 6/2023 6/2024 6/2025 6/2026 Prior Prog. County: Franklin Pavement preservation treatment from Rte. 100 to Lower Bottom Road. Potential Engineering: 23 0 RT B pavement preservation treatment from Lower Bottom Road to Rte. 100. Route: Job No.: 6S3606 R/W: Length: 8.69 MPO: Y Construction: 182 0 0 Fund Cat: Taking Care Of System 205 Local: State: FFOS: A 0 0 0 Sec Cat: **Preventive Maint** Awd Date: Winter 22 Anticipated Fed Cat: State Payments: 0 TIP#: Let With: Future Cost: 0 Estimate Total: Franklin Replace box culvert over branch of Big Creek. Project involves box culvert R0840. County: Engineering: 27 64 0 0 Route: RT CC 6S3563 10 Job No.: 0.01 MPO: Y Length: Construction: 0 584 Fund Cat: Taking Care Of System AC-State: 548 State: 137 Local FFOS: 0 Rehab And Reconst Awd Date: 2023 Anticipated Fed Cat: STBG 0 Payments: TIP #: Let With: Future Cost: 0 Estimate Total: Franklin Bridge replacement over Calvey Creek. Project involves bridge R0238. County: 160 0 0 92 0 Engineering: RT HH Route: Job No.: 6S3298 R/W: 37 0.19 Length: 966 0 0 Construction: Fund Cat: Taking Care Of System 0 0 0 FFOS: 0 Awd Date: Winter 22 Anticipated Fed Cat: STBG Sec Cat: **Preventive Maint** Payments: 0 0 Estimate Total: 1,255 TIP#: Let With: 6P3291, 6I3505 Future Cost: County: Franklin Replace ramp pavement at Rte. 47. 0 Engineering: 74 0 0 RP IS44W TO MO47 Route: 613505 R/W: Job No.: 1.10 MPO: Y Length: Construction: 502 Fund Cat: Taking Care Of System Fed: 519 State: 57 Local: FFOS: 0 0 0 Sec Cat: Rehab And Reconst Awd Date: Winter 22 Anticipated Fed Cat: NHPP Payments: 0 TIP#: Let With: 6P3291, 6S3298 Future Cost: **0** Estimate Total: Franklin Pavement resurfacing from Rte. C to Rte. 185 and Rte. 185 to Rte. 100. County: 150 150 265 0 Engineering: Route: RT KK 6S3619 R/W: 0 0 0 Job No.: 10.03 MPO: Y Length: Construction: 2,930 Fund Cat: Taking Care Of System AC-State: **2.796** State: 699 Local: FFOS: 0 0 0 Awd Date: Sec Cat: Thin Lift Overlay 2024 Anticipated Fed Cat: STBG 0 Payments: TIP #: Let With: Future Cost: 0 Estimate Total: 3,495

^{*} Subject to the approval of the Transportation Improvement Program by the governing Metropolitan Planning Organization.





P.O. Box 270 Jefferson City, MO 65102

Construction contingency applied to construction cost in the year the project is awarded. Three percent project growth factor compounded annually is applied to right-of-way and construction costs in program years 2, 3, 4, and 5. STATE FISCAL YEAR PROJECT BUDGETING No inflation is applied to the Funding From Other Sources (FFOS) or Payments. 7/2021- 7/2022- 7/2023- 7/2024- 7/2025-Engineering includes PE costs, CE costs and R/W incidentals. 6/2022 6/2023 6/2024 6/2025 6/2026 **Prior Prog** County: Franklin Pavement resurfacing, upgrade guardrail, curve realignment, add shoulders and extend Engineering: 450 378 0 RT MM box culverts from Rte. T to Rte. 100. Project involves bridges X0926 and X0913. Route: Job No.: 6S3368 R/W: 1,000 Length: 4.14 MPO: Y Construction: 4,069 0 0 Fund Cat: Taking Care Of System AC-State: **4.357** State: 1.090 Local: FFOS: 0 0 0 Sec Cat: **Preventive Maint** Awd Date: Winter 22 Anticipated Fed Cat: STBG Payments: TIP #: Let With: Future Cost: 0 Estimate Total: 5,89 Franklin Pavement resurfacing, pavement repairs and upgrade guardrail from Rte. O to Rte. 30 County: Engineering: 150 200 218 0 Route: RT N and Rte. O to end of maintenance. 6S3630 0 0 0 Job No.: 10.40 MPO: Y Length: Construction: 0 0 2,596 0 Fund Cat: Taking Care Of System AC-State: 2,531 State: 633 Local: FFOS: Sec Cat: Preventive Maint Awd Date: 2024 Anticipated Fed Cat: STBG Payments: TIP #: Let With: Future Cost: 0 Estimate Total: 3.164 County: Franklin Pavement resurfacing, pavement repairs and upgrade guardrails from Rte. 100 to St. 100 250 252 0 Engineering: RT T Route: Louis County line. Job No.: 6S3611 R/W: 0 0 12.02 MPO: Y Length: 0 3,120 0 Construction: Fund Cat: Taking Care Of System AC-State: 2,978 State: Local: 0 0 FFOS: 0 Awd Date: 2024 Anticipated Fed Cat: STBG Sec Cat: Thin Lift Overlay Payments: Future Cost: TIP#: **0** Estimate Total: **3,722** Let With: Bridge replacement over Cedar Fork Creek. Project involves bridge X0489. County: Franklin 25 Engineering: 15 200 105 0 RT Y Route: 6S2319 R/W: Job No.: 0 Length: 0.22 MPO: Y Construction: 1,321 Fund Cat: Taking Care Of System Fed: 1,313 State: 328 Local: FFOS: 0 0 Sec Cat: Rehab And Reconst Awd Date: 2024 Anticipated Fed Cat: NHPP Payments: 0 **5305D-11** Let With: TIP #: Future Cost: **0** Estimate Total: **1.666** Jefferson Add center turn lane from Christopher Parkway to Tree Ridge Trail in Hillsboro. County: 156 90 0 0 0 Engineering: Route: MO 21 75 6P3242B R/W: Job No.: 0.65 MPO: Y Length: Construction: 1,166 Fund Cat: Safety Fed: 1.130 State: 126 Local: FFOS: 0 0 0 0 Anticipated Fed Cat: Sec Cat: Safety Awd Date: Winter 22 0 Payments: TIP #: Let With: Future Cost: 0 Estimate Total: 1,487

^{*} Subject to the approval of the Transportation Improvement Program by the governing Metropolitan Planning Organization.





P.O. Box 270 Jefferson City, MO 65102

Construction contingency applied to construction cost in the year the project is awarded. Three percent project growth factor compounded annually is applied to right-of-way and construction costs in program years 2, 3, 4, and 5. STATE FISCAL YEAR PROJECT BUDGETING No inflation is applied to the Funding From Other Sources (FFOS) or Payments. 7/2021- 7/2022- 7/2023- 7/2024- 7/2025-Engineering includes PE costs, CE costs and R/W incidentals. 6/2022 6/2023 6/2024 6/2025 6/2026 **Prior Prog** County: Jefferson Bridge rehabilitation at various locations on and over Rte. 21 in Jefferson County. Project Engineering: 506 150 575 0 MO 21 involves bridges A2941, A2942, A2943, A2944, A2945, A2956, A2957, A2958, A2959, Route: Job No.: 6P3288 A2977, A3097, A3098, A3099, A3100, A3101, A5529 and A5530. R/W: Length: 0.85 MPO: Y Construction: 7,883 0 Fund Cat: Taking Care Of System Fed: **6.886** State: 1.722 Local: FFOS: 0 0 0 Sec Cat: Rehab And Reconst Awd Date: 2023 Anticipated Fed Cat: NHPP Let With: 6S3283 Payments: 0 TIP #: Future Cost: 0 Estimate Total: 9,114 Jefferson Signalize intersection and add lighting at Rte. 110 and Liberty School Road. \$311,000 County: Engineering: 25 31 0 0 0 Route: MO 21 **District Operation funds.** 6P3596 R/W: Job No.: 0.17 MPO: Y Length: Construction: 311 0 308 State: 34 Fund Cat: Safety Fed: Local FFOS: 311 Anticipated Fed Cat: Sec Cat: Safety Awd Date: Summer 21 0 O Payments: TIP#: Let With: 6M0287 Future Cost: 0 Estimate Total: County: Jefferson Bridge rehabilitation over the Meramec River. Project involves bridge A0609. 161 300 748 200 300 Engineering: Route: IS 55 Job No.: 613290 R/W: 0 0 0.57 MPO: Y Length: 11,758 0 Construction: Fund Cat: Taking Care Of System State: 1.331 Local: 0 0 FFOS: 0 Awd Date: 2025 Anticipated Fed Cat: NHFP Sec Cat: Rehab And Reconst Payments: 0 TIP#: **Future Cost:** 0 Estimate Total: 13,467 Let With: Replace structural signs from St. Genevieve County line to I-44. County: Jefferson 705 5 Engineering: 5 194 0 **IS 55** Route: 613484 R/W: Job No.: Length: 43.20 MPO: Y Construction: 2,927 Fund Cat: Taking Care Of System Fed: 2,816 State: 315 Local: FFOS: 0 0 Sec Cat: **Routine Maintenance** Awd Date: 2024 Anticipated Fed Cat: **NHPP** Payments: 0 TIP#: Let With: Future Cost: 0 Estimate Total: 3.836 Jefferson Add lanes and bridge rehabilitations from 1.5 miles north of Rte. Z to 1.0 mile south of County: 2,900 2,901 8,189 0 Engineering: Route: IS 55 Rte. 67. Potential Design-Build. Project involves various bridges. 5 6I3526B R/W: Job No.: 8.80 MPO: Y Length: Construction: 98,348 Fund Cat: Flexible & Other Fed: 101.108 State: 11.235 Local: FFOS: 0 0 0 Sec Cat: System Expansion Awd Date: 2024 Anticipated Fed Cat: NHPP 0 Payments: TIP #: Let With: Future Cost: 0 Estimate Total: 112,343

^{*} Subject to the approval of the Transportation Improvement Program by the governing Metropolitan Planning Organization.





TIP #:

Let With:

2022-2026 Highway and Bridge Construction Schedule

P.O. Box 270 Jefferson City, MO 65102

0

Construction contingency applied to construction cost in the year the project is awarded. Three percent project growth factor compounded annually is applied to right-of-way and construction costs in program years 2, 3, 4, and 5. STATE FISCAL YEAR PROJECT BUDGETING No inflation is applied to the Funding From Other Sources (FFOS) or Payments. 7/2021- 7/2022- 7/2023- 7/2024- 7/2025-Engineering includes PE costs, CE costs and R/W incidentals. 6/2022 6/2023 6/2024 6/2025 6/2026 **Prior Prog** County: Jefferson Bridge replacement over Joachim Creek between Scenic Drive and Herky-Horine Road. Engineering: 931 100 724 0 US 61 Slide repair north of Herky-Horine Road to Joachim Avenue. Project involves bridge Route: Job No.: 6S3289 K0294. R/W: 925 Length: 0.92 MPO: Y Construction: 10,814 0 Fund Cat: Taking Care Of System AC-State: 9.310 State: 2.328 Local: FFOS: 0 0 0 Sec Cat: **Preventive Maint** Awd Date: 2023 Anticipated Fed Cat: STBG Let With: 6S3399, 6S3391 Payments: 0 TIP #: Future Cost: 0 Estimate Total: 13,494 Jefferson Pavement resurfacing, guardrail upgrade and upgrade pedestrian facilities to comply with County: Engineering: 1.186 521 0 0 0 the ADA Transition Plan from Melbourne Drive to south of Collier Drive. Route: US 61 6S3296 2,400 Job No.: R/W: 2.56 MPO: Y Length: Construction: 7,767 0 Fund Cat: Taking Care Of System AC-State: 6,631 State: 1,657 Local FFOS: Anticipated Fed Cat: Sec Cat: Preventive Maint Awd Date: Winter 22 Payments: TIP #: Let With: Future Cost: 0 Estimate Total: 11.874 County: Jefferson Add center turn lane and pavement resurfacing from Brandon Wallace Way to 6th Street 103 98 0 261 0 Engineering: US 61 Route: in Crystal City. Job No.: 6S3391 R/W: 85 0 1.08 MPO: Y Length: 2,466 0 Construction: Fund Cat: Safety State: Local: 0 0 FFOS: 0 2023 Anticipated Fed Cat: Sec Cat: Safety Awd Date: Safety Payments: 0 Future Cost: TIP#: Let With: 6S3399, 6S3289 0 Estimate Total: 3,013 Payement resurfacing, upgrade guardrail and upgrade pedestrian facilities to comply with County: Jefferson 490 0 Engineering: 280 618 0 **US 61** the ADA Transition Plan from Rte. 67 to Rte. M. Project involves box culverts G0511, Route: 6S3399 G0512 and G0641. R/W: 1,470 Job No.: Length: 21.95 MPO: Y Construction: 9,285 Fund Cat: Taking Care Of System Fed: **9,322** State: 2,331 Local: FFOS: 0 0 0 0 Sec Cat: **Preventive Maint** Awd Date: 2023 Anticipated Fed Cat: NHPP Payments: 0 TIP#: Let With: 6S3289, 6S3391 Future Cost: 0 Estimate Total: 12.143 Jefferson Add center turn lanes, guardrail upgrades and signal replacements from Rte. 231 to County: 275 208 0 0 0 Engineering: Route: US 61 Richardson Road. 6S3433 R/W: 390 Job No.: 0.46 MPO: Y Length: Construction: 1.544 Fund Cat: Safety Fed: 1.927 State: 215 Local: FFOS: 0 0 0 Anticipated Fed Cat: Sec Cat: Safety Awd Date: Winter 22

Future Cost:

Apr-19-2021 Section 4 - 6 District St. Louis TMA Dollars in Thousands

0 Estimate Total: 2,41'

Payments:

^{*} Subject to the approval of the Transportation Improvement Program by the governing Metropolitan Planning Organization.





P.O. Box 270 Jefferson City, MO 65102

Construction contingency applied to construction cost in the year the project is awarded. Three percent project growth factor compounded annually is applied to right-of-way and construction costs in program years 2, 3, 4, and 5. STATE FISCAL YEAR PROJECT BUDGETING No inflation is applied to the Funding From Other Sources (FFOS) or Payments. 7/2021- 7/2022-7/2023- 7/2024- 7/2025-Engineering includes PE costs, CE costs and R/W incidentals. 6/2022 6/2024 6/2025 6/2026 Prior Prog. 6/2023 County: Jefferson Signalize intersection and add intersection turn lanes at Miller Road and St. John's 104 100 94 Engineering: US 61 Church Road. Route: Job No.: 6S3640 R/W: 139 Length: 0.34 MPO: Y Construction: 0 1,218 0 Fund Cat: Safety Fed: **1.490** State: **165** Local: FFOS: 0 A 0 Sec Cat: Safety Awd Date: 2024 Anticipated Fed Cat: Safety Let With: Payments: TIP#: Future Cost: 0 Estimate Total: 1,655 Jefferson Pavement resurfacing, pavement repairs and upgrade guardrail from Rte. TT to the end County: Engineering: 521 0 0 0 Route: RT AA of state maintenance at the railroad tracks. 6S3629 R/W: Job No.: Length: 4.42 MPO: Y Construction: 1.039 0 Fund Cat: Taking Care Of System AC-State: 1,248 State: 312 Local FFOS: Thin Lift Overlay Awd Date: Spring 22 Anticipated Fed Cat: **STBG** 0 Payments: TIP #: Let With: Future Cost: 0 Estimate Total: 1.560 County: Jefferson Pavement resurfacing and upgrade guardrail from Rte. 30 to Old Hwy 21. 500 0 0 194 0 Engineering: RT BB Route: Job No.: 6S3293 R/W: 10.78 MPO: Y Length: 2,615 0 0 Construction: Fund Cat: Taking Care Of System AC-State: 2.247 State: Local: 0 0 0 FFOS: 0 Awd Date: Anticipated Fed Cat: STBG Sec Cat: **Preventive Maint** Winter 22 Payments: 0 0 Estimate Total: 3,309 TIP#: Let With: Future Cost: Erosion control repairs at Joachim Creek near Plattin Street in DeSoto. County: Jefferson 103 47 0 Engineering: 0 0 RT E Route: 6S3090C R/W: 35 Job No.: Length: 0.06 MPO: Y Construction: 663 AC-State: Fund Cat: Taking Care Of System 568 142 State: Local: FFOS: 0 0 0 Anticipated Fed Cat: Sec Cat: **Preventive Maint** Awd Date: Fall 21 STBG Payments: 0 TIP#: Let With: Future Cost: **0** Estimate Total: Jefferson Pavement resurfacing and upgrade guardrail from Rte. O to St. Joseph Hills. County: 137 0 0 0 Engineering: Route: RT F 6S3628 R/W: Job No.: 4.02 MPO: Y Length: Construction: 904 Fund Cat: Taking Care Of System AC-State: 833 State: 208 Local: FFOS: 0 0 0 0 Thin Lift Overlay Sec Cat: Awd Date: Winter 22 Anticipated Fed Cat: STBG 0 Payments: TIP #: Let With: Future Cost: 0 Estimate Total: 1,041

^{*} Subject to the approval of the Transportation Improvement Program by the governing Metropolitan Planning Organization.





P.O. Box 270 Jefferson City, MO 65102

Construction contingency applied to construction cost in the year the project is awarded. Three percent project growth factor compounded annually is applied to right-of-way and construction costs in program years 2, 3, 4, and 5. STATE FISCAL YEAR PROJECT BUDGETING No inflation is applied to the Funding From Other Sources (FFOS) or Payments. 7/2021- 7/2022- 7/2023- 7/2024- 7/2025-Engineering includes PE costs, CE costs and R/W incidentals. 6/2022 6/2023 6/2024 6/2025 6/2026 **Prior Prog** County: Jefferson Add J-turns at St. Luke's Church Road and Moss Hollow Road. 175 62 0 Engineering: RT M Route: Job No.: 683432 R/W: Length: 1.22 MPO: Y Construction: 886 0 0 95 Fund Cat: Safety Fed: 853 State: Local: FFOS: 0 0 0 0 Sec Cat: Safety Awd Date: Fall 21 Anticipated Fed Cat: Safety Let With: Payments: 0 TIP#: 0 Estimate Total: 1.123 Future Cost: Jefferson Pavement resurfacing from Rte. 21 to Metropolitan Boulevard. County: Engineering: 15 70 125 0 Route: RT M 6S3652 0 0 0 Job No.: 6.73 MPO: Y Length: Construction: 0 0 1,623 0 Fund Cat: Taking Care Of System Fed: 1,466 State: 367 Local FFOS: 0 Preventive Maint Awd Date: 2024 Anticipated Fed Cat: NHPP 0 Payments: TIP #: Let With: Future Cost: 0 Estimate Total: Jefferson Pavement resurfacing and guardrail upgrades from Rte. 30 to Buckeye Valley Road. County: 100 147 25 11 0 Engineering: RT MM Route: 6S3575 Job No.: R/W: 5 0 4.34 MPO: Y Length: 2,130 0 0 Construction: Fund Cat: Taking Care Of System AC-State: 1.855 State: Local: 0 0 FFOS: 0 Awd Date: 2024 Anticipated Fed Cat: NHPP Sec Cat: Low Type Resurfacing Payments: 0 Future Cost: TIP#: Let With: 0 Estimate Total: 2,418 Payment to St. Charles County for adding an interchange at Gutermuth Road. Project County: St. Charles 0 Engineering: 111 0 0 MO 364 involves bridges A6105 and A6106. Route: 6P3350 R/W: Job No.: 0.72 MPO: Y Length: Construction: 2,900 Fund Cat: Flexible & Other Fed: **2,321** 580 State: Local: FFOS: 0 0 0 Sec Cat: **System Expansion** Awd Date: N/A Anticipated Fed Cat: NHPP Payments: 0 TIP#: Let With: Future Cost: 0 Estimate Total: 3.012 St. Charles Striping upgrade from Jungs Station Road to the Missouri River. County: 150 115 0 0 0 Engineering: Route: MO 364 6P3373 R/W: Job No.: 2.57 MPO: Y Length: Construction: 1,602 Fund Cat: Flexible & Other Fed: 1.374 State: 343 Local: FFOS: 0 0 0 0 Sec Cat: System Expansion Awd Date: Fall 21 Anticipated Fed Cat: NHPP 0 Payments: TIP #: Let With: Future Cost: 0 Estimate Total: 1,867

^{*} Subject to the approval of the Transportation Improvement Program by the governing Metropolitan Planning Organization.





P.O. Box 270 Jefferson City, MO 65102

Construction contingency applied to construction cost in the year the project is awarded. Three percent project growth factor compounded annually is applied to right-of-way and construction costs in program years 2, 3, 4, and 5. STATE FISCAL YEAR PROJECT BUDGETING No inflation is applied to the Funding From Other Sources (FFOS) or Payments. 7/2021- 7/2022- 7/2023- 7/2024- 7/2025-Engineering includes PE costs, CE costs and R/W incidentals. 6/2022 6/2023 6/2024 6/2025 6/2026 Prior Prog. County: St. Charles Median barrier repair and upgrades over I-64 between on and off ramps. Project involves Engineering: 10 22 0 0 MO 364 bridge A6120. \$200,000 Open Container funds. Route: Job No.: 6P3482 R/W: Length: 0.34 MPO: Y Construction: 200 0 0 Fund Cat: Safety 200 State: 22 Local: Fed: FFOS: 200 0 0 0 Sec Cat: Safety Awd Date: Summer 21 Anticipated Fed Cat: Safety Let With: 0 Estimate Total: Payments: 0 TIP#: Future Cost: St. Charles Payment to St. Peters to construct ramp from eastbound Salt River Road to westbound County: Engineering: 15 0 0 0 Rte. 370. Project involves bridge A5493. \$1,780,169 Cost Share funds. Route: MO 370 6P3518 R/W: Job No.: 0.50 MPO: Y Length: Construction: 1,780 0 Fund Cat: Flexible & Other AC-State: 1,436 State: 359 Local FFOS: 1,780 Anticipated Fed Cat: Sec Cat: System Expansion Awd Date: N/A NHPP 0 0 Payments: TIP #: Let With: Future Cost: 0 Estimate Total: St. Charles Bridge rehabilitations between I-70 and Rte. 94. Project involves bridges A5308, A5309, County: 90 200 10 517 Engineering: MO 370 Route: A5322, A5323, A5326, A5327, A5116 and A5123. Job No.: 6P3551 R/W: 0 0 0.25 MPO: Y Length: 4,936 0 Construction: Fund Cat: Taking Care Of System State: 1.150 Local: 0 0 FFOS: 0 Awd Date: 2025 Anticipated Fed Cat: NHPP Sec Cat: Rehab And Reconst Payments: 0 Future Cost: TIP#: **0** Estimate Total: **5,753** Let With: County: St. Charles Striping and signage upgrade for wrong way countermeasures at various locations Engineering: 20 59 0 0 MO 370 between I-70 and I-270 and Rte. 364 from Hawk Ridge Trail to I-270. Route: 6P3584 R/W: Job No.: 0 Length: 34.34 MPO: Y Construction: 515 Fed: 534 State: 60 Fund Cat: Safety Local: FFOS: 0 0 0 0 Sec Cat: **Urban Safety** Awd Date: 2023 Anticipated Fed Cat: Safety Payments: 0 TIP#: Let With: Future Cost: **0** Estimate Total: St. Charles Add interchange flyover ramp onto westbound Salt River Road, \$6,274,309 Cost Share County: 540 410 1,250 0 Engineering: and \$7,499,310 St. Peters funds. Route: MO 370 6P3603 R/W: 220 0 0 Job No.: MPO: Y 0.80 Length: * Contingent Construction: 13,345 Fund Cat: Flexible & Other Fed: **8.756** State: 484 Local: 6,525 FFOS: 220 0 12,579 0 Sec Cat: System Expansion Awd Date: 2024 Anticipated Fed Cat: NHPP 0 0 Payments: TIP#: Let With: Future Cost: 0 Estimate Total: 15,765

^{*} Contingent upon the execution of the cost participation agreement.

^{*} Subject to the approval of the Transportation Improvement Program by the governing Metropolitan Planning Organization.

Apr-19-2021 Section 4 - 9 District St. Louis





P.O. Box 270 Jefferson City, MO 65102

Construction contingency applied to construction cost in the year the project is awarded. Three percent project growth factor compounded annually is applied to right-of-way and construction costs in program years 2, 3, 4, and 5. STATE FISCAL YEAR PROJECT BUDGETING No inflation is applied to the Funding From Other Sources (FFOS) or Payments. 7/2021- 7/2022- 7/2023- 7/2024- 7/2025-Engineering includes PE costs, CE costs and R/W incidentals. 6/2022 6/2023 Prior Prog. 6/2024 6/2025 6/2026 County: St. Charles Bridge rehabilitation over Premier Parkway and Salt River Road over Rte. 370. Project 5 75 174 Engineering: MO 370 involves bridges A5321, A5493 and A5494. \$370,000 St. Peters funds. Route: Job No.: 6P3612 R/W: Contingent Length: 0.17 Construction: 0 1,782 Fund Cat: Taking Care Of System 51 Local: 370 Fed: **1.620** State: FFOS: 0 0 370 NHPP Sec Cat: Rehab And Reconst Awd Date: 2025 Anticipated Fed Cat: Payments: 0 TIP#: Let With: Future Cost: 0 Estimate Total: 2,041 St. Charles Pavement resurfacing from east of Elm Point Road to I-270. County: Engineering: 50 150 300 500 1,611 Route: MO 370 6P3649 0 0 0 0 Job No.: 7.05 MPO: Y Length: Construction: 0 0 17,405 Fund Cat: Taking Care Of System AC-State: 16,013 State: 4,003 Local FFOS: Thin Lift Overlay Awd Date: 2026 Anticipated Fed Cat: NHPP 0 Payments: TIP #: Let With: Future Cost: 0 Estimate Total: 20.016 St. Charles Pavement resurfacing from Lincoln County line to I-70 in Wentzville. County: 21 0 524 0 0 Engineering: US 61 Route: Job No.: 6P3307 R/W: 7.33 MPO: Y Length: 5,152 0 Construction: Fund Cat: Taking Care Of System State: 1.135 Local: 0 0 0 FFOS: 0 Awd Date: Anticipated Fed Cat: NHPP Sec Cat: **Preventive Maint** Winter 22 Payments: 0 TIP#: Future Cost: **0** Estimate Total: **5,69**7 Let With: Bridge rehabilitation at Pitman Avenue, I-70 and I-64 in Wentzville. Project involves County: St. Charles 152 329 Engineering: 1 1 0 **US 61** bridges A2755, A2756, L0428 and A2543. Route: 6P3331 R/W: 0 Job No.: 0.17 MPO: Y Length: Construction: 3,296 Fund Cat: Taking Care Of System Fed: **2,902** State: 725 Local: FFOS: 0 0 Sec Cat: **Preventive Maint** Awd Date: 2024 Anticipated Fed Cat: NHPP Payments: 0 TIP#: Let With: Future Cost: **0** Estimate Total: **3.779** St. Charles Pavement repair and pavement preservation treatment from west of Rte. DD to Rte. 94. County: 20 207 0 0 Engineering: Route: IS 64 0 613479 R/W: 0 Job No.: 5.18 MPO: Y Length: Construction: 1,752 Fund Cat: Taking Care Of System Fed: 1.781 State: 198 Local: FFOS: 0 0 0 Anticipated Fed Cat: Sec Cat: **Routine Maintenance** Awd Date: 2023 NHPP 0 Payments: TIP#: Let With: Future Cost: 0 Estimate Total: 2,019

^{*} Contingent upon the execution of the cost participation agreement.

^{*} Subject to the approval of the Transportation Improvement Program by the governing Metropolitan Planning Organization.

Apr-19-2021 Section 4 - 10 District St. Louis





P.O. Box 270 Jefferson City, MO 65102

Construction contingency applied to construction cost in the year the project is awarded. Three percent project growth factor compounded annually is applied to right-of-way and construction costs in program years 2, 3, 4, and 5. STATE FISCAL YEAR PROJECT BUDGETING No inflation is applied to the Funding From Other Sources (FFOS) or Payments. 7/2021- 7/2022- 7/2023- 7/2024- 7/2025-Engineering includes PE costs, CE costs and R/W incidentals. 6/2022 6/2024 6/2025 6/2026 Prior Prog. 6/2023 County: St. Charles Bridge rehabilitations at various locations in St. Charles County. Project involves bridges Engineering: 100 259 IS 64 A6752, A6753, A4169, A5962, A5985, A6475, A6657, A7233 and A7323. Route: Job No.: 613550 R/W: Length: 0.14 MPO: Y Construction: 2,391 0 Fund Cat: Taking Care Of System Fed: **2.200** State: 550 Local: FFOS: 0 0 0 Sec Cat: Rehab And Reconst Awd Date: 2023 Anticipated Fed Cat: NHPP Payments: 0 TIP #: Let With: Future Cost: 0 Estimate Total: 2,750 St. Charles Replace structural signs from I-70 to the Mississippi River and on I-170 from I-270 to County: Engineering: 5 5 650 229 Route: IS 64 Eager Road. 613650 0 0 Job No.: 51.95 MPO: Y Length: Construction: 0 3.015 Fund Cat: Taking Care Of System AC-State: 3,512 State: 392 Local FFOS: 0 **Routine Maintenance** Awd Date: 2025 Anticipated Fed Cat: NHPP 0 Payments: TIP #: Let With: Future Cost: 0 Estimate Total: 3.904 St. Charles Payment to St. Charles County for construction of Interstate Drive from east of Quail County: 0 0 0 Engineering: **OR 64** Ridge Park to Prospect Road, \$1,524,500 Cost Share funds. Route: Job No.: 6S3507 R/W: 1.00 MPO: Y Length: 1,525 0 Construction: Fund Cat: Flexible & Other AC-State: 1.225 State: Local: 0 0 FFOS: 1,525 0 Awd Date: Anticipated Fed Cat: STBG Sec Cat: Rehab And Reconst N/A Payments: 0 TIP#: **Future Cost:** 0 Estimate Total: 1,540 Let With: Payment to IDOT for deck sealing on the Clark Bridge. Project involves bridge A4278. County: St. Charles 0 Engineering: 1 0 0 **US 67** Route: 6P3213 R/W: Job No.: Length: 0.19 MPO: Y Construction: 35 29 Fund Cat: Taking Care Of System Fed: State: 7 Local: FFOS: 0 0 0 Sec Cat: Rehab And Reconst Awd Date: N/A Anticipated Fed Cat: **NHPP** Payments: 0 TIP#: Let With: Future Cost: **0** Estimate Total: St. Charles Payment to IDOT for inspection of stay cables on the Clark Bridge. Project involves County: 0 1 0 Engineering: Route: **US 67** bridge A4278. 0 6P3414 R/W: 0 Job No.: 0.19 MPO: Y Length: Construction: 750 Fund Cat: Taking Care Of System Fed: 601 State: 150 Local: FFOS: 0 0 0 Sec Cat: Rehab And Reconst Awd Date: Anticipated Fed Cat: NHPP 0 Payments: TIP #: Let With: Future Cost: 0 Estimate Total:

^{*} Subject to the approval of the Transportation Improvement Program by the governing Metropolitan Planning Organization.





P.O. Box 270 Jefferson City, MO 65102

Construction contingency applied to construction cost in the year the project is awarded. Three percent project growth factor compounded annually is applied to right-of-way and construction costs in program years 2, 3, 4, and 5. STATE FISCAL YEAR PROJECT BUDGETING No inflation is applied to the Funding From Other Sources (FFOS) or Payments. 7/2021- 7/2022- 7/2023- 7/2024- 7/2025-Engineering includes PE costs, CE costs and R/W incidentals. 6/2022 6/2024 6/2025 6/2026 **Prior Prog** 6/2023 County: St. Charles Pavement repair, pavement resurfacing, and replace signals from Rte. 367 to the 150 200 457 0 Engineering: **US 67** Mississippi River bridge and outer road between Riverlands Way and the Mississippi Route: Job No.: 6P3570 River. R/W: Length: 6.12 MPO: Y Construction: 3,852 0 Fund Cat: Taking Care Of System 901 Fed: **3.608** State: Local: FFOS: 0 0 0 **NHPP** Sec Cat: Thin Lift Overlay Awd Date: 2023 Anticipated Fed Cat: 0 Estimate Total: 4,659 Payments: 0 TIP #: Let With: 6P3636 Future Cost: Add J-turns between Rte. 94 and the Missouri River. St. Charles County: Engineering: 50 145 0 0 Route: **US 67** 6P3636 R/W: 0 0 Job No.: 1.27 MPO: Y Length: Construction: 932 Fed: 1,015 State: 112 Local Fund Cat: Safety FFOS: 0 Sec Cat: Safety Awd Date: 2023 Anticipated Fed Cat: Safety Payments: TIP#: Let With: 6P3570 Future Cost: 0 Estimate Total: County: St. Charles Road realignment from Wentzville Parkway to I-64/Rte. 61. Project involves bridges 1,500 1,500 2,792 2,531 0 Engineering: IS 70 Route: A4320 and A4323. Job No.: 610624 R/W: 1,695 0 0 1.18 MPO: Y Length: 31,883 0 0 Construction: Fund Cat: Flexible & Other State: 3.741 Local: 0 FFOS: 0 0 2024 Anticipated Fed Cat: NHPP Sec Cat: Awd Date: System Expansion Payments: **Future Cost:** TIP#: 0 Estimate Total: 41,901 Let With: Corridor improvements from Cave Springs to Fairgrounds, bridge rehabilitations over St. Charles County: 0 Engineering: 3,000 3,895 0 0 170 at Zumbehl & Cave Springs & modify interchange at First Capitol. Design-Build **OR 70** Route: Bridges A3852,A4040,A6678,A6679,A6680. \$2.1M CMAQ,\$2.5M Cost Share & \$17.5M R/W: 1,400 613337 Job No.: St. Charles County funds. Construction: 54,126 4.23 Length: MPO: Y Fund Cat: Flexible & Other AC-State: 39,742 State: 779 Local: 17,500 FFOS: 21,834 0 0 0 **STBG** System Expansion Awd Date: Fall 21 Anticipated Fed Cat: Sec Cat: Payments: 0 Future Cost: 0 Estimate Total: 62.421 TIP#: Let With: St. Charles Payback to St. Charles County for corridor improvements from Cave Springs to County: 0 0 0 Engineering: Fairgrounds, bridge rehabilitations over I70 at Zumbehl and Cave Springs and modify Route: OR 70 interchange configuration at First Capitol, \$7,500,000 Cost Share funds. R/W: Job No.: 6I3337Z 4.15 MPO: Y Length: Construction: Fund Cat: Flexible & Other State: 7,500 Local: FFOS: 2,500 2,500 2,500 0 Sec Cat: System Expansion Awd Date: Anticipated Fed Cat: State 2,500 2,500 2,500 Payments: TIP #: Let With: Future Cost: 0 Estimate Total: 7,500

^{*} Subject to the approval of the Transportation Improvement Program by the governing Metropolitan Planning Organization.





P.O. Box 270 Jefferson City, MO 65102

Construction contingency applied to construction cost in the year the project is awarded. Three percent project growth factor compounded annually is applied to right-of-way and construction costs in program years 2, 3, 4, and 5.

STATE FISCAL YEAR PROJECT BUDGETING

inter percent project growth factor compounded annually is applied to right-or-way and construction costs in program years 2, 3, 4, and 3.							STATE	ISCAL I	EAN I NO	JJECT D	UDGETT	NG
	ttion is applied to the Funding From Other Sources (FFOS) or Payments. ering includes PE costs, CE costs and R/W incidentals.						Prior Prog.	7/2021- 6/2022	7/2022- 6/2023	7/2023- 6/2024	7/2024- 6/2025	
County: Route:	St. Charles IS 70	and Rte. Z (Church	0 0		petween Wentzville Parkway ge. \$159,000 Open Container	Engineering:	20	39	0	0	0	0
Job No.:	613485	funds.				R/W:	0	0	0	0	0	C
Length:	0.86 MPO:	Y				Construction:	0	369	0	0	0	0
Fund Cat:	,			Fed: 367	State: 41 Local: 0	FFOS:	0	159	0	0	0	
Sec Cat:	Safety	Awd Date:	Winter 22	Anticipated Fed Ca			Ĭ		•	-		
TIP #:	Let With:			Future Cost:	0 Estimate Total: 428	Payments:	0	0	0	0	0	
County:	St. Charles Bridge rehabilitation at various bridges on I-70 and outer roads between Rte. K and						200	247	517	0	0	C
Route: Job No.:	IS 70 613490	Spencer Creek. Pro G0336 and L0481.	ject involves br	idges L0710, L0711, A085	6, G0337, A5256, A5257,	R/W:	ا ا	0	0	0	0	(
Length:	0.19 MPO:					Y			•	•		
Fund Cat:	Taking Care Of System			Fed: 5,646	State: 1,411 Local: 0	Construction:	0	0	6,293	0	0	
Sec Cat:	Rehab And Reconst	Awd Date:	Fall 22	Anticipated Fed Cat:	NHPP	FFOS:	0	0	0	0	0	0
TIP #:	Let With:		1 an 22	Future Cost:	0 Estimate Total: 7,257	Payments:	0	0	0	0	0	(
			6 W /									
County: Route:	St. Charles IS 70	Pavement resurtaci	ng irom warre	n County line to Wentzvill	ie Parkway.	Engineering:	246	271	0	0	0	(
Job No.:	613492					R/W:	0	0	0	0	0	0
Length:	4.88 MPO:	Y				Construction:	0	3,269	0	0	0	(
Fund Cat:	Taking Care Of System	m		Fed: 3,186	State: 354 Local: 0	FFOG			0		0	
Sec Cat:	Thin Lift Overlay	Awd Date:	Fall 21	Anticipated Fed Cat:	NHPP	FFOS:	0	0	0	0	U	
TIP #:	Let With:			Future Cost:	0 Estimate Total: 3,786	Payments:	0	0	0	0	0	(
County:	St. Charles Bridge washing on I-70, I-64 and Rte. 370. Project involves bridges A4017, A3292, A4557						0	1	44	0	0	(
Route: Job No.:	IS 70 6I3542	and L0561.				R/W:	0	0	0	0	0	(
Length:	0.53 MPO:	Y				G		0	260	0	0	
Fund Cat:				Fed: 251	State: 63 Local: 0	Construction:	U	0	269	0	0	
Sec Cat:	Routine Maintenance	Awd Date:	2023	Anticipated Fed Cat:	NHPP	FFOS:	0	0	0	0	0	(
TIP#:	Let With:			Future Cost:	0 Estimate Total: 314	Payments:	0	0	0	0	0	(
County:							0	200	372	0	0	(
Route: Job No.:	IS 70 6I3613	Mall Drive.				R/W:	0	0	0	0	0	(
Length:	4.61 MPO:	Y				Construction:	0	0	4,248	0	0	(
Fund Cat:	Taking Care Of System	m		AC-State: 4,338	State: 482 Local: 0				-			
Sec Cat:	Thin Lift Overlay	Awd Date:	Fall 22	Anticipated Fed Cat:	NHPP	FFOS:	"	0	0	0	0	(
TIP #:	Let With:	613490		Future Cost:	0 Estimate Total: 4,820	Payments:	0	0	0	0	0	(

^{*} Subject to the approval of the Transportation Improvement Program by the governing Metropolitan Planning Organization.





P.O. Box 270 Jefferson City, MO 65102

Construction contingency applied to construction cost in the year the project is awarded. Three percent project growth factor compounded annually is applied to right-of-way and construction costs in program years 2, 3, 4, and 5. STATE FISCAL YEAR PROJECT BUDGETING No inflation is applied to the Funding From Other Sources (FFOS) or Payments. 7/2021- 7/2022- 7/2023- 7/2024- 7/2025-Engineering includes PE costs, CE costs and R/W incidentals. 6/2022 6/2024 6/2025 6/2026 **Prior Prog** 6/2023 County: St. Charles Pavement resurfacing from Dyer Road to divided pavement. 100 100 204 0 Engineering: MO 79 Route: Job No.: 6P3483 R/W: Length: 9.04 MPO: Y Construction: 2,428 0 Fund Cat: Taking Care Of System AC-State: **2.186** State: 546 Local: FFOS: 0 0 0 Sec Cat: **Preventive Maint** Awd Date: Fall 22 Anticipated Fed Cat: STBG Let With: 6P3555 Payments: 0 TIP#: Future Cost: 0 Estimate Total: 2.832 St. Charles Bridge rehabilitation over I-70. Project involves bridge A4294. County: Engineering: 81 194 0 0 MO 79 Route: 6P3548 0 0 Job No.: 0.06 MPO: Y Length: Construction: 1,783 0 Fund Cat: Taking Care Of System Fed: 1,646 State: 412 Local FFOS: 0 Fall 22 NHPP Rehab And Reconst Awd Date: Anticipated Fed Cat: 0 Payments: TIP #: Let With: 6S3488 Future Cost: 0 Estimate Total: 2.058 St. Charles Upgrade signals at TR Hughes Boulevard. \$1,474,000 Congestion Mitigation and Air County: 50 179 0 71 0 Engineering: MO 79 **Ouality Improvement Program funds.** Route: Job No.: 6P3555 R/W: 10 0 0.89 MPO: Y Length: 1,942 0 Construction: Fund Cat: Taking Care Of System State: Local: 0 FFOS: 0 1,474 0 Awd Date: Fall 22 Anticipated Fed Cat: Sec Cat: Rehab And Reconst C.M.A.Q. Payments: 0 0 Let With: 6P3483 **Future Cost:** TIP#: 0 Estimate Total: 2,252 Eliminate signal, add through lanes and construct new interchange at Rte. 94/364 and County: St. Charles 1,550 0 Engineering: 874 0 0 MO 94 Muegge Road. \$4,975,000 Cost Share and \$12,727,540 St. Charles funds. Route: 6P3418 R/W: Job No.: 35 Length: 3.70 MPO: Y Construction: 15,269 AC-State: 5,668 Fund Cat: Flexible & Other 181 Local: 10,329 State: FFOS: 15,304 0 0 Sec Cat: System Expansion Awd Date: Fall 21 Anticipated Fed Cat: NHPP Payments: 0 Let With: 6S3600, 6S3304 0 Estimate Total: 17.728 TIP #: Future Cost: St. Charles Pavement preservation treatment from Warren County line to I-64. County: 25 100 233 0 0 Engineering: Route: MO 94 6S3302 R/W: 0 0 Job No.: 21.40 MPO: Y Length: Construction: 2,218 Fund Cat: Taking Care Of System AC-State: 2.040 State: 511 Local: FFOS: 0 0 0 Sec Cat: Preventive Maint Awd Date: Summer 22 Anticipated Fed Cat: **STBG** 0 Payments: TIP #: Let With: Future Cost: 0 Estimate Total: 2,576

^{*} Subject to the approval of the Transportation Improvement Program by the governing Metropolitan Planning Organization.





P.O. Box 270 Jefferson City, MO 65102

Construction contingency applied to construction cost in the year the project is awarded. Three percent project growth factor compounded annually is applied to right-of-way and construction costs in program years 2, 3, 4, and 5. STATE FISCAL YEAR PROJECT BUDGETING No inflation is applied to the Funding From Other Sources (FFOS) or Payments. 7/2021- 7/2022- 7/2023- 7/2024- 7/2025-Engineering includes PE costs, CE costs and R/W incidentals. 6/2022 6/2024 6/2025 6/2026 **Prior Prog** 6/2023 County: St. Charles Pavement resurfacing, signal upgrades and upgrade pedestrian facilities to comply with Engineering: 100 155 0 MO 94 the ADA Transition Plan from I-64 to Rte. 364. Route: Job No.: 6S3303 R/W: Length: 3.79 MPO: Y Construction: 1,489 0 0 Fund Cat: Taking Care Of System Fed: 1.315 State: 329 Local: FFOS: A 0 0 0 Sec Cat: **Preventive Maint** Awd Date: Fall 21 Anticipated Fed Cat: NHPP Let With: 6S3305 Payments: 0 TIP#: 0 Estimate Total: 1.744 Future Cost: St. Charles Pavement resurfacing, upgrade signals, guardrail and pedestrian facilities to comply with County: Engineering: 25 365 0 0 0 MO 94 Route: the ADA Transition Plan from Rte. 364 to I-70. 6S3304 R/W: Job No.: Length: 2.21 MPO: Y Construction: 2,329 0 Fund Cat: Taking Care Of System Fed: **2,155** State: 539 Local FFOS: Fall 21 Sec Cat: Preventive Maint Awd Date: Anticipated Fed Cat: NHPP 0 Payments: TIP #: Let With: 6S3600, 6P3418 Future Cost: 0 Estimate Total: St. Charles Bridge rehabilitation at three locations in St. Charles County. Project involves bridges County: 110 0 91 0 0 Engineering: MO 94 A7189, A7871 and A7866. Route: Job No.: 6S3317 R/W: 0.10 MPO: Y Length: 840 0 0 Construction: Fund Cat: Taking Care Of System State: Local: 0 0 0 FFOS: 0 Awd Date: Fall 21 Anticipated Fed Cat: NHPP Sec Cat: **Preventive Maint** Payments: 0 0 **Future Cost:** TIP#: 0 Estimate Total: 1,041 Let With: Add lanes from Pralle lane to Shermann Drive. \$1,203,675 St. Charles County and County: St. Charles Engineering: 219 0 0 0 MO 94 \$1,203,675 St. Charles County STBG-Urban funds. Route: 6S3600 R/W: Job No.: 1.22 Length: contingent Construction: 2,188 Fund Cat: Flexible & Other Fed: 1,269 State: 44 Local: 1,094 FFOS: 2,188 0 0 0 Sec Cat: System Expansion Awd Date: Fall 21 Anticipated Fed Cat: NHPP Payments: 0 TIP#: Let With: 6P3418, 6S3304 Future Cost: **0** Estimate Total: **2.40**? St. Charles Bridge rehabilitation at Bryan Road. Project involves bridge A5045. County: 150 50 180 0 0 Engineering: Route: CST BRYAN RD 6S3488 R/W: 0 0 Job No.: 0.05 MPO: Y Length: Construction: 1.842 Fund Cat: Taking Care Of System AC-State: 1.658 State: 414 Local: FFOS: 0 0 0 Sec Cat: Rehab And Reconst Awd Date: Fall 22 Anticipated Fed Cat: STBG 0 Payments: TIP#: Let With: 6P3548 Future Cost: 0 Estimate Total: 2.222

^{*} Contingent upon the execution of the cost participation agreement.

^{*} Subject to the approval of the Transportation Improvement Program by the governing Metropolitan Planning Organization.

Apr-19-2021 Section 4 -15 District St. Louis





P.O. Box 270 Jefferson City, MO 65102

Construction contingency applied to construction cost in the year the project is awarded. Three percent project growth factor compounded annually is applied to right-of-way and construction costs in program years 2, 3, 4, and 5. STATE FISCAL YEAR PROJECT BUDGETING No inflation is applied to the Funding From Other Sources (FFOS) or Payments. 7/2021- 7/2022- 7/2023- 7/2024- 7/2025-Engineering includes PE costs, CE costs and R/W incidentals. 6/2022 6/2023 6/2024 6/2025 6/2026 Prior Prog. County: St. Charles Pavement resurfacing and upgrade pedestrian facilities to comply with the ADA 50 46 0 Engineering: RT D Transition Plan from Rte. T to Rte. Z in New Melle. Route: Job No.: 6S3305 R/W: Length: 4.89 MPO: Y Construction: 617 0 Fund Cat: Taking Care Of System AC-State: 531 State: 132 Local: FFOS: 0 0 0 0 Sec Cat: **Preventive Maint** Awd Date: Fall 21 Anticipated Fed Cat: STBG Let With: 6S3303 Payments: 0 TIP#: Future Cost: **0** Estimate Total: St. Charles Pavement preservation treatment from Rte. Z to Rte. 94 and Rte. H from Rte. 94 to Rte. J County: Engineering: 20 10 10 140 121 Route: RT D 6S3480 0 0 0 Job No.: 18.15 MPO: Y Length: Construction: 0 1,799 Fund Cat: Taking Care Of System AC-State: 1,663 State: 417 Local FFOS: 0 Sec Cat: Preventive Maint Awd Date: 2025 Anticipated Fed Cat: STBG 0 Payments: TIP #: Let With: Future Cost: 0 Estimate Total: 2.100 St. Charles Pavement repairs from I-70 to I-64 and potential pavement repairs on Rte. N from Rte. K County: 148 0 30 0 Engineering: RT K to Wheatfield Farms Drive and on I-270 from Rte. 370 to Rte. 180. Route: Job No.: 6S3657 R/W: 0 9.00 MPO: Y Length: 1,545 0 Construction: Fund Cat: Taking Care Of System AC-State: 1.378 State: Local: 0 0 FFOS: 0 Awd Date: 2023 Anticipated Fed Cat: STBG Sec Cat: **Preventive Maint** Payments: 0 **Future Cost:** TIP#: Let With: 0 Estimate Total: 1,723 Pavement resurfacing and repair from Rte. P (Pieper Road) to Rte. 79. County: St. Charles 20 0 Engineering: 10 34 0 RT M Route: 6S3486 R/W: Job No.: Length: 1.00 MPO: Y Construction: 354 Fund Cat: Taking Care Of System Fed: State: 398 Local: FFOS: 0 0 Sec Cat: Low Type Resurfacing Awd Date: 2023 Anticipated Fed Cat: State Payments: 0 TIP#: Let With: Future Cost: **0** Estimate Total: St. Charles Pavement resurfacing and upgrade pedestrian facilities to comply with the ADA County: 25 10 26 0 0 Engineering: Route: RT N Transition Plan from Bryan Road to Rte. K. 6S3312 R/W: 0 Job No.: 2.39 MPO: Y Length: Construction: 315 Fund Cat: Taking Care Of System Fed: 281 State: 70 Local: FFOS: 0 0 0 **Preventive Maint** Anticipated Fed Cat: Sec Cat: Awd Date: Summer 22 NHPP 0 Payments: TIP #: Let With: Future Cost: 0 Estimate Total:

^{*} Subject to the approval of the Transportation Improvement Program by the governing Metropolitan Planning Organization.





P.O. Box 270 Jefferson City, MO 65102

Construction contingency applied to construction cost in the year the project is awarded. Three percent project growth factor compounded annually is applied to right-of-way and construction costs in program years 2, 3, 4, and 5. STATE FISCAL YEAR PROJECT BUDGETING No inflation is applied to the Funding From Other Sources (FFOS) or Payments. 7/2021- 7/2022- 7/2023- 7/2024- 7/2025-Engineering includes PE costs, CE costs and R/W incidentals. 6/2022 6/2024 Prior Prog. 6/2023 6/2025 6/2026 County: St. Charles Payment to Lake St. Louis for payement resurfacing and to add turn lanes, pedestrian Engineering: 0 CST OLD HWY N facilities and lighting from Hawk Ridge Trail to Sommers Road. \$460,000 Cost Share Route: Job No.: 6S3508 funds. R/W: Length: 0.43 MPO: Y Construction: 460 0 Fund Cat: Flexible & Other 93 AC-State: 373 State: Local: FFOS: 460 0 0 0 Sec Cat: System Expansion Awd Date: N/A Anticipated Fed Cat: STBG Payments: 0 TIP#: Let With: Future Cost: 0 Estimate Total: St. Charles Rebuild pavement and upgrade signage from Rte. 94 to end of state maintenance. County: Engineering: 150 5 60 96 0 Route: RT V 6S3487 0 0 0 Job No.: 4.05 MPO: Y Length: Construction: 0 1.053 0 Fund Cat: Taking Care Of System State: 1,214 Local Fed: FFOS: 0 Rehab And Reconst Awd Date: 2024 Anticipated Fed Cat: 0 Payments: TIP #: Let With: Future Cost: 0 Estimate Total: St. Charles Bridge rehabilitation over I-70. Project involves bridge A0795. County: 5 5 5 5 Engineering: RT W Route: Job No.: 6S3564 R/W: 0 0.00 MPO: Y Length: 41 0 Construction: Fund Cat: Taking Care Of System State: Local: 0 0 0 FFOS: Awd Date: 2026 Anticipated Fed Cat: NHPP Sec Cat: Rehab And Reconst Payments: 0 **Future Cost:** TIP#: Let With: **0** Estimate Total: Payment to Wentzville for additional lanes from Interstate Drive to Perry Cate County: St. Charles 3 2 Engineering: 20 0 RTZBoulevard. \$3,975,000 Cost Share funds. Route: 6P3604 R/W: Job No.: 0 Contingent Length: 1.10 Construction: 815 2,500 660 AC-State: 3,200 Fund Cat: Flexible & Other 800 State: Local: FFOS: 2,500 815 660 Sec Cat: **System Expansion** Awd Date: N/A Anticipated Fed Cat: NHPP Payments: 0 0 0 Let With: Future Cost: TIP #: **0** Estimate Total: **4.000** St. Charles Pavement resurfacing from I-70 to Rte. N. County: 20 89 0 0 Engineering: Route: RT Z 6S3491 R/W: 0 0 Job No.: 2.46 MPO: Y Length: Construction: 962 Fund Cat: Taking Care Of System AC-State: 857 State: 214 Local: FFOS: 0 0 0 Sec Cat: Low Type Resurfacing Awd Date: Summer 22 Anticipated Fed Cat: STBG 0 Payments: TIP#: Let With: Future Cost: 0 Estimate Total: 1,111

^{*} Contingent upon the execution of the cost participation agreement.

^{*} Subject to the approval of the Transportation Improvement Program by the governing Metropolitan Planning Organization.

Apr-19-2021 Section 4 - 17 District St. Louis





P.O. Box 270 Jefferson City, MO 65102

Construction contingency applied to construction cost in the year the project is awarded. Three percent project growth factor compounded annually is applied to right-of-way and construction costs in program years 2, 3, 4, and 5. STATE FISCAL YEAR PROJECT BUDGETING No inflation is applied to the Funding From Other Sources (FFOS) or Payments. 7/2021- 7/2022- 7/2023- 7/2024- 7/2025-Engineering includes PE costs, CE costs and R/W incidentals. 6/2022 6/2023 6/2024 6/2025 Prior Prog. 6/2026 County: St. Charles Bridge rehabilitation over Peruque Creek. Project involves bridge A2314. 5 5 5 50 151 Engineering: RTZRoute: Job No.: 683614 R/W: Length: 0.05 MPO: Y Construction: 0 0 1,527 Fund Cat: Taking Care Of System AC-State: 1.394 State: 349 Local: FFOS: 0 0 0 Sec Cat: Rehab And Reconst Awd Date: 2026 Anticipated Fed Cat: STBG Payments: TIP #: Let With: Future Cost: 0 Estimate Total: 1.743 St. Louis Pavement rehabilitation, upgrade pedestrian facilities to comply with the ADA Transition County: Engineering: 42 400 574 768 0 Route: MO 100 Plan and bridge rehabilitation from Rte. 141 to I-270 including east bound bridges over 6P3274 Des Peres Road and I-270. Project involves bridges A0960, A5016, F0181 and F0182. 4,698 R/W: 0 Job No.: 3.40 MPO: Y Length: Construction: 0 0 10,710 0 Fund Cat: Taking Care Of System Fed: 13,719 State: **3,431** Local FFOS: NHPP Sec Cat: Preventive Maint Awd Date: 2024 Anticipated Fed Cat: Payments: TIP#: Let With: 6P3274B Future Cost: 0 Estimate Total: 17.192 St. Louis Bridge rehabilitation on westbound lanes over I-270 and Des Peres Road. Project involves County: 10 80 169 22 0 Engineering: MO 100 Route: bridge A5682. Job No.: 6P3274B R/W: 0 0 0.33 MPO: Y Length: 0 1,060 0 Construction: Fund Cat: Statewide Interstate And Major Bridge State: 266 Local: 0 0 FFOS: 0 2024 Anticipated Fed Cat: NHPP Sec Cat: Rehab And Reconst Awd Date: Payments: 0 Let With: 6P3274 **Future Cost:** TIP#: 0 Estimate Total: 1,341 Payment to Manchester to upgrade pedestrian facilities to comply with the ADA County: St. Louis 0 Engineering: 10 5 0 MO 100 Transition Plan from Baxter Road to Rte. 141. \$1,119,125 Cost Share funds Route: 6P3602 R/W: Job No.: Length: 0.62 MPO: Y Construction: 65 1,054 AC-State: Fund Cat: Flexible & Other 907 227 State: Local: FFOS: 1,054 0 0 65 Sec Cat: Enhancements Awd Date: N/A Anticipated Fed Cat: STBG Payments: 0 0 TIP#: Let With: Future Cost: 0 Estimate Total: 1.134 St. Louis Pavement rehabilitation, upgrade signal and pedestrian facilities to comply with the ADA County: 1,389 699 0 0 0 Engineering: Transition Plan from I-270 to Rte. 61/67 (Kirkwood), \$963,000 Statewide Transportation Route: MO 100 1,725 6S3259 R/W: Job No.: Alternatives funds. 2.41 MPO: Y Length: Construction: 7,672 Fund Cat: Taking Care Of System Fed: **6.697** State: **1.674** Local: FFOS: 0 0 963 0 Sec Cat: Preventive Maint Awd Date: Fall 21 Anticipated Fed Cat: NHPP 0 Payments: TIP #: Let With: 6S3259C, 6S3259B Future Cost: 0 Estimate Total: 11,485

^{*} Subject to the approval of the Transportation Improvement Program by the governing Metropolitan Planning Organization.





P.O. Box 270 Jefferson City, MO 65102

Construction contingency applied to construction cost in the year the project is awarded. Three percent project growth factor compounded annually is applied to right-of-way and construction costs in program years 2, 3, 4, and 5. STATE FISCAL YEAR PROJECT BUDGETING No inflation is applied to the Funding From Other Sources (FFOS) or Payments. 7/2021- 7/2022- 7/2023- 7/2024- 7/2025-Engineering includes PE costs, CE costs and R/W incidentals. 6/2022 6/2023 6/2024 6/2025 6/2026 Prior Prog. County: St. Louis Pedestrian and streetscape enhancements from North Ballas Road to Meier Lane. 24 38 0 Engineering: MO 100 \$336,640 Surface Transportation Block Grant and \$84,160 Des Peres STBG-Urban funds. Route: Job No.: 6S3259B R/W: 38 Length: 1.06 MPO: Y Construction: 321 0 0 Fund Cat: Taking Care Of System Fed: 317 26 Local: State: FFOS: 359 0 0 0 Sec Cat: **Preventive Maint** Awd Date: Fall 21 Anticipated Fed Cat: NHPP Let With: 6S3259C, 6S3259 Payments: 0 TIP#: Future Cost: 0 Estimate Total: St. Louis Pedestrian and streetscape enhancements from Meier Lane to Kirkwood Drive. County: Engineering: 234 153 0 0 0 Route: MO 100 \$1.098.113 Cost Share and \$1.275.667 Kirkwood funds. 6S3259C 274 Job No.: Length: 1.03 MPO: Y Construction: 1,854 0 Fund Cat: Taking Care Of System Fed: 1,087 State: 31 Local: 889 FFOS: 278 1,854 Fall 21 NHPP Sec Cat: Preventive Maint Awd Date: Anticipated Fed Cat: Payments: 0 0 TIP #: Let With: 6S3259, 6S3259B Future Cost: 0 Estimate Total: St. Louis Payback to Kirkwood for pedestrian and streetscape enhancements from Meier Lane to County: 0 0 0 Engineering: MO 100 Kirkwood Drive, \$136,460 Cost Share funds. Route: Job No.: 6S3259Z R/W: 1.03 MPO: Y Length: 0 0 Construction: Fund Cat: Taking Care Of System Local: 0 0 0 FFOS: 136 Anticipated Fed Cat: NHPP Sec Cat: **Preventive Maint** Awd Date: Payments: 136 0 TIP#: **Future Cost:** 136 Let With: **0** Estimate Total: Add roundabout at Rte. CC. \$3,222,000 Congestion Mitigation and Air Quality County: St. Louis 305 Engineering: 71 162 0 0 MO 109 Improvement Program funds. Route: 683351 R/W: Job No.: 866 Length: 0.07 MPO: Y Construction: 2,361 Fund Cat: Taking Care Of System Fed: **2,769** State: **691** Local: FFOS: 1.978 0 866 Sec Cat: **Systems Operations** Awd Date: Summer 22 Anticipated Fed Cat: C.M.A.Q. Payments: 0 0 Let With: 6S3493 0 Estimate Total: 3.765 TIP #: Future Cost: St. Louis Signal replacements at various location in St. Louis County. County: 50 138 0 0 Engineering: Route: MO 109 0 6S3583 R/W: 0 Job No.: 1.21 MPO: Y Length: Construction: 1,313 Fund Cat: Taking Care Of System AC-State: 1.200 State: 301 Local: FFOS: 0 0 0 Awd Date: Sec Cat: **Routine Maintenance** 2023 Anticipated Fed Cat: STBG 0 Payments: TIP #: Let With: Future Cost: 0 Estimate Total: 1,501

^{*} Subject to the approval of the Transportation Improvement Program by the governing Metropolitan Planning Organization.





P.O. Box 270 Jefferson City, MO 65102

Construction contingency applied to construction cost in the year the project is awarded. Three percent project growth factor compounded annually is applied to right-of-way and construction costs in program years 2, 3, 4, and 5. STATE FISCAL YEAR PROJECT BUDGETING No inflation is applied to the Funding From Other Sources (FFOS) or Payments. 7/2021- 7/2022- 7/2023- 7/2024- 7/2025-Engineering includes PE costs, CE costs and R/W incidentals. 6/2022 6/2025 6/2026 Prior Prog. 6/2023 6/2024 County: St. Louis Pavement repair from Rte. 100 to Rte. FF. 30 574 Engineering: MO 109 Route: Job No.: 6S3595 R/W: Length: 8.33 MPO: Y Construction: 4.108 0 Fund Cat: Taking Care Of System Fed: **3.769** 943 State: Local: FFOS: 0 0 0 Sec Cat: Rehab And Reconst Awd Date: Fall 22 Anticipated Fed Cat: NHPP Payments: 0 TIP#: Let With: **0** Estimate Total: **4.71**? Future Cost: St. Louis Pavement resurfacing, upgrade signal, drainage and pedestrian facilities to comply with County: Engineering: 410 83 275 0 0 Route: MO 115 the ADA Transition Plan from Rte. U to St. Louis City limits. 6S3416 245 0 Job No.: 1.29 MPO: Y Length: Construction: 0 3,692 0 Fund Cat: Taking Care Of System Fed: **3,436** State: 859 Local FFOS: 0 **Routine Maintenance** Awd Date: 2023 Anticipated Fed Cat: NHPP O Payments: TIP #: Let With: Future Cost: 0 Estimate Total: Pavement resurfacing, upgrade signal, drainage and pedestrian facilities to comply with St. Louis County: 410 550 571 200 0 Engineering: MO 115 the ADA Transition Plan from I-170 to North Hanley Road and Engler Avenue to Wood Route: Job No.: 6S3417 Avenue. R/W: 0 361 0 1.26 MPO: Y Length: 5,176 0 0 Construction: Fund Cat: Taking Care Of System State: 1.371 Local: 0 FFOS: 0 0 Awd Date: 2024 Anticipated Fed Cat: NHPP Sec Cat: **Routine Maintenance** Payments: **Future Cost:** TIP#: Let With: **0** Estimate Total: **7.268** Bridge replacement over flood control lake in Earth City. Project involves bridges A8123 County: St. Louis 171 0 Engineering: 177 0 0 MO 141 Route: and A8124. R/W: Job No.: 6P3062B 10 Length: 0.12 MPO: Y Construction: 1.089 Fund Cat: Taking Care Of System Fed: 1.021 State: FFOS: 0 0 0 0 Sec Cat: **Preventive Maint** Awd Date: Winter 22 Anticipated Fed Cat: NHPP Payments: 0 TIP#: Let With: Future Cost: 0 Estimate Total: 1.447 St. Louis Construct access drive for St. Louis City Water north of Clayton Road. County: 73 7 0 0 0 Engineering: Route: IS 170 30 612339 R/W: Job No.: 0.05 MPO: Y Length: Construction: 86 Fund Cat: Flexible & Other Fed: 75 State: 18 Local: FFOS: 0 0 0 0 Anticipated Fed Cat: Sec Cat: Rehab And Reconst Awd Date: Fall 21 STBG 0 Payments: TIP #: 5309-11 Let With: Future Cost: 0 Estimate Total:

^{*} Subject to the approval of the Transportation Improvement Program by the governing Metropolitan Planning Organization.





P.O. Box 270 Jefferson City, MO 65102

Construction contingency applied to construction cost in the year the project is awarded. Three percent project growth factor compounded annually is applied to right-of-way and construction costs in program years 2, 3, 4, and 5. STATE FISCAL YEAR PROJECT BUDGETING No inflation is applied to the Funding From Other Sources (FFOS) or Payments. 7/2021- 7/2022- 7/2023- 7/2024- 7/2025-Engineering includes PE costs, CE costs and R/W incidentals. 6/2022 6/2024 6/2025 6/2026 Prior Prog. 6/2023 County: St. Louis Bridge rehabilitations on and off westbound I-270. Project involves bridges A6370 and 75 134 Engineering: IS 170 Route: Job No.: 613535 R/W: Length: 0.47 MPO: Y Construction: 879 0 Fund Cat: Taking Care Of System State: 110 Local: FFOS: 0 0 0 Sec Cat: Rehab And Reconst Awd Date: 2023 Anticipated Fed Cat: NHPP Payments: TIP #: Let With: 6I3624 Future Cost: 0 Estimate Total: 1,088 St. Louis Bridge rehabilitation and painting over Page Avenue, Woodson Road and Union Pacific County: Engineering: 100 654 0 0 Route: IS 170 Railroad. Upgrade median guardrail and barrier between Lackland Road and Midland 613572 Boulevard. Project involves bridges A3176, A2807 and A2809. 0 0 Job No.: Length: 0.63 MPO: Y Construction: 6.063 Fund Cat: Taking Care Of System State: 681 Fed: **6,136** Local FFOS: 0 Anticipated Fed Cat: Rehab And Reconst Awd Date: 2023 NHPP 0 Payments: TIP #: Let With: Future Cost: 0 Estimate Total: St. Louis Bridge and culvert rehabilitations in St. Louis County including Rte. 67, Rte. AC and Rte. County: 20 190 0 63 0 Engineering: IS 170 N. Project involves bridge A1109 and culverts A2808, A1073, A1108 and L0269. Route: Job No.: 613573 R/W: 33 0 0.60 MPO: Y Length: 1,799 0 Construction: Fund Cat: Taking Care Of System AC-State: 1.667 State: Local: 0 FFOS: 0 0 Awd Date: 2023 Anticipated Fed Cat: **STBG** Sec Cat: Rehab And Reconst Payments: 0 TIP#: **Future Cost:** 0 Estimate Total: 2,105 Let With: County: St. Louis Pavement preservation treatment from I-270 to I-64. 0 Engineering: 59 0 0 IS 170 Route: 613622 Job No.: R/W: Length: 10.87 MPO: Y Construction: 563 Fund Cat: Taking Care Of System Fed: 560 State: 62 Local: FFOS: 0 0 0 Sec Cat: **Preventive Maint** Awd Date: Winter 22 Anticipated Fed Cat: NHPP Payments: 0 TIP#: Let With: Future Cost: **0** Estimate Total: St. Louis Bridge rehabilitations on ramps from and to eastbound I-270. Project involves bridges County: 50 100 0 0 Engineering: Route: IS 170 A3808, A6372 and A6373. 0 613624 R/W: 0 Job No.: 0.82 MPO: Y Length: Construction: 552 Fund Cat: Taking Care Of System Fed: 632 State: 70 Local: FFOS: 0 0 0 Sec Cat: Rehab And Reconst Awd Date: 2023 Anticipated Fed Cat: NHPP 0 Payments: TIP #: Let With: 6I3535 Future Cost: 0 Estimate Total:

^{*} Subject to the approval of the Transportation Improvement Program by the governing Metropolitan Planning Organization.





P.O. Box 270 Jefferson City, MO 65102

Construction contingency applied to construction cost in the year the project is awarded. Three percent project growth factor compounded annually is applied to right-of-way and construction costs in program years 2, 3, 4, and 5. STATE FISCAL YEAR PROJECT BUDGETING No inflation is applied to the Funding From Other Sources (FFOS) or Payments. 7/2021- 7/2022- 7/2023- 7/2024- 7/2025-Engineering includes PE costs, CE costs and R/W incidentals. 6/2022 6/2024 6/2025 6/2026 **Prior Prog** 6/2023 County: St. Louis Bridge replacement, ramp extensions and add sidewalk on St. Charles Rock Road at I-70. Engineering: 310 201 450 643 MO 180 Project involves bridge L0887. Route: Job No.: 6S3311 R/W: 25 Length: 0.20 MPO: Y Construction: 0 7,626 0 Fund Cat: Taking Care Of System Fed: 7.156 State: 1.789 Local: FFOS: 0 A 0 Sec Cat: **Preventive Maint** Awd Date: 2024 Anticipated Fed Cat: NHPP Payments: TIP #: Let With: Future Cost: 0 Estimate Total: 9,255 St. Louis Pavement resurfacing, upgrade guardrail, signal and pedestrian facilities to comply with County: Engineering: 1,490 682 1.875 0 0 the ADA Transition Plan from Rte. 30 (Gravois Road) in St. Louis County to Schenk Route: MO 21 6S3283 388 Road in Jefferson County. Project involves bridges A1156 and A1157. 0 Job No.: 19.47 MPO: Y Length: Construction: 25,513 0 Fund Cat: Taking Care Of System Fed: 22,766 State: 5,692 Local: FFOS: 0 Sec Cat: Preventive Maint Awd Date: 2023 Anticipated Fed Cat: NHPP 0 Payments: TIP #: Let With: 6P3288 Future Cost: 0 Estimate Total: 29.948 County: St. Louis Signal optimizations from Hoffmeister Avenue to Rte. 67, on Rte. 67 from Telegraph 0 1 0 Engineering: MO 231 Road to Richardson Road and I-55 ramps at Richardson Road \$957,008 Congestion Route: 6S3597 Job No.: Mitigation and Air Quality Improvement Program funds. R/W: 0 12.49 MPO: Y Length: 1,232 0 Construction: Fund Cat: Taking Care Of System **246** Local: State: 957 0 0 FFOS: Awd Date: Anticipated Fed Cat: Sec Cat: **Systems Operations** 2023 C.M.A.Q. Payments: 0 Future Cost: TIP#: Let With: **0** Estimate Total: **1,234** Payement and pedestrian improvements to comply with the ADA Transition Plan from St. County: St. Louis Engineering: 100 100 125 451 MO 231 Louis City limits to Franru Lane. Route: 683631 R/W: 1,974 Job No.: 0 Length: 2.86 MPO: Y Construction: 5,485 AC-State: 6,588 Fund Cat: Taking Care Of System State: 1,647 Local: FFOS: 0 0 Sec Cat: Thin Lift Overlay Awd Date: 2025 Anticipated Fed Cat: **STBG** Payments: 0 TIP#: Let With: Future Cost: 0 Estimate Total: 8.235 St. Louis Pavement resurfacing and upgrade pedestrian facilities to comply with the ADA County: 100 200 181 699 Engineering: Transition Plan from Franru Lane to Meramec River. Route: MO 231 6S3632 R/W: 0 0 5 0 Job No.: 7.08 MPO: Y Length: Construction: 9.542 Fund Cat: Taking Care Of System AC-State: **8.582** State: **2.145** Local: FFOS: 0 0 0 Thin Lift Overlay Sec Cat: Awd Date: 2025 Anticipated Fed Cat: STBG 0 Payments: TIP #: Let With: Future Cost: 0 Estimate Total: 10.727

^{*} Subject to the approval of the Transportation Improvement Program by the governing Metropolitan Planning Organization.





P.O. Box 270 Jefferson City, MO 65102

Construction contingency applied to construction cost in the year the project is awarded. Three percent project growth factor compounded annually is applied to right-of-way and construction costs in program years 2, 3, 4, and 5. STATE FISCAL YEAR PROJECT BUDGETING No inflation is applied to the Funding From Other Sources (FFOS) or Payments. 7/2021- 7/2022- 7/2023- 7/2024- 7/2025-Engineering includes PE costs, CE costs and R/W incidentals. 6/2022 6/2023 6/2024 6/2025 6/2026 **Prior Prog** County: St. Louis Bridge rehabilitation at Mississippi River (Jefferson Barracks Bridge). Project involves Engineering: 5,392 3,032 0 0 IS 255 bridges A1850 and A4936. \$15,500,000 IDOT funds. Route: Job No.: 613413 R/W: Length: 0.33 MPO: Y Construction: 30,000 0 0 Fund Cat: Statewide Interstate And Major Bridge 303 Local: 15,000 Fed: 17,729 State: FFOS: 15,000 0 0 0 Sec Cat: Rehab And Reconst Awd Date: Fall 21 Anticipated Fed Cat: NHFP 0 Estimate Total: 38,424 Payments: 0 TIP #: Let With: 6I3500 Future Cost: St. Louis Bridge rehabilitation at Koch Road. Project involves bridge A2590. County: Engineering: 260 171 0 0 0 Route: IS 255 613500 Job No.: R/W: 0.42 MPO: Y Length: Construction: 1,568 0 Fund Cat: Taking Care Of System Fed: 1,565 State: 174 Local FFOS: Rehab And Reconst Fall 21 NHFP Sec Cat: Awd Date: Anticipated Fed Cat: Payments: TIP #: Let With: 6I3413 Future Cost: 0 Estimate Total: 1.999 County: St. Louis Pavement resurfacing and upgrade pedestrian facilities to comply with the ADA 156 378 400 613 0 Engineering: MO 267 Transition Plan from north of Lindbergh Boulevard to River City Boulevard, \$1,917,000 Route: Job No.: 6S3397 Statewide Transportation Alternatives funds. R/W: 322 0 3.90 MPO: Y Length: 8,226 0 0 Construction: Fund Cat: Taking Care Of System AC-State: 7.951 State: 1.988 Local: 1.917 FFOS: 0 0 Awd Date: 2024 Anticipated Fed Cat: STBG Sec Cat: **Preventive Maint** Payments: 0 Future Cost: TIP#: 0 Estimate Total: 10,095 Let With: Bridge replacement, bridge rehabilitation and payement repair over Conway Road and County: St. Louis 2,392 0 Engineering: 1,781 0 IS 270 New Ballas Road and bridge rehabilitation for I-270 mainline and ramp and Rte. AB Route: 612090 (Ladue Road), Project involves bridges A1051, A1052, A4654, A4657, A4580 and A4581. R/W: Job No.: 100 Length: 0.37 MPO: Y Construction: 18,368 Fund Cat: Taking Care Of System Fed: 16,199 State: 4,050 Local: FFOS: 0 0 0 Sec Cat: Rehab And Reconst Awd Date: Winter 22 Anticipated Fed Cat: NHPP Payments: 0 4414H-12 Let With: 6I3501, 6I3653 TIP #: Future Cost: 0 Estimate Total: 22,641 St. Louis Modify interchange configuration at Riverview Boulevard in St. Louis City, Project County: 1.820 200 1.199 0 0 Engineering: Route: IS 270 involves bridges A1024 and A1025. 6I3020C R/W: 1,070 0 0 Job No.: 0.64 MPO: Y Length: Construction: 17,766 Fund Cat: Flexible & Other Fed: 17.248 State: **1.917** Local: FFOS: 0 0 0 Anticipated Fed Cat: Sec Cat: System Expansion Awd Date: Summer 22 NHPP 0 Payments: TIP #: Let With: Future Cost: 0 Estimate Total: 22.055

^{*} Subject to the approval of the Transportation Improvement Program by the governing Metropolitan Planning Organization.





P.O. Box 270 Jefferson City, MO 65102

Construction contingency applied to construction cost in the year the project is awarded. Three percent project growth factor compounded annually is applied to right-of-way and construction costs in program years 2, 3, 4, and 5. STATE FISCAL YEAR PROJECT BUDGETING No inflation is applied to the Funding From Other Sources (FFOS) or Payments. 7/2021- 7/2022-7/2023- 7/2024- 7/2025-Engineering includes PE costs, CE costs and R/W incidentals. 6/2022 **Prior Prog** 6/2023 6/2024 6/2025 6/2026 County: St. Louis Add lanes and bridge replacement from Lilac Avenue to Rte. H. Project involves bridge 250 200 201 890 Engineering: IS 270 Route: Job No.: 6I3020D R/W: Length: 1.43 MPO: Y Construction: 0 10,642 0 Fund Cat: Flexible & Other Fed: 10,740 State: 1.194 Local: FFOS: 0 0 0 Sec Cat: System Expansion Awd Date: 2024 Anticipated Fed Cat: NHPP Payments: 0 TIP#: Let With: Future Cost: 0 Estimate Total: 12,184 St. Louis Add signage and striping for wrong way counter-measures at various ramp locations County: Engineering: 24 49 0 0 0 throughout the St. Louis District, \$500,000 Open Container funds. Route: IS 270 613471 Job No.: 38.76 MPO: Y Length: Construction: 500 0 0 494 State: 55 Fund Cat: Safety Fed: Local FFOS: 500 Sec Cat: Urban Safety Awd Date: Fall 21 Anticipated Fed Cat: Safety 0 0 Payments: TIP #: Let With: Future Cost: 0 Estimate Total: St. Louis Pavement resurfacing from Rte. 367 to Chain of Rocks Bridge. County: 60 180 20 60 Engineering: IS 270 Route: Job No.: 613580 R/W: 0 3.21 MPO: Y Length: 2,228 0 Construction: Fund Cat: Taking Care Of System State: Local: 0 0 FFOS: 0 Awd Date: 2025 Anticipated Fed Cat: NHPP Sec Cat: Thin Lift Overlay Payments: 0 Future Cost: TIP#: 0 Estimate Total: 2,548 Let With: Replace bridge approaches and upgrade guardrails at Rte. 180 and slide repair at Rte. County: St. Louis Engineering: 10 184 0 0 IS 270 370. Project involves bridge A0180. \$180,000 District Operation funds. Route: 613616 R/W: Job No.: 2.10 MPO: Y Length: Construction: 1,363 AC-State: 1,402 Fund Cat: Taking Care Of System 155 State: Local: FFOS: 0 180 0 Sec Cat: Rehab And Reconst Awd Date: 2023 Anticipated Fed Cat: **NHPP** Payments: 0 TIP#: Let With: Future Cost: **0** Estimate Total: **1.55**7 St. Louis Pavement repairs from Rte. AB to 0.4 mile south of Rte. 100. County: 69 0 0 0 Engineering: Route: IS 270 613653 R/W: 0 Job No.: 3.96 MPO: Y Length: Construction: 561 Fund Cat: Taking Care Of System AC-State: 567 State: 63 Local: FFOS: 0 0 0 0 Sec Cat: Preventive Maint Awd Date: Winter 22 Anticipated Fed Cat: NHPP 0 Payments: TIP #: Let With: 6I3501, 6I2090 Future Cost: 0 Estimate Total:

^{*} Subject to the approval of the Transportation Improvement Program by the governing Metropolitan Planning Organization.





P.O. Box 270 Jefferson City, MO 65102

Construction contingency applied to construction cost in the year the project is awarded. Three percent project growth factor compounded annually is applied to right-of-way and construction costs in program years 2, 3, 4, and 5. STATE FISCAL YEAR PROJECT BUDGETING No inflation is applied to the Funding From Other Sources (FFOS) or Payments. 7/2021- 7/2022- 7/2023- 7/2024- 7/2025-Engineering includes PE costs, CE costs and R/W incidentals. 6/2022 6/2023 6/2024 6/2025 6/2026 Prior Prog. County: St. Louis Bridge deck sealing on various bridges in the St. Louis District. Project involves bridges Engineering: 69 0 IS 270 J0847, A6411, A6412, L0810, A6068, A7422 and A0170. Project potentially involves Route: Job No.: 6P3646 bridges A4920, A7015, A8121, A8122, A6082 and A1487. R/W: Length: 1.04 MPO: Y Construction: 500 0 0 Fund Cat: Taking Care Of System 455 State: 114 Local: Fed: FFOS: 0 0 0 Sec Cat: Rehab And Reconst Awd Date: Winter 22 Anticipated Fed Cat: NHPP Payments: TIP #: Let With: Future Cost: 0 Estimate Total: St. Louis Bridge rehabilitation over the Meramec River. Project involves bridge A2014. County: Engineering: 10 30 290 0 0 Route: MO 30 6S3532 0 0 Job No.: 0.25 MPO: Y Length: Construction: 4,055 0 Fund Cat: Taking Care Of System Fed: **3,500** State: 875 Local FFOS: 0 Preventive Maint Awd Date: Fall 22 Anticipated Fed Cat: NHPP 0 Payments: TIP #: Let With: Future Cost: 0 Estimate Total: St. Louis Pavement resurfacing, upgrade signal and pedestrian facilities to comply with the ADA County: 0 0 1,372 1,038 0 Engineering: MO 340 Transition Plan from Lea Oak Drive to I-270, \$1,457,000 Statewide Transportation Route: Job No.: 6S3255 Alternatives funds. R/W: 2,520 7.64 MPO: Y Length: 13,202 0 0 Construction: Fund Cat: Taking Care Of System Fed: 11.392 State: 2.848 Local: 0 0 FFOS: 1,457 0 Awd Date: Anticipated Fed Cat: NHPP Sec Cat: **Preventive Maint** Winter 22 Payments: TIP#: Future Cost: Let With: 0 Estimate Total: 18,132 Bridge rehabilitation over Creve Coeur Lake. Project involves bridge A5584. County: St. Louis Engineering: 50 152 0 0 MO 364 Route: 6P3533 Job No.: R/W: 0 Length: 0.59 MPO: Y Construction: 1,158 Fund Cat: Taking Care Of System Fed: 1,088 272 State: Local: FFOS: 0 0 Sec Cat: Rehab And Reconst Awd Date: Fall 22 Anticipated Fed Cat: NHPP Payments: 0 TIP#: Let With: 6P3566 Future Cost: **0** Estimate Total: **1.360** St. Louis Bridge rehabilitation and upgrade guardrail and lighting over Creve Coeur Mill Road County: 20 75 170 0 0 Engineering: and Rte. 141. Project involves bridges A6014, A6052, A6083 and A6190. Route: MO 364 0 6P3566 R/W: 0 Job No.: 1.02 MPO: Y Length: Construction: 1,428 Fund Cat: Taking Care Of System Fed: 1.338 State: 335 Local: FFOS: 0 0 0 Preventive Maint Anticipated Fed Cat: Sec Cat: Awd Date: Fall 22 NHPP 0 Payments: TIP #: Let With: 6P3533 Future Cost: 0 Estimate Total: 1,693

^{*} Subject to the approval of the Transportation Improvement Program by the governing Metropolitan Planning Organization.





P.O. Box 270 Jefferson City, MO 65102

Construction contingency applied to construction cost in the year the project is awarded. Three percent project growth factor compounded annually is applied to right-of-way and construction costs in program years 2, 3, 4, and 5. STATE FISCAL YEAR PROJECT BUDGETING No inflation is applied to the Funding From Other Sources (FFOS) or Payments. 7/2021- 7/2022-7/2023- 7/2024- 7/2025-Engineering includes PE costs, CE costs and R/W incidentals. 6/2022 6/2024 **Prior Prog** 6/2023 6/2025 6/2026 County: St. Louis Pavement resurfacing and upgrade pedestrian facilities to comply with the ADA 100 708 1,510 1,368 Engineering: MO 366 Transition Plan from Geyer Road to St. Louis City limits. Project includes bridge J0228. Route: Job No.: 6S3582 R/W: 2,499 Length: 6.17 MPO: Y Construction: 0 18,366 0 Fund Cat: Taking Care Of System State: **4.891** Local: Fed: 19.560 FFOS: 0 0 0 Sec Cat: Rehab And Reconst Awd Date: 2024 Anticipated Fed Cat: NHPP Payments: TIP #: Let With: Future Cost: 0 Estimate Total: 24,551 St. Louis Bridge deck sealing at various locations from Rte. 67 to Maline Creek, Project involves County: Engineering: 601 172 0 0 0 bridges A4536, A6637, A6751, A6913, A6916, A6917, A6919, A7087 and A7088. Route: MO 367 6P3308 R/W: Job No.: 0.40 MPO: Y Length: Construction: 1,783 0 Fund Cat: Taking Care Of System Fed: 1,564 State: 391 Local FFOS: Fall 21 Preventive Maint Awd Date: Anticipated Fed Cat: NHPP 0 Payments: TIP #: Let With: Future Cost: 0 Estimate Total: County: St. Louis Pavement resurfacing from I-270 to Halls Ferry Circle. 85 0 0 251 0 Engineering: MO 367 Route: Job No.: 6S3437 R/W: 6.52 MPO: Y Length: 2,558 0 Construction: Fund Cat: Taking Care Of System State: Local: 0 0 0 FFOS: Awd Date: Fall 21 Anticipated Fed Cat: NHPP Sec Cat: Thin Lift Overlay Payments: 0 Future Cost: TIP#: 0 Estimate Total: 2,894 Let With: Bridge rehabilitation over Cowmire Creek, Ferguson Lane and Missouri Bottom Road. County: St. Louis Engineering: 50 50 131 352 MO 370 Project involves bridges A4895, A4896, A4886 and A5006. Route: 6P3615 R/W: Job No.: 0 0 Length: 1.65 MPO: Y Construction: 4,009 Fund Cat: Taking Care Of System Fed: **3,674** State: 918 Local: FFOS: 0 0 0 Sec Cat: Rehab And Reconst Awd Date: 2025 Anticipated Fed Cat: **NHPP** Payments: 0 TIP#: Let With: Future Cost: **0** Estimate Total: **4.59**2 St. Louis Bridge rehabilitation over Meramec River between Lewis Road and Birch Road. Project County: 709 559 0 0 0 Engineering: Route: IS 44 involves bridges A1796 and L0611. 613489 R/W: Job No.: 0.25 MPO: Y Length: Construction: 7,876 Fund Cat: Statewide Interstate And Major Bridge Fed: **6.748** State: 1.687 Local: FFOS: 0 0 0 Anticipated Fed Cat: Sec Cat: Rehab And Reconst Awd Date: Winter 22 NHPP 0 Payments: TIP #: Let With: Future Cost: 0 Estimate Total: 9.144

^{*} Subject to the approval of the Transportation Improvement Program by the governing Metropolitan Planning Organization.





P.O. Box 270 Jefferson City, MO 65102

Construction contingency applied to construction cost in the year the project is awarded. Three percent project growth factor compounded annually is applied to right-of-way and construction costs in program years 2, 3, 4, and 5. STATE FISCAL YEAR PROJECT BUDGETING No inflation is applied to the Funding From Other Sources (FFOS) or Payments. 7/2021- 7/2022- 7/2023- 7/2024- 7/2025-Engineering includes PE costs, CE costs and R/W incidentals. 6/2022 6/2023 6/2024 6/2025 6/2026 Prior Prog. County: St. Louis Pavement resurfacing and upgrade signals from the Franklin County line to Williams 401 512 0 Engineering: IS 44 Route: Job No.: 613568 R/W: Length: 10.56 MPO: Y Construction: 6,938 0 Fund Cat: Taking Care Of System 785 Fed: 7.067 State: Local: FFOS: 0 0 0 Sec Cat: Rehab And Reconst Awd Date: 2023 Anticipated Fed Cat: NHPP Payments: 0 TIP #: Let With: Future Cost: 0 Estimate Total: 7,852 St. Louis Bridge deck sealing on various bridges in the St. Louis District. Project involves bridges County: Engineering: 20 49 0 0 A6426, A3128, A5822, A5823, A1733, A5517, A4876 and A7399, Project potentially Route: **IS 44** 613651 involves bridges A6607, A5459, A5731, A5929, A5980, A0799, A1781, A2221 and A2222. R/W: 0 0 Job No.: 0.90 MPO: Y Length: Construction: 0 515 0 Fund Cat: Taking Care Of System Fed: 467 State: 117 Local: FFOS: 0 Rehab And Reconst Awd Date: 2023 Anticipated Fed Cat: NHPP 0 Payments: TIP #: Let With: Future Cost: 0 Estimate Total: County: St. Louis Pavement resurfacing and upgrade pedestrian facilities to comply with the ADA 300 0 0 328 0 Engineering: **OR 44** Transition Plan on disconnected section on the north and south outer roads between Route: Job No.: 6S3476 Antire Road and Yarnell Road. R/W: 5.17 MPO: Y Length: 4,081 0 Construction: Fund Cat: Taking Care Of System Fed: 3,527 State: Local: 0 0 0 FFOS: 0 Awd Date: Anticipated Fed Cat: **NHPP** Sec Cat: Rehab And Reconst Summer 21 Payments: 0 TIP#: Future Cost: 0 Estimate Total: 4,709 Let With: Bridge rehabilitation on Mattis Road over I-55, Gever Road over I-44, Craigwold Road County: St. Louis 60 Engineering: 125 0 0 **OR 44** over I-270 and crack filling on I-270 over I-44. Project involves bridges A1006, A4909, Route: 683556 A5410 and A5408. R/W: Job No.: 0 Length: 0.28 MPO: Y Construction: 1,701 Fund Cat: Taking Care Of System Fed: 1,698 188 State: Local: FFOS: 0 0 0 Sec Cat: **Preventive Maint** Awd Date: Fall 22 Anticipated Fed Cat: **NHPP** Payments: 0 TIP#: Let With: 6I3534 Future Cost: 0 Estimate Total: 1.886 St. Louis Bridge rehabilitation from north of Lindbergh Boulevard to Loughborough Avenue and County: 2,040 2,189 0 0 0 Engineering: Route: IS 55 remove pedestrian bridge at Daycare Overpass. Project involves bridges A0607, A0591, 613187 A0532, A1057, A1075, A1076, A1276, and A0619. R/W: 10 Job No.: 4.51 Length: MPO: Y Construction: 27,475 Fund Cat: Taking Care Of System Fed: 26,706 State: 2,968 Local: FFOS: 0 0 0 Sec Cat: **Routine Maintenance** Awd Date: Fall 21 Anticipated Fed Cat: NHFP 0 Payments: TIP #: Let With: 6I3149 Future Cost: 0 Estimate Total: 31,714

^{*} Subject to the approval of the Transportation Improvement Program by the governing Metropolitan Planning Organization.





P.O. Box 270 Jefferson City, MO 65102

Construction contingency applied to construction cost in the year the project is awarded. Three percent project growth factor compounded annually is applied to right-of-way and construction costs in program years 2, 3, 4, and 5. STATE FISCAL YEAR PROJECT BUDGETING No inflation is applied to the Funding From Other Sources (FFOS) or Payments. 7/2021- 7/2022- 7/2023- 7/2024- 7/2025-Engineering includes PE costs, CE costs and R/W incidentals. 6/2022 6/2023 6/2024 6/2025 6/2026 **Prior Prog** County: St. Louis Pavement resurfacing, upgrade signal and pedestrian facilities to comply with the ADA Engineering: 970 1,489 0 US 61 Transition Plan from north of Big Bend Road to Barracksview Road. Route: Job No.: 6S3281 R/W: 346 Length: 7.25 MPO: Y Construction: 12,813 0 0 Fund Cat: Taking Care Of System Fed: 11.719 State: 2,929 Local: FFOS: 0 0 0 Sec Cat: **Preventive Maint** Awd Date: Spring 22 Anticipated Fed Cat: NHPP Payments: 0 TIP#: Let With: Future Cost: 0 Estimate Total: 15,618 St. Louis Pavement resurfacing and upgrade pedestrian facilities to comply with the ADA County: Engineering: 10 100 250 614 774 Route: US 61 Transition Plan from the Meramec River to 0.14 mile north of Lindbergh Boulevard. 6S3578 R/W: 0 0 367 Job No.: 4.45 MPO: Y Length: Construction: 0 0 11.045 Fund Cat: Taking Care Of System Fed: 10,520 State: 2,630 Local: FFOS: 0 Thin Lift Overlay Awd Date: 2025 Anticipated Fed Cat: NHPP 0 Payments: TIP #: Let With: Future Cost: 0 Estimate Total: 13.160 St. Louis Payback for project 610978 from west of Spoede Road to west of Sarah Street. Total cost County: 0 0 0 Engineering: IS 64 of \$189,800 with payments from 2011 to 2025. Route: Job No.: 6I0978Z R/W: 9.02 MPO: Y Length: 0 0 Construction: Fund Cat: Flexible & Other Local: 0 FFOS: Anticipated Fed Cat: **System Expansion** Awd Date: State Sec Cat: 11,686 11.683 Payments: 143,058 11,686 11.686 **2606D-11** Let With: **Future Cost:** 0 Estimate Total: 189,799 Bridge rehabilitations at I-270. Project involves bridges A4650, A4651, A4652 and A4653. County: St. Louis Engineering: 1,200 1,464 IS 64 Route: 613501 R/W: Job No.: Length: 0.54 MPO: Y Construction: 10,490 Fund Cat: Statewide Interstate And Major Bridge Fed: 10,759 State: 1,195 FFOS: 0 0 Sec Cat: Rehab And Reconst Awd Date: Winter 22 Anticipated Fed Cat: NHFP Payments: 0 TIP#: Let With: 6I3653, 6I2090 Future Cost: 0 Estimate Total: 13.154 St. Louis Bridge rehabilitation over the Missouri River. Project involves bridge A4017. County: 100 372 0 0 Engineering: Route: IS 64 613538 R/W: 0 0 Job No.: 0.48 MPO: Y Length: Construction: 3.066 Fund Cat: Taking Care Of System Fed: **3.184** State: 354 Local: FFOS: 0 0 0 Sec Cat: **Routine Maintenance** Awd Date: 2023 Anticipated Fed Cat: NHPP 0 Payments: TIP #: Let With: Future Cost: 0 Estimate Total: 3,538

^{*} Subject to the approval of the Transportation Improvement Program by the governing Metropolitan Planning Organization.





P.O. Box 270 Jefferson City, MO 65102

Construction contingency applied to construction cost in the year the project is awarded. Three percent project growth factor compounded annually is applied to right-of-way and construction costs in program years 2, 3, 4, and 5. STATE FISCAL YEAR PROJECT BUDGETING No inflation is applied to the Funding From Other Sources (FFOS) or Payments. 7/2021- 7/2022-7/2023- 7/2024- 7/2025-Engineering includes PE costs, CE costs and R/W incidentals. 6/2022 Prior Prog. 6/2023 6/2024 6/2025 6/2026 County: St. Louis Pavement resurfacing, replace signal, upgrade guardrail and upgrade pedestrian facilities Engineering: 50 150 560 **US 67** to comply with the ADA Transition Plan from Rte. 367 to Rte. AC. Route: Job No.: 6P3623 R/W: Length: 3.93 MPO: Y Construction: 0 5,199 0 Fund Cat: Taking Care Of System AC-State: **4.767** State: **1.192** Local: FFOS: 0 A 0 Sec Cat: Rehab And Reconst Awd Date: 2024 Anticipated Fed Cat: NHPP Payments: TIP #: Let With: Future Cost: 0 Estimate Total: 5.959 St. Louis Add guard cable from 0.8 miles south of the Missouri River to Arrow Point Drive. County: Engineering: 33 0 0 0 Route: **US 67** 6P3637 R/W: Job No.: 1.36 MPO: Y Length: 192 Construction: 0 203 State: 22 Fund Cat: Safety Fed: Local FFOS: Sec Cat: Safety Awd Date: Fall 21 Anticipated Fed Cat: Safety Payments: TIP #: Let With: Future Cost: 0 Estimate Total: St. Louis Pavement resurfacing, bridge replacement and upgrade pedestrian facilities to comply County: 570 0 276 771 0 Engineering: **US 67** with the ADA Transition Plan from Rte. D (Page Avenue) to Swan Drive. Project involves Route: Job No.: 6S3280 bridge H0989. \$2,257,000 Statewide Transportation Alternatives funds. R/W: 389 0 7.04 MPO: Y Length: 10,422 0 Construction: Fund Cat: Taking Care Of System Fed: 9.487 State: 2.371 Local: 0 0 FFOS: 2,257 Awd Date: 2023 Anticipated Fed Cat: NHPP Sec Cat: **Preventive Maint** Payments: 0 0 Future Cost: TIP#: Let With: 0 Estimate Total: 12,428 Payment to Creve Coeur to signalize intersection and add turn lanes at Old Olive Street. County: St. Louis 2 Engineering: 1 0 **US 67** \$1,005,000 Cost Share and \$575,100 Governor's Cost Share Program funds. Route: 6S3521 R/W: Job No.: 0 Length: 0.27 Contingent Construction: 710 870 AC-State: 1,272 Fund Cat: Taking Care Of System 317 State: Local: FFOS: 0 870 710 Sec Cat: **Systems Operations** Awd Date: N/A Anticipated Fed Cat: STBG Payments: 0 0 Let With: TIP #: Future Cost: 0 Estimate Total: 1.595 St. Louis Pavement resurfacing and upgrade pedestrian facilities to comply with the ADA County: 150 250 210 638 Engineering: Route: **US 67** Transition Plan from I-70 to Rte. D. 6S3557 R/W: 0 0 53 Job No.: 3.44 MPO: Y Length: Construction: 7,182 Fund Cat: Taking Care Of System Fed: **6.786** State: 1.697 Local: FFOS: 0 0 0 Anticipated Fed Cat: Sec Cat: Rehab And Reconst Awd Date: 2025 NHPP

0 Estimate Total:

8,483

Let With:

Future Cost:

Payments:

0

TIP#:

^{*} Contingent upon the execution of the cost participation agreement.

^{*} Subject to the approval of the Transportation Improvement Program by the governing Metropolitan Planning Organization. **Section 4 - 29** District St. Louis





P.O. Box 270 Jefferson City, MO 65102

Construction contingency applied to construction cost in the year the project is awarded. Three percent project growth factor compounded annually is applied to right-of-way and construction costs in program years 2, 3, 4, and 5. STATE FISCAL YEAR PROJECT BUDGETING No inflation is applied to the Funding From Other Sources (FFOS) or Payments. 7/2021- 7/2022-7/2023- 7/2024- 7/2025-Engineering includes PE costs, CE costs and R/W incidentals. 6/2022 Prior Prog. 6/2023 6/2024 6/2025 6/2026 County: St. Louis Bridge rehabilitation over Rte. 180. Project involve bridge J0845. 10 100 335 Engineering: **US 67** Route: Job No.: 683621 R/W: Length: 0.06 MPO: Y Construction: 0 2,157 0 Fund Cat: Taking Care Of System Fed: **2.082** State: 520 Local: FFOS: 0 A 0 Sec Cat: Rehab And Reconst Awd Date: 2024 Anticipated Fed Cat: NHPP Payments: TIP#: Let With: Future Cost: 0 Estimate Total: 2,602 St. Louis Bridge painting at I-170 interchange. Project involves bridges A2999, A3000, A3001, County: Engineering: 10 50 200 753 0 A3002, A3003, A3004, A3005, A3007, A3008, A4226, L0810 and A4282, Route: IS 70 613571 0 0 0 Job No.: 0.52 MPO: Y Length: 9,322 Construction: 0 0 0 Fund Cat: Taking Care Of System Fed: **9,293** State: 1,032 Local FFOS: 0 Preventive Maint Awd Date: 2024 Anticipated Fed Cat: NHPP 0 Payments: TIP #: Let With: Future Cost: 0 Estimate Total: 10.335 St. Louis Replace lighting at the I-270 interchange. County: 235 20 50 0 Engineering: IS 70 Route: Job No.: 613617 R/W: 0 0 1.91 MPO: Y Length: 2,034 0 0 Construction: Fund Cat: Taking Care Of System State: Local: 0 FFOS: 0 0 Awd Date: 2024 Anticipated Fed Cat: NHPP Sec Cat: **Systems Operations** Payments: TIP#: **Future Cost:** 0 Estimate Total: 2,339 Let With: Pavement resurfacing from 0.3 mile north of Fee Fee Road to Springdale Avenue. County: St. Louis 709 Engineering: 50 50 100 200 IS 70 Route: 613647 R/W: Job No.: 0 0 4.63 MPO: Y Length: Construction: 6,979 Fund Cat: Taking Care Of System Fed: **7,279** 809 State: Local: FFOS: 0 0 0 Sec Cat: Rehab And Reconst Awd Date: 2026 Anticipated Fed Cat: NHPP Payments: 0 TIP#: Let With: Future Cost: 0 Estimate Total: 8.088 St. Louis Bridge replacement over I-270. Project involves bridge A0093. County: 50 50 100 200 700 Engineering: Route: IS 70 613654 R/W: 0 0 0 Job No.: 0.20 MPO: Y Length: Construction: 6,556 Fund Cat: Taking Care Of System Fed: **6.890** State: 766 Local: FFOS: 0 0 0 Sec Cat: Rehab And Reconst Awd Date: 2026 Anticipated Fed Cat: NHFP 0 Payments: TIP #: Let With: Future Cost: 0 Estimate Total: 7,656

^{*} Subject to the approval of the Transportation Improvement Program by the governing Metropolitan Planning Organization.





P.O. Box 270 Jefferson City, MO 65102

Construction contingency applied to construction cost in the year the project is awarded. Three percent project growth factor compounded annually is applied to right-of-way and construction costs in program years 2, 3, 4, and 5. STATE FISCAL YEAR PROJECT BUDGETING No inflation is applied to the Funding From Other Sources (FFOS) or Payments. 7/2021- 7/2022- 7/2023- 7/2024- 7/2025-Engineering includes PE costs, CE costs and R/W incidentals. 6/2022 6/2023 6/2024 6/2025 6/2026 Prior Prog. County: St. Louis Pavement resurfacing and upgrade pedestrian facilities to comply with the ADA 100 120 339 Engineering: RT AB Transition Plan from 0.1 mile west of Rte. 141 to I-270. Route: Job No.: 6S3633 R/W: 1,211 Length: 3.23 MPO: Y Construction: 0 3,600 0 Fund Cat: Taking Care Of System AC-State: **4.296** State: 1.074 Local: FFOS: 0 A 0 Sec Cat: Thin Lift Overlay Awd Date: 2024 Anticipated Fed Cat: STBG Payments: 0 TIP#: Let With: Future Cost: 0 Estimate Total: 5,370 St. Louis Pavement resurfacing and upgrade pedestrian facilities to comply with the ADA County: Engineering: 150 200 315 892 Route: RT AC Transition Plan from south of Pershall Road to north of St. Cvr Road. 6S3569 Job No.: R/W: 0 0 641 2.42 MPO: Y Length: Construction: 0 0 0 9,419 Fund Cat: Taking Care Of System AC-State: 9,294 State: 2,323 Local FFOS: 0 0 Awd Date: Rehab And Reconst 2025 Anticipated Fed Cat: STBG 0 Payments: TIP #: Let With: Future Cost: 0 Estimate Total: 11.617 County: St. Louis Pavement resurfacing from I-270 to Lindberg Boulevard. 545 25 25 50 153 Engineering: RT AC Route: Job No.: 6S3648 R/W: 0 0 0 3.30 MPO: Y Length: 5,662 0 0 Construction: Fund Cat: Taking Care Of System AC-State: 5.168 State: 1.292 Local: 0 0 FFOS: 0 Awd Date: 2026 Anticipated Fed Cat: STBG Sec Cat: Rehab And Reconst Payments: 0 Future Cost: TIP#: 0 Estimate Total: 6,460 Let With: St. Louis Bridge rehabilitation at various locations over I-64 from Hanley Road to Kingshighway County: 20 0 Engineering: 27 63 0 **CST BIG BEND** Boulevard. Project involves bridges A8004, A8016, A8020, A8022, A8028, A8029, A8033 Route: **BLVD** and A8036. R/W: 0 6S3439 Job No.: Construction: 780 0.09 MPO: Y Length: Fund Cat: Taking Care Of System Fed: 697 State: 173 Local: FFOS: 0 0 Awd Date: NHPP Rehab And Reconst Fall 22 Anticipated Fed Cat: Sec Cat: Payments: 0 TIP #: Let With: 6I3444 Future Cost: 0 Estimate Total: St. Louis Bridge replacement, replace signals and upgrade pedestrian facilities to comply with the County: 450 569 0 0 0 Engineering: Route: CRD BIG BEND RD ADA Transition Plan at I-44. Project involves bridge A1716. 6S3270 R/W: Job No.: 0.38 MPO: Y Length: Construction: 6,597 Fund Cat: Taking Care Of System Fed: **5.733** State: 1.433 Local: FFOS: 0 0 0 0 Anticipated Fed Cat: Sec Cat: Rehab And Reconst Awd Date: Fall 21 NHPP 0 Payments: TIP #: Let With: Future Cost: 0 Estimate Total: 7,616

^{*} Subject to the approval of the Transportation Improvement Program by the governing Metropolitan Planning Organization.





P.O. Box 270 Jefferson City, MO 65102

Construction contingency applied to construction cost in the year the project is awarded. Three percent project growth factor compounded annually is applied to right-of-way and construction costs in program years 2, 3, 4, and 5. STATE FISCAL YEAR PROJECT BUDGETING No inflation is applied to the Funding From Other Sources (FFOS) or Payments. 7/2021- 7/2022- 7/2023- 7/2024- 7/2025-Engineering includes PE costs, CE costs and R/W incidentals. 6/2022 Prior Prog. 6/2023 6/2024 6/2025 6/2026 County: St. Louis Pavement resurfacing from Rte. 109 to I-64. 27 388 Engineering: RT CC Route: Job No.: 6S3493 R/W: Length: 3.86 MPO: Y Construction: 2,826 0 Fund Cat: Taking Care Of System AC-State: 2.593 State: 648 Local: FFOS: 0 0 0 Sec Cat: Rehab And Reconst Awd Date: Summer 22 Anticipated Fed Cat: STBG Let With: 6S3351 Payments: 0 TIP#: Future Cost: 0 Estimate Total: 3,241 St. Louis Pavement resurfacing and upgrade pedestrian facilities to comply with the ADA County: Engineering: 1,501 580 1.131 0 0 Transition Plan from I-170 to St. Louis City limits, \$11.057.000 District Operation funds. Route: RT D 6S3215 208 Job No.: 3.60 MPO: Y Length: Construction: 11,174 0 Fund Cat: Taking Care Of System Fed: 10,474 State: 2,619 Local: FFOS: 208 10,849 Preventive Maint Awd Date: 2023 Anticipated Fed Cat: NHPP 0 Payments: TIP #: Let With: 6S3592 Future Cost: 0 Estimate Total: 14.594 St. Louis Pavement resurfacing from St. Louis City limits to Tucker Boulevard. County: 220 12 60 0 Engineering: RT D Route: Job No.: 6S3438 R/W: 0 0 5.78 MPO: Y Length: 0 2,634 0 Construction: Fund Cat: Taking Care Of System State: Local: 0 FFOS: 0 0 Awd Date: 2024 Anticipated Fed Cat: NHPP Sec Cat: Rehab And Reconst Payments: Future Cost: TIP#: 0 Estimate Total: 2,931 Let With: Bridge rehabilitations at various locations between Beltway Drive and Ogden Avenue. County: St. Louis Engineering: 25 125 183 0 RT D Project involves bridges A7109, A3885, A5328 and B0388. Route: 683592 R/W: Job No.: 0 0.42 MPO: Y Length: Construction: 1,673 AC-State: 1,604 Fund Cat: Taking Care Of System 402 State: Local: FFOS: 0 0 Sec Cat: Rehab And Reconst Awd Date: 2023 Anticipated Fed Cat: NHPP Payments: 0 TIP#: Let With: 6S3215 Future Cost: 0 Estimate Total: 2.006 St. Louis Bridge replacement over Rte. 67. Project involves bridge A0650. County: 200 400 888 0 Engineering: Route: RT D 6S3626 R/W: 0 0 0 Job No.: 0.88 MPO: Y Length: Construction: 7,218 Fund Cat: Taking Care Of System Fed: **6.965** State: 1.741 Local: FFOS: 0 0 0 Anticipated Fed Cat: Sec Cat: Rehab And Reconst Awd Date: 2024 NHPP Payments: TIP #: Let With: Future Cost: 0 Estimate Total: 8,706

^{*} Subject to the approval of the Transportation Improvement Program by the governing Metropolitan Planning Organization.





P.O. Box 270 Jefferson City, MO 65102

Construction contingency applied to construction cost in the year the project is awarded. Three percent project growth factor compounded annually is applied to right-of-way and construction costs in program years 2, 3, 4, and 5. STATE FISCAL YEAR PROJECT BUDGETING No inflation is applied to the Funding From Other Sources (FFOS) or Payments. 7/2021- 7/2022- 7/2023- 7/2024- 7/2025-Engineering includes PE costs, CE costs and R/W incidentals. 6/2022 6/2023 6/2024 6/2025 6/2026 Prior Prog. Bridge rehabilitation and painting at the I-55/I-270 interchange and at the I-44/I-270 Engineering: 245 506 0 RP IS55N TO IS270E interchange. Project involves bridges A4881, A4882, A5411 and A5412. Route: Job No.: 613534 R/W: Length: 0.85 MPO: Y Construction: 7,443 0 Fund Cat: Taking Care Of System Fed: 7.374 820 State: Local: FFOS: 0 0 0 Sec Cat: **Preventive Maint** Awd Date: Fall 22 Anticipated Fed Cat: NHPP Let With: 6S3556 Payments: 0 TIP #: Future Cost: 0 Estimate Total: 8.194 County: St. Louis Bridge repair at McDonnell Boulevard and Lambert International Boulevard ramp to Engineering: 301 185 0 0 0 I-70 eastbound. Project involves bridges A4226 and A4282. CST JAMES S MCDONNELL Route: **BLVD** Job No.: 613326 Construction: 1,972 0 0.14 MPO: Y Length: FFOS: Fund Cat: Taking Care Of System Fed: **1.941** State: 216 Local: Sec Cat: Preventive Maint Awd Date: Winter 22 Anticipated Fed Cat: NHPP Payments: O TIP #: Future Cost: 0 Estimate Total: St. Louis Bridge rehabilitation on Midland Boulevard and Lackland Road over I-170. Project County: 251 0 0 620 0 Engineering: CST MIDLAND involves bridges A3173 and A3602. Route: BLVD R/W: Job No.: 6S3404 5,389 0 Construction: Length: 0.07 Fed: 5.408 Fund Cat: Taking Care Of System State: 601 0 0 0 FFOS: Sec Cat: Rehab And Reconst Awd Date: Winter 22 Anticipated Fed Cat: NHPP Payments: 0 TIP#: Let With: Future Cost: **0** Estimate Total: 6,260 Pavement resurfacing and upgrading pedestrian facilities to comply with the ADA County: St. Louis 350 Engineering: 200 300 540 0 RT N Transition Plan from Dunn Road to Thoroughman Avenue. Route: 6S3519 R/W: Job No.: 0 Length: 1.71 MPO: Y Construction: 4,480 AC-State: 4,416 Fund Cat: Taking Care Of System State: 1,104 Local: FFOS: 0 0 Sec Cat: Thin Lift Overlay Awd Date: 2024 Anticipated Fed Cat: **STBG** Payments: 0 TIP#: Let With: Future Cost: **0** Estimate Total: **5.870** St. Louis Pavement resurfacing and upgrade pedestrian facilities to comply with the ADA County: 50 200 273 298 0 Engineering: Route: RT N Transition Plan from Hawkesbury Drive to Rte. 115. 192 6S3599 R/W: 0 0 Job No.: 1.95 MPO: Y Length: Construction: 3,055 Fund Cat: Taking Care Of System AC-State: **3.214** State: 804 Local: FFOS: 0 0 0 Thin Lift Overlay Sec Cat: Awd Date: 2024 Anticipated Fed Cat: STBG 0 Payments: TIP #: Let With: Future Cost: 0 Estimate Total: 4,068

^{*} Subject to the approval of the Transportation Improvement Program by the governing Metropolitan Planning Organization.





P.O. Box 270 Jefferson City, MO 65102

Construction contingency applied to construction cost in the year the project is awarded. Three percent project growth factor compounded annually is applied to right-of-way and construction costs in program years 2, 3, 4, and 5. STATE FISCAL YEAR PROJECT BUDGETING No inflation is applied to the Funding From Other Sources (FFOS) or Payments. 7/2021- 7/2022- 7/2023- 7/2024- 7/2025-Engineering includes PE costs, CE costs and R/W incidentals. 6/2022 6/2023 6/2024 6/2025 6/2026 **Prior Prog** County: St. Louis Pavement resurfacing and upgrade pedestrian facilities to comply with the ADA 553 927 0 Engineering: RT P Transition Plan from Rte. 366(Watson Road) to Rte.30 (Gravois Road). \$2,098,000 Route: Job No.: 683273 Statewide Transportation Alternatives funds. R/W: 241 Length: 2.13 MPO: Y Construction: 6,442 0 0 Fund Cat: Taking Care Of System State: 1.522 Local: AC-State: 6.088 FFOS: 2,098 0 0 0 Sec Cat: **Preventive Maint** Awd Date: Spring 22 Anticipated Fed Cat: STBG Payments: 0 TIP#: Let With: 0 Estimate Total: 8,163 Future Cost: St. Louis Pavement resurfacing from West Florissant Avenue to Woodrow Avenue. County: Engineering: 25 50 50 75 439 Route: RT U 6S3655 0 0 0 0 Job No.: 2.29 MPO: Y Length: Construction: 0 0 3.812 Fund Cat: Taking Care Of System AC-State: 3,562 State: 889 Local FFOS: 0 Rehab And Reconst Awd Date: 2026 Anticipated Fed Cat: NHPP Payments: TIP #: Let With: Future Cost: 0 Estimate Total: St. Louis Safety improvements on various routes in St. Louis County. Potential Design-Build County: 20 130 0 330 0 Engineering: Route: Various project, \$2,000,000 St. Louis County. Job No.: 6P3496B R/W: 0 0.00 MPO: Y Length: 3,626 0 Construction: Fund Cat: Safety (Statewide) State: Local: 1,520 1,520 0 FFOS: 0 0 Awd Date: 2023 Anticipated Fed Cat: Sec Cat: Safety Safety Payments: 0 Future Cost: TIP#: Let With: 0 Estimate Total: 4,106 Emergency response operations and staffing in the St. Louis District. These funds will be County: St. Louis 0 Engineering: 0 0 Various transferred to the District Operations Budget. Route: 6Q3227B R/W: Job No.: Length: 0.00 MPO: Y Construction: AC-State: 2,081 Fund Cat: Taking Care Of System 520 Local: FFOS: 0 0 Anticipated Fed Cat: Sec Cat: **Systems Operations** Awd Date: N/A STBG Payments: 2,600 0 Let With: Future Cost: TIP #: 0 Estimate Total: 2.603 St. Louis City Bridge rehabilitation over St. Louis-San Francisco Railroad and Compton Avenue over County: 11 14 26 0 0 Engineering: Route: MO 100 I-64. Project involves bridges A7046, A7122, A7081 and A7080. 613444 R/W: 0 Job No.: 0.18 MPO: Y Length: Construction: 347 Fund Cat: Taking Care Of System Fed: 309 State: 78 Local: FFOS: 0 0 0 Sec Cat: Rehab And Reconst Awd Date: Fall 22 Anticipated Fed Cat: NHPP 0 Payments: TIP #: Let With: 6S3439 Future Cost: 0 Estimate Total:

^{*} Subject to the approval of the Transportation Improvement Program by the governing Metropolitan Planning Organization.





P.O. Box 270 Jefferson City, MO 65102

Construction contingency applied to construction cost in the year the project is awarded. Three percent project growth factor compounded annually is applied to right-of-way and construction costs in program years 2, 3, 4, and 5. STATE FISCAL YEAR PROJECT BUDGETING No inflation is applied to the Funding From Other Sources (FFOS) or Payments. 7/2021- 7/2022- 7/2023- 7/2024- 7/2025-Engineering includes PE costs, CE costs and R/W incidentals. 6/2022 6/2023 6/2024 6/2025 6/2026 Prior Prog. County: St. Louis City Payment to IDOT for deck sealing on the Chain of Rocks Bridge. Project involves bridge Engineering: 0 IS 270 Route: Job No.: 613214 R/W: Length: 0.45 MPO: Y Construction: 40 0 Fund Cat: Taking Care Of System Fed: 37 State: Local: FFOS: 0 0 0 Sec Cat: Rehab And Reconst Awd Date: N/A Anticipated Fed Cat: NHPP Payments: TIP#: Let With: Future Cost: 0 Estimate Total: St. Louis City Payment to IDOT for bridge replacement at Chain of Rocks Bridge over the Mississippi County: Engineering: 852 100 10 1 0 Route: IS 270 River. Project involves bridge A0890. 613264 0 0 Job No.: 0.42 MPO: Y Length: Construction: 0 112,000 Fund Cat: Statewide Interstate And Major Bridge Fed: 100,900 State: 11,211 Local: FFOS: Sec Cat: Awd Date: N/A Anticipated Fed Cat: NHPP Payments: TIP #: Let With: Future Cost: 0 Estimate Total: 112,963 St. Louis City Replace structural signs from the Mississippi River to I-55 and I-255 from I-55 to the County: 55 350 0 539 0 Engineering: IS 270 Route: Mississippi River. Job No.: 613481 R/W: 0 39.46 MPO: Y Length: 2,842 0 Construction: Fund Cat: Taking Care Of System AC-State: 3.358 State: Local: 0 0 FFOS: 0 Awd Date: 2023 Anticipated Fed Cat: NHPP Sec Cat: **Routine Maintenance** Payments: 0 TIP#: Let With: **Future Cost: 0** Estimate Total: **3,786** Pavement resurfacing and upgrade pedestrian facilities to comply with the ADA County: St. Louis City 26 Engineering: 23 77 0 0 MO 367 Transition Plan from Halls Ferry Circle to I-70. Route: 6S3279 R/W: 25 Job No.: 0 2.16 MPO: Y Length: Construction: 696 AC-State: Fund Cat: Taking Care Of System 657 164 State: Local: FFOS: 0 0 0 Anticipated Fed Cat: Sec Cat: **Preventive Maint** Awd Date: Fall 22 STBG Payments: 0 TIP#: Let With: Future Cost: **0** Estimate Total: St. Louis City Bridge rehabilitation on Cole Street Viaduct bridge. Project involves bridge L0815. County: 41 86 0 0 Engineering: Route: IS 44 0 613536 R/W: 0 Job No.: 0.49 MPO: Y Length: Construction: 1.018 Fund Cat: Taking Care Of System Fed: 1.030 State: 115 Local: FFOS: 0 0 0 Anticipated Fed Cat: Sec Cat: Rehab And Reconst Awd Date: Fall 22 NHFP 0 Payments: TIP #: Let With: 6I3540 Future Cost: 0 Estimate Total: 1,145

^{*} Subject to the approval of the Transportation Improvement Program by the governing Metropolitan Planning Organization.





P.O. Box 270 Jefferson City, MO 65102

Construction contingency applied to construction cost in the year the project is awarded. Three percent project growth factor compounded annually is applied to right-of-way and construction costs in program years 2, 3, 4, and 5. STATE FISCAL YEAR PROJECT BUDGETING No inflation is applied to the Funding From Other Sources (FFOS) or Payments. 7/2021- 7/2022-7/2023- 7/2024-Engineering includes PE costs, CE costs and R/W incidentals. 6/2022 **Prior Prog** 6/2023 6/2024 6/2025 6/2026 County: St. Louis City Bridge replacements at various locations over I-44 from Holmes Avenue to Shrewsbury Engineering: 11 100 400 700 710 2,116 **IS 44** Avenue and Macklind Avenue to Nebraska Avenue. Project involves bridges A2322, Route: Job No.: 6S3443 A3263, A2257, A1736, A1732, A1730, A2092, A1726, A1721, A1720, A1725 and A1729. R/W: 273 Length: 6.59 MPO: Y Construction: 0 0 33,923 Fund Cat: Taking Care Of System Fed: **30.577** State: 7,645 Local: FFOS: 0 A 0 Sec Cat: Rehab And Reconst Awd Date: 2026 Anticipated Fed Cat: NHPP Payments: O TIP #: Let With: Future Cost: 0 Estimate Total: 38,233 St. Louis City Bridge rehabilitation from Virginia Avenue to Broadway Street. Project involves bridges County: Engineering: 1,853 1,155 0 0 0 A1079, A1080, A1082, A1083, A1084, A1085 and A1086. Route: IS 55 613149 25 Job No.: 0.78 MPO: Y Length: Construction: 13,421 0 Fund Cat: Taking Care Of System Fed: 13,118 State: 1,458 Local FFOS: Sec Cat: Preventive Maint Awd Date: Fall 21 Anticipated Fed Cat: NHFP O Payments: TIP #: Let With: 6I3187 Future Cost: 0 Estimate Total: 16.454 County: St. Louis City Pavement rehabilitation, upgrade guardrail and upgrade pedestrian facilities to comply 15 0 1,101 1,239 0 Engineering: IS 55 with the ADA Transition Plan from Lindbergh Boulevard to I-44. Route: Job No.: 613427 R/W: 25 0 11.03 MPO: Y Length: 14,286 0 Construction: Fund Cat: Taking Care Of System Fed: 14.985 State: 1.666 Local: 0 0 FFOS: 0 Awd Date: Fall 22 Anticipated Fed Cat: **NHPP** Sec Cat: Rehab And Reconst Payments: TIP #: Future Cost: Let With: **0** Estimate Total: **16,666** Bridge rehabilitation at Poplar Street double deck bridge, Project involves bridge A1501. County: St. Louis City 70 Engineering: 146 0 0 IS 64 Route: 613540 Job No.: R/W: 0 Length: 1.49 MPO: Y Construction: 1,739 Fund Cat: Taking Care Of System Fed: 1,759 State: 196 Local: FFOS: 0 0 Sec Cat: Rehab And Reconst Awd Date: Fall 22 Anticipated Fed Cat: NHPP Payments: 0 TIP#: Let With: 6I3536 Future Cost: 0 Estimate Total: 1.955 St. Louis City Payback for 610984 and 6U1086 to construct new Mississippi River Bridge, Payment of County: 0 0 0 Engineering: Route: IS 70 \$11.939 million per year from 2011 to 2025. Project involves bridge A6500. 6I0984Z R/W: Job No.: 0.76 MPO: Y Length: Construction: Fund Cat: Flexible & Other State: 47,755 Local: FFOS: 0 **System Expansion** Awd Date: Anticipated Fed Cat: State 103,017 11.939 11,939 11,939 11,938 Payments: TIP #: **3479Z-11** Let With: Future Cost: 0 Estimate Total: 150.772

^{*} Subject to the approval of the Transportation Improvement Program by the governing Metropolitan Planning Organization.





P.O. Box 270 Jefferson City, MO 65102

Construction contingency applied to construction cost in the year the project is awarded. Three percent project growth factor compounded annually is applied to right-of-way and construction costs in program years 2, 3, 4, and 5. STATE FISCAL YEAR PROJECT BUDGETING No inflation is applied to the Funding From Other Sources (FFOS) or Payments. 7/2021- 7/2022- 7/2023- 7/2024- 7/2025-Engineering includes PE costs, CE costs and R/W incidentals. 6/2022 6/2023 6/2024 6/2025 6/2026 **Prior Prog** County: St. Louis City Pavement resurfacing, upgrade guardrail and upgrade pedestrian facilities to comply with Engineering: 20 247 0 0 IS 70 the ADA Transition Plan from Branch Street to Biddle Street and Biddle Street under Route: Job No.: 613424 I-44. R/W: 10 Length: 1.48 MPO: Y Construction: 2,083 0 0 Fund Cat: Taking Care Of System 233 Fed: **2.107** State: Local: FFOS: 0 0 0 Sec Cat: Thin Lift Overlay Awd Date: Fall 21 Anticipated Fed Cat: NHPP Payments: 0 TIP#: Let With: Future Cost: 0 Estimate Total: 2,360 St. Louis City Replace structural signs from Warren County line to Mississippi River. \$2,232,000 County: Engineering: 750 162 0 0 0 Route: IS 70 **District Operation funds.** 613463 R/W: Job No.: 46.72 MPO: Y Length: Construction: 2,232 Fund Cat: Taking Care Of System AC-State: 2,155 State: 239 Local FFOS: 2,232 **Routine Maintenance** Awd Date: Winter 22 Anticipated Fed Cat: NHPP Payments: 0 TIP#: Let With: Future Cost: 0 Estimate Total: 3.144 County: St. Louis City Bridge washing on I-70 and Rte. 364. Project involves bridges A5585 and A6500. \$73,000 0 49 0 0 Engineering: IS 70 Route: IDOT funds. Job No.: 613541 R/W: 1.05 MPO: Y Length: 286 0 Construction: Fund Cat: Taking Care Of System State: Local: 73 73 0 0 0 FFOS: Anticipated Fed Cat: NHPP Sec Cat: **Routine Maintenance** Awd Date: Spring 22 0 Payments: 0 335 TIP#: Let With: Future Cost: **0** Estimate Total: Bridge washing at various locations in the St. Louis District. Project involves bridges County: St. Louis City Engineering: 1 1 1 14 IS 70 A1850, A4936, A5585 and A6500. \$127,500 IDOT funds. Route: 613662 R/W: Job No.: Length: 2.37 MPO: Y Construction: 440 Fund Cat: Taking Care Of System Fed: 359 State: 11 Local: 128 FFOS: 0 0 0 128 Sec Cat: **Routine Maintenance** Awd Date: 2026 Anticipated Fed Cat: **NHPP** Payments: 0 TIP#: Let With: Future Cost: **0** Estimate Total: St. Louis City Payment to IDOT for deck sealing on the Martin Luther King Bridge. Project involves County: 0 1 0 Engineering: Route: MO 799 bridge A4856. 6S3531 R/W: Job No.: 0.36 MPO: Y Length: Construction: Fund Cat: Taking Care Of System Local: FFOS: 0 0 0 Anticipated Fed Cat: Sec Cat: Preventive Maint Awd Date: N/A NHPP 0 85 Payments: TIP #: Let With: Future Cost: 0 Estimate Total:

^{*} Subject to the approval of the Transportation Improvement Program by the governing Metropolitan Planning Organization.





P.O. Box 270 Jefferson City, MO 65102

Construction contingency applied to construction cost in the year the project is awarded. Three percent project growth factor compounded annually is applied to right-of-way and construction costs in program years 2, 3, 4, and 5. STATE FISCAL YEAR PROJECT BUDGETING No inflation is applied to the Funding From Other Sources (FFOS) or Payments. 7/2021- 7/2022- 7/2023- 7/2024- 7/2025-Engineering includes PE costs, CE costs and R/W incidentals. 6/2022 6/2023 6/2024 6/2025 6/2026 **Prior Prog** St. Louis City Bridge rehabilitation between I-70 and Hall Street. Project involves bridge A7165. County: 25 60 0 Engineering: CST ADELAIDE Route: AVE R/W: 6S3429B Job No.: Construction: 587 0 0 0.57 MPO: Y Length: Fund Cat: Statewide Interstate And Major Bridge 129 Fed: 518 State: Local: FFOS: A 0 0 0 Rehab And Reconst Awd Date: Fall 21 Anticipated Fed Cat: NHPP Sec Cat: Payments: 0 TIP #: Let With: 6S3429 0 Estimate Total: Future Cost: St. Louis City Bridge replacement over I-44. Project involves bridge A0134. County: Engineering: 525 412 0 0 0 CST BROADWAY Route: 6S3272 115 Job No.: 0.23 MPO: Y Length: Construction: 6.015 0 Fund Cat: Taking Care Of System FFOS: 0 NHPP Sec Cat: Rehab And Reconst Awd Date: Fall 21 Anticipated Fed Cat: 0 Payments: TIP #: Let With: Future Cost: 0 Estimate Total: St. Louis City Pavement resurfacing from Adelaide Avenue to west of Riverview Drive and Hall Street County: 185 0 185 507 0 Engineering: RT H Route: intersection. Job No.: 6S3278 R/W: 0 3.54 MPO: Y Length: 5,839 0 Construction: Fund Cat: Taking Care Of System State: 1.306 Local: 0 FFOS: 0 0 Awd Date: 2023 Anticipated Fed Cat: **NHPP** Sec Cat: **Preventive Maint** Payments: TIP#: Let With: **Future Cost: 0** Estimate Total: **6,716** St. Louis City Signal replacements at various locations in St. Louis City and St. Louis County. County: Engineering: 16 240 0 0 RP IS64E TO 14TH Route: ST R/W: 15 613576 Job No.: Construction: 1,607 0.24 MPO: Y Length: Taking Care Of System Fed: 1.503 State: 375 Fund Cat: Local: FFOS: 0 0 0 Awd Date: 2023 NHPP **Routine Maintenance** Anticipated Fed Cat: Sec Cat: Payments: 0 Let With: TIP #: Future Cost: **0** Estimate Total: St. Louis City Rebuild Express Lane off ramp to Broadway. Project involves bridge A0134. County: 220 0 0 0 Engineering: RP RV70E TO Route: **BROADWAY** R/W: Job No.: 6S3638 Construction: 1,319 MPO: Y 0.12 Length: Fund Cat: Taking Care Of System AC-State: 1.231 308 Local: FFOS: 0 0 0 0 **STBG** Sec Cat: Rehab And Reconst Awd Date: Fall 21 Anticipated Fed Cat: 0 Payments: TIP #: Let With: Future Cost: **0** Estimate Total:

^{*} Subject to the approval of the Transportation Improvement Program by the governing Metropolitan Planning Organization.





P.O. Box 270 Jefferson City, MO 65102

Construction contingency applied to construction cost in the year the project is awarded. Three percent project growth factor compounded annually is applied to right-of-way and construction costs in program years 2, 3, 4, and 5. STATE FISCAL YEAR PROJECT BUDGETING No inflation is applied to the Funding From Other Sources (FFOS) or Payments. 7/2021- 7/2022- 7/2023- 7/2024- 7/2025-Engineering includes PE costs, CE costs and R/W incidentals. 6/2022 6/2023 6/2024 6/2025 6/2026 **Prior Prog** St. Louis City Bridge rehabilitation and pavement repairs at various overpasses on I-70 between North County: Engineering: 90 199 0 CST WEST Hanley Road and Madison St. in St. Louis City and County. Project involves bridges Route: FLORISSANT AVE A6234, A5976, A6204, A6206, A5984, A5986, A6205, A5960, A6238, A6239, A0141, A0139, R/W: 6S3429 A6167 and A6168. Job No.: 2,098 Construction: 0 0 0.53 MPO: Y Length: Fund Cat: Taking Care Of System Fed: 1.837 460 State: Local: FFOS: 0 0 0 Sec Cat: Rehab And Reconst Awd Date: Fall 21 Anticipated Fed Cat: NHPP Payments: 0 TIP #: Let With: 6S3429B 0 Estimate Total: 2.38' Future Cost: Various Payback beginning in SFY 2008 for Safe and Sound bridges in the St. Louis District. County: Engineering: 0 0 0 Route: Various 5B0800U 30 Job No.: 0.00 MPO: Y Length: Construction: 0 Fund Cat: Taking Care Of System FFOS: 30 Rehab And Reconst Awd Date: Anticipated Fed Cat: 14,208 1,310 1,310 1,310 1,310 1,310 Payments: TIP #: 4772-08 Let With: Future Cost: 5.001 - 10.000 Estimate Total: 20.788 Various Upgrade Intelligent Transportation System (ITS) dynamic message signs at various County: 5 60 59 0 Engineering: locations in the St Louis District. Route: Various Job No.: 613644 R/W: 0 0 0.00 MPO: Y Length: 833 0 0 Construction: Fund Cat: Taking Care Of System AC-State: State: Local: 0 0 FFOS: 0 Awd Date: 2024 Anticipated Fed Cat: **STBG Systems Operations** Sec Cat: Payments: Future Cost: TIP#: Let With: **0** Estimate Total: Upgrade Intelligent Transportation System (ITS) for CCTV, DMS and intersection County: Various Engineering: 5 60 58 0 Various detection at various routes in the St. Louis District. Route: Job No.: 613645 R/W: 0 0 0.00 MPO: Y Length: Construction: 812 AC-State: Fund Cat: Taking Care Of System 748 187 State: Local: FFOS: 0 0 Sec Cat: **Systems Operations** Awd Date: 2024 Anticipated Fed Cat: **STBG** Payments: 0 Let With: TIP #: Future Cost: **0** Estimate Total: Various Replace pavement markers at various locations in the St. Louis District. County: 40 45 0 0 Engineering: Route: Various 0 613659 R/W: 0 Job No.: 0.00 MPO: Y Length: Construction: 525 Fund Cat: Taking Care Of System AC-State: 488 State: 122 Local: FFOS: 0 0 0 Sec Cat: **Routine Maintenance** Awd Date: 2023 Anticipated Fed Cat: NHPP 0 Payments: TIP #: Let With: Future Cost: 0 Estimate Total:

^{*} Subject to the approval of the Transportation Improvement Program by the governing Metropolitan Planning Organization.





TIP #:

Let With:

2022-2026 Highway and Bridge Construction Schedule

P.O. Box 270 Jefferson City, MO 65102

Construction contingency applied to construction cost in the year the project is awarded. Three percent project growth factor compounded annually is applied to right-of-way and construction costs in program years 2, 3, 4, and 5. No inflation is applied to the Funding From Other Sources (FFOS) or Payments.

STATE FISCAL YEAR PROJECT BUDGETING 7/2021- 7/2022- 7/2023- 7/2024- 7/2025-Engineering includes PE costs, CE costs and R/W incidentals. 6/2022 6/2023 6/2024 6/2025 6/2026 Prior Prog. County: Various Payment to St. Charles County for engineering services contract for regional ITS Data Engineering: 0 Various Sharing Initiative and Phase 1 of data exchange between MoDOT and St. Charles County. Route: Job No.: 6P3221 R/W: Length: 0.00 MPO: Y Construction: 150 0 Fund Cat: Flexible & Other Fed: State: **151** Local: FFOS: 0 0 0 Sec Cat: **Systems Operations** Awd Date: N/A Anticipated Fed Cat: State Payments: 0 TIP #: Let With: Future Cost: 0 Estimate Total: Various Job Order Contracting for asphalt pavement improvements at various major route County: Engineering: 0 93 0 Route: Various locations in the St. Louis District. 6P3332 0 0 Job No.: 0.00 MPO: Y Length: Construction: 0 2,546 Fund Cat: Taking Care Of System AC-State: 2,111 State: 528 Local FFOS: **Routine Maintenance** Awd Date: 2024 Anticipated Fed Cat: STBG 0 Payments: TIP #: Let With: Future Cost: 0 Estimate Total: 2.639 Various Job Order Contracting for concrete pavement improvements at various major route County: 0 71 0 0 Engineering: Route: Various locations in the St. Louis District. Job No.: 6P3334 R/W: 0.00 MPO: Y Length: 2,100 0 Construction: Fund Cat: Taking Care Of System AC-State: 1.737 State: Local: 0 0 0 FFOS: Awd Date: Anticipated Fed Cat: **STBG** Sec Cat: **Routine Maintenance** Spring 22 Payments: TIP#: Let With: Future Cost: 0 Estimate Total: 2,177 Job Order Contracting for bridge repairs at various major route locations in the St. Louis County: Various 0 0 Engineering: 160 0 Various District. Route: 6P3428 R/W: Job No.: 0 Length: 0.00 MPO: Y Construction: 2,266 AC-State: 1,941 Fund Cat: Taking Care Of System 485 State: Local: FFOS: 0 0 Sec Cat: **Preventive Maint** Awd Date: Fall 22 Anticipated Fed Cat: STBG Payments: 0 TIP#: Let With: Future Cost: **0** Estimate Total: **2.42** Various Job Order Contracting for bridge repairs at various major route locations in the St. Louis County: 0 0 160 Engineering: Route: Various District. 0 0 6P3447 R/W: Job No.: 0.00 MPO: Y Length: Construction: 0 2,404 Fund Cat: Taking Care Of System AC-State: **2.051** State: 513 Local: FFOS: 0 0 0 Anticipated Fed Cat: Sec Cat: Preventive Maint Awd Date: 2025 STBG 0

Future Cost:

TMA Apr-19-2021 Section 4 - 40 **District St. Louis Dollars in Thousands**

0 Estimate Total: 2,565

Payments:

^{*} Subject to the approval of the Transportation Improvement Program by the governing Metropolitan Planning Organization.





P.O. Box 270 Jefferson City, MO 65102

Construction contingency applied to construction cost in the year the project is awarded. Three percent project growth factor compounded annually is applied to right-of-way and construction costs in program years 2, 3, 4, and 5. STATE FISCAL YEAR PROJECT BUDGETING No inflation is applied to the Funding From Other Sources (FFOS) or Payments. 7/2021- 7/2022- 7/2023- 7/2024- 7/2025-Engineering includes PE costs, CE costs and R/W incidentals. 6/2022 6/2023 6/2024 6/2025 6/2026 Prior Prog. County: Various Job Order Contracting for fence repair at various locations in the St. Louis District. 0 37 Engineering: Various Route: Job No.: 6P3448 R/W: Length: 0.00 MPO: Y Construction: 0 477 0 Fund Cat: Taking Care Of System Fed: State: **514** Local: FFOS: 0 0 0 Sec Cat: **Routine Maintenance** Awd Date: 2024 Anticipated Fed Cat: State Payments: 0 TIP#: Let With: Future Cost: **0** Estimate Total: Various Job Order Contracting for fence repair at various locations in the St. Louis District. County: Engineering: 37 0 0 0 Route: Various 6P3449 Job No.: 0.00 MPO: Y Length: Construction: 450 0 0 Fund Cat: Taking Care Of System State: 487 Fed: Local FFOS: **Routine Maintenance** Awd Date: Spring 22 Anticipated Fed Catal 0 Payments: TIP #: Let With: Future Cost: 0 Estimate Total: 488 Various Job Order Contracting for guard cable repair at various locations in the St. Louis County: 0 68 0 Engineering: Route: Various District. Job No.: 6P3450 R/W: 0 0 0.00 MPO: Y Length: 955 0 0 Construction: Fund Cat: Taking Care Of System AC-State: State: Local: 0 0 FFOS: 0 Awd Date: 2024 Anticipated Fed Cat: STBG Sec Cat: **Routine Maintenance** Payments: 0 TIP#: Let With: Future Cost: 0 Estimate Total: 1,024 Job Order Contracting for guard cable repair at various locations in the St. Louis County: Various 68 0 Engineering: 0 0 Various District. Route: 6P3451 R/W: Job No.: Length: 0.00 MPO: Y Construction: 900 AC-State: Fund Cat: Taking Care Of System 774 State: 194 Local: FFOS: 0 0 Sec Cat: **Routine Maintenance** Awd Date: Spring 22 Anticipated Fed Cat: **STBG** Payments: 0 TIP#: Let With: Future Cost: **0** Estimate Total: Various Job Order Contracting for guardrail repair at various locations in St. Louis City and St. County: 1 250 0 0 Engineering: Route: Various Louis County. 6P3453 R/W: 0 Job No.: 0.00 MPO: Y Length: Construction: 3,605 Fund Cat: Taking Care Of System AC-State: **3.085** State: 771 Local: FFOS: 0 0 0 Sec Cat: **Routine Maintenance** Awd Date: 2023 Anticipated Fed Cat: STBG 0 Payments: TIP #: Let With: Future Cost: 0 Estimate Total: 3,858

^{*} Subject to the approval of the Transportation Improvement Program by the governing Metropolitan Planning Organization.





P.O. Box 270 Jefferson City, MO 65102

Construction contingency applied to construction cost in the year the project is awarded. Three percent project growth factor compounded annually is applied to right-of-way and construction costs in program years 2, 3, 4, and 5. STATE FISCAL YEAR PROJECT BUDGETING No inflation is applied to the Funding From Other Sources (FFOS) or Payments. 7/2021- 7/2022- 7/2023- 7/2024- 7/2025-Engineering includes PE costs, CE costs and R/W incidentals. 6/2022 6/2023 6/2024 6/2025 6/2026 Prior Prog. County: Various Job Order Contracting for concrete pavement improvements at various major route 152 Engineering: Various locations in the St. Louis District. Route: Job No.: 6P3454 R/W: Length: 0.00 MPO: Y Construction: 0 2,228 0 Fund Cat: Taking Care Of System AC-State: 1.906 State: **476** Local: FFOS: 0 A 0 Sec Cat: **Routine Maintenance** Awd Date: 2024 Anticipated Fed Cat: STBG Payments: TIP#: Let With: Future Cost: 0 Estimate Total: 2,388 Various Job Order Contracting for asphalt pavement improvements at various major route County: Engineering: 173 0 0 0 Route: various locations in the St. Louis District. 6P3455 R/W: Job No.: 0.00 MPO: Y Length: Construction: 2,400 0 Fund Cat: Taking Care Of System AC-State: 2,058 State: 515 Local FFOS: **Routine Maintenance** Awd Date: Spring 22 Anticipated Fed Cat: 0 Payments: TIP #: Let With: Future Cost: 0 Estimate Total: Various Job Order Contracting for guardrail repair at various locations in St. Charles County. County: 0 61 0 Engineering: Route: Various Job No.: 6P3457 R/W: 0 0.00 MPO: Y Length: 824 0 Construction: Fund Cat: Taking Care Of System AC-State: State: Local: 0 0 FFOS: 0 Awd Date: 2023 Anticipated Fed Cat: **STBG** Sec Cat: **Routine Maintenance** Payments: 0 0 Future Cost: TIP#: Let With: **0** Estimate Total: Job Order Contracting for guardrail repair at various locations in St. Charles County. County: Various 0 Engineering: 0 61 Various Route: 6P3459 R/W: Job No.: Length: 0.00 MPO: Y Construction: 874 AC-State: Fund Cat: Taking Care Of System 748 187 State: Local: FFOS: 0 0 0 Sec Cat: **Routine Maintenance** Awd Date: 2025 Anticipated Fed Cat: **STBG** Payments: 0 TIP#: Let With: Future Cost: **0** Estimate Total: Various Job Order Contracting for guardrail repair at various locations in Franklin and Jefferson County: 61 0 0 Engineering: Route: Various Counties. 6P3460 R/W: 0 Job No.: 0.00 MPO: Y Length: Construction: 824 Fund Cat: Taking Care Of System AC-State: 708 State: 177 Local: FFOS: 0 0 0 Sec Cat: **Routine Maintenance** Awd Date: 2023 Anticipated Fed Cat: STBG 0 Payments: TIP #: Let With: Future Cost: 0 Estimate Total:

^{*} Subject to the approval of the Transportation Improvement Program by the governing Metropolitan Planning Organization.





P.O. Box 270 Jefferson City, MO 65102

Construction contingency applied to construction cost in the year the project is awarded. Three percent project growth factor compounded annually is applied to right-of-way and construction costs in program years 2, 3, 4, and 5. STATE FISCAL YEAR PROJECT BUDGETING No inflation is applied to the Funding From Other Sources (FFOS) or Payments. 7/2021- 7/2022- 7/2023- 7/2024- 7/2025-Engineering includes PE costs, CE costs and R/W incidentals. 6/2022 6/2023 6/2024 6/2025 6/2026 Prior Prog. County: Various Job Order Contracting for guardrail repair at various locations in Franklin and Jefferson Engineering: 0 0 61 Various Route: Job No.: 6P3462 R/W: Length: 0.00 MPO: Y Construction: 0 874 Fund Cat: Taking Care Of System AC-State: 748 State: 187 Local: FFOS: 0 0 0 Sec Cat: **Routine Maintenance** Awd Date: 2025 Anticipated Fed Cat: STBG Payments: 0 TIP#: Let With: Future Cost: **0** Estimate Total: Various On-call work zone enforcement at various locations in the St. Louis District. \$750,000 County: Engineering: 0 0 0 Route: Various Open Container funds. 6P3465 R/W: Job No.: 0.00 MPO: Y Length: Construction: 0 0 Fund Cat: Safety Local FFOS: 750 Sec Cat: Urban Safety Awd Date: Anticipated Fed Cat: STBG 1,000 0 Payments: TIP#: Let With: Future Cost: 0 Estimate Total: 1.002 Various Upgrade signage and signals at various locations in the St. Louis District. \$125,000 Open County: 0 0 19 0 Engineering: Route: Various Container funds. Job No.: 6P3478 R/W: 0.00 MPO: Y Length: 125 0 Construction: Fund Cat: Safety State: Local: 0 0 0 FFOS: 125 Fall 21 Anticipated Fed Cat: Sec Cat: Awd Date: Safety Safety Payments: TIP#: Let With: Future Cost: **0** Estimate Total: Safety improvements on various locations in the St. Louis District. Potential Design-Build County: Various 290 Engineering: 500 1,463 0 Various project. \$9,391,000 Open Container funds. Route: 6P3496 R/W: 52 Job No.: Length: 0.00 MPO: Y Construction: 21,072 Fed: 20,779 Fund Cat: Safety State: **2,308** Local: FFOS: 9,391 0 Sec Cat: Safety Awd Date: 2023 Anticipated Fed Cat: Safety Payments: 0 TIP#: Let With: Future Cost: 0 Estimate Total: 23.37 Various Upgrade pedestrian facilities to comply with the ADA Transition Plan throughout the St. County: 300 401 880 0 Engineering: Route: Various Louis District. 6P3510B R/W: 1.030 0 Job No.: 0.00 MPO: Y Length: Construction: 9,548 Fund Cat: Taking Care Of System AC-State: **9.727** State: 2.432 Local: FFOS: 0 0 0 Anticipated Fed Cat: Sec Cat: N- Ada Trans Awd Date: 2024 STBG 0 Payments: TIP #: Let With: Future Cost: 0 Estimate Total: 12,159

^{*} Subject to the approval of the Transportation Improvement Program by the governing Metropolitan Planning Organization.





P.O. Box 270 Jefferson City, MO 65102

Construction contingency applied to construction cost in the year the project is awarded. Three percent project growth factor compounded annually is applied to right-of-way and construction costs in program years 2, 3, 4, and 5. STATE FISCAL YEAR PROJECT BUDGETING No inflation is applied to the Funding From Other Sources (FFOS) or Payments. 7/2021- 7/2022- 7/2023- 7/2024- 7/2025-Engineering includes PE costs, CE costs and R/W incidentals. 6/2022 6/2023 6/2024 6/2025 6/2026 Prior Prog. County: Various Signal optimizations at various locations in the St. Louis District. \$568,000 Congestion Engineering: 0 Various Mitigation and Air Quality Improvement Program funds. Route: Job No.: 6P3511 R/W: Length: 0.00 MPO: Y Construction: 710 0 Fund Cat: Taking Care Of System 569 **142** Local: State: FFOS: 568 0 0 0 Sec Cat: **Systems Operations** Awd Date: N/A Anticipated Fed Cat: C.M.A.Q. Payments: 0 TIP#: Let With: 0 Estimate Total: Future Cost: Various On-call work zone enforcement at various locations in the St. Louis District. County: Engineering: 1 0 0 Route: Various 6P3577 Job No.: 0.00 MPO: Y Length: Construction: 0 Fund Cat: Safety Local FFOS: Sec Cat: Urban Safety Awd Date: Anticipated Fed Cat: 1,000 Payments: TIP #: Let With: Future Cost: 0 Estimate Total: Various Job Order Contracting for guardrail repair at various locations in St. Louis City and St. County: 250 1 1 Engineering: Route: Various Louis County. Job No.: 6P3639 R/W: 0 0 0.00 MPO: Y Length: 3,825 0 Construction: Fund Cat: Taking Care Of System AC-State: 3.263 State: Local: 0 0 FFOS: 0 Awd Date: 2025 Anticipated Fed Cat: STBG Sec Cat: **Routine Maintenance** Payments: 0 TIP#: Let With: **Future Cost:** 0 Estimate Total: 4,078 On-call work zone enforcement at various locations in the St. Louis District. County: Various Engineering: 1 1 0 Various Route: 6P3641 R/W: Job No.: Length: 0.00 MPO: Y Construction: Fund Cat: Safety Local: FFOS: 0 0 Sec Cat: **Urban Safety** Awd Date: Anticipated Fed Cat: Safety Payments: 0 1,000 TIP#: Let With: Future Cost: 0 Estimate Total: 1.003 Various On-call work zone enforcement at various locations in the St. Louis District. County: 1 1 Engineering: Route: Various 6P3642 R/W: Job No.: 0.00 MPO: Y Length: Construction: Fund Cat: Safety Local: FFOS: 0 0 Anticipated Fed Cat: Sec Cat: Urban Safety Awd Date: Safety 0 1,000 Payments: TIP #: Let With: Future Cost: 0 Estimate Total: 1,004

^{*} Subject to the approval of the Transportation Improvement Program by the governing Metropolitan Planning Organization.





P.O. Box 270 Jefferson City, MO 65102

Construction contingency applied to construction cost in the year the project is awarded. Three percent project growth factor compounded annually is applied to right-of-way and construction costs in program years 2, 3, 4, and 5. STATE FISCAL YEAR PROJECT BUDGETING No inflation is applied to the Funding From Other Sources (FFOS) or Payments. 7/2021- 7/2022-7/2023- 7/2024- 7/2025-Engineering includes PE costs, CE costs and R/W incidentals. 6/2022 6/2025 6/2026 Prior Prog. 6/2023 6/2024 County: Various Upgrade striping and signage for wrong way countermeasures at various locations in the Engineering: 10 10 59 Various St. Louis District. Route: Job No.: 6P3643 R/W: Length: 0.00 MPO: Y Construction: 0 530 0 Fund Cat: Safety Fed: 548 State: 61 Local: FFOS: 0 0 0 Sec Cat: **Urban Safety** Awd Date: 2024 Anticipated Fed Cat: Safety Payments: 0 TIP #: Let With: Future Cost: 0 Estimate Total: Various Emergency response operations and staffing in the St. Louis District. County: Engineering: 1 1 1 Route: Various 6Q2025B Job No.: 0.00MPO: Y Length: Construction: 0 0 Fund Cat: Taking Care Of System Local FFOS: 0 **Systems Operations** Awd Date: Anticipated Fed Cat: STBG 0 2,850 Payments: TIP #: Let With: Future Cost: 0 Estimate Total: 2.854 Various Intelligent Transportation System (ITS) operations, MoDOT staff, equipment County: 1 1 Engineering: maintenance and Transportation Management Center (TMC) operations at the TMC Various Route: Job No.: 6Q2025C building in the St. Louis District. R/W: 0 0.00 MPO: Y Length: 0 0 Construction: Fund Cat: Taking Care Of System Local: 0 0 0 FFOS: Anticipated Fed Cat: STBG Sec Cat: **Systems Operations** Awd Date: N/A 800 Payments: 0 TIP#: Future Cost: 804 Let With: **0** Estimate Total: Intelligent Transportation System (ITS) operations, contract staffing and professional County: Various Engineering: 1 1 1 services at the TMC building. Route: various 6Q2025D R/W: Job No.: Length: 0.00 MPO: Y Construction: Fund Cat: Taking Care Of System Local: FFOS: 0 0 Sec Cat: **Systems Operations** Awd Date: N/A Anticipated Fed Cat: STBG 3,250 Payments: 0 Let With: TIP #: Future Cost: 0 Estimate Total: 3.254 Various Intelligent Transportation System (ITS) asset management maintenance and operations at County: 1 1 78 Engineering: various locations in the St. Louis District. Route: Various 0 0 6Q2025E R/W: Job No.: 0.00 MPO: Y Length: Construction: 1,311 Fund Cat: Taking Care Of System AC-State: 1.115 State: 277 Local: FFOS: 0 0 0 Sec Cat: **Systems Operations** Awd Date: 2025 Anticipated Fed Cat: STBG 0 Payments: TIP #: Let With: Future Cost: 0 Estimate Total: 1,392

^{*} Subject to the approval of the Transportation Improvement Program by the governing Metropolitan Planning Organization.





P.O. Box 270 Jefferson City, MO 65102

Construction contingency applied to construction cost in the year the project is awarded. Three percent project growth factor compounded annually is applied to right-of-way and construction costs in program years 2, 3, 4, and 5. STATE FISCAL YEAR PROJECT BUDGETING No inflation is applied to the Funding From Other Sources (FFOS) or Payments. 7/2021- 7/2022- 7/2023- 7/2024- 7/2025-Engineering includes PE costs, CE costs and R/W incidentals. 6/2022 6/2023 6/2024 6/2025 6/2026 Prior Prog. County: Various Intelligent Transportation System(ITS) system preservation, repairs and upgrades Engineering: Various throughout the St. Louis District. Route: Job No.: 6Q2025F R/W: Length: 0.00 MPO: Y Construction: 0 Fund Cat: Taking Care Of System Local: FFOS: 0 0 0 Sec Cat: **Systems Operations** Awd Date: N/A Anticipated Fed Cat: STBG 950 Payments: 0 TIP#: Let With: **0** Estimate Total: Future Cost: Various Advanced Traffic Management System (ATMS) maintenance contract throughout the St. County: Engineering: 1 1 1 Route: Various Louis District. 6Q2025G R/W: Job No.: 0 0.00 MPO: Y Length: Construction: 0 0 Fund Cat: Taking Care Of System Local FFOS: 0 **Systems Operations** Awd Date: Anticipated Fed Cat: STBG Payments: 0 450 TIP #: Let With: Future Cost: 0 Estimate Total: Various County: Emergency response operations and staffing in the St. Louis District. 1 1 1 Engineering: Route: Various Job No.: 6Q2026B R/W: 0 0.00 MPO: Y Length: 0 0 Construction: Fund Cat: Taking Care Of System Local: 0 0 0 FFOS: Anticipated Fed Cat: STBG Sec Cat: **Systems Operations** Awd Date: 2,850 Payments: 0 TIP#: **Future Cost:** 0 Estimate Total: 2,855 Let With: Intelligent Transportation System (ITS) operations, MoDOT staff, equipment County: Various Engineering: 1 1 1 Various maintenance and Transportation Management Center (TMC) operations at the TMC Route: 6Q2026C R/W: Job No.: building in the St. Louis District. Length: 0.00 MPO: Y Construction: Fund Cat: Taking Care Of System Local: FFOS: 0 0 0 Sec Cat: **Systems Operations** Awd Date: N/A Anticipated Fed Cat: STBG 800 Payments: 0 TIP#: Let With: Future Cost: **0** Estimate Total: Various Intelligent Transportation System (ITS) operations, contract staffing and professional County: 1 1 1 Engineering: Route: Various services at the TMC building. 6Q2026D R/W: 0 Job No.: 0.00 MPO: Y Length: Construction: Fund Cat: Taking Care Of System 650 Local: FFOS: 0 0 Anticipated Fed Cat: Sec Cat: Systems Operations Awd Date: N/A STBG 0 3,250 Payments: TIP #: Let With: Future Cost: 0 Estimate Total: 3,255

^{*} Subject to the approval of the Transportation Improvement Program by the governing Metropolitan Planning Organization.





P.O. Box 270 Jefferson City, MO 65102

Construction contingency applied to construction cost in the year the project is awarded. Three percent project growth factor compounded annually is applied to right-of-way and construction costs in program years 2, 3, 4, and 5. STATE FISCAL YEAR PROJECT BUDGETING No inflation is applied to the Funding From Other Sources (FFOS) or Payments. 7/2021- 7/2022- 7/2023- 7/2024- 7/2025-Engineering includes PE costs, CE costs and R/W incidentals. 6/2022 6/2023 6/2024 6/2025 6/2026 Prior Prog. County: Various Intelligent Transportation System (ITS) asset management maintenance and operations at Engineering: Various various locations in the St. Louis District. Route: Job No.: 6Q2026E R/W: Length: 0.00 MPO: Y Construction: 0 Fund Cat: Taking Care Of System 255 Local: FFOS: 0 0 0 Sec Cat: **Systems Operations** Awd Date: N/A Anticipated Fed Cat: STBG Payments: 0 0 1,200 TIP#: Let With: 0 Estimate Total: 1,282 Future Cost: Various Intelligent Transportation System (ITS) system preservation, repairs and upgrades County: Engineering: 1 1 1 Route: Various throughout the St Louis District. 6Q2026F R/W: Job No.: 0.00 MPO: Y Length: Construction: 0 0 Fund Cat: Taking Care Of System Local FFOS: **Systems Operations** Awd Date: Anticipated Fed Cat: STBG Payments: 0 950 TIP #: Let With: Future Cost: 0 Estimate Total: County: Various Advanced Traffic Management System (ATMS) maintenance contract throughout the St. 1 1 Engineering: Route: Various Louis District. Job No.: 6Q2026G R/W: 0.00 MPO: Y Length: 0 Construction: Fund Cat: Taking Care Of System 0 0 0 FFOS: Anticipated Fed Cat: STBG Sec Cat: **Systems Operations** Awd Date: 450 Payments: 0 TIP#: **Future Cost:** Let With: **0** Estimate Total: Emergency response operations and staffing in the St. Louis District. These funds will be County: Various Engineering: 1 1 0 Various transferred to the District Operations budget. Route: 6Q3174B R/W: Job No.: Length: 0.00 MPO: Y Construction: Fund Cat: Taking Care Of System Local: FFOS: 0 0 Anticipated Fed Cat: Sec Cat: **Systems Operations** Awd Date: N/A STBG 2,850 Payments: 0 TIP#: Let With: Future Cost: 0 Estimate Total: 2.855 Various ITS operations, MoDOT Staff, equipment maintenance and Transportation Management County: 1 1 0 Engineering: Route: Various Center (TMC) operations at TMC building. 6Q3174C R/W: Job No.: 0.00 MPO: Y Length: Construction: Fund Cat: Taking Care Of System 160 Local: FFOS: 0 0 0 Sec Cat: Systems Operations Awd Date: N/A Anticipated Fed Cat: STBG 0 800 Payments: TIP #: Let With: Future Cost: 0 Estimate Total:

^{*} Subject to the approval of the Transportation Improvement Program by the governing Metropolitan Planning Organization.





P.O. Box 270 Jefferson City, MO 65102

Construction contingency applied to construction cost in the year the project is awarded. Three percent project growth factor compounded annually is applied to right-of-way and construction costs in program years 2, 3, 4, and 5. STATE FISCAL YEAR PROJECT BUDGETING No inflation is applied to the Funding From Other Sources (FFOS) or Payments. 7/2021- 7/2022- 7/2023- 7/2024- 7/2025-Engineering includes PE costs, CE costs and R/W incidentals. 6/2022 6/2023 6/2024 6/2025 6/2026 Prior Prog. ITS operations, contract staffing and professional services at the Transportation County: Various Engineering: Various Management Center building. Route: Job No.: 6Q3174D R/W: Length: 0.00 MPO: Y Construction: 0 Fund Cat: Taking Care Of System Local: FFOS: 0 0 Sec Cat: **Systems Operations** Awd Date: N/A Anticipated Fed Cat: STBG Payments: 0 3,250 TIP#: Let With: 0 Estimate Total: 3,255 Future Cost: Various ITS asset management maintenance and operations at various locations in the St. Louis County: Engineering: 1 1 0 Route: Various District. 6Q3174E R/W: 0 Job No.: 0.00MPO: Y Length: Construction: 1,273 0 Fund Cat: Taking Care Of System AC-State: 1,021 State: 255 Local FFOS: **Systems Operations** Awd Date: 2024 Anticipated Fed Cat: STBG Payments: 0 TIP #: Let With: Future Cost: 0 Estimate Total: ITS system preservation, repairs and upgrades throughout the St. Louis District. These Various County: 1 1 0 Engineering: Route: Various funds will be transferred to the District Operations budget. Job No.: 6O3174F R/W: 0.00 MPO: Y Length: 0 0 Construction: Fund Cat: Taking Care Of System Local: 0 0 0 FFOS: Anticipated Fed Cat: STBG Sec Cat: **Systems Operations** Awd Date: N/A 950 Payments: 0 Future Cost: TIP#: Let With: **0** Estimate Total: Advanced Traffic Management System (ATMS) maintenance contract throughout St. County: Various Engineering: 1 1 0 Various Louis District. Consultant services for upkeep of ATMS software for Transportation Route: 6Q3174G Management Center and central signal system. R/W: Job No.: Length: 0.00 MPO: Y Construction: Fund Cat: Taking Care Of System 90 Local: FFOS: 0 0 Sec Cat: **Systems Operations** Awd Date: N/A Anticipated Fed Cat: STBG 450 Payments: 0 TIP#: Let With: Future Cost: **0** Estimate Total: Various Transportation Management Center facility operations, key MoDOT staff salaries and County: 0 0 0 Engineering: Route: Various utility payments for ITS network devices in the St. Louis District. 6Q3227C R/W: Job No.: 0.00 MPO: Y Length: Construction: Fund Cat: Taking Care Of System 150 Local: FFOS: 0 0 0 Sec Cat: **Systems Operations** Awd Date: N/A Anticipated Fed Cat: STBG 750 0 Payments: TIP #: Let With: Future Cost: 0 Estimate Total:

^{*} Subject to the approval of the Transportation Improvement Program by the governing Metropolitan Planning Organization.





P.O. Box 270 Jefferson City, MO 65102

Construction contingency applied to construction cost in the year the project is awarded. Three percent project growth factor compounded annually is applied to right-of-way and construction costs in program years 2, 3, 4, and 5. STATE FISCAL YEAR PROJECT BUDGETING No inflation is applied to the Funding From Other Sources (FFOS) or Payments. 7/2021- 7/2022- 7/2023- 7/2024- 7/2025-Engineering includes PE costs, CE costs and R/W incidentals. 6/2022 6/2023 6/2024 6/2025 6/2026 Prior Prog. ITS operations, contract staffing and professional services at the Transportation County: Various Engineering: 0 Various Management Center building. Route: Job No.: 6Q3227D R/W: Length: 0.00 MPO: Y Construction: 0 0 Fund Cat: Taking Care Of System Local: FFOS: 0 0 0 Sec Cat: **Systems Operations** Awd Date: N/A Anticipated Fed Cat: STBG Payments: 3,100 TIP#: Let With: 0 Estimate Total: 3.103 Future Cost: Various ITS asset management maintenance and operations at various locations in the St. Louis County: Engineering: 100 0 0 0 Route: Various district. 6Q3227E R/W: Job No.: 0.00MPO: Y Length: Construction: 1,200 Fund Cat: Taking Care Of System AC-State: 1,040 State: 260 Local FFOS: Fall 21 **Systems Operations** Awd Date: Anticipated Fed Cat: STBG Payments: 0 TIP #: Let With: Future Cost: 0 Estimate Total: County: Various ITS parts and services in the St. Louis District. 0 0 0 Engineering: Route: Various Job No.: 6Q3227F R/W: 0.00 MPO: Y Length: 0 0 Construction: Fund Cat: Taking Care Of System Local: 0 0 0 FFOS: Anticipated Fed Cat: STBG Sec Cat: **Systems Operations** Awd Date: 900 Payments: 0 TIP#: **Future Cost:** Let With: **0** Estimate Total: Advanced Traffic Management System (ATMS) maintenance contract throughout St. County: Various 0 Engineering: 1 0 0 Various Louis District. Consultant services for upkeep of ATMS software for Transportation Route: 6Q3227G Management Center and central signal system. R/W: Job No.: Length: 0.00 MPO: Y Construction: Fund Cat: Taking Care Of System 90 Local: FFOS: 0 0 0 Sec Cat: **Systems Operations** Awd Date: N/A Anticipated Fed Cat: STBG 450 Payments: 0 TIP#: Let With: Future Cost: **0** Estimate Total: Various Emergency response operations and staffing in the St. Louis District. These funds will be County: 1 1 0 0 Engineering: Route: Various transferred to the District Operations Budget. 6Q3386B R/W: Job No.: 0.00 MPO: Y Length: Construction: Fund Cat: Taking Care Of System 570 Local: FFOS: 0 0 0 Sec Cat: Systems Operations Awd Date: N/A Anticipated Fed Cat: STBG 2,850 Payments: TIP #: Let With: Future Cost: 0 Estimate Total: 2,854

 $^{{\}bf *Subject\ to\ the\ approval\ of\ the\ Transportation\ Improvement\ Program\ by\ the\ governing\ Metropolitan\ Planning\ Organization.}$





P.O. Box 270 Jefferson City, MO 65102

Construction contingency applied to construction cost in the year the project is awarded. Three percent project growth factor compounded annually is applied to right-of-way and construction costs in program years 2, 3, 4, and 5. STATE FISCAL YEAR PROJECT BUDGETING No inflation is applied to the Funding From Other Sources (FFOS) or Payments. 7/2021- 7/2022- 7/2023- 7/2024- 7/2025-Engineering includes PE costs, CE costs and R/W incidentals. 6/2022 6/2023 6/2024 6/2025 6/2026 Prior Prog. Transportation Management Center facility operations, key MoDOT staff salaries and County: Various Engineering: Various utility payments for ITS network devices in the St. Louis District. Route: Job No.: 6Q3386C R/W: Length: 0.00 MPO: Y Construction: 0 0 Fund Cat: Taking Care Of System Local: FFOS: 0 0 0 Sec Cat: **Systems Operations** Awd Date: N/A Anticipated Fed Cat: STBG Payments: 800 TIP#: Let With: 0 Estimate Total: Future Cost: Various ITS operations, contract staffing and professional services at the Transportation County: Engineering: 1 0 0 Route: Various Management Center building. 6Q3386D R/W: Job No.: 0.00MPO: Y Length: Construction: 0 Fund Cat: Taking Care Of System Local FFOS: **Systems Operations** Awd Date: Anticipated Fed Cat: STBG Payments: 3,250 TIP #: Let With: Future Cost: 0 Estimate Total: 3.254 Various ITS asset management maintenance and operations at various locations in the St. Louis County: 100 0 0 Engineering: Route: Various District. Job No.: 6Q3386E R/W: 0 0.00 MPO: Y Length: 1,236 0 Construction: Fund Cat: Taking Care Of System AC-State: 1.070 State: Local: 0 0 FFOS: 0 Fall 22 Anticipated Fed Cat: **STBG** Sec Cat: **Systems Operations** Awd Date: Payments: 0 TIP#: **Future Cost: 0** Estimate Total: **1,33**7 Let With: ITS parts and services in the St. Louis District. County: Various 0 Engineering: 1 0 Various Route: 6O3386F R/W: Job No.: Length: 0.00 MPO: Y Construction: Fund Cat: Taking Care Of System Local: FFOS: 0 0 Anticipated Fed Cat: Sec Cat: **Systems Operations** Awd Date: STBG 950 Payments: TIP#: Let With: Future Cost: **0** Estimate Total: Various Advanced Traffic Management System (ATMS) maintenance contract throughout St. County: 1 0 0 Engineering: Route: Various Louis District. Consultant services for upkeep of ATMS software for Traffic Management 6Q3386G R/W: 0 Job No.: Center and central signal system. 0.00 MPO: Y Length: Construction: Fund Cat: Taking Care Of System 90 Local: FFOS: 0 0 0 Anticipated Fed Cat: Sec Cat: Systems Operations Awd Date: N/A STBG 450 Payments: TIP #: Let With: Future Cost: **0** Estimate Total:

^{*} Subject to the approval of the Transportation Improvement Program by the governing Metropolitan Planning Organization.





P.O. Box 270 Jefferson City, MO 65102

Construction contingency applied to construction cost in the year the project is awarded. Three percent project growth factor compounded annually is applied to right-of-way and construction costs in program years 2, 3, 4, and 5. STATE FISCAL YEAR PROJECT BUDGETING No inflation is applied to the Funding From Other Sources (FFOS) or Payments. 7/2021- 7/2022- 7/2023- 7/2024- 7/2025-Engineering includes PE costs, CE costs and R/W incidentals. 6/2022 6/2023 6/2024 6/2025 6/2026 Prior Prog. County: Various ITS asset management and dynamic message signs at various locations around the St. Engineering: 108 0 Various Louis District. Route: Job No.: 603468 R/W: Length: 0.00 MPO: Y Construction: 770 0 0 Fund Cat: Taking Care Of System 702 AC-State: State: 176 Local: FFOS: 0 0 0 Sec Cat: **Systems Operations** Awd Date: Winter 22 Anticipated Fed Cat: STBG Payments: 0 TIP#: Let With: Future Cost: 0 Estimate Total: Various ITS asset management and dynamic message signs at various locations around the St. County: Engineering: 1 154 0 0 Route: Various Louis District. 6Q3470 R/W: 0 Job No.: 0.00MPO: Y Length: Construction: 1.182 0 Fund Cat: Taking Care Of System AC-State: 1,070 State: 267 Local FFOS: 0 Awd Date: **Systems Operations** 2023 Anticipated Fed Cat: STBG Payments: 0 TIP #: Let With: Future Cost: 0 Estimate Total: County: Various ITS asset management and closed circuit television system cameras along various routes 0 0 88 0 Engineering: Route: Various in the St. Louis District. Job No.: 603474 R/W: 0.00 MPO: Y Length: 768 0 Construction: Fund Cat: Taking Care Of System State: Local: 0 0 0 FFOS: 0 Anticipated Fed Cat: **STBG** Sec Cat: **Systems Operations** Awd Date: Winter 22 Payments: 0 TIP#: Future Cost: Let With: **0** Estimate Total: ITS asset management and closed circuit television system cameras along various routes County: Various 0 Engineering: 1 63 0 Various in the St. Louis District. Route: 6Q3475 R/W: Job No.: 0 Length: 0.00MPO: Y Construction: 431 AC-State: Fund Cat: Taking Care Of System 396 State: 99 Local: FFOS: 0 0 0 0 Sec Cat: **Systems Operations** Awd Date: 2023 Anticipated Fed Cat: **STBG** Future Cost: Payments: 0 TIP#: Let With: **0** Estimate Total:

^{*} Subject to the approval of the Transportation Improvement Program by the governing Metropolitan Planning Organization.





P.O. Box 270 Jefferson City, MO 65102

Construction contingency applied to construction cost in the year the project is awarded. Three percent project growth factor compounded annually is applied to right-of-way and construction costs in program years 2, 3, 4, and 5.

No inflation is applied to the Funding From Other Sources (FFOS) or Payments.

Engineering includes PE costs, CE costs and R/W incidentals.

	STATE FISCAL YEAR PROJECT BUDGETING							
	Prior	7/2021-	7/2022-	7/2023-	7/2024-	7/2025-		
	Prog.	6/2022	6/2023	6/2024	6/2025	6/2026		
FFOS:	308	75,260	34,660	18,526	370	128		
Total R/W:	12,289	6,624	10,376	3,040	273	0		
Total Construction:	0	328,103	257,500	426,431	81,488	76,919		
Paybacks:	260,283	36,371	36,735	36,820	34,231	10,810		
Sub-Total:	272,572	371,098	304,611	466,291	115,992	87,729		
Total Engineering:	48,360	48,006	36,887	30,683	8,305	6,488		
Grand Total:	320,932	419,104	341,498	496,974	124,297	94,217		
		2022	2023	2024	2025	2026		
	State	76,169	78,700	91,596	42,490	18,307		
	AC-State	96,738	56,654	80,040	40,837	32,591		
	Local	44,939	1,520	6,525	370	128		
Sub-total State		217,846	136,874	178,161	83,697	51,026		
Federal								
Sub-total Federal		201,258	204,624	318,813	40,600	43,191		
Grand Total		419,104	341,498	496,974	124,297	94,217		

Project Count: 254

^{*} Subject to the approval of the Transportation Improvement Program by the governing Metropolitan Planning Organization. Apr-19-2021 Section 4 - 1 **District St. Louis**

District Program Summary St. Louis

(Dollars in Millions)

Amounts include construction and right of way, excludes engineering.

F					
State Fiscal Year	2022	2023	2024	2025	2026
Statewide Interstate And Major Bridge - Available					
Statewide Interstate And Major Bridge - FFOS	15.000	0.000	0.000	0.000	0.000
Statewide Interstate And Major Bridge - Fund Transfers	33.953	0.000	112.999	0.000	0.000
Statewide Interstate And Major Bridge - Carryover	-141.583	0.000	0.000	0.000	0.000
Award and Completed Project Adjustments	0.000	0.000	0.000	0.000	0.000
Statewide Interstate And Major Bridge - Total Available	-92.630	0.000	112.999	0.000	0.000
Statewide Interstate And Major Bridge - Programmed	48.953	0.000	113.060	0.000	0.000
Safety - Available	5.897	6.153	6.436	6.436	6.437
Safety - FFOS	1.886	9.391	0.000	0.000	0.000
Safety - Fund Transfers	-5.043	5.862	0.000	0.000	0.000
Safety - Carryover	3.955	0.000	0.000	0.000	0.000
Award and Completed Project Adjustments	0.143	0.169	0.107	1.785	0.000
Safety - Total Available	6.838	21.575	6.543	8.221	6.437
outery rotal manage			0,0 ,0	0.12.1	57.07
Safety - Programmed	6.453	26.036	2.748	1.000	0.000
Taking Care Of System - Available	129.557	132.894	136.046	140.127	144.331
Taking Care Of System - FFOS	11.524	17.695	2.787	0.370	0.128
Taking Care Of System - Fund Transfers	0.602	20.398	9.835	10.760	0.263
Taking Care Of System - Carryover	9.693	0.000	0.000	0.000	0.000
Award and Completed Project Adjustments	14.712	3.067	-0.080	1.771	0.000
Taking Care Of System - Total Available	166.088	174.054	148.588	153.028	144.722
runing care or system Total Available	100.000	174.054	140.500	133.020	144.722
Taking Care Of System - Programmed	207.977	227.493	169.484	91.372	87.730
Flexible & Other - Available					
Flexible & Other - FFOS	46.691	6.054	15.739	0.000	0.000
Flexible & Other - Fund Transfers	60.655	40.880	156.411	23.621	0.000
Flexible & Other - Carryover	-115.913	0.000	0.000	0.000	0.000
Award and Completed Project Adjustments	0.000	0.000	0.000	0.000	0.000
Flexible & Other - Total Available	-8.567	46.934	172.150	23.621	0.000
Flexible & Other - Programmed	107.346	47.452	181.003	23.621	0.000
Statewide Safety - Available	1				
Statewide Safety - FFOS	0.159	1.520	0.000	0.000	0.000
Statewide Safety - Fund Transfers	0.210	2.000	0.000	0.000	0.000
Statewide Safety - Carryover	0.000	0.000	0.000	0.000	0.000
Award and Completed Project Adjustments	0.000	0.000	0.000	0.000	0.000
Statewide Safety - Total Available	0.369	3.520	0.000	0.000	0.000
Satemac salety Total Wallaste	0.505	3.320	0.000	0.000	0.000
Statewide Safety - Programmed	0.369	3.626	0.000	0.000	0.000
Statewide Major Projects & Emerging Needs - Available					
Statewide Major Projects & Emerging Needs - FFOS	0.000	0.000	0.000	0.000	0.000
Statewide Major Projects & Emerging Needs - Fund Transfers	0.000	0.000	0.000	0.000	0.000
Statewide Major Projects & Emerging Needs - Carryover	0.000	0.000	0.000	0.000	0.000
Award and Completed Project Adjustments	0.000	0.000	0.000	0.000	0.000
Statewide Major Projects & Emerging Needs - Total Available	0.000	0.000	0.000	0.000	0.000
Statewide Major Projects & Emerging Needs - Programmed	0.000	0.000	0.000	0.000	0.000
Statewide Amendment 3 - Available					
Statewide Amendment 3 - FFOS	0.000	0.000	0.000	0.000	0.000
Statewide Amendment 3 - Fund Transfers	0.000	0.000	0.000	0.000	0.000
Statewide Amendment 3 - Carryover	-12.932	0.000	0.000	0.000	0.000
Award and Completed Project Adjustments	0.000	0.000	0.000	0.000	0.000
Statewide Amendment 3 - Total Available	-12.932	0.000	0.000	0.000	0.000
Statewide Amendment 3 - Programmed	0.000	0.000	0.000	0.000	0.000
Satemate Amendment 3 - 110grammed	0.000	0.000	0.000	0.000	0.000

District Program Summary

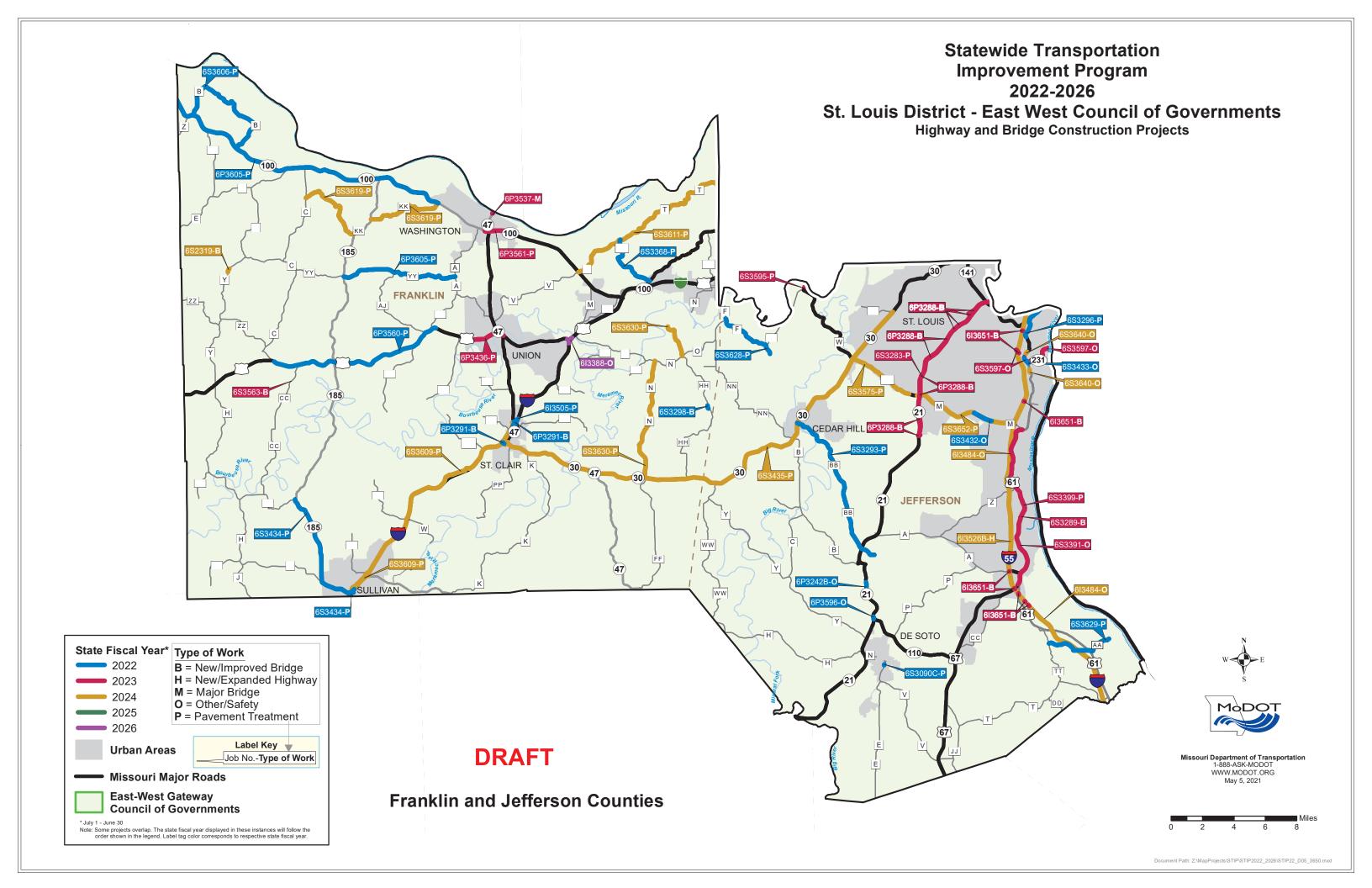
St. Louis

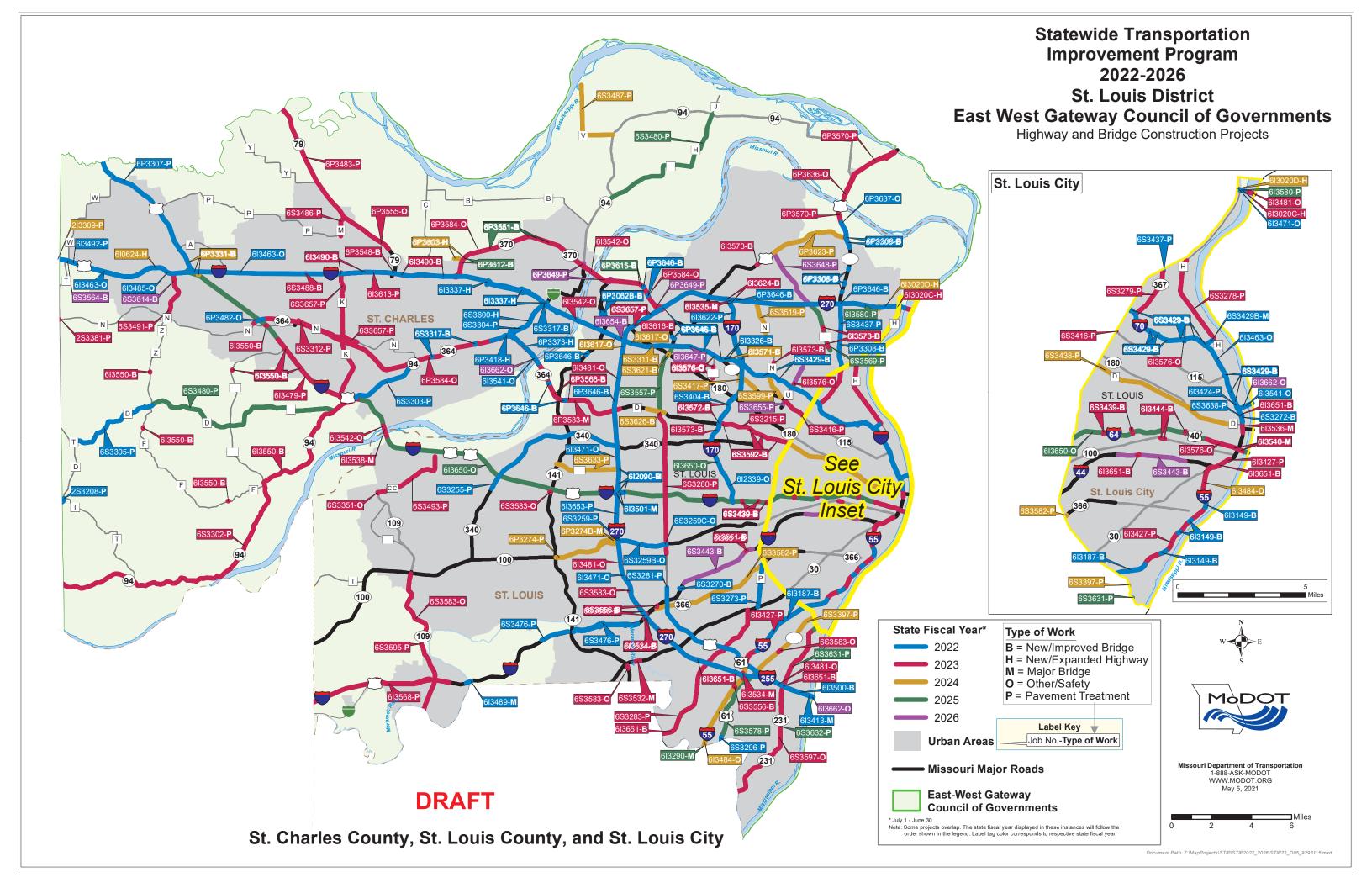
(Dollars in Millions)

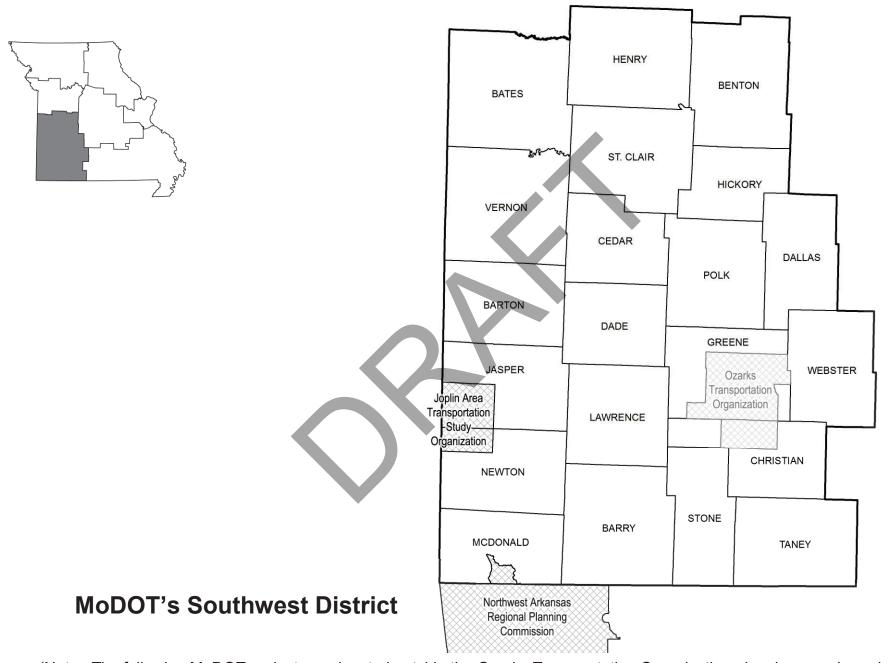
Amounts include construction and right of way, excludes engineering.

Total Categorized Funding Available by SFY	59.166	246.083	440.280	184.870	151.159
Total Flexible Funds Available	281.491	72.354	38.069	33.286	80.950
Adjustments	14.855	3.236	0.027	3.556	0.000
Carryovers	-256.780				
Total Available by SFY	340.657	318.437	478.349	218.156	232.109
Total Programmed by SFY	371.098	304.607	466.295	115.993	87.730



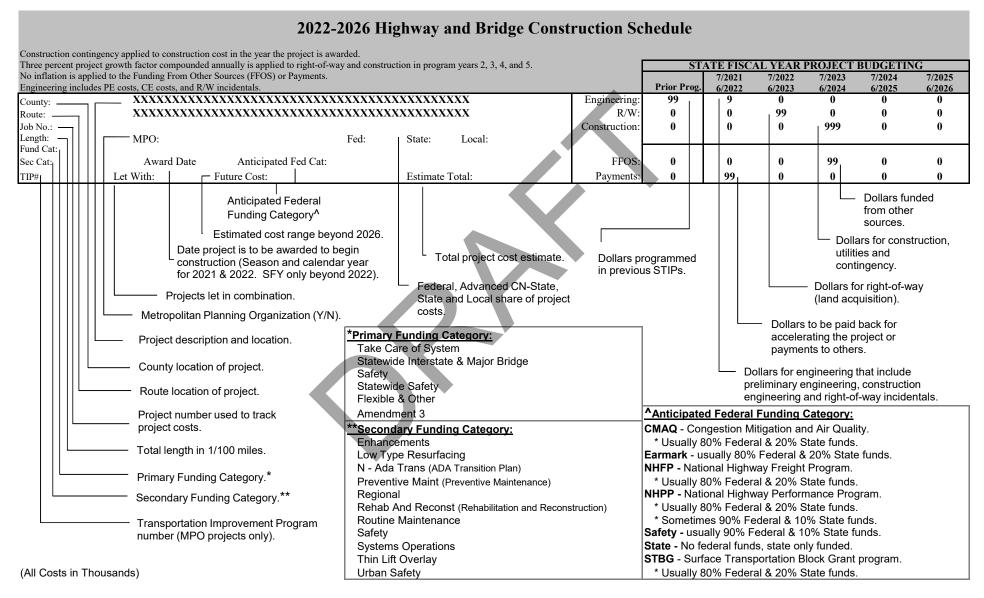






(Note: The following MoDOT projects are located outside the Ozarks Transportation Organization planning area boundary.)

PROJECT DESCRIPTION KEY





P.O. Box 270 Jefferson City, MO 65102

Dollars in Thousands

Construction contingency applied to construction cost in the year the project is awarded. Three percent project growth factor compounded annually is applied to right-of-way and construction costs in program years 2, 3, 4, and 5. STATE FISCAL YEAR PROJECT BUDGETING No inflation is applied to the Funding From Other Sources (FFOS) or Payments. 7/2021- 7/2022- 7/2023- 7/2024- 7/2025-Engineering includes PE costs, CE costs and R/W incidentals. 6/2022 6/2025 6/2026 Prior Prog. 6/2023 6/2024 County: Barry Pavement resurfacing from Rte. 37 to 5th Street in Cassville. 49 Engineering: **BU 37** Route: Job No.: 7P3437 R/W: 3.41 MPO: N Length: Construction: 500 0 Fund Cat: Taking Care Of System AC-State: State: 111 446 Local: FFOS: 0 0 0 Sec Cat: Thin Lift Overlay Awd Date: Fall 22 Anticipated Fed Cat: STBG Let With: 7S3447 Payments: 0 TIP#: **0** Estimate Total: Future Cost: **Barry** Pavement resurfacing from Central Avenue to Rte. 60 in Monett. County: Engineering: 8 25 0 0 Route: MO 37 7P3455 0 Job No.: 0.42 MPO: N Length: Construction: 237 0 Fund Cat: Taking Care Of System AC-State: 216 State: 54 Local FFOS: 0 Fall 22 Thin Lift Overlay Awd Date: Anticipated Fed Cat: STBG 0 Payments: TIP #: Let With: 7S3444, 7S3442 Future Cost: 0 Estimate Total: Rebuild payement and sidewalk and intersection reconfiguration on Central Ave from County: Barry 20 0 0 30 0 Engineering: Cleveland St to Bond St and add roundabout at Broadway St in Monett, Design, right of MO 37 Route: way acquisition by Monett. \$1,982,304 Cost Share, \$1,994,000 Monett and \$399,826 Trans. R/W: 7S2182 Job No.: Alt. funds. 4,376 0 Construction: Length: 0.68 MPO: N Fed: 2.406 State: Fund Cat: Flexible & Other 6 Local: 1.994 0 0 0 FFOS: 4,376 Anticipated Fed Cat: Sec Cat: **System Expansion** Awd Date: Winter 22 STBG Payments: Future Cost: TIP#: Let With: 0 Estimate Total: 4,426 Payement resurfacing from the Kings River bridge to Rte. 13 in Stone County and from County: Barry Engineering: 10 128 410 0 MO 86 Rte. 13 to Rte. 65 in Taney County. Route: 7S3492 Job No.: R/W: 0 22.50 MPO: N Length: Construction: 4,722 AC-State: 4,216 Fund Cat: Taking Care Of System State: 1,054 Local: FFOS: 0 0 Sec Cat: Thin Lift Overlay Awd Date: 2024 Anticipated Fed Cat: **STBG** Payments: 0 TIP#: Let With: 0 Estimate Total: 5.270 Future Cost: Barry Pavement resurfacing from Rte. 76 to the Kings River bridge. County: 5 42 252 0 Engineering: Route: MO 86 7S3500 R/W: 0 0 Job No.: 20.25 MPO: N Length: Construction: 2,673 Fund Cat: Taking Care Of System AC-State: 2.378 State: 594 Local: FFOS: 0 0 0 Sec Cat: Thin Lift Overlay Awd Date: 2024 Anticipated Fed Cat: STBG 0 Payments: TIP #: Let With: Future Cost: 0 Estimate Total: 2,972

^{*} Subject to the approval of the Transportation Improvement Program by the governing Metropolitan Planning Organization.



P.O. Box 270 Jefferson City, MO 65102

Construction contingency applied to construction cost in the year the project is awarded. Three percent project growth factor compounded annually is applied to right-of-way and construction costs in program years 2, 3, 4, and 5. STATE FISCAL YEAR PROJECT BUDGETING No inflation is applied to the Funding From Other Sources (FFOS) or Payments. 7/2021- 7/2022-7/2023- 7/2024- 7/2025-Engineering includes PE costs, CE costs and R/W incidentals. 6/2022 6/2023 6/2025 6/2026 Prior Prog. 6/2024 County: Barry Pavement resurfacing from Rte. 37 to County Road 2060. 10 60 69 Engineering: RT BB Route: Job No.: 783493 R/W: 5.77 MPO: N Length: Construction: 0 1,032 0 Fund Cat: Taking Care Of System 233 AC-State: 938 State: Local: FFOS: 0 0 0 Sec Cat: Thin Lift Overlay Awd Date: 2024 Anticipated Fed Cat: STBG 0 Estimate Total: 1,171 Payments: 0 TIP#: Let With: Future Cost: **Barry** Pavement resurfacing from Rte. 112 to Rte. 86. County: Engineering: 2 10 71 0 Route: RT F 7S3491 0 0 Job No.: Length: 5.23 MPO: N Construction: 0 746 0 Fund Cat: Taking Care Of System AC-State: 664 State: 165 Local FFOS: 0 Thin Lift Overlay Awd Date: 2024 Anticipated Fed Cat: STBG 0 Payments: TIP #: Let With: Future Cost: 0 Estimate Total: Barry Pavement resurfacing from Rte. 86 to the Arkansas State line. County: 9 0 0 Engineering: RT H Route: Job No.: 7S3431 R/W: 0 0.27 MPO: N Length: 56 0 Construction: Fund Cat: Taking Care Of System AC-State: State: Local: 0 0 FFOS: 0 Awd Date: Anticipated Fed Cat: STBG Sec Cat: Thin Lift Overlay Summer 22 Payments: 0 TIP#: Let With: 7S3432, 7S3436 Future Cost: 0 Estimate Total: County: Barry Pavement resurfacing from Rte. 86 to the Arkansas State line. 8 Engineering: 13 0 0 RT P Route: 7S3432 R/W: Job No.: 0 1.00 MPO: N Length: Construction: 115 AC-State: Fund Cat: Taking Care Of System 109 State: 27 Local: FFOS: 0 0 Sec Cat: Thin Lift Overlay Awd Date: Summer 22 Anticipated Fed Cat: STBG Payments: 0 TIP#: Let With: 7S3431, 7S3436 Future Cost: **0** Estimate Total: Barry Upgrade pedestrian facilities to comply with the ADA Transition Plan at various locations County: 172 105 0 0 Engineering: Route: Various in Barry County. R/W: 10 0 Job No.: 7S3242 0.00MPO: N Length: Construction: 501 Fund Cat: Taking Care Of System Fed: 631 State: 157 Local: FFOS: 0 0 0 Sec Cat: N- Ada Trans Awd Date: 2023 Anticipated Fed Cat: STBG 0 Payments: TIP #: Let With: Future Cost: 0 Estimate Total:

^{*} Subject to the approval of the Transportation Improvement Program by the governing Metropolitan Planning Organization.



P.O. Box 270 Jefferson City, MO 65102

Construction contingency applied to construction cost in the year the project is awarded. Three percent project growth factor compounded annually is applied to right-of-way and construction costs in program years 2, 3, 4, and 5. STATE FISCAL YEAR PROJECT BUDGETING No inflation is applied to the Funding From Other Sources (FFOS) or Payments. 7/2021- 7/2022- 7/2023- 7/2024- 7/2025-Engineering includes PE costs, CE costs and R/W incidentals. 6/2022 6/2023 6/2024 6/2025 6/2026 Prior Prog. County: Barry Pavement resurfacing from Rte. 39 to Big Bay Road. 8 31 Engineering: RT YY Route: Job No.: 7S3436 R/W: Length: 2.75 MPO: N Construction: 311 0 Fund Cat: Taking Care Of System 280 AC-State: State: 70 Local: FFOS: 0 0 0 Sec Cat: Thin Lift Overlay Awd Date: Summer 22 Anticipated Fed Cat: STBG Let With: 7S3431, 7S3432 Payments: 0 TIP#: **0** Estimate Total: Future Cost: **Barton** Pavement preservation treatment on routes in Barton, Bates, Cedar, Dallas, Henry, County: Engineering: 173 0 0 0 Route: MO 43 Hickory and Polk Counties, Includes Rtes. 43, 52, 32, 73, D (Dallas County), 52, 254, 13, 7P3502B 215 and D (Polk County). R/W: 0 Job No.: Length: 80.95 MPO: N Construction: 2,173 0 Fund Cat: Taking Care Of System AC-State: 1,876 State: 470 Local: FFOS: Preventive Maint Awd Date: Winter 22 Anticipated Fed Cat: STBG 0 Payments: TIP #: Let With: 7M0267 Future Cost: 0 Estimate Total: 2.346 Barton Pavement resurfacing from Rte. 160 to Rte. 171 in Airport Drive. County: 5 45 264 0 Engineering: MO 43 Route: Job No.: 7S3495 R/W: 0 0 24.79 MPO: Y Length: 2,835 0 0 Construction: Fund Cat: Taking Care Of System AC-State: 2,520 State: Local: 0 FFOS: 0 0 Awd Date: 2024 Anticipated Fed Cat: STBG Sec Cat: Thin Lift Overlay Payments: 0 Let With: 7S3441 TIP#: Future Cost: **0** Estimate Total: **3,149** Bridge rehabilitation over East Fork Dry Wood Creek 4.9 miles north of Liberal, Project County: **Barton** 17 0 Engineering: 54 0 0 RT K involves bridge T0926. Route: 7P3107I R/W: 2 Job No.: Length: 0.03 MPO: N Construction: 322 Fund Cat: Taking Care Of System Fed: 303 State: 75 Local: FFOS: 0 0 0 0 Sec Cat: Rehab And Reconst Awd Date: Winter 22 Anticipated Fed Cat: NHPP Payments: 0 TIP#: Let With: Future Cost: **0** Estimate Total: Bridge rehabilitation over Drywood Creek 2.8 miles east of Kansas State Line (State Line Barton County: 59 7 126 0 Engineering: Route: RT K Road). Project involves bridge R0141. 2 0 7P3484B R/W: Job No.: 0.05 MPO: N Length: Construction: 940 Fund Cat: Taking Care Of System Fed: 908 State: 226 Local: FFOS: 0 0 0 Sec Cat: Rehab And Reconst Awd Date: 2024 Anticipated Fed Cat: NHPP 0 Payments: TIP #: Let With: Future Cost: 0 Estimate Total: 1,134

^{*} Subject to the approval of the Transportation Improvement Program by the governing Metropolitan Planning Organization.



P.O. Box 270 Jefferson City, MO 65102

Dollars in Thousands

Construction contingency applied to construction cost in the year the project is awarded. Three percent project growth factor compounded annually is applied to right-of-way and construction costs in program years 2, 3, 4, and 5. STATE FISCAL YEAR PROJECT BUDGETING No inflation is applied to the Funding From Other Sources (FFOS) or Payments. 7/2021- 7/2022- 7/2023- 7/2024- 7/2025-Engineering includes PE costs, CE costs and R/W incidentals. 6/2022 6/2023 6/2024 6/2025 6/2026 Prior Prog. County: **Barton** Pavement resurfacing from Rte. K in Liberal to Rte. 160. 2 8 33 Engineering: RT NN Route: Job No.: 783441 R/W: 5.05 MPO: N Length: Construction: 0 358 0 Fund Cat: Taking Care Of System 80 AC-State: 321 State: Local: FFOS: 0 0 0 Sec Cat: Thin Lift Overlay Awd Date: 2024 Anticipated Fed Cat: STBG Let With: 7S3495 Payments: 0 TIP#: Future Cost: **0** Estimate Total: **Barton** Upgrade pedestrian facilities to comply with the ADA Transition Plan from Maple Street County: Engineering: 6 12 0 Route: RT NN to Yale Street in Liberal. 7S3473 2 0 Job No.: 0.11 MPO: N Length: Construction: 0 59 0 Fund Cat: Taking Care Of System AC-State: 67 State: 16 Local FFOS: N- Ada Trans Awd Date: 2024 Anticipated Fed Cat: STBG 0 Payments: TIP #: Let With: Future Cost: 0 Estimate Total: Barton Bridge replacement over West Fork Spring River 1.3 miles south of Rte. 160. Project County: 7 77 46 0 Engineering: RT O Route: involves bridge N0754. Job No.: 7S3522 R/W: 2 0 0.06 MPO: N Length: 631 0 0 Construction: Fund Cat: Taking Care Of System State: Local: 0 0 0 FFOS: Awd Date: 2024 Anticipated Fed Cat: NHPP Sec Cat: Rehab And Reconst Payments: 0 Future Cost: TIP#: Let With: **0** Estimate Total: Upgrade pedestrian facilities to comply with the ADA Transition Plan at various locations County: **Barton** Engineering: 100 100 669 543 Various including Jasper and Dade Counties. Route: 7S3531 R/W: Job No.: 0 11 0.00 MPO: N Length: Construction: 2,809 AC-State: 3,386 Fund Cat: Taking Care Of System State: 846 Local: FFOS: 0 0 Sec Cat: N- Ada Trans Awd Date: 2025 Anticipated Fed Cat: STBG Payments: 0 0 TIP#: Let With: Future Cost: 0 Estimate Total: 4.232 Bates Pavement resurfacing from east of I-49 in Adrian to County Road 1601 in Henry County. County: 21 125 0 0 0 Engineering: Route: MO 18 7S3295 R/W: Job No.: 17.56 MPO: N Length: Construction: 1,227 Fund Cat: Taking Care Of System AC-State: 1.082 State: 270 Local: FFOS: 0 0 0 Sec Cat: Thin Lift Overlay Awd Date: Fall 21 Anticipated Fed Cat: STBG 0 Payments: TIP #: Let With: 7I3258 Future Cost: 0 Estimate Total: 1,373

^{*} Subject to the approval of the Transportation Improvement Program by the governing Metropolitan Planning Organization.



P.O. Box 270 Jefferson City, MO 65102

Construction contingency applied to construction cost in the year the project is awarded. Three percent project growth factor compounded annually is applied to right-of-way and construction costs in program years 2, 3, 4, and 5. STATE FISCAL YEAR PROJECT BUDGETING No inflation is applied to the Funding From Other Sources (FFOS) or Payments. 7/2021- 7/2022- 7/2023- 7/2024- 7/2025-Engineering includes PE costs, CE costs and R/W incidentals. 6/2022 6/2024 6/2025 6/2026 **Prior Prog** 6/2023 County: Bates Pavement resurfacing from Rtes. A and B in Archie to Rtes. A and B in Rich Hill. 225 1,921 0 Engineering: IS 49 Route: 713258 Job No.: R/W: 26.81 MPO: N Length: Construction: 18,237 0 0 Fund Cat: Taking Care Of System Fed: 18.142 State: 2.016 Local: FFOS: 0 0 0 Sec Cat: Thin Lift Overlay Awd Date: Fall 21 Anticipated Fed Cat: NHPP Let With: 7S3295 Payments: TIP#: Future Cost: 0 Estimate Total: 20,383 **Bates** Pavement resurfacing from Rtes. A and B in Rich Hill to Rte. 54 in Nevada. County: Engineering: 126 694 0 0 Route: IS 49 713385 0 0 Job No.: 18.50 MPO: N Length: Construction: 7,276 0 Fund Cat: Taking Care Of System Fed: 7,286 State: 810 Local FFOS: 0 Thin Lift Overlay Fall 22 Awd Date: Anticipated Fed Cat: NHPP 0 Payments: TIP #: Let With: Future Cost: 0 Estimate Total: **Bates** Job Order Contracting for pavement repair from the Cass County line to Rte. 54 in County: 0 16 0 0 Engineering: IS 49 Route: Vernon County. Job No.: 713463 R/W: 44.82 MPO: N Length: 80 0 0 Construction: Fund Cat: Taking Care Of System State: Local: 0 0 FFOS: 0 Awd Date: Anticipated Fed Cat: NHPP Sec Cat: **Preventive Maint** Winter 22 Payments: 0 TIP#: Future Cost: Let With: **0** Estimate Total: County: **Bates** Job Order Contracting for pavement repair from the Cass County line to Rte. 54 in 0 Engineering: 0 16 0 IS 49 Route: Vernon County. 713515 R/W: Job No.: 0 Length: 44.82 MPO: N Construction: 85 AC-State: 90 Fund Cat: Taking Care Of System State: 11 Local: FFOS: 0 0 Sec Cat: **Preventive Maint** Awd Date: 2024 Anticipated Fed Cat: NHPP Payments: 0 TIP#: Let With: Future Cost: **0** Estimate Total: Bates Bridge rehabilitation over Loop 49 and Missouri and Northern Arkansas Railroad north County: 203 357 0 0 Engineering: Route: IS 49 of Butler. Project involves twin bridges A1992. 713524 R/W: 2 0 Job No.: 0.30 MPO: N Length: Construction: 2,689 Fund Cat: Taking Care Of System Fed: **2.602** State: 649 Local: FFOS: 0 0 0 Sec Cat: Rehab And Reconst Awd Date: 2023 Anticipated Fed Cat: NHPP 0 Payments: TIP #: Let With: Future Cost: 0 Estimate Total: 3,251

^{*} Subject to the approval of the Transportation Improvement Program by the governing Metropolitan Planning Organization.



TIP#:

2022-2026 Highway and Bridge Construction Schedule

P.O. Box 270 Jefferson City, MO 65102

0

Construction contingency applied to construction cost in the year the project is awarded. Three percent project growth factor compounded annually is applied to right-of-way and construction costs in program years 2, 3, 4, and 5. STATE FISCAL YEAR PROJECT BUDGETING No inflation is applied to the Funding From Other Sources (FFOS) or Payments. 7/2021- 7/2022- 7/2023- 7/2024- 7/2025-Engineering includes PE costs, CE costs and R/W incidentals. 6/2022 6/2024 6/2025 6/2026 **Prior Prog** 6/2023 County: Bates Bridge replacement over the Marais des Cygnes River 4 miles east of Rich Hill and over Engineering: 431 626 0 RT B Bates County Drainage Ditch 2.2 miles east of Rich Hill. Project involves bridges T0279 Route: Job No.: 7P3107F and T0280. R/W: Length: 0.13 MPO: N Construction: 3,698 0 0 Fund Cat: Taking Care Of System Fed: **3.464** State: 866 Local: FFOS: A 0 0 0 Sec Cat: Rehab And Reconst Awd Date: Winter 22 Anticipated Fed Cat: NHPP Payments: 0 TIP#: Let With: 7P3190K 0 Estimate Total: 4,761 Future Cost: **Bates** Bridge redeck over South Deepwater Branch 0.8 mile south of Rte. H. Project involves County: Engineering: 28 50 0 0 0 Route: RT BB bridge R0025. 7P3190K R/W: 2 Job No.: 0.07 MPO: N Length: Construction: 334 0 Fund Cat: Taking Care Of System FFOS: 0 Sec Cat: Rehab And Reconst Awd Date: Winter 22 Anticipated Fed Cat: NHPP 0 Payments: TIP#: Let With: 7P3107F Future Cost: 0 Estimate Total: Upgrade pedestrian facilities to comply with the ADA Transition Plan at various **Bates** County: 20 2 17 0 Engineering: Various locations. Route: Job No.: 7P3511 R/W: 2 0 0.00 MPO: N Length: 107 0 0 Construction: Fund Cat: Taking Care Of System AC-State: State: Local: 0 0 FFOS: 0 Awd Date: 2024 Anticipated Fed Cat: **STBG** Sec Cat: N- Ada Trans Payments: TIP#: Let With: **Future Cost:** 148 **0** Estimate Total: Pavement resurfacing from the Osage River in Warsaw to 0.4 mile south of Rte. MM. County: **Benton** Engineering: 14 107 0 0 **US 65** Route: 7P3212 R/W: Job No.: 0 Length: 4.05 MPO: N Construction: 1,155 Fund Cat: Taking Care Of System Fed: 1,021 255 State: Local: FFOS: 0 0 Sec Cat: Thin Lift Overlay Awd Date: Fall 22 Anticipated Fed Cat: NHPP Payments: 0 TIP#: Let With: 7P3450, 7P3449, 7P3451, 7P3453 Future Cost: 0 Estimate Total: 1.281 Benton Pavement resurfacing from 0.2 mile south of Rte. MM to Rte. AA. County: 28 152 0 0 Engineering: Route: US 65 0 7P3449 R/W: 0 Job No.: 8.53 MPO: N Length: Construction: 1,581 Fund Cat: Taking Care Of System Fed: 1.409 State: 352 Local: FFOS: 0 0 0 Sec Cat: Thin Lift Overlay Awd Date: Fall 22 Anticipated Fed Cat: NHPP

Future Cost:

Let With: 7P3450, 7P3451, 7P3453, 7P3212

0 Estimate Total: 1,761

Payments:

^{*} Subject to the approval of the Transportation Improvement Program by the governing Metropolitan Planning Organization.



P.O. Box 270 Jefferson City, MO 65102

Construction contingency applied to construction cost in the year the project is awarded. Three percent project growth factor compounded annually is applied to right-of-way and construction costs in program years 2, 3, 4, and 5. STATE FISCAL YEAR PROJECT BUDGETING No inflation is applied to the Funding From Other Sources (FFOS) or Payments. 7/2021- 7/2022- 7/2023- 7/2024- 7/2025-Engineering includes PE costs, CE costs and R/W incidentals. 6/2022 6/2024 6/2025 6/2026 Prior Prog. 6/2023 County: Benton Pavement resurfacing from Rte. AA to Rte. 32 in Dallas County and add southbound left Engineering: 123 463 **US 65** turn lane at Victory Road north of Buffalo. Route: Job No.: 7P3453 R/W: 33.64 MPO: N Length: Construction: 4,676 0 Fund Cat: Taking Care Of System State: 1.052 Local: Fed: **4.210** FFOS: A 0 0 0 Sec Cat: Thin Lift Overlay Awd Date: Fall 22 Anticipated Fed Cat: NHPP Payments: 0 TIP#: Let With: 7P3450, 7P3449, 7P3451, 7P3212 Future Cost: 0 Estimate Total: 5,262 **Benton** Pavement resurfacing from Rte. 65 to Rte. AA. County: Engineering: 5 27 172 0 Route: **MO** 7 7P3490 0 0 0 Job No.: 15.35 MPO: N Length: Construction: 0 1.835 0 Fund Cat: Taking Care Of System Fed: **1,632** State: 407 Local FFOS: Thin Lift Overlay Awd Date: 2024 Anticipated Fed Cat: NHPP 0 Payments: TIP #: Let With: Future Cost: 0 Estimate Total: Benton Pavement resurfacing from Rte. 65 near Lincoln to Rte. B. County: 12 0 112 0 0 Engineering: RT H Route: Job No.: 7S3298 R/W: 14.39 MPO: N Length: 988 0 0 Construction: Fund Cat: Taking Care Of System State: Local: 0 0 0 FFOS: 0 Awd Date: Anticipated Fed Cat: STBG Sec Cat: Thin Lift Overlay Summer 21 Payments: 0 TIP#: Let With: 7S3415, 7S3296 Future Cost: 0 Estimate Total: 1,112 Bridge replacement over South Fork Turkey Creek 4 miles north of Rte. M. Project County: Cedar 10 Engineering: 104 109 0 0 RT AA involves bridge N0490. Route: 7S3476 R/W: Job No.: 10 0.10 MPO: N Length: Construction: 827 AC-State: Fund Cat: Taking Care Of System 842 State: 208 Local: FFOS: 0 0 0 Sec Cat: Rehab And Reconst Awd Date: Summer 22 Anticipated Fed Cat: STBG Payments: 0 TIP#: Let With: Future Cost: 0 Estimate Total: 1.060 Cedar Bridge replacement over Bear Creek 0.9 mile east of Rte. 32. Project involves bridge County: 147 145 0 0 Engineering: Route: RT M P0360. 7S0510 R/W: 2 0 Job No.: 0.12 MPO: N Length: Construction: 1.053 Fund Cat: Taking Care Of System Fed: 1.078 State: 269 Local: FFOS: 0 0 0 Anticipated Fed Cat: Sec Cat: Rehab And Reconst Awd Date: 2023 NHPP 0 Payments: TIP #: Let With: Future Cost: 0 Estimate Total: 1,347

^{*} Subject to the approval of the Transportation Improvement Program by the governing Metropolitan Planning Organization.



P.O. Box 270 Jefferson City, MO 65102

Dollars in Thousands

Construction contingency applied to construction cost in the year the project is awarded. Three percent project growth factor compounded annually is applied to right-of-way and construction costs in program years 2, 3, 4, and 5. STATE FISCAL YEAR PROJECT BUDGETING No inflation is applied to the Funding From Other Sources (FFOS) or Payments. 7/2021- 7/2022- 7/2023- 7/2024- 7/2025-Engineering includes PE costs, CE costs and R/W incidentals. 6/2022 6/2023 6/2025 Prior Prog. 6/2024 6/2026 County: Cedar Upgrade pedestrian facilities to comply with the ADA Transition Plan at various 2 2 138 160 Engineering: Various Route: Job No.: 7P3397 R/W: 2 Length: 0.00 MPO: N Construction: 0 950 Fund Cat: Taking Care Of System Fed: 1.004 State: 250 Local: FFOS: 0 0 0 Sec Cat: N- Ada Trans Awd Date: 2025 Anticipated Fed Cat: STBG Payments: 0 TIP#: Let With: Future Cost: 0 Estimate Total: 1,254 Christian Pavement resurfacing, add turn lanes, and add high friction surface treatment to curves County: Engineering: 1,932 1,609 0 0 0 Route: **US 65** from 0.4 mile north of Rte, EE to 0.8 mile north of Rte, 465 in Taney County, \$2,417,000 7P3210 Open Container funds. R/W: Job No.: 16.18 MPO: N Length: Construction: 10,248 0 Fund Cat: Taking Care Of System Fed: 9,486 State: 2,371 Local FFOS: 2,417 Fall 21 Thin Lift Overlay Awd Date: Anticipated Fed Cat: NHPP 0 0 Payments: TIP #: Let With: **7P3352** Future Cost: 0 Estimate Total: 13.789 Christian High friction surface treatment on curves at Saddlebrooke. County: 27 0 36 0 0 Engineering: **US 65** Route: Job No.: 7P3352 R/W: 0.53 MPO: N Length: 255 0 0 Construction: Fund Cat: Taking Care Of System State: Local: 0 0 0 FFOS: 0 Awd Date: Anticipated Fed Cat: NHPP Low Type Resurfacing Fall 21 Sec Cat: Payments: 0 Let With: 7P3210 TIP#: **Future Cost:** 318 **0** Estimate Total: County: Christian Pavement resurfacing from County Road 194 to Rte. 14 in Clever. 8 0 Engineering: 45 0 RT P Route: 7S3435 R/W: Job No.: 0 Length: 4.23 MPO: N Construction: 450 AC-State: Fund Cat: Taking Care Of System 402 101 State: Local: FFOS: 0 0 Anticipated Fed Cat: Sec Cat: Thin Lift Overlay Awd Date: Fall 22 STBG Payments: 0 TIP#: Let With: Future Cost: **0** Estimate Total: Christian Upgrade pedestrian facilities to comply with the ADA Transition Plan at various locations County: 174 143 0 0 Engineering: Route: Various including Lawrence County. 7P3470 R/W: 20 0 Job No.: 0.00 MPO: N Length: Construction: 589 Fund Cat: Taking Care Of System AC-State: 740 State: 186 Local: FFOS: 0 0 0 0 Sec Cat: N- Ada Trans Awd Date: 2023 Anticipated Fed Cat: STBG 0 Payments: TIP #: Let With: Future Cost: 0 Estimate Total:

^{*} Subject to the approval of the Transportation Improvement Program by the governing Metropolitan Planning Organization.



TIP #:

Let With:

2022-2026 Highway and Bridge Construction Schedule

P.O. Box 270 Jefferson City, MO 65102

Construction contingency applied to construction cost in the year the project is awarded. Three percent project growth factor compounded annually is applied to right-of-way and construction costs in program years 2, 3, 4, and 5. STATE FISCAL YEAR PROJECT BUDGETING No inflation is applied to the Funding From Other Sources (FFOS) or Payments. 7/2021- 7/2022- 7/2023- 7/2024- 7/2025-Engineering includes PE costs, CE costs and R/W incidentals. 6/2022 Prior Prog. 6/2023 6/2024 6/2025 6/2026 County: Dade Bridge rehabilitation over Stockton Lake 1.3 miles west of Bona. Project involves bridge 66 118 Engineering: MO 215 Route: Job No.: **7S3480** R/W: 2 0 0.35 MPO: N Length: Construction: 867 0 Fund Cat: Taking Care Of System 844 State: 209 Local: FFOS: 0 0 0 Sec Cat: Rehab And Reconst Awd Date: 2023 Anticipated Fed Cat: NHPP Payments: 0 TIP#: Let With: 7S3479 Future Cost: 0 Estimate Total: 1,053 Dade Bridge replacement over Horse Creek. Project involves bridge P0844. County: Engineering: 97 98 0 0 Route: RT D 7S3508 2 0 Job No.: 0.22 MPO: N Length: Construction: 0 710 Fund Cat: Taking Care Of System 726 State: 181 Fed: Local FFOS: 0 Rehab And Reconst Awd Date: 2023 Anticipated Fed Cat: NHPP 0 Payments: TIP #: Let With: Future Cost: 0 Estimate Total: Dade Bridge rehabilitation over Jordan Creek near Everton. Project involves bridge N0280. County: 0 67 119 0 Engineering: RT K Route: Job No.: 7S3479 R/W: 2 0 0.03 MPO: N Length: 880 0 Construction: Fund Cat: Taking Care Of System State: Local: 0 FFOS: 0 0 Awd Date: 2023 Anticipated Fed Cat: NHPP Sec Cat: Rehab And Reconst Payments: 0 Let With: 7S3480 Future Cost: TIP#: 0 Estimate Total: 1,068 Pavement resurfacing and upgrade pedestrian facilities to comply with the ADA County: **Dallas** Engineering: 10 60 0 0 **US 65** Transition Plan from north of Rte. 32 to north of Ash Street in Buffalo. Route: 7P3391 Job No.: R/W: 0 1.03 MPO: N Length: Construction: 612 Fund Cat: Taking Care Of System Fed: 546 State: 136 Local: FFOS: 0 0 Sec Cat: Thin Lift Overlay Awd Date: Fall 22 Anticipated Fed Cat: **NHPP** Payments: 0 Let With: TIP #: Future Cost: **0** Estimate Total: Greene Upgrade pedestrian facilities to comply with the ADA Transition Plan from Chandler County: 69 78 0 0 0 Engineering: Avenue to Rtes. F and V and on Rte. V from north of College Street to Rte. 160 in Ash Route: **US 160** 7S3367D R/W: 0 Job No.: Grove. 0.27 MPO: N Length: Construction: 292 Fund Cat: Taking Care Of System AC-State: 297 State: 73 Local: FFOS: 0 0 0 0 Sec Cat: N- Ada Trans Awd Date: Fall 21 Anticipated Fed Cat: STBG 0

Future Cost:

0 Estimate Total:

Payments:

^{*} Subject to the approval of the Transportation Improvement Program by the governing Metropolitan Planning Organization.



P.O. Box 270 Jefferson City, MO 65102

Construction contingency applied to construction cost in the year the project is awarded. Three percent project growth factor compounded annually is applied to right-of-way and construction costs in program years 2, 3, 4, and 5. STATE FISCAL YEAR PROJECT BUDGETING No inflation is applied to the Funding From Other Sources (FFOS) or Payments. 7/2021- 7/2022- 7/2023- 7/2024- 7/2025-Engineering includes PE costs, CE costs and R/W incidentals. 6/2022 6/2023 6/2024 6/2025 6/2026 Prior Prog. County: Greene Pavement resurfacing from 0.5 mile east of Rte. 125 to 0.2 mile west of Rte. VV in 21 2 89 Engineering: **US 60** Route: Rogersville. Job No.: 7P3271 R/W: Length: 2.90 MPO: N Construction: 917 0 Fund Cat: Taking Care Of System 200 Fed: State: Local: FFOS: 0 0 0 Sec Cat: Thin Lift Overlay Awd Date: Fall 22 Anticipated Fed Cat: NHPP Let With: 8P3122B Payments: 0 TIP#: 0 Estimate Total: 1,029 Future Cost: Greene Pavement improvements from Pomme de Terre River to Rte. KK. County: Engineering: 4 1 175 Route: **US 65** 7P2212D Job No.: 5.19 MPO: N Length: 2,846 Construction: 0 Fund Cat: Taking Care Of System Fed: **2,423** State: 605 Local FFOS: 0 Thin Lift Overlay Awd Date: 2026 Anticipated Fed Cat: NHPP 0 Payments: TIP #: Let With: Future Cost: 0 Estimate Total: Greene Pavement resurfacing on northbound lanes from Rte. KK to north of Rte. AA in Dallas County: 117 2 15 0 Engineering: US 65 County. Route: Job No.: 7P3393 R/W: 0 0 7.04 MPO: N Length: 0 1,240 0 Construction: Fund Cat: Taking Care Of System State: Local: 0 FFOS: 0 0 Awd Date: 2024 Anticipated Fed Cat: NHPP Sec Cat: Thin Lift Overlay Payments: Future Cost: TIP#: 0 Estimate Total: 1,378 Bridge replacement over the Little Sac River 3.4 miles west of Rte. 13. Project involves County: Greene Engineering: 320 4 253 0 0 RT BB bridge K0818. Route: 7P3107M R/W: 2 Job No.: 0.07 MPO: N Length: Construction: 1,800 Fund Cat: Taking Care Of System Fed: 1,649 State: 410 Local: FFOS: 0 0 Sec Cat: Rehab And Reconst Awd Date: 2023 Anticipated Fed Cat: **NHPP** Payments: 0 TIP#: Let With: Future Cost: **0** Estimate Total: **2.37**9 Henry Add turn lanes, sidewalk, and pavement resurfacing at Rtes. 7/18 (Ohio Street) in Clinton. County: 73 170 0 0 0 Engineering: Route: MO 13 50 7P3465 R/W: 0 Job No.: 0.61 MPO: N Length: Construction: 824 Fund Cat: Flexible & Other Fed: 795 State: 199 Local: FFOS: 0 0 0 0 Anticipated Fed Cat: Sec Cat: Regional Awd Date: Winter 22 NHPP 0 Payments: TIP #: Let With: Future Cost: **0** Estimate Total: **1,11**?

^{*} Subject to the approval of the Transportation Improvement Program by the governing Metropolitan Planning Organization.



P.O. Box 270 Jefferson City, MO 65102

Construction contingency applied to construction cost in the year the project is awarded. Three percent project growth factor compounded annually is applied to right-of-way and construction costs in program years 2, 3, 4, and 5. STATE FISCAL YEAR PROJECT BUDGETING No inflation is applied to the Funding From Other Sources (FFOS) or Payments. 7/2021- 7/2022-7/2023- 7/2024- 7/2025-Engineering includes PE costs, CE costs and R/W incidentals. 6/2022 6/2024 6/2025 6/2026 Prior Prog. 6/2023 County: Henry Bridge replacement on southbound bridges over Deepwater Creek and Menson Creek Engineering: 500 615 1,213 MO 13 near Deepwater. Project involves bridges A0488 and A0489. Route: Job No.: 7P3484C R/W: 2 Length: 1.40 MPO: N Construction: 0 8,681 0 Fund Cat: Taking Care Of System Fed: 8,809 State: 2,202 Local: FFOS: 0 A 0 Sec Cat: Rehab And Reconst Awd Date: 2024 Anticipated Fed Cat: NHPP Payments: 0 TIP#: Let With: Future Cost: 0 Estimate Total: 11.011 Henry Upgrade pedestrian facilities to comply with the ADA Transition Plan at Hyde Street in County: Engineering: 21 16 0 0 0 Windsor and on Rte. Y from Rte. 52 to Windsor Street. Route: MO 2 7S3367C R/W: 2 Job No.: 0.12 MPO: N Length: 58 Construction: 0 0 Fund Cat: Taking Care Of System AC-State: 62 State: 14 Local FFOS: Sec Cat: N- Ada Trans Awd Date: Spring 22 Anticipated Fed Cat: STBG Payments: 0 TIP #: Let With: Future Cost: 0 Estimate Total: County: Henry Pavement resurfacing from NE 1400 Road to Rte. WW in Windsor. 14 90 0 0 0 Engineering: MO 2 Route: Job No.: 7S3415 R/W: 10.38 MPO: N Length: 889 0 Construction: Fund Cat: Taking Care Of System AC-State: State: Local: 0 0 0 FFOS: 0 Awd Date: Anticipated Fed Cat: **STBG** Sec Cat: Thin Lift Overlay Summer 21 Payments: 0 993 TIP#: Let With: 7S3298, 7S3296 Future Cost: **0** Estimate Total: Bridge replacement over the Katy Trail in Windsor. Project involves bridge K0930. County: Henry 50 Engineering: 52 202 0 0 MO 52 Route: 7P3499 R/W: 2 Job No.: Length: 0.06 MPO: N Construction: 840 Fund Cat: Taking Care Of System Fed: 878 State: 218 Local: FFOS: 0 0 0 Sec Cat: Rehab And Reconst Awd Date: Summer 22 Anticipated Fed Cat: **NHPP** Payments: 0 TIP#: Let With: Future Cost: 0 Estimate Total: 1.146 Henry Bridge replacements over Dillon Creek and Big River Overflow. Project involves bridges County: 50 442 244 0 Engineering: A3700 and A3701. Route: **MO** 7 0 7P3528 R/W: 0 Job No.: 0.35 MPO: N Length: Construction: 3,623 Fund Cat: Taking Care Of System Fed: **3.487** State: 872 Local: FFOS: 0 0 0 Sec Cat: Rehab And Reconst Awd Date: 2024 Anticipated Fed Cat: NHPP 0 Payments: TIP #: Let With: Future Cost: 0 Estimate Total: 4,359

^{*} Subject to the approval of the Transportation Improvement Program by the governing Metropolitan Planning Organization.



P.O. Box 270 Jefferson City, MO 65102

Construction contingency applied to construction cost in the year the project is awarded. Three percent project growth factor compounded annually is applied to right-of-way and construction costs in program years 2, 3, 4, and 5. STATE FISCAL YEAR PROJECT BUDGETING No inflation is applied to the Funding From Other Sources (FFOS) or Payments. 7/2021- 7/2022- 7/2023- 7/2024- 7/2025-Engineering includes PE costs, CE costs and R/W incidentals. 6/2022 Prior Prog. 6/2023 6/2024 6/2025 6/2026 County: Henry Upgrade pedestrian facilities to comply with the ADA Transition Plan at various locations 2 180 205 Engineering: Various including Benton County. Route: Job No.: 7S3398 R/W: 2 Length: 0.00 MPO: N Construction: 0 1,184 0 Fund Cat: Taking Care Of System Fed: 1.259 State: 314 Local: FFOS: 0 A 0 Sec Cat: N- Ada Trans Awd Date: 2024 Anticipated Fed Cat: STBG Payments: 0 TIP#: Let With: Future Cost: 0 Estimate Total: 1.573 Henry Upgrade pedestrian facilities to comply with the ADA Transition Plan at various locations County: Engineering: 2 2 95 111 Route: Various including St. Clair County. 7S3399 2 R/W: 0 0 Job No.: 0.00MPO: N Length: Construction: 0 653 Fund Cat: Taking Care Of System AC-State: 693 State: 172 Local FFOS: 0 0 N- Ada Trans Awd Date: 2025 Anticipated Fed Cat: STBG 0 Payments: TIP #: Let With: Future Cost: 0 Estimate Total: Henry Pavement resurfacing from Rte. 52 in Windsor to Rte. C in Roseland. County: 11 0 67 0 0 Engineering: RT Y Route: Job No.: 7S3296 R/W: 9.56 MPO: N Length: 667 0 Construction: Fund Cat: Taking Care Of System AC-State: State: Local: 0 0 FFOS: 0 0 Awd Date: Anticipated Fed Cat: STBG Sec Cat: Thin Lift Overlay Summer 21 Payments: 0 TIP#: Let With: 7S3298, 7S3415 Future Cost: 745 **0** Estimate Total: Pavement resurfacing from west of Rte. D to 1.8 miles east of Rte. BB. County: Hickory Engineering: 29 156 0 0 **US 54** Route: 7P3450 Job No.: R/W: 0 8.05 MPO: N Length: Construction: 1,614 Fund Cat: Taking Care Of System Fed: 1,439 State: 360 Local: FFOS: 0 0 Sec Cat: Thin Lift Overlay Awd Date: Fall 22 Anticipated Fed Cat: **NHPP** Payments: 0 TIP#: Let With: 7P3449, 7P3451, 7P3453, 7P3212 Future Cost: **0** Estimate Total: **1.799** Hickory Upgrade pedestrian facilities to comply with the ADA Transition Plan at various locations County: 20 362 282 0 Engineering: including Polk and Dallas Counties. \$329,000 Statewide Transportation Alternatives Route: RT P 7S3504 R/W: 0 10 0 Job No.: funds. MPO: N Length: 1.66 Construction: 1,189 Fund Cat: Taking Care Of System AC-State: **1.491** State: 372 Local: FFOS: 0 329 0 Sec Cat: N- Ada Trans Awd Date: 2024 Anticipated Fed Cat: STBG 0 Payments: TIP #: Let With: Future Cost: 0 Estimate Total: 1,863

^{*} Subject to the approval of the Transportation Improvement Program by the governing Metropolitan Planning Organization.



P.O. Box 270 Jefferson City, MO 65102

Construction contingency applied to construction cost in the year the project is awarded. Three percent project growth factor compounded annually is applied to right-of-way and construction costs in program years 2, 3, 4, and 5. STATE FISCAL YEAR PROJECT BUDGETING No inflation is applied to the Funding From Other Sources (FFOS) or Payments. 7/2021- 7/2022- 7/2023- 7/2024- 7/2025-Engineering includes PE costs, CE costs and R/W incidentals. 6/2022 6/2023 6/2024 6/2025 6/2026 **Prior Prog** County: Jasper Bridge deck sealing of multiple bridges at the Rte. 171 interchange. Project involves 22 107 0 Engineering: MO 249 bridges A6140, A6149 and A6165. Route: Job No.: 7P3105E R/W: Length: 0.46 MPO: Y Construction: 789 0 0 Fund Cat: Taking Care Of System 717 State: 179 Fed: Local: FFOS: A 0 0 0 Sec Cat: **Preventive Maint** Awd Date: Spring 22 Anticipated Fed Cat: NHPP Future Cost: Payments: TIP#: Let With: **0** Estimate Total: Jasper Repair slide at Rte. 171 in Carterville. County: Engineering: 187 296 0 0 Route: MO 249 7P3372C 0 0 Job No.: 2.49 MPO: Y Length: Construction: 2,225 0 Fund Cat: Taking Care Of System AC-State: 2,167 State: 541 Local FFOS: 0 Fall 22 **Routine Maintenance** Awd Date: Anticipated Fed Cat: STBG 0 Payments: TIP #: Let With: Future Cost: 0 Estimate Total: 2.708 Jasper Bridge improvements to bridges in Jasper, Lawrence, Greene, and Webster Counties, and County: 500 0 0 3,839 0 Engineering: IS 44 potential improvements in Dallas County, Includes I-44, Rtes. 96, H.V. and M. Design-Route: Job No.: 713420 **Build** project. R/W: 75 130.49 MPO: N Length: 38,810 0 0 Construction: Fund Cat: Taking Care Of System Fed: 34.180 State: 8.544 Local: 0 0 FFOS: 0 Awd Date: Anticipated Fed Cat: NHPP Sec Cat: Rehab And Reconst Winter 22 Payments: 0 TIP#: Future Cost: 0 Estimate Total: 43,224 Let With: Jasper Pavement resurfacing on High Street from Rte. 37 to 1-44 in Sarcoxie. County: 8 Engineering: 37 0 0 LP 44 Route: 7S3440 R/W: Job No.: 0 1.45 MPO: N Length: Construction: 364 Fund Cat: Taking Care Of System AC-State: 327 State: 82 Local: FFOS: 0 0 0 Sec Cat: Thin Lift Overlay Awd Date: Fall 22 Anticipated Fed Cat: STBG Payments: 0 TIP#: Let With: 7S3454 Future Cost: **0** Estimate Total: Jasper Add acceleration lane at I-44 in Fidelity. County: 30 0 0 0 Engineering: Route: IS 49 713530 R/W: 0 Job No.: 0.00 MPO: N Length: Construction: 209 Fund Cat: Flexible & Other AC-State: 191 State: 48 Local: FFOS: 0 0 0 0 Sec Cat: Regional Awd Date: Fall 21 Anticipated Fed Cat: NHPP 0 Payments: TIP#: Let With: 7P3401, 7I3008 Future Cost: 0 Estimate Total:

^{*} Subject to the approval of the Transportation Improvement Program by the governing Metropolitan Planning Organization.



Jasper

MO 66

0.99

Sec Cat: N- Ada Trans

7S2185G

Fund Cat: Taking Care Of System

MPO: Y

Let With:

Awd Date:

County:

Job No.:

Length:

TIP #:

Route:

2022-2026 Highway and Bridge Construction Schedule

P.O. Box 270 Jefferson City, MO 65102

200

0

Engineering:

Construction:

R/W:

FFOS:

Payments:

225

52

0

0

367

1,525

0

0

0

0

Construction contingency applied to construction cost in the year the project is awarded. Three percent project growth factor compounded annually is applied to right-of-way and construction costs in program years 2, 3, 4, and 5. STATE FISCAL YEAR PROJECT BUDGETING No inflation is applied to the Funding From Other Sources (FFOS) or Payments. 7/2021- 7/2022- 7/2023- 7/2024- 7/2025-Engineering includes PE costs, CE costs and R/W incidentals. 6/2022 6/2023 6/2024 6/2025 6/2026 **Prior Prog** Jasper County: Bridge replacement and add sidewalk on Range Line Road over Kansas City Southern Engineering: 997 542 0 0 LP 49 Railroad. Project involves bridge L0833. Route: 7S3285 Job No.: R/W: Length: 0.39 MPO: Y Construction: 4,642 0 Fund Cat: Taking Care Of System State: 1.036 FFOS: 0 0 0 NHPP Sec Cat: Rehab And Reconst Awd Date: Winter 22 Anticipated Fed Cat: Payments: 0 TIP#: **14HS-18** Let With: 0 Estimate Total: 6.183 Future Cost: Pavement, ADA Transition Plan, and operational improvements on 7th Street from County: Jasper Engineering: 50 2.113 1,297 0 Maiden Lane to Rte, 43 (Main Street) in Joplin, \$500,000 Statewide Transportation Route: MO 66 7S2185C 52 Alternatives funds. R/W: 0 0 Job No.: 0.97 MPO: Y Length: Construction: 0 0 6,474 0 Fund Cat: Taking Care Of System AC-State: 7,989 State: 1,997 Local FFOS: 0 500 Awd Date: Rehab And Reconst 2024 Anticipated Fed Cat: STBG Payments: TIP#: Let With: Future Cost: 0 Estimate Total: Jasper Pavement, ADA Transition Plan, and operational improvements on 7th Street from Rte. County: 1,019 1,044 1,234 0 Engineering: MO 66 43 (Main Street) to St. Louis Avenue in Joplin, \$300,000 Statewide Transportation Route: Job No.: 7S2185D Alternatives funds. R/W: 52 0 MPO: Y Length: 1.01 0 0 6,163 Construction: Fund Cat: Taking Care Of System AC-State: 7.609 State: 1,903 Local: 300 FFOS: 0 0 Awd Date: 2024 Anticipated Fed Cat: STBG Sec Cat: Rehab And Reconst Payments: 0 **Future Cost:** TIP#: 0 Estimate Total: 9,512 Let With: Upgrade pedestrian facilities to comply with the ADA Transition Plan on Seventh Street County: Jasper Engineering: 150 175 325 0 MO 66 from Rte. P (Schifferdecker Avenue) to Maiden Lane Avenue in Joplin. Route: 7S2185F R/W: 52 Job No.: Length: 0.99 MPO: Y Construction: 0 1,237 AC-State: 1,552 Fund Cat: Taking Care Of System 387 State: Local: FFOS: 0 0 Sec Cat: N- Ada Trans Awd Date: 2024 Anticipated Fed Cat: STBG Payments: 0 TIP#: Let With: Future Cost: 0 Estimate Total: 1.939

2024

from St. Louis Avenue to Loop 49 (Range Line Road) in Joplin.

Upgrade pedestrian facilities to comply with the ADA Transition Plan on Seventh Street

Anticipated Fed Cat:

Future Cost:

AC-State: 1.896

Apr-19-2021 Section 4 - 14 District Southwest Dollars in Thousands

State:

473

Local:

STBG

0 Estimate Total: 2,369

^{*} Subject to the approval of the Transportation Improvement Program by the governing Metropolitan Planning Organization.



P.O. Box 270 Jefferson City, MO 65102

Construction contingency applied to construction cost in the year the project is awarded. Three percent project growth factor compounded annually is applied to right-of-way and construction costs in program years 2, 3, 4, and 5. STATE FISCAL YEAR PROJECT BUDGETING No inflation is applied to the Funding From Other Sources (FFOS) or Payments. 7/2021- 7/2022- 7/2023- 7/2024- 7/2025-Engineering includes PE costs, CE costs and R/W incidentals. 6/2022 6/2023 6/2024 6/2025 6/2026 Prior Prog. County: Jasper Pavement preservation treatment on routes in Jasper, Barry, Christian, Lawrence, Engineering: 217 0 0 MO 96 Newton, and McDonald Counties. Includes Rtes. 96, 37, 39, 248, 14, 76 and 43. Route: Job No.: 7P3502 R/W: Length: 101.64 MPO: Y Construction: 2,760 0 Fund Cat: Taking Care Of System 596 AC-State: 2.381 State: Local: FFOS: 0 0 0 Sec Cat: **Preventive Maint** Awd Date: Winter 22 Anticipated Fed Cat: STBG Let With: 8S3247 Payments: 0 TIP#: Future Cost: 0 Estimate Total: 2,97 Jasper Bridge replacement over White Oak Creek. Project involves bridge H0083. County: Engineering: 196 366 0 0 0 MO 96 Route: 7S3171 Job No.: R/W: 2 0.04 MPO: N Length: 1.831 Construction: 0 Fund Cat: Taking Care Of System FFOS: Sec Cat: Rehab And Reconst Awd Date: Spring 22 Anticipated Fed Cat: NHPP Payments: TIP#: 15HS-18 Let With: Future Cost: 0 Estimate Total: 2.395 County: Jasper Bridge replacement over Rte.171 west of Carthage. Project involves bridge A3227. 380 401 4 0 Engineering: MO 96 Route: Job No.: 7S3501 R/W: 2 0 0.08 MPO: N Length: 2,923 0 0 Construction: Fund Cat: Taking Care Of System State: Local: 0 FFOS: 0 0 Awd Date: 2024 Anticipated Fed Cat: NHPP Sec Cat: Rehab And Reconst Payments: 0 **Future Cost:** TIP#: 0 Estimate Total: 3,710 Let With: Jasper Payment to Carthage for addition of roundabout at I-49 southbound exit ramp and Dr. County: 5 0 Engineering: 0 0 RT HH Russell Smith Way in Carthage. \$1,333,841 Cost Share funds. Route: 7S3378 R/W: Job No.: Length: 0.33 MPO: N Construction: 1.334 AC-State: 1,071 Fund Cat: Flexible & Other 268 State: Local: FFOS: 1,334 0 0 0 Anticipated Fed Cat: Sec Cat: Regional Awd Date: N/A STBG Payments: 0 TIP#: Let With: Future Cost: 0 Estimate Total: 1.345 Jasper Upgrade pedestrian facilities to comply with the ADA Transition Plan at various locations County: 218 975 0 0 0 Engineering: Route: Various in Joplin, Carthage, Carl Junction, Duenweg, Alba, Oronogo, Webb City, and Carterville. 7P3419 \$806,000 Statewide Transportation Alternatives funds. R/W: Job No.: 20 0.00 MPO: Y Length: Construction: 2,134 Fund Cat: Taking Care Of System AC-State: **2.503** State: **626** Local: FFOS: 0 0 806 0 Anticipated Fed Cat: Sec Cat: N- Ada Trans Awd Date: Spring 22 STBG 0 Payments: TIP #: Let With: Future Cost: 0 Estimate Total: 3,347

^{*} Subject to the approval of the Transportation Improvement Program by the governing Metropolitan Planning Organization.



P.O. Box 270 Jefferson City, MO 65102

Construction contingency applied to construction cost in the year the project is awarded. Three percent project growth factor compounded annually is applied to right-of-way and construction costs in program years 2, 3, 4, and 5. STATE FISCAL YEAR PROJECT BUDGETING No inflation is applied to the Funding From Other Sources (FFOS) or Payments. 7/2021- 7/2022- 7/2023- 7/2024- 7/2025-Engineering includes PE costs, CE costs and R/W incidentals. 6/2022 6/2023 6/2024 6/2025 Prior Prog. 6/2026 County: Lawrence Bridge replacement over I-44 west of Mount Vernon. Project involves bridge R0198. 129 2 2 2 139 Engineering: **CRD 1100** Route: Job No.: 7P2229E R/W: Length: 0.04 MPO: N Construction: 0 0 1,105 Fund Cat: Taking Care Of System AC-State: 1.107 State: 274 Local: FFOS: 0 0 0 Sec Cat: Rehab And Reconst Awd Date: 2026 Anticipated Fed Cat: STBG Payments: 0 TIP#: Let With: Future Cost: 0 Estimate Total: 1,388 Railroad crossing safety improvements at various locations from Western Avenue in Lawrence Engineering: County: 201 277 0 0 0 Marionville to County Road 194 west of Republic. \$1,689,000 Consolidated Rail **US 60** Route: Infrastructure and Safety Improvements Program and \$1,519,000 Grade Crossing Safety R/W: 88 Job No.: 7P3433 Construction: 2,695 0 10.69 Length: MPO: N Fund Cat: Flexible & Other State: Local: AC-State: 2,447 613 FFOS: 2,783 Regional Awd Date: Winter 22 Anticipated Fed Cat: Sec Cat: 0 Payments: Let With: 8P3197 TIP #: Future Cost: **0** Estimate Total: County: Lawrence Pavement resurfacing and add turn lanes at various locations from Rte, 14 in Marionville 0 74 349 0 Engineering: **US 60** Route: to County Road 194. Job No.: 7P3434 R/W: 2 0 9.44 MPO: N Length: 3,643 0 Construction: Fund Cat: Taking Care Of System State: Local: 0 0 FFOS: 0 Awd Date: Fall 22 Anticipated Fed Cat: NHPP Sec Cat: Thin Lift Overlay Payments: 0 TIP#: Future Cost: 0 Estimate Total: 4,068 Let With: Pavement resurfacing from Rte. 60 in Verona to west of Cowan Drive in Aurora. County: Lawrence Engineering: 11 68 0 0 **BU 60** Route: 7S3442 R/W: Job No.: 0 Length: 4.46 MPO: N Construction: 699 AC-State: Fund Cat: Taking Care Of System 623 155 State: Local: FFOS: 0 0 Sec Cat: Thin Lift Overlay Awd Date: Fall 22 Anticipated Fed Cat: STBG Payments: 0 TIP#: Let With: 7P3455, 7S3444 Future Cost: **0** Estimate Total: Lawrence Pavement resurfacing from Rte. H in Monett to Rte. 60. County: 45 64 0 0 Engineering: Route: BU 60 0 7S3444 R/W: 0 Job No.: 4.06 MPO: N Length: Construction: 655 Fund Cat: Taking Care Of System AC-State: 612 State: 152 Local: FFOS: 0 0 0 Sec Cat: Thin Lift Overlay Awd Date: Fall 22 Anticipated Fed Cat: STBG 0 Payments: TIP#: Let With: 7P3455, 7S3442 Future Cost: 0 Estimate Total:

^{*} Subject to the approval of the Transportation Improvement Program by the governing Metropolitan Planning Organization.





P.O. Box 270 Jefferson City, MO 65102

Construction contingency applied to construction cost in the year the project is awarded. Three percent project growth factor compounded annually is applied to right-of-way and construction costs in program years 2, 3, 4, and 5. STATE FISCAL YEAR PROJECT BUDGETING No inflation is applied to the Funding From Other Sources (FFOS) or Payments. 7/2021- 7/2022- 7/2023- 7/2024- 7/2025-Engineering includes PE costs, CE costs and R/W incidentals. 6/2022 **Prior Prog** 6/2023 6/2024 6/2025 6/2026 County: Lawrence Bridge replacement and culvert replacement over the Spring River and Spring Creek. 17 247 248 Engineering: MO 97 Project involves bridges L0180 and Y0134. Route: Job No.: 783381 R/W: 2 Length: 0.59 MPO: N Construction: 1,877 0 Fund Cat: Taking Care Of System Fed: 1.901 State: 473 Local: FFOS: 0 0 0 Sec Cat: Rehab And Reconst Awd Date: 2023 Anticipated Fed Cat: NHPP Payments: 0 TIP#: Let With: Future Cost: 0 Estimate Total: 2.391 Lawrence Pavement resurfacing from Rte. 39 to Bus. 60 in Verona. County: Engineering: 2 7 55 0 Route: RT P 7S3494 0 0 Job No.: 5.60 MPO: N Length: 578 Construction: 0 0 Fund Cat: Taking Care Of System AC-State: 514 State: 128 Local FFOS: Thin Lift Overlay Awd Date: 2024 Anticipated Fed Cat: STBG Payments: TIP #: Let With: Future Cost: 0 Estimate Total: Lawrence Upgrade pedestrian facilities to comply with the ADA Transition Plan at various locations County: 498 0 310 0 Engineering: Various in Lawrence County. Route: Job No.: 7P3527 R/W: 10 0 0.00 MPO: N Length: 1,502 0 Construction: Fund Cat: Taking Care Of System AC-State: 1.856 State: Local: 0 0 FFOS: 0 Awd Date: 2023 Anticipated Fed Cat: STBG Sec Cat: N- Ada Trans Payments: 0 Let With: 7S3472 TIP#: **Future Cost:** 0 Estimate Total: 2,320 Upgrade pedestrian facilities to comply with the ADA Transition Plan at various locations County: Lawrence Engineering: 146 185 0 0 Various in Monett. \$372,000 Statewide Transportation Alternatives funds. Route: 7S3472 R/W: Job No.: 48 0.00 MPO: N Length: Construction: 891 AC-State: 1,015 Fund Cat: Taking Care Of System 255 State: Local: FFOS: 0 372 0 Sec Cat: N- Ada Trans Awd Date: 2023 Anticipated Fed Cat: STBG Payments: 0 TIP#: Let With: 7P3527 Future Cost: **0** Estimate Total: **1.270 McDonald** Bridge replacement over the Elk River. Project involves bridge A0826. County: 22 407 402 0 0 Engineering: Route: MO 43 7S3379 R/W: 2 0 Job No.: 0.08 MPO: N Length: Construction: 2,994 Fund Cat: Taking Care Of System Fed: **3.045** State: 760 Local: FFOS: 0 0 0 Sec Cat: Rehab And Reconst Awd Date: 2023 Anticipated Fed Cat: NHPP 0 Payments: TIP #: Let With: Future Cost: 0 Estimate Total: 3,827

^{*} Subject to the approval of the Transportation Improvement Program by the governing Metropolitan Planning Organization.



P.O. Box 270 Jefferson City, MO 65102

Construction contingency applied to construction cost in the year the project is awarded. Three percent project growth factor compounded annually is applied to right-of-way and construction costs in program years 2, 3, 4, and 5. STATE FISCAL YEAR PROJECT BUDGETING No inflation is applied to the Funding From Other Sources (FFOS) or Payments. 7/2021- 7/2022- 7/2023- 7/2024- 7/2025-Engineering includes PE costs, CE costs and R/W incidentals. 6/2022 6/2023 6/2024 Prior Prog. 6/2025 6/2026 County: McDonald Job Order Contracting for pavement repair from Rte. 59 to 0.7 mile south of Rte. H. 18 0 Engineering: IS 49 Route: Job No.: 713459 R/W: 10.74 MPO: Y Length: Construction: 120 0 0 Fund Cat: Taking Care Of System AC-State: 124 State: 14 Local: FFOS: 0 0 0 0 Sec Cat: **Preventive Maint** Awd Date: Winter 22 Anticipated Fed Cat: NHPP Payments: 0 TIP#: Let With: Future Cost: **0** Estimate Total: McDonald Job Order Contracting for payement repair from Rte. 59 to 0.7 mile south of Rte. H. County: Engineering: 0 18 0 Route: IS 49 713517 0 0 Job No.: 10.74 MPO: Y Length: Construction: 0 127 0 Fund Cat: Taking Care Of System AC-State: 130 State: 15 Local FFOS: NHPP Preventive Maint Awd Date: 2024 Anticipated Fed Cat: 0 Payments: TIP #: Let With: Future Cost: 0 Estimate Total: **McDonald** Streambank stabilization and pedestrian improvements from Rte. 90 west junction to Rte. County: 388 0 17 286 0 Engineering: MO 59 90 east junction (Main Street) in Noel. Route: Job No.: 7P3428 R/W: 25 0 0.32 MPO: N Length: 1,361 0 Construction: Fund Cat: Taking Care Of System AC-State: 1.352 State: Local: 0 FFOS: 0 0 Awd Date: Fall 22 Anticipated Fed Cat: **STBG** Sec Cat: Rehab And Reconst Payments: TIP#: **Future Cost: 0** Estimate Total: **2,07**? Let With: Pavement resurfacing from south of Goodin Hollow Road to the Arkansas State line and County: McDonald 7 Engineering: 236 332 0 0 **US 71** add turn lane at Rains Road, Route: 7P3260 R/W: 5 Job No.: 0 Length: 8.99 MPO: Y Construction: 3,484 Fund Cat: Taking Care Of System Fed: 3,063 State: 765 Local: FFOS: 0 0 Sec Cat: Thin Lift Overlay Awd Date: Fall 22 Anticipated Fed Cat: NHPP Payments: 0 TIP#: Let With: 7S3443 Future Cost: 0 Estimate Total: 4.064 **McDonald** Pavement resurfacing from Rte. 59 to 0.3 mile west of Patterson Street in Anderson. County: 8 15 0 0 Engineering: Route: MO 76 7S3438 R/W: 0 Job No.: 0.25 MPO: N Length: Construction: 140 Fund Cat: Taking Care Of System AC-State: 130 State: 33 Local: FFOS: 0 0 0 Sec Cat: Thin Lift Overlay Awd Date: Summer 22 Anticipated Fed Cat: STBG 0 Payments: TIP#: Let With: 7S3445, 7S3446, 7S3448 Future Cost: 0 Estimate Total:

^{*} Subject to the approval of the Transportation Improvement Program by the governing Metropolitan Planning Organization.



P.O. Box 270 Jefferson City, MO 65102

Construction contingency applied to construction cost in the year the project is awarded. Three percent project growth factor compounded annually is applied to right-of-way and construction costs in program years 2, 3, 4, and 5. STATE FISCAL YEAR PROJECT BUDGETING No inflation is applied to the Funding From Other Sources (FFOS) or Payments. 7/2021- 7/2022- 7/2023- 7/2024- 7/2025-Engineering includes PE costs, CE costs and R/W incidentals. 6/2022 6/2024 6/2025 6/2026 Prior Prog. 6/2023 County: McDonald Pavement resurfacing and add rumblestripes from Rte. U to 0.2 mile east of Old Exeter Engineering: 155 169 **MO 76** Road and on Bus. 37 (Main Street) from east of County Road 2182 to 5th Street in Route: Job No.: 783447 Cassville. R/W: Length: 16.73 MPO: N Construction: 2,291 0 Fund Cat: Taking Care Of System AC-State: 2.093 522 Local: State: FFOS: 0 0 0 Sec Cat: Thin Lift Overlay Awd Date: Fall 22 Anticipated Fed Cat: STBG Let With: 7P3437 Payments: 0 TIP#: Future Cost: 0 Estimate Total: 2,61 McDonald Pavement resurfacing from the Oklahoma State line to Rte. 43. County: Engineering: 8 12 0 0 Route: MO 76 7S3448 0 Job No.: 0.65 MPO: N Length: Construction: 102 0 Fund Cat: Taking Care Of System AC-State: 98 State: 24 Local FFOS: 0 Thin Lift Overlay Awd Date: Summer 22 Anticipated Fed Cat: STBG O Payments: TIP #: Let With: 7S3445, 7S3446, 7S3438 Future Cost: 0 Estimate Total: McDonald Bridge improvement over Little Sugar Creek 1.3 miles east of Jane. Project involves County: 295 6 314 0 Engineering: MO 90 Route: bridge P0973. Job No.: 7S0532 R/W: 10 0 0.08 MPO: Y Length: 2,464 0 0 Construction: Fund Cat: Taking Care Of System State: Local: FFOS: 0 0 0 Awd Date: 2024 Anticipated Fed Cat: **NHPP** Sec Cat: Rehab And Reconst Payments: **Future Cost:** TIP#: 0 Estimate Total: 3,089 Let With: Bridge rehabilitation over Indian Creek. Project involves bridge R0567. County: McDonald Engineering: 52 7 114 0 RT C Route: 7S3523 R/W: 2 0 Job No.: Length: 0.23 MPO: N Construction: 847 Fund Cat: Taking Care Of System Fed: 819 State: 203 Local: FFOS: 0 0 Sec Cat: Rehab And Reconst Awd Date: 2024 Anticipated Fed Cat: NHPP Payments: 0 TIP#: Let With: Future Cost: 0 Estimate Total: 1.022 McDonald Pavement resurfacing from end of state maintenance to Rte. 59 in Anderson. County: 13 78 0 0 Engineering: Route: RT F 0 7S3445 R/W: 0 Job No.: 8.26 MPO: N Length: Construction: 794 Fund Cat: Taking Care Of System AC-State: 708 State: 177 Local: FFOS: 0 0 0 Thin Lift Overlay Sec Cat: Awd Date: Summer 22 Anticipated Fed Cat: **STBG** 0 Payments: TIP#: Let With: 7S3446, 7S3448, 7S3438 Future Cost: 0 Estimate Total:

^{*} Subject to the approval of the Transportation Improvement Program by the governing Metropolitan Planning Organization.





P.O. Box 270 Jefferson City, MO 65102

Construction contingency applied to construction cost in the year the project is awarded. Three percent project growth factor compounded annually is applied to right-of-way and construction costs in program years 2, 3, 4, and 5. STATE FISCAL YEAR PROJECT BUDGETING No inflation is applied to the Funding From Other Sources (FFOS) or Payments. 7/2021- 7/2022- 7/2023- 7/2024- 7/2025-Engineering includes PE costs, CE costs and R/W incidentals. 6/2022 6/2023 6/2024 6/2025 6/2026 **Prior Prog** County: McDonald Pavement resurfacing from Rte. 90 in Noel to Bus. 71 in Pineville. 26 75 0 Engineering: RT H Route: Job No.: 783307 R/W: 7.07 MPO: Y Length: Construction: 744 0 0 Fund Cat: Taking Care Of System AC-State: 655 State: 164 Local: FFOS: A 0 0 0 Sec Cat: Thin Lift Overlay Awd Date: Fall 21 Anticipated Fed Cat: STBG Payments: 0 TIP#: Let With: 7S3304, 7S3305, 7L21ROA **0** Estimate Total: Future Cost: McDonald Pavement resurfacing from Rte. 71 to the Arkansas State line. County: Engineering: 8 12 0 0 Route: RT OO 7S3443 0 Job No.: Length: 0.31 MPO: Y Construction: 106 Fund Cat: Taking Care Of System 101 State: 25 AC-State: Local FFOS: 0 Fall 22 Sec Cat: Thin Lift Overlay Awd Date: Anticipated Fed Cat: STBG 0 Payments: TIP #: Let With: 7P3260 Future Cost: 0 Estimate Total: **McDonald** Upgrade pedestrian facilities to comply with the ADA Transition Plan at various County: 0 196 119 0 Engineering: Various locations. Route: Job No.: 7S3519 R/W: 12 0 0.00 MPO: N Length: 0 568 0 Construction: Fund Cat: Taking Care Of System AC-State: State: Local: 0 FFOS: 0 0 Awd Date: 2023 Anticipated Fed Cat: **STBG** Sec Cat: N- Ada Trans Payments: 0 TIP#: Let With: Future Cost: **0** Estimate Total: Pavement resurfacing from the Kansas State line to I-44. County: Newton 19 Engineering: 36 0 0 0 **US 166** Route: 7P3401 R/W: Job No.: 0.64 MPO: Y Length: Construction: 356 Fund Cat: Taking Care Of System Fed: 314 State: 78 Local: FFOS: 0 0 Sec Cat: Thin Lift Overlay Awd Date: Fall 21 Anticipated Fed Cat: **NHPP** Payments: 0 TIP#: Let With: 7I3008, 7I3530 Future Cost: **0** Estimate Total: Newton Pavement resurfacing from the Oklahoma State line to 0.4 mile east of Loop 49 (Range County: 91 538 0 0 0 Engineering: Route: IS 44 Line Road) including portions of the welcome center and truck parking at mile marker 713008 R/W: Job No.: 1.9. 9.24 MPO: Y Length: Construction: 5,344 Fund Cat: Taking Care Of System Fed: 5,295 587 Local: State: FFOS: 0 0 0 Sec Cat: Rehab And Reconst Awd Date: Fall 21 Anticipated Fed Cat: NHPP 0 Payments: TIP #: Let With: 7P3401, 7I3530 Future Cost: 0 Estimate Total: 5,973

^{*} Subject to the approval of the Transportation Improvement Program by the governing Metropolitan Planning Organization.



P.O. Box 270 Jefferson City, MO 65102

Three percent project growth factor compounded annually is applied to right-of-way and construction costs in program years 2, 3, 4, and 5. STATE FISCAL YEAR PROJECT BUDGETING No inflation is applied to the Funding From Other Sources (FFOS) or Payments. 7/2021- 7/2022- 7/2023- 7/2024- 7/2025-

Engineering includes PE costs, CE costs and R/W incidentals.	Prior Prog.	6/2022	6/2023	6/2024	6/2025	6/2026
County: Newton Route: IS 44 Job No.: 713461 Job Order Contracting for pavement repair from the Oklahoma State line to Rte. 360 in Er	Ingineering: 0 R/W: 0	38	0	0	0	
Length: 69.11 MPO: Y	onstruction:	400	0	0	0	
Fund Cat: Taking Care Of System AC-State: 394 State: 44 Local: 0	FFOS: 0	0	0	0	0	
Sec Cat: Preventive Maint Awd Date: Winter 22 Anticipated Fed Cat: NHPP				-		,
TIP #: Let With: Future Cost: 0 Estimate Total: 438	Payments: 0	0	0	0	0	
County: Newton Route: IS 44 Job No.: 713514 Job Order Contracting for pavement repair from the Oklahoma State line to Rte. 360 in Greene County.	ngineering: 0 R/W: 0	0	0	38	0	(
Langthi 60.11 MDO: V	· I			v		
Fund Cat: Taking Care Of System AC-State: 416 State: 46 Local: 0	onstruction: 0	0	0	424	0	
Sec Cat: Preventive Maint Awd Date: 2024 Anticipated Fed Cat: NHPP	FFOS: 0	0	0	0	0	(
	Payments: 0	0	0	0	0	(
Route: IS 44 Includes I-44, Rtes. 160, 76 and 60.	Ingineering: 0	73	0	0	0	(
Job No.: 7P3389	R/W: 0	0	0	0	0	(
	onstruction: 0	604	0	0	0	0
Fund Cat: Safety Fed: 610 State: 67 Local: 0	FFOS: 0	0	0	0	0	-
Sec Cat: Safety Awd Date: Fall 21 Anticipated Fed Cat: Safety TIP #: Let With: Future Cost: 0 Estimate Total: 677	Payments: 0	0	0	0	0	(
County: Newton Pavement resurfacing from Loop 49 in Neosho to the Arkansas State line including the	Ingineering: 0	74	382	0	0	(
Route: MO 59 culvert on Splitlog Road and curve widening at Rte. EE west intersection. Project involves culvert A4335.	R/W: 0	0	0	0	0	(
Length: 23.18 MPO: N	onstruction: 0	0	3,996	0	0	(
Fund Cat: Taking Care Of System AC-State: 3,562 State: 890 Local: 0	FFOS: 0	0	0	0	0	
Sec Cat: Thin Lift Overlay Awd Date: Summer 22 Anticipated Fed Cat: STBG						
TIP #: Let With: 783445 , 783448 , 783438 Future Cost: 0 Estimate Total: 4,452	Payments: 0	0	0	0	0	(
	Ingineering: 4	2	117	628	0	0
Route: US 60 Job No.: 7P3386	R/W: 0	0	0	0	0	(
Length: 41.74 MPO: N	onstruction: 0	0	0	7,121	0	(
Fund Cat: Taking Care Of System Fed: 6,296 State: 1,572 Local: 0	FFOS: 0					
Sec Cat: Thin Lift Overlay Awd Date: 2024 Anticipated Fed Cat: NHPP		0	0	0	0	(
TIP #: Let With: Future Cost: 0 Estimate Total: 7,872	Payments: 0	0	0	0	0	(

^{*} Subject to the approval of the Transportation Improvement Program by the governing Metropolitan Planning Organization.

Apr-19-2021 Section 4 - 21 **District Southwest Dollars in Thousands**



P.O. Box 270 Jefferson City, MO 65102

Construction contingency applied to construction cost in the year the project is awarded. Three percent project growth factor compounded annually is applied to right-of-way and construction costs in program years 2, 3, 4, and 5. STATE FISCAL YEAR PROJECT BUDGETING No inflation is applied to the Funding From Other Sources (FFOS) or Payments. 7/2021- 7/2022- 7/2023- 7/2024- 7/2025-Engineering includes PE costs, CE costs and R/W incidentals. 6/2022 6/2023 6/2024 6/2025 6/2026 Prior Prog. County: Newton Pavement resurfacing from Rtes. 60 and 59 north junction 2.2 miles west of Granby to Engineering: 8 118 BU 60 Rtes. 60 and 59 south junction in Neosho. Route: Job No.: 7S3390 R/W: Length: 7.00 MPO: N Construction: 0 1,259 0 Fund Cat: Taking Care Of System Fed: **1.115** State: 279 Local: FFOS: 0 A 0 Sec Cat: Thin Lift Overlay Awd Date: 2024 Anticipated Fed Cat: NHPP 0 Estimate Total: 1,398 Payments: TIP#: Let With: Future Cost: Newton Pavement resurfacing from I-44 to Rte. P. County: Engineering: 94 105 0 0 Route: MO 86 7S3454 0 0 Job No.: 6.30 MPO: Y Length: Construction: 1.349 0 Fund Cat: Taking Care Of System AC-State: 1,238 State: 310 Local: FFOS: 0 Fall 22 Thin Lift Overlay Awd Date: Anticipated Fed Cat: STBG 0 Payments: TIP #: Let With: 7S3440 Future Cost: 0 Estimate Total: Newton Payment to Neosho to construct a roundabout on Loop 49 at Hammer Road. \$1,159,696 County: 0 0 12 0 Engineering: MO 86 Cost Share funds. Route: Job No.: 7S3487 R/W: 0.10 MPO: N Length: 1,160 0 Construction: Fund Cat: Flexible & Other AC-State: State: Local: 0 0 0 FFOS: 1,160 Awd Date: Anticipated Fed Cat: STBG Sec Cat: Regional N/A Payments: 0 TIP#: Let With: Future Cost: 0 Estimate Total: 1,178 Pavement resurfacing from Rte. 60 in Granby to Rte. 86. County: Newton 2 Engineering: 6 21 0 RT B Route: 7S3496 R/W: 0 Job No.: Length: 2.63 MPO: N Construction: 210 AC-State: Fund Cat: Taking Care Of System 192 State: 47 Local: FFOS: 0 0 Sec Cat: Thin Lift Overlay Awd Date: 2024 Anticipated Fed Cat: **STBG** Payments: 0 TIP#: Let With: Future Cost: **0** Estimate Total: Newton Pavement resurfacing from Mink Drive in Neosho to Rte. 76 in Longview. County: 91 0 0 0 Engineering: Route: RT D 0 7S3304 R/W: Job No.: 13.06 MPO: N Length: Construction: 910 Fund Cat: Taking Care Of System AC-State: 801 State: 200 Local: FFOS: 0 0 0 0 Sec Cat: Thin Lift Overlay Awd Date: Fall 21 Anticipated Fed Cat: STBG 0 Payments: TIP#: Let With: 7S3305, 7L21ROA, 7S3307 Future Cost: 0 Estimate Total: 1,015

^{*} Subject to the approval of the Transportation Improvement Program by the governing Metropolitan Planning Organization.



P.O. Box 270 Jefferson City, MO 65102

Construction contingency applied to construction cost in the year the project is awarded. Three percent project growth factor compounded annually is applied to right-of-way and construction costs in program years 2, 3, 4, and 5. STATE FISCAL YEAR PROJECT BUDGETING No inflation is applied to the Funding From Other Sources (FFOS) or Payments. 7/2021- 7/2022- 7/2023- 7/2024- 7/2025-Engineering includes PE costs, CE costs and R/W incidentals. 6/2022 6/2024 6/2025 6/2026 **Prior Prog** 6/2023 County: Newton Bridge rehabilitation over Shoal Creek 1.3 miles north of Granby. Project involves bridge 47 Engineering: 234 0 RT E Route: Job No.: 7P3191B R/W: 2 Length: 0.48 MPO: N Construction: 977 0 0 Fund Cat: Taking Care Of System FFOS: 0 0 0 Anticipated Fed Cat: NHPP Sec Cat: Rehab And Reconst Awd Date: Winter 22 Payments: 0 TIP#: Let With: **7P3191C** 0 Estimate Total: 1,260 Future Cost: Newton Guardrail upgrades on bridge over Burlington Northern Santa Fe Railroad north of County: Engineering: 22 0 0 0 Route: RT E Shoal Creek. Project involves bridge A3305. 7P3191C R/W: 2 Job No.: Length: 0.07 MPO: N 73 Construction: 0 Fund Cat: Taking Care Of System **78** State: 19 Fed: Local FFOS: **Routine Maintenance** Awd Date: Winter 22 Anticipated Fed Cat: NHPP Payments: 0 TIP #: Let With: 7P3191B Future Cost: 0 Estimate Total: Newton Pavement resurfacing from Rte. J east of Diamond to Rte. 60 in Granby. County: 2 6 41 0 Engineering: RT E Route: Job No.: 7S3497 R/W: 0 0 5.26 MPO: N Length: 417 0 0 Construction: Fund Cat: Taking Care Of System AC-State: State: Local: 0 0 FFOS: 0 Awd Date: 2024 Anticipated Fed Cat: **STBG** Sec Cat: Thin Lift Overlay Payments: 0 TIP#: Future Cost: 466 Let With: **0** Estimate Total: County: Newton Pavement resurfacing from Rte. 86 to Rte. 60 in Neosho. 0 Engineering: 17 0 0 RT HH Route: 7S3305 R/W: Job No.: 1.53 MPO: N Length: Construction: 116 AC-State: Fund Cat: Taking Care Of System 107 State: 26 Local: FFOS: 0 0 0 Sec Cat: Thin Lift Overlay Awd Date: Fall 21 Anticipated Fed Cat: STBG Payments: 0 TIP#: Let With: 7S3304, 7L21ROA, 7S3307 Future Cost: **0** Estimate Total: Newton Upgrade pedestrian facilities to comply with the ADA Transition Plan from east of Shartel County: 37 51 0 0 0 Engineering: Route: RT HH Road to Freeman Road in Neosho. 7S3367F R/W: 2 Job No.: 0.43 MPO: N Length: Construction: 220 Fund Cat: Taking Care Of System AC-State: 220 State: 53 Local: FFOS: 0 0 0 0 Sec Cat: N- Ada Trans Awd Date: Winter 22 Anticipated Fed Cat: STBG 0 Payments: TIP #: Let With: Future Cost: 0 Estimate Total:

^{*} Subject to the approval of the Transportation Improvement Program by the governing Metropolitan Planning Organization.



P.O. Box 270 Jefferson City, MO 65102

Construction contingency applied to construction cost in the year the project is awarded. Three percent project growth factor compounded annually is applied to right-of-way and construction costs in program years 2, 3, 4, and 5. STATE FISCAL YEAR PROJECT BUDGETING No inflation is applied to the Funding From Other Sources (FFOS) or Payments. 7/2021- 7/2022-7/2023- 7/2024- 7/2025-Engineering includes PE costs, CE costs and R/W incidentals. 6/2022 6/2025 6/2026 Prior Prog. 6/2023 6/2024 County: Newton Upgrade pedestrian facilities to comply with the ADA Transition Plan at various locations Engineering: 50 419 276 Various including Jasper County. Route: Job No.: 7S3506 R/W: 62 Length: 0.00 MPO: N Construction: 0 1,466 0 Fund Cat: Taking Care Of System AC-State: 1.819 State: 454 Local: FFOS: 0 0 0 Sec Cat: N- Ada Trans Awd Date: 2024 Anticipated Fed Cat: STBG Payments: 0 TIP#: Let With: Future Cost: 0 Estimate Total: 2,273 **Pettis** Pavement resurfacing on southbound lanes from Rte. 52 to 0.8 mile north of Rte. 52 in County: Engineering: 10 60 0 0 Route: **US 65** Benton County. 7P3451 0 0 Job No.: Length: 4.30 MPO: N Construction: 0 607 0 Fund Cat: Taking Care Of System 542 State: 135 Local Fed: FFOS: 0 Thin Lift Overlay Awd Date: Fall 22 Anticipated Fed Cat: NHPP 0 Payments: TIP #: Let With: 7P3450, 7P3449, 7P3453, 7P3212 Future Cost: 0 Estimate Total: Polk Pavement resurfacing from Rte. 13 to Rte. D in Bolivar. County: 10 0 0 60 0 Engineering: MO 32 Route: Job No.: 7P3278 R/W: 2.98 MPO: N Length: 593 0 0 Construction: Fund Cat: Taking Care Of System State: Local: 0 0 FFOS: 0 0 Awd Date: Anticipated Fed Cat: **NHPP** Sec Cat: Thin Lift Overlay Summer 21 Payments: 0 Let With: 7S3279 TIP#: Future Cost: **0** Estimate Total: Pavement resurfacing on Springfield Avenue from Rte. 32 (Broadway Street) to Rte. 13 in County: Polk 11 Engineering: 71 0 0 0 MO 83 Bolivar. Route: 7S3279 R/W: Job No.: 2.80 MPO: N Length: Construction: 681 Fund Cat: Taking Care Of System Fed: 602 State: 150 Local: FFOS: 0 0 0 0 Sec Cat: Thin Lift Overlay Awd Date: Summer 21 Anticipated Fed Cat: **NHPP** Payments: 0 TIP#: Let With: 7P3278 Future Cost: **0** Estimate Total: Polk Bridge rehabilitation over Piper Creek 2 miles north of Bolivar. Project involves bridge County: 12 4 77 0 Engineering: Route: RT D A2638. 2 0 7S3509 R/W: Job No.: 0.06 MPO: N Length: Construction: 583 Fund Cat: Taking Care Of System 544 State: 134 Local: FFOS: 0 0 0 Sec Cat: Rehab And Reconst Awd Date: 2024 Anticipated Fed Cat: NHPP 0 Payments: TIP #: Let With: Future Cost: 0 Estimate Total:

^{*} Subject to the approval of the Transportation Improvement Program by the governing Metropolitan Planning Organization.





P.O. Box 270 Jefferson City, MO 65102

Construction contingency applied to construction cost in the year the project is awarded. Three percent project growth factor compounded annually is applied to right-of-way and construction costs in program years 2, 3, 4, and 5. STATE FISCAL YEAR PROJECT BUDGETING No inflation is applied to the Funding From Other Sources (FFOS) or Payments. 7/2021- 7/2022- 7/2023- 7/2024- 7/2025-Engineering includes PE costs, CE costs and R/W incidentals. 6/2022 6/2023 Prior Prog. 6/2024 6/2025 6/2026 County: Polk Culvert replacement over Pratter Branch 0.2 mile west of Rock Prairie. Project involves 2 51 53 Engineering: RTZculvert W0507. Route: Job No.: 7S3368B R/W: 2 Length: 0.02 MPO: N Construction: 0 397 0 Fund Cat: Taking Care Of System 505 Fed: State: Local: FFOS: 0 0 0 Sec Cat: Rehab And Reconst Awd Date: 2024 Anticipated Fed Cat: State Payments: 0 TIP#: Let With: Future Cost: **0** Estimate Total: St. Clair Pavement improvements on the southbound lanes from SE 1100 Road to NE 201 Road. County: Engineering: 1 1 42 Route: MO 13 7P3034B Job No.: 0 1.27 MPO: N Length: Construction: 0 860 Fund Cat: Taking Care Of System 725 State: 180 Fed: Local FFOS: 0 Thin Lift Overlay Awd Date: 2025 Anticipated Fed Cat: NHPP 0 Payments: TIP #: Let With: Future Cost: 0 Estimate Total: St. Clair Bridge replacement over Simms Creek 4 miles west of Roscoe. Project involves bridge County: 97 0 0 187 0 Engineering: MO 82 J0305. Route: Job No.: 7P3107E R/W: 2 0.03 MPO: N Length: 992 0 0 Construction: Fund Cat: Taking Care Of System State: Local: 0 0 FFOS: 0 0 Anticipated Fed Cat: NHPP Sec Cat: Rehab And Reconst Awd Date: Spring 22 Payments: TIP#: Future Cost: 0 Estimate Total: 1,278 Let With: Bridge rehabilitation over the Sac River at Truman Lake. Project involves bridge A3905. County: St. Clair Engineering: 129 227 0 0 MO 82 Route: 7P3477 R/W: 2 Job No.: 0 0.14 MPO: N Length: Construction: 1,676 Fund Cat: Taking Care Of System Fed: 1,629 405 State: Local: FFOS: 0 0 Sec Cat: Rehab And Reconst Awd Date: 2023 Anticipated Fed Cat: NHPP Payments: 0 TIP#: Let With: Future Cost: **0** Estimate Total: **2.03**4 St. Clair Bridge rehabilitation over Truman Reservoir. Project involves bridge A4070. County: 2 16 84 0 Engineering: Route: MO 82 2 7P3534 R/W: 0 Job No.: 0.09 MPO: N Length: Construction: 638 Fund Cat: Taking Care Of System Fed: 595 State: 147 Local: FFOS: 0 0 0 Sec Cat: Rehab And Reconst Awd Date: 2024 Anticipated Fed Cat: NHPP 0 Payments: TIP #: Let With: Future Cost: 0 Estimate Total:

^{*} Subject to the approval of the Transportation Improvement Program by the governing Metropolitan Planning Organization.



P.O. Box 270 Jefferson City, MO 65102

Construction contingency applied to construction cost in the year the project is awarded. Three percent project growth factor compounded annually is applied to right-of-way and construction costs in program years 2, 3, 4, and 5. STATE FISCAL YEAR PROJECT BUDGETING No inflation is applied to the Funding From Other Sources (FFOS) or Payments. 7/2021- 7/2022- 7/2023- 7/2024- 7/2025-Engineering includes PE costs, CE costs and R/W incidentals. 6/2022 Prior Prog. 6/2023 6/2024 6/2025 6/2026 County: St. Clair Bridge rehabilitation over Coon Creek 4.7 miles north of Rte. 54. Project involves bridge 58 103 Engineering: RT V Route: Job No.: 783475 R/W: 2 Length: 0.37 MPO: N Construction: 756 0 Fund Cat: Taking Care Of System **182** Local: AC-State: 737 State: FFOS: 0 0 0 Sec Cat: Rehab And Reconst Awd Date: 2023 Anticipated Fed Cat: STBG Payments: 0 TIP#: Let With: Future Cost: **0** Estimate Total: Stone Pavement resurfacing from south of the Kimberling City Bridge to the Arkansas State County: Engineering: 14 13 168 0 Route: MO 13 line. 7P3394 0 0 0 Job No.: 11.09 MPO: N Length: Construction: 0 1,765 0 Fund Cat: Taking Care Of System Fed: 1,568 State: 392 Local FFOS: 0 Thin Lift Overlay Awd Date: 2024 Anticipated Fed Cat: NHPP 0 Payments: TIP #: Let With: Future Cost: 0 Estimate Total: Stone Bridge washing over Table Rock Lake in Kimberling City and on Rte. 39 over Table Rock County: 2 3 2 6 Engineering: MO 13 Lake in Shell Knob. Project involves bridges A0585 and A0260. Route: Job No.: 7P3457 R/W: 0 0.64 MPO: N Length: 93 0 Construction: Fund Cat: Taking Care Of System State: Local: 0 0 FFOS: 0 Awd Date: 2025 Anticipated Fed Cat: NHPP Sec Cat: **Preventive Maint** Payments: 0 TIP#: Future Cost: Let With: **0** Estimate Total: Pavement improvement from Rte. 13 to 0.4 mile east of Rte. 65. County: Stone 2 8 Engineering: 61 0 **US 160** Route: 7P3533C Job No.: R/W: 9.24 MPO: N Length: Construction: 1,278 AC-State: 1,079 Fund Cat: Taking Care Of System State: 270 Local: FFOS: 0 0 Sec Cat: Thin Lift Overlay Awd Date: 2024 Anticipated Fed Cat: **STBG** Payments: 0 Let With: TIP #: Future Cost: 0 Estimate Total: 1.349 Stone Pavement resurfacing from Rte. 76 to 0.5 mile north of Rte. 165. County: 53 0 0 0 Engineering: Route: MO 265 0 7P3387 R/W: Job No.: 5.37 MPO: N Length: Construction: 532 Fund Cat: Taking Care Of System AC-State: 469 State: 116 Local: FFOS: 0 0 0 0 Sec Cat: Thin Lift Overlay Awd Date: Fall 21 Anticipated Fed Cat: STBG 0 Payments: TIP #: Let With: Future Cost: 0 Estimate Total:

^{*} Subject to the approval of the Transportation Improvement Program by the governing Metropolitan Planning Organization.



P.O. Box 270 Jefferson City, MO 65102

Construction contingency applied to construction cost in the year the project is awarded. Three percent project growth factor compounded annually is applied to right-of-way and construction costs in program years 2, 3, 4, and 5. STATE FISCAL YEAR PROJECT BUDGETING No inflation is applied to the Funding From Other Sources (FFOS) or Payments. 7/2021- 7/2022- 7/2023- 7/2024- 7/2025-Engineering includes PE costs, CE costs and R/W incidentals. 6/2022 6/2023 6/2024 6/2025 6/2026 Prior Prog. County: Stone Pavement resurfacing from Rte. 13 in Branson West to 76 Country Boulevard/Shepherd Engineering: 27 178 0 **MO 76** of the Hills Expressway in Branson. Route: Job No.: 783234 R/W: Length: 7.45 MPO: N Construction: 1,847 0 Fund Cat: Taking Care Of System 409 Fed: **1.643** State: Local: FFOS: 0 0 0 Sec Cat: Thin Lift Overlay Awd Date: Fall 22 Anticipated Fed Cat: NHPP Payments: 0 TIP#: Let With: Future Cost: 0 Estimate Total: 2,058 Stone Upgrade pedestrian facilities to comply with the ADA Transition Plan at various locations County: Engineering: 213 293 345 0 0 Route: MO 76 from Bus. 13 in Branson West to 76 Country Boulevard/Shepherd of the Hills Expressway **7S3395** 50 in Branson. \$1,000,000 Statewide Transportation Alternatives Funds. 0 Job No.: 1.61 MPO: N Length: Construction: 1,468 Fund Cat: Taking Care Of System Fed: 1,725 State: 431 Local FFOS: 1,000 Sec Cat: N- Ada Trans Awd Date: 2023 Anticipated Fed Cat: NHPP 0 Payments: TIP #: Let With: Future Cost: 0 Estimate Total: 2.369 County: Taney Pavement improvement from Rte. 160 to Shepherd of the Hills Expressway in Branson. 10 56 74 0 Engineering: MO 248 Route: Job No.: 7P3533B R/W: 0 0 6.67 MPO: N Length: 998 0 0 Construction: Fund Cat: Taking Care Of System AC-State: State: Local: 0 0 FFOS: 0 2024 Anticipated Fed Cat: STBG Sec Cat: Thin Lift Overlay Awd Date: Payments: 0 TIP#: **Future Cost:** 0 Estimate Total: 1,138 Let With: Pavement improvements from Rte. 265 to Shepherd of the Hills Expressway in Branson. County: Tanev 10 2 8 62 Engineering: 0 MO 376 Route: 7P3533 R/W: Job No.: 0 Length: 1.74 MPO: N Construction: 865 AC-State: Fund Cat: Taking Care Of System 750 187 State: Local: FFOS: 0 0 Sec Cat: Thin Lift Overlay Awd Date: 2024 Anticipated Fed Cat: **STBG** Payments: 0 TIP#: Let With: Future Cost: **0** Estimate Total: County: Tanev Payment to Branson for Phase I multimodal improvements on 76 Country Boulevard 128 89 0 0 0 Engineering: CST 76 COUNTRY from Rte. 376 to 6th Street in Branson. \$413,000 Statewide Transportation Alternatives Route: BLVD R/W: Job No.: 802373 Length: 4.74 MPO: N Construction: 800 Fund Cat: Flexible & Other Fed: 711 State: 178 Local: FFOS: 0 0 413 0 Sec Cat: **Enhancements** Awd Date: N/A Anticipated Fed Cat: STBG 75,001 - 100,000 Estimate Total: 1,017 TIP#: Let With: Future Cost: 0 0 Payments:

Apr-19-2021 Section 4 - 27 District Southwest Dollars in Thousands

^{*} Subject to the approval of the Transportation Improvement Program by the governing Metropolitan Planning Organization.





P.O. Box 270 Jefferson City, MO 65102

Construction contingency applied to construction cost in the year the project is awarded. Three percent project growth factor compounded annually is applied to right-of-way and construction costs in program years 2, 3, 4, and 5. STATE FISCAL YEAR PROJECT BUDGETING No inflation is applied to the Funding From Other Sources (FFOS) or Payments. 7/2021- 7/2022- 7/2023- 7/2024- 7/2025-Engineering includes PE costs, CE costs and R/W incidentals. 6/2022 6/2023 6/2024 6/2025 6/2026 Prior Prog. Payment to Branson for road relinquishment of Rte. 76 from Shepherd of the Hills County: Tanev 0 Engineering: Expressway to Sunshine Street. \$3,746,574 over 10 years from SFY 2019 through SFY Route: BLVD 2028. R/W: 8O2373B Job No.: Construction: 0 0 4.34 MPO: N Length: Fund Cat: Taking Care Of System FFOS: 0 A 0 Sec Cat: **Preventive Maint** Awd Date: Anticipated Fed Cat: State 379 Payments: 1,338 357 368 390 402 TIP #: Let With: **301 - 1.000** Estimate Total: **3.23**4 Future Cost: Tanev Bridge replacement over Table Rock Lake. Project involves bridge A0590. County: Engineering: 2,660 5,270 0 0 0 Route: MO 86 7S3194 200 R/W: Job No.: 0.30 MPO: N Length: 30,525 Construction: 0 Fund Cat: Statewide Interstate And Major Bridge Fed: **28,636** State: 7,159 Local FFOS: Sec Cat: Awd Date: Winter 22 Anticipated Fed Cat: NHPP 0 Payments: TIP #: Let With: Future Cost: 0 Estimate Total: 38.655 Taney Upgrade pedestrian facilities to comply with the ADA Transition Plan at various locations County: 200 0 340 0 0 Engineering: Various including Stone County. Route: Job No.: 7S3421 R/W: 10 0.00 MPO: N Length: 1,539 0 Construction: Fund Cat: Taking Care Of System AC-State: 1,511 State: Local: 0 0 0 FFOS: Awd Date: Anticipated Fed Cat: STBG Sec Cat: N- Ada Trans Winter 22 Payments: 0 TIP#: Let With: Future Cost: 0 Estimate Total: 2,089 Safety projects at various locations in the rural Southwest District. County: Various 0 Engineering: 0 205 0 Various Route: 0P3024H R/W: Job No.: Length: 0.00 MPO: N Construction: 3.109 Fed: **2,982** 332 Fund Cat: Safety State: Local: FFOS: 2,931 0 Sec Cat: Safety Awd Date: 2024 Anticipated Fed Cat: Safety Payments: 0 0 TIP#: Let With: Future Cost: **0** Estimate Total: **3.31**4 Various Payback beginning in SFY 2008 for Safe and Sound bridges in the rural Southwest County: 0 0 0 Engineering: Various District. Route: Job No.: 5B0800W 59 R/W: Length: 0.00 MPO: N Construction: Fund Cat: Taking Care Of System State: 38,840 Local: Sec Cat: Rehab And Reconst Awd Date: Anticipated Fed Cat: FFOS: 59 0 0 TIP #: Let With: Future Cost: Estimate Total: 97,57 58,678 7,768 7,768 7,768 Payments: 7,768 7,768

^{*} Subject to the approval of the Transportation Improvement Program by the governing Metropolitan Planning Organization.



P.O. Box 270 Jefferson City, MO 65102

Construction contingency applied to construction cost in the year the project is awarded. Three percent project growth factor compounded annually is applied to right-of-way and construction costs in program years 2, 3, 4, and 5. STATE FISCAL YEAR PROJECT BUDGETING No inflation is applied to the Funding From Other Sources (FFOS) or Payments. 7/2021- 7/2022- 7/2023- 7/2024- 7/2025-Engineering includes PE costs, CE costs and R/W incidentals. 6/2022 6/2023 6/2024 Prior Prog. 6/2025 6/2026 County: Various On-call work zone enforcement at various locations in the rural Southwest District. 0 Engineering: Various Route: 713418 R/W: Job No.: 0.00 MPO: Y Length: Construction: 0 0 Fund Cat: Safety Local: FFOS: 0 0 0 Sec Cat: Safety Awd Date: Anticipated Fed Cat: Safety Let With: Payments: 100 TIP#: Future Cost: **0** Estimate Total: Various Job Order Contracting for bridge repairs at various locations in the rural Southwest County: Engineering: 380 0 0 0 Route: Various District. 713460 R/W: Job No.: 0.00 MPO: Y Length: Construction: 2,000 Fund Cat: Taking Care Of System AC-State: 1,904 State: 476 Local FFOS: Rehab And Reconst Awd Date: Winter 22 Anticipated Fed Cat: Payments: TIP #: Let With: Future Cost: 0 Estimate Total: 2.380 Various Job Order Contracting for bridge repairs at various locations in the rural Southwest County: 183 192 5 0 Engineering: Various District. Route: Job No.: 713467 R/W: 0 0 0.00 MPO: Y Length: 2,122 0 Construction: 0 Fund Cat: Taking Care Of System AC-State: 2,002 State: Local: FFOS: 0 0 0 Awd Date: 2024 Anticipated Fed Cat: STBG Sec Cat: Rehab And Reconst Payments: TIP#: **Future Cost:** 0 Estimate Total: 2,502 Let With: On-call work zone enforcement at various locations in the rural Southwest District. County: Various 0 0 Engineering: 0 0 Various Route: 713471 R/W: Job No.: Length: 0.00 MPO: Y Construction: Fund Cat: Safety Local: FFOS: 0 0 Sec Cat: Safety Awd Date: Anticipated Fed Cat: Safety Payments: 100 Let With: TIP #: Future Cost: **0** Estimate Total: Various Concrete repairs at various locations in the rural Southwest District. County: 10 80 0 0 0 Engineering: Route: Various 713498 R/W: Job No.: 0.00 MPO: Y Length: Construction: 1,020 Fund Cat: Taking Care Of System AC-State: 880 State: 220 Local: FFOS: 0 0 0 Sec Cat: Rehab And Reconst Awd Date: Winter 22 Anticipated Fed Cat: STBG 0 Payments: TIP #: Let With: 8P3241 Future Cost: 0 Estimate Total: 1,110

^{*} Subject to the approval of the Transportation Improvement Program by the governing Metropolitan Planning Organization.



P.O. Box 270 Jefferson City, MO 65102

STATE FISCAL YEAR PROJECT BUDGETING

Construction contingency applied to construction cost in the year the project is awarded.

Three percent project growth factor compounded annually is applied to right-of-way and construction costs in program years 2, 3, 4, and 5.

No inflation is applied to the Funding From Other Sources (FFOS) or Payments.

	inflation is applied to the Funding From Other Sources (FFOS) or Payments. pineering includes PE costs, CE costs and R/W incidentals.						Prior Prog.	7/2021- 6/2022	7/2022- 6/2023	7/2023- 6/2024	7/2024- 6/2025	7/202: 6/202
Route:	Various Various	On-call work zone enforcement at various locations in the rural Southwest District.						0	0	0	0	
Job No.: Length:	7I3512 0.00 MPO:	V	DA	VALE	JT	R/W:	0	U	U	U	U	
Fund Cat:		1	FA	Fed: 90	State: 10 Local: (Construction:	0	0	0	0	0	
Sec Cat:	Safety	Awd Date:	N/A	Anticipated Fed Cat:	Safety	FFOS:	0	0	0	0	0	
TIP#:	Let With:			Future Cost:	0 Estimate Total: 100	Payments:	0	0	0	100	0	
County:	Various						0	10	80	0	0	
Route: lob No.:	Various 7I3525					R/W:	0	0	0	0	0	
Length:	0.00 MPO:	Y				Construction:	0	0	1,051	0	0	
Fund Cat:	Taking Care Of Syste	m		AC-State: 913	State: 228 Local:	FFOS:	0	0	0	0	0	
Sec Cat:	Rehab And Reconst	Awd Date:	2023	Anticipated Fed Cat:	STBG		0					
TIP #:	Let With:			Future Cost:	0 Estimate Total: 1,141	Payments:	0	0	0	0	0	
County: Route:	Various Various	Job Order Contrac District.	ting for guard	cable and guardrail repair	in the rural Southwest	Engineering:	0	2	244	0	0	
	7P3468	District.				R/W:	0	0	0	0	0	
Length:	0.00 MPO:	Y				Construction:	0	0	2,311	0	0	
Fund Cat:	Taking Care Of Syste	m		AC-State: 2,046	State: 511 Local:	FFOS:	0	0	0	0	0	
Sec Cat:	Routine Maintenance	Awd Date:	2023	Anticipated Fed Cat:	STBG	_	٥	0		0	0	
ΓΙΡ #:	Let With:			Future Cost:	0 Estimate Total: 2,557	Payments:	U	U	0		U	
County: Route:	Various Various	Pavement improve	ments on major	r routes in the rural Southy	vest District.	Engineering:	0	20	20	20	912	
ob No.:	7P3483					R/W:	0	0	0	0	0	
Length:	0.00 MPO:	\mathbf{Y}				Construction:	0	0	0	0	14,490	
Fund Cat:	Taking Care Of Syste			Fed: 12,370	State: 3,092 Local:	FFOS:	0	0	0	0	0	
Sec Cat:	Thin Lift Overlay	Awd Date:	2025	Anticipated Fed Cat:	NHPP	_	٥	0		0	0	
TIP #:	Let With:			Future Cost:	0 Estimate Total: 15,462	Payments:	U	U	0	U	U	
County: Route:	Various Various	Bridge improvement Counties. Potential			enry, St. Clair and Vernon	Engineering: R/W:	0	200	200	200	1,729	
lob No.: Length:	7P3485 0.00 MPO:	N					"			v		
Fund Cat:	Taking Care Of Syste			Fed: 21,598	State: 5,400 Local: (Construction:	0	0	0	0	24,669	
Sec Cat:	Rehab And Reconst	Awd Date:	2025	Anticipated Fed Cat:	NHPP	FFOS:	0	0	0	0	0	
TIP #:	Let With:			Future Cost:	0 Estimate Total: 26,998	Payments:	0	0	0	0	0	

^{*} Subject to the approval of the Transportation Improvement Program by the governing Metropolitan Planning Organization.

Apr-19-2021 Section 4 - 30 District Southwest Dollars in Thousands



P.O. Box 270 Jefferson City, MO 65102

Construction contingency applied to construction cost in the year the project is awarded. Three percent project growth factor compounded annually is applied to right-of-way and construction costs in program years 2, 3, 4, and 5. STATE FISCAL YEAR PROJECT BUDGETING No inflation is applied to the Funding From Other Sources (FFOS) or Payments. 7/2021- 7/2022- 7/2023- 7/2024- 7/2025-Engineering includes PE costs, CE costs and R/W incidentals. 6/2022 6/2024 Prior Prog. 6/2023 6/2025 6/2026 County: Various Pavement preservation treatment on various routes in the rural Southwest District. 375 Engineering: 26 Various Route: Job No.: 7P3503 R/W: 0.00 MPO: Y Length: Construction: 5,253 0 Fund Cat: Taking Care Of System AC-State: **4.523** State: 1.131 Local: FFOS: 0 0 0 Sec Cat: **Preventive Maint** Awd Date: 2023 Anticipated Fed Cat: STBG Payments: 0 TIP#: Let With: Future Cost: 0 Estimate Total: 5,654 Various Replace signals at various locations in the rural Southwest District. County: Engineering: 25 25 25 200 325 Route: Various 7P3507 0 0 0 0 Job No.: 0.00 MPO: Y Length: Construction: 0 0 1,722 Fund Cat: Taking Care Of System AC-State: 1,858 State: 464 Local FFOS: 0 Sec Cat: **Systems Operations** Awd Date: 2026 Anticipated Fed Cat: STBG Payments: TIP #: Let With: Future Cost: 0 Estimate Total: Various Replace signals at various locations in the rural Southwest District. County: 200 300 600 0 Engineering: Various Route: Job No.: 7P3529 R/W: 0 0 0.00 MPO: Y Length: 2,705 0 Construction: 0 Fund Cat: Taking Care Of System State: Local: FFOS: 0 0 0 Anticipated Fed Cat: STBG **Systems Operations** Awd Date: N/A Sec Cat: Payments: 0 TIP#: **Future Cost:** 0 Estimate Total: 3,805 Let With: Bridge improvements at various locations in the rural Southwest District County: Various 1,400 3,000 Engineering: 10 10 1,200 Various Route: 7P3532 R/W: Job No.: 0 0 0.00 MPO: Y Length: Construction: 16,075 Fund Cat: Taking Care Of System Fed: 17,356 State: 4,339 Local: FFOS: 0 0 0 Sec Cat: Rehab And Reconst Awd Date: 2026 Anticipated Fed Cat: NHPP Payments: 0 TIP#: Let With: Future Cost: 0 Estimate Total: 21.695 Various Safety improvements at various locations in the rural Southwest District. County: 550 570 1,512 0 Engineering: Route: Various 0 7P3536 R/W: 206 Job No.: 0.00 MPO: Y Length: Construction: 8,441 Fund Cat: Safety Fed: 10.150 State: 1.129 Local: FFOS: 0 0 0 Sec Cat: Safety Awd Date: 2024 Anticipated Fed Cat: Safety 0 Payments: TIP#: Let With: Future Cost: 0 Estimate Total: 11,279

Apr-19-2021 Section 4 - 31 District Southwest Dollars in Thousands

^{*} Subject to the approval of the Transportation Improvement Program by the governing Metropolitan Planning Organization.



P.O. Box 270 Jefferson City, MO 65102

Construction contingency applied to construction cost in the year the project is awarded. Three percent project growth factor compounded annually is applied to right-of-way and construction costs in program years 2, 3, 4, and 5. STATE FISCAL YEAR PROJECT BUDGETING No inflation is applied to the Funding From Other Sources (FFOS) or Payments. 7/2021- 7/2022- 7/2023- 7/2024- 7/2025-Engineering includes PE costs, CE costs and R/W incidentals. 6/2022 6/2023 6/2024 6/2025 6/2026 Prior Prog. County: Various Operations and management of Ozarks Traffic ITS in the rural Southwest District. 0 Engineering: Various Route: Job No.: 703414 R/W: Length: 0.00 MPO: Y Construction: 0 0 Fund Cat: Taking Care Of System Local: FFOS: 0 0 0 Sec Cat: **Systems Operations** Awd Date: Anticipated Fed Cat: STBG Payments: 210 0 TIP#: Let With: 0 Estimate Total: Future Cost: Various Upgrade ITS message boards at various locations in the rural Southwest District. County: Engineering: 12 0 0 0 Route: Various 7Q3414B R/W: Job No.: 0.00MPO: Y Length: Construction: 95 0 Fund Cat: Taking Care Of System AC-State: 86 State: 21 Local FFOS: Anticipated Fed Cat: **Systems Operations** Awd Date: Summer 21 STBG 0 Payments: TIP #: Let With: 803181B Future Cost: 0 Estimate Total: Various Operations and management of Ozarks Traffic ITS in the rural Southwest District. County: 0 0 0 Engineering: Various Route: Job No.: 703466 R/W: 0.00 MPO: Y Length: 0 0 Construction: Fund Cat: Taking Care Of System Local: 0 0 0 FFOS: Anticipated Fed Cat: STBG Sec Cat: **Systems Operations** Awd Date: 305 Payments: 305 TIP#: **Future Cost:** Let With: **0** Estimate Total: Operations and management of Ozarks Traffic ITS in the rural Southwest District. County: Various Engineering: 0 0 0 Various Route: 703513 R/W: Job No.: Length: 0.00 MPO: Y Construction: Fund Cat: Taking Care Of System Local: FFOS: 0 0 0 Anticipated Fed Cat: Sec Cat: **Systems Operations** Awd Date: N/A STBG 305 Payments: 0 0 Let With: TIP #: Future Cost: **0** Estimate Total: Various County: Pavement improvements on minor routes at various locations in the rural Southwest 214 50 50 50 50 832 Engineering: Route: Various District. 7S3103 R/W: 0 0 Job No.: 0.00MPO: Y Length: Construction: 17,220 Fund Cat: Taking Care Of System Fed: 14,602 State: **3.650** Local: FFOS: 0 0 0 Sec Cat: Thin Lift Overlay Awd Date: 2026 Anticipated Fed Cat: STBG 0 Payments: TIP#: Let With: Future Cost: 0 Estimate Total: 18,466

^{*} Subject to the approval of the Transportation Improvement Program by the governing Metropolitan Planning Organization.



P.O. Box 270 Jefferson City, MO 65102

Construction contingency applied to construction cost in the year the project is awarded. Three percent project growth factor compounded annually is applied to right-of-way and construction costs in program years 2, 3, 4, and 5. STATE FISCAL YEAR PROJECT BUDGETING No inflation is applied to the Funding From Other Sources (FFOS) or Payments. 7/2021- 7/2022- 7/2023- 7/2024- 7/2025-Engineering includes PE costs, CE costs and R/W incidentals. 6/2022 6/2023 6/2024 6/2025 6/2026 Prior Prog. County: Vernon Job Order Contracting for pavement repair from Rte. 54 in Vernon County to I-44 in Engineering: 31 0 IS 49 Route: Jasper County. Job No.: 713458 R/W: Length: 55.94 MPO: N Construction: 300 0 0 Fund Cat: Taking Care Of System AC-State: 298 State: 33 Local: FFOS: 0 0 0 0 Sec Cat: **Preventive Maint** Awd Date: Winter 22 Anticipated Fed Cat: NHPP Payments: TIP#: Let With: Future Cost: **0** Estimate Total: Vernon Pavement resurfacing from Rte. 54 in Nevada to Rte. 160 in Lamar. County: Engineering: 50 137 949 0 Route: IS 49 713489 0 0 0 Job No.: 25.35 MPO: N Length: Construction: 0 10,254 Fund Cat: Taking Care Of System Fed: 10,251 State: 1,139 Local FFOS: Thin Lift Overlay Awd Date: 2024 Anticipated Fed Cat: NHPP 0 Payments: TIP #: Let With: Future Cost: 0 Estimate Total: 11.390 Vernon Job Order Contracting for pavement repair from Rte. 54 in Vernon County to I-44 in County: 0 31 0 Engineering: IS 49 Route: Jasper County. Job No.: 713516 R/W: 0 0 55.94 MPO: N Length: 318 0 0 Construction: Fund Cat: Taking Care Of System AC-State: State: Local: 0 0 FFOS: 0 Awd Date: 2024 Anticipated Fed Cat: NHPP Sec Cat: **Preventive Maint** Payments: 0 **Future Cost:** 349 TIP#: Let With: **0** Estimate Total: Bridge rehabilitation over Missouri and Northern Arkansas Railroad in Nevada and on County: Vernon 34 0 Engineering: 166 0 0 IS 49 Loop 49 over Burlington Northern Santa Fe Railroad in Carthage. Project involves Route: 7P3107G bridges north and southbound A1693 and east and westbound A3229. R/W: Job No.: 2 Length: 0.06 MPO: N Construction: 1,257 Fund Cat: Taking Care Of System Fed: 1,142 State: 283 Local: FFOS: 0 0 Sec Cat: Rehab And Reconst Awd Date: Winter 22 Anticipated Fed Cat: NHPP Payments: 0 TIP#: Let With: Future Cost: 0 Estimate Total: 1.459 Vernon Pavement resurfacing from east of I-49 in Nevada to east of Rte. 32 in El Dorado Springs. County: 56 291 0 0 Engineering: Route: **US 54** 0 7P3452 R/W: 0 Job No.: 18.31 MPO: N Length: Construction: 3.042 Fund Cat: Taking Care Of System Fed: **2.712** State: 677 Local: FFOS: 0 0 0 Sec Cat: Thin Lift Overlay Awd Date: Fall 22 Anticipated Fed Cat: NHPP 0 Payments: TIP #: Let With: Future Cost: 0 Estimate Total: 3,389

Apr-19-2021 Section 4 - 33 District Southwest Dollars in Thousands

^{*} Subject to the approval of the Transportation Improvement Program by the governing Metropolitan Planning Organization.



TIP #:

Let With:

2022-2026 Highway and Bridge Construction Schedule

P.O. Box 270 Jefferson City, MO 65102

0

Construction contingency applied to construction cost in the year the project is awarded. Three percent project growth factor compounded annually is applied to right-of-way and construction costs in program years 2, 3, 4, and 5. STATE FISCAL YEAR PROJECT BUDGETING No inflation is applied to the Funding From Other Sources (FFOS) or Payments. 7/2021- 7/2022-7/2023- 7/2024- 7/2025-Engineering includes PE costs, CE costs and R/W incidentals. 6/2022 6/2023 6/2025 Prior Prog. 6/2024 6/2026 County: Vernon Bridge rehabilitation over Little Dry Wood Creek west of Nevada. Project involves twin 2 36 182 Engineering: **US 54** bridges A2948. Route: Job No.: 7P3521 R/W: 2 Length: 0.07 MPO: N Construction: 0 1,390 0 Fund Cat: Taking Care Of System Fed: 1.291 State: 321 Local: FFOS: 0 A 0 Sec Cat: Rehab And Reconst Awd Date: 2024 Anticipated Fed Cat: NHPP Payments: TIP#: Let With: Future Cost: 0 Estimate Total: 1,612 Vernon Pavement resurfacing from Rte. 54 in Nevada to end of route near I-49 south of Milo. County: Engineering: 21 116 0 0 0 Route: RT BB 7S3294 R/W: Job No.: 13.35 MPO: N Length: Construction: 1,176 0 Fund Cat: Taking Care Of System AC-State: 1,034 State: 258 Local: FFOS: 0 Fall 21 Thin Lift Overlay Awd Date: Anticipated Fed Cat: STBG 0 Payments: TIP #: Let With: **7S3303** Future Cost: 0 Estimate Total: Vernon Bridge rehabilitation over Drywood Creek 4 miles west of Rte. 43. Project involves bridge County: 0 43 77 0 Engineering: RT KK N0960. Route: Job No.: 7S3478 R/W: 2 0 0.06 MPO: N Length: 574 0 Construction: Fund Cat: Taking Care Of System AC-State: State: Local: 0 FFOS: 0 0 Awd Date: Fall 22 Anticipated Fed Cat: **STBG** Sec Cat: Rehab And Reconst Payments: 0 TIP#: **Future Cost:** Let With: **0** Estimate Total: Rebuild pavement from Rte. 54 to 0.6 mile south of Rte. 54. County: Vernon 44 Engineering: 57 0 0 RT T Route: 7S3535 R/W: Job No.: 0 0.61 MPO: N Length: Construction: 481 AC-State: Fund Cat: Taking Care Of System 466 State: 116 Local: FFOS: 0 0 0 Sec Cat: Rehab And Reconst Awd Date: Fall 22 Anticipated Fed Cat: STBG Payments: 0 TIP#: Let With: Future Cost: **0** Estimate Total: Vernon Upgrade pedestrian facilities to comply with the ADA Transition Plan at various County: 2 2 124 144 Engineering: Route: Various locations. 7P3518 R/W: 0 2 0 Job No.: 0.00 MPO: N Length: Construction: 849 Fund Cat: Taking Care Of System AC-State: 900 State: 223 Local: FFOS: 0 0 0 Anticipated Fed Cat: Sec Cat: N- Ada Trans Awd Date: 2025 STBG

Future Cost:

0 Estimate Total: 1,123

Payments:

^{*} Subject to the approval of the Transportation Improvement Program by the governing Metropolitan Planning Organization.



P.O. Box 270 Jefferson City, MO 65102

Construction contingency applied to construction cost in the year the project is awarded. Three percent project growth factor compounded annually is applied to right-of-way and construction costs in program years 2, 3, 4, and 5. STATE FISCAL YEAR PROJECT BUDGETING No inflation is applied to the Funding From Other Sources (FFOS) or Payments. 7/2021- 7/2022- 7/2023- 7/2024- 7/2025-Engineering includes PE costs, CE costs and R/W incidentals. 6/2022 6/2023 6/2024 6/2025 6/2026 Prior Prog. County: Vernon Pavement resurfacing from beginning of route to Rte. 54 in Nevada. 46 0 Engineering: RT W Route: Job No.: 7S3303 R/W: Length: 3.65 MPO: N Construction: 478 0 Fund Cat: Taking Care Of System 105 AC-State: 419 State: Local: FFOS: 0 0 0 Sec Cat: Thin Lift Overlay Awd Date: Fall 21 Anticipated Fed Cat: STBG Let With: 7S3294 Payments: 0 TIP#: Future Cost: 0 Estimate Total: Vernon Upgrade pedestrian facilities to comply with the ADA Transition Plan from north of Rte. County: Engineering: 90 134 0 0 0 Route: RT W 54 to Atlantic Avenue in Nevada and on Rte. BB from south of Rte. 54 to south of Pitcher 7S3367E Street in Nevada. \$508,000 Statewide Transportation Alternatives funds. R/W: 2 Job No.: 1.34 MPO: N Length: Construction: 654 Fund Cat: Taking Care Of System 633 State: 157 Fed: Local FFOS: 508 Anticipated Fed Cat: Sec Cat: N- Ada Trans Awd Date: Spring 22 STBG 0 0 Payments: TIP #: Let With: Future Cost: 0 Estimate Total: County: Webster Pavement resurfacing from Rte. J to east of Blair Street in Marshfield. 12 0 67 0 0 Engineering: MO 38 Route: Job No.: 7S3346 R/W: 2.11 MPO: N Length: 664 0 Construction: Fund Cat: Taking Care Of System State: Local: 0 0 0 FFOS: 0 Awd Date: Fall 21 Anticipated Fed Cat: **STBG** Sec Cat: Thin Lift Overlay Payments: 0 Let With: 7S3293B TIP#: Future Cost: 743 **0** Estimate Total: Upgrade pedestrian facilities to comply with the ADA Transition Plan from Banning County: Webster 42 0 Engineering: 65 0 0 MO 38 Street to east of Blair Street in Marshfield. Route: 7S3367B R/W: Job No.: 2 Length: 0.61 MPO: N Construction: 258 AC-State: Fund Cat: Taking Care Of System 260 State: 65 Local: FFOS: 0 0 Sec Cat: N- Ada Trans Awd Date: Winter 22 Anticipated Fed Cat: **STBG** Payments: 0 TIP#: Let With: 7S3439, 7P3101B Future Cost: **0** Estimate Total: Webster Upgrade pedestrian facilities to comply with the ADA Transition Plan from Rte, CC to County: 298 277 0 0 0 Engineering: Walnut Street, on Rte. DD from Rte. 38 to Elm Street, and on Rte. A from Rte. 38 to north Route: MO 38 7S3439 R/W: 10 Job No.: of Elizabeth Street in Marshfield. 2.58 MPO: N Length: Construction: 1,314 Fund Cat: Taking Care Of System AC-State: 1.281 State: 320 Local: FFOS: 0 0 0 Awd Date: Sec Cat: N- Ada Trans Winter 22 Anticipated Fed Cat: STBG 0 Payments: TIP #: Let With: 7S3367B, 7P3101B Future Cost: 0 Estimate Total: 1.899

^{*} Subject to the approval of the Transportation Improvement Program by the governing Metropolitan Planning Organization.



P.O. Box 270 Jefferson City, MO 65102

Construction contingency applied to construction cost in the year the project is awarded. Three percent project growth factor compounded annually is applied to right-of-way and construction costs in program years 2, 3, 4, and 5. STATE FISCAL YEAR PROJECT BUDGETING No inflation is applied to the Funding From Other Sources (FFOS) or Payments. 7/2021- 7/2022- 7/2023- 7/2024- 7/2025-Engineering includes PE costs, CE costs and R/W incidentals. 6/2022 6/2023 6/2024 6/2025 6/2026 Prior Prog. County: Webster Job Order Contracting for pavement repair in Webster County. 24 0 Engineering: IS 44 Route: Job No.: 713462 R/W: Length: 20.76 MPO: N Construction: 200 0 0 Fund Cat: Taking Care Of System AC-State: **202** State: 22 Local: FFOS: A 0 0 0 Sec Cat: **Preventive Maint** Awd Date: Winter 22 Anticipated Fed Cat: NHPP Payments: 0 TIP#: Let With: Future Cost: **0** Estimate Total: Webster Job Order Contracting for pavement repair in Webster County. County: Engineering: 0 24 0 Route: **IS 44** 713510 0 0 Job No.: 20.76 MPO: N Length: Construction: 0 212 0 Fund Cat: Taking Care Of System AC-State: 213 State: 23 Local FFOS: Preventive Maint Awd Date: 2024 Anticipated Fed Cat: NHPP 0 Payments: TIP #: Let With: Future Cost: 0 Estimate Total: Webster Pavement resurfacing and add shoulders at various locations from Rte. 38 to Rte. 60 and County: 132 259 0 0 0 Engineering: RT A payement resurfacing on Rte, K from Rte, 60 to Rte, 14, \$100,000 Open Container funds, Route: Job No.: 7S3293B R/W: 27.86 MPO: N Length: 2,703 0 0 Construction: Fund Cat: Taking Care Of System AC-State: 2.370 State: Local: 0 0 FFOS: 100 0 Awd Date: Anticipated Fed Cat: **STBG** Sec Cat: Thin Lift Overlay Fall 21 Payments: 0 Let With: 7S3346 TIP#: **Future Cost:** 0 Estimate Total: 3,094 Bridge replacement over the Niangua Branch 1.8 miles east of Marshfield. Project County: Webster 93 Engineering: 136 0 0 0 RT CC involves bridge G0719. Route: 7P3107D Job No.: R/W: 25 0.02 MPO: N Length: Construction: 822 Fund Cat: Taking Care Of System Fed: **786** State: 197 Local: FFOS: 0 0 0 0 Sec Cat: Rehab And Reconst Awd Date: Winter 22 Anticipated Fed Cat: NHPP Payments: 0 TIP#: Let With: Future Cost: **0** Estimate Total: **1.076** Webster Pavement improvement on Rtes. FF and PP from Rte. 60 west junction to Rte. 60 east County: 2 6 49 0 Engineering: Route: RT FF junction in Fordland and on Bus. 60 from Rte. 60 west junction to County Line Road in 7P3533D R/W: 0 0 Job No.: Rogersville. 2.55 MPO: N Length: Construction: 530 Fund Cat: Taking Care Of System AC-State: 471 State: **116** Local: FFOS: 0 0 0 Sec Cat: Thin Lift Overlay Awd Date: 2024 Anticipated Fed Cat: STBG 0 Payments: TIP #: Let With: Future Cost: 0 Estimate Total:

^{*} Subject to the approval of the Transportation Improvement Program by the governing Metropolitan Planning Organization.



Jefferson City, MO 65102

7/2021- 7/2022- 7/2023- 7/2024- 7/2025-

STATE FISCAL YEAR PROJECT BUDGETING



2022-2026 Highway and Bridge Construction Schedule

P.O. Box 270

Construction contingency applied to construction cost in the year the project is awarded.

Three percent project growth factor compounded annually is applied to right-of-way and construction costs in program years 2, 3, 4, and 5. No inflation is applied to the Funding From Other Sources (FFOS) or Payments.

]	Engineering includes PE costs, CE costs and R/W incidentals.							Prior Prog.	6/2022	6/2023	6/2024	6/2025	6/2026
	County: Route:	Webster Various	Upgrade pedestrian f	acilities to comply	y with the ADA Transition	Plan at various locations	Engineering:	250	760	0	0	0	0
ı	Job No.:	7P3101B	•				R/W:	0	10	0	0	0	0
ı	Length:	0.00	MPO: N				Construction:	0	1,540	0	0	0	0
ı	Fund Cat:	Taking Care O	f System		AC-State: 1,848 St	ate: 462 Local: 0							
ı	Sec Cat:	N- Ada Trans	Awd Date:	Winter 22	Anticipated Fed Cat:	STBG	FFOS:	0	0	0	0	0	0
ı	TIP #:	Let	With: 7S3439, 7S3367B		Future Cost:	0 Estimate Total: 2,560	Payments:	0	0	0	0	0	0



^{*} Subject to the approval of the Transportation Improvement Program by the governing Metropolitan Planning Organization. Apr-19-2021 **Section 4 - 37 District Southwest**





P.O. Box 270 Jefferson City, MO 65102

STATE FISCAL VEAR PROJECT RUDGETING

Construction contingency applied to construction cost in the year the project is awarded. Three percent project growth factor compounded annually is applied to right-of-way and construction costs in program years 2, 3, 4, and 5.

No inflation is applied to the Funding From Other Sources (FFOS) or Payments.

Engineering includes PE costs, CE costs and R/W incidentals.

STATE FISCAL TEAK PROJECT BUDGETING								
Prior	7/2021-	7/2022-	7/2023-	7/2024-	7/2025-			
Prog.	6/2022	6/2023	6/2024	6/2025	6/2026			
59	13,897	1,372	4,060	0	0			
320	482	520	17	0	2			
0	161,039	78,363	100,780	45,373	38,968			
60,016	8,435	8,541	8,552	8,158	8,170			
60,336	169,956	87,424	109,349	53,531	47,140			
10,951	29,823	17,272	15,810	5,100	4,471			
71,287	199,779	104,696	125,159	58,631	51,611			
	2022	2023	2024	2025	2026			
State	42,675	26,560	29,314	18,252	16,856			
AC-State	33,277	31,536	36,600	4,250	2,636			
Local	1,994	0	0	0	0			
b-total State	77,946	58,096	65,914	22,502	19,492			
otal Federal	121,833	46,600	59,245	36,129	32,119			
rand Total	199,779	104,696	125,159	58,631	51,611			
	Prior Prog. 59 320 0 60,016 60,336 10,951 71,287 State AC-State Local b-total State	Prior 7/2021- Prog. 6/2022 59 13,897 320 482 0 161,039 60,016 8,435 60,336 169,956 10,951 29,823 71,287 199,779 2022 State AC-State AC-State Local 1,994 p-total State 77,946 otal Federal 121,833	Prior Prog. 7/2021- 7/2022- 6/2023 59 13,897 1,372 320 482 520 0 161,039 78,363 60,016 8,435 8,541 60,336 169,956 87,424 10,951 29,823 17,272 71,287 199,779 104,696 State 42,675 26,560 AC-State 33,277 31,536 Local 1,994 0 b-total State 77,946 58,096 otal Federal 121,833 46,600	Prior Prog. 7/2021- 7/2022- 7/2023- 6/2024 Prog. 6/2022 6/2023 6/2023 6/2024 59 13,897 1,372 4,060 320 482 520 17 0 161,039 78,363 100,780 60,016 8,435 8,541 8,552 60,336 169,956 87,424 109,349 10,951 29,823 17,272 15,810 71,287 199,779 104,696 125,159 State 42,675 26,560 29,314 AC-State 33,277 31,536 36,600 Local 1,994 0 0 0-total State 77,946 58,096 65,914 otal Federal 121,833 46,600 59,245	Prog. 6/2022 6/2023 6/2024 6/2025 59 13,897 1,372 4,060 0 320 482 520 17 0 0 161,039 78,363 100,780 45,373 60,016 8,435 8,541 8,552 8,158 60,336 169,956 87,424 109,349 53,531 10,951 29,823 17,272 15,810 5,100 71,287 199,779 104,696 125,159 58,631 State 42,675 26,560 29,314 18,252 AC-State 33,277 31,536 36,600 4,250 Local 1,994 0 0 0 0-total State 77,946 58,096 65,914 22,502			

Project Count: 181

^{*} Subject to the approval of the Transportation Improvement Program by the governing Metropolitan Planning Organization.

Apr-19-2021 Section 4 - 1 District Southwest

District Program Summary Southwest (Rural) (Dollars in Millions)

Amounts include construction and right of way, excludes engineering.

State Fiscal Year	2022	2023	2024	2025	2026
Statewide Interstate And Major Bridge - Available					
Statewide Interstate And Major Bridge - FFOS	0.000	0.000	0.000	0.000	0.000
Statewide Interstate And Major Bridge - Fund Transfers	30.525	0.000	0.000	0.000	0.000
Statewide Interstate And Major Bridge - Carryover	-4.113	0.000	0.000	0.000	0.000
Award and Completed Project Adjustments	0.000	0.000	0.000	0.000	0.000
Statewide Interstate And Major Bridge - Total Available	26.412	0.000	0.000	0.000	0.000
Statewide Interstate And Major Bridge - Programmed	30.525	0.000	0.000	0.000	0.000
Safety - Available	4.092	4.105	4.012	4.011	4.011
Safety - FFOS	0.000	0.000	2.931	0.000	0.000
Safety - Fund Transfers	-1.776	5.256	0.000	0.000	0.000
Safety - Carryover	4.070	0.000	0.000	0.000	0.000
Award and Completed Project Adjustments	0.547	0.009	0.234	0.141	0.000
Safety - Total Available	6.933	-1.142	7.177	4.152	4.011
Sarcty - Total Available	0.555	1.1-72	7.177	4.132	4.011
Safety - Programmed	0.704	0.306	11.650	0.000	0.000
Taking Care Of System - Available	78.313	80.777	80.128	82.531	85.007
Taking Care Of System - FFOS	3.831	1.372	1.129	0.000	0.000
Taking Care Of System - Fund Transfers	29.872	21.159	24.130	0.085	0.000
Faking Care Of System - Carryover	-12.945	0.000	0.000	0.000	0.000
Award and Completed Project Adjustments	5.107	-2.716	3.330	-2.161	0.000
Taking Care Of System - Total Available	104.178	100.592	108.717	80.455	85.007
Taking Care Of System - Total Available	104.178	100.532	100.717	80.433	83.007
Taking Care Of System - Programmed	127,241	87.114	97.701	53.531	47.141
Flexible & Other - Available					
Flexible & Other - FFOS	10.066	0.000	0.000	0.000	0.000
Flexible & Other - Fund Transfers	1.420	0.000	0.000	0.000	0.000
Flexible & Other - Carryover	-3.301	0.000	0.000	0.000	0.000
Award and Completed Project Adjustments	0.000	0.000	0.000	0.000	0.000
Flexible & Other - Total Available	8.185	0.000	0.000	0.000	0.000
Flexible & Other - Programmed	11.486	0.000	0.000	0.000	0.000
Statewide Safety - Available					i
Statewide Safety - FFOS	0.000	0.000	0.000	0.000	0.000
Statewide Safety - Fund Transfers	0.000	0.000	0.000	0.000	0.000
Statewide Safety - Carryover	-0.091	0.000	0.000	0.000	0.000
Award and Completed Project Adjustments	0.000	0.000	0.000	0.000	0.000
Statewide Safety - Total Available	-0.091	0.000	0.000	0.000	0.000
Statewide Safety - Programmed	0.000	0.000	0.000	0.000	0.000
Statewide Major Projects & Emerging Needs - Available					
Statewide Major Projects & Emerging Needs - FFOS	0.000	0.000	0.000	0.000	0.000
Statewide Major Projects & Emerging Needs - Fund Transfers	0.000	0.000	0.000	0.000	0.000
Statewide Major Projects & Emerging Needs - Carryover	8.440	0.000	0.000	0.000	0.000
Award and Completed Project Adjustments	0.000	0.000	0.000	0.000	0.000
Statewide Major Projects & Emerging Needs - Total Available	8.440	0.000	0.000	0.000	0.000
Statewide Major Projects & Emerging Needs - Programmed	0.000	0.000	0.000	0.000	0.000
Statewide Amendment 3 - Available					
Statewide Amendment 3 - FFOS	0.000	0.000	0.000	0.000	0.000
Statewide Amendment 3 - Fund Transfers	0.000	0.000	0.000	0.000	0.000
Statewide Amendment 3 - Carryover	-5.120	0.000	0.000	0.000	0.000
Award and Completed Project Adjustments	0.000	0.000	0.000	0.000	0.000
Statewide Amendment 3 - Total Available	-5.120	0.000	0.000	0.000	0.000
Statewide Amendment 3 - Programmed	0.000	0.000	0.000	0.000	0.000
	0.000	0.000	0.000	0.500	0.000

District Program Summary Southwest (Rural)

(Dollars in Millions)

Amounts include construction and right of way, excludes engineering.

Total Categorized Funding Available by SFY	148.937	99.450	115.894	84.607	89.018
Total Flexible Funds Available	-8.695	9.584	8.319	15.212	21.215
Adjustments	5.654	-2.707	3.564	-2.020	0.000
Carryovers	-13.060				
Total Available by SFY	140.242	109.034	124.213	99.819	110.233
Total Programmed by SFY	169.956	87.420	109.351	53.531	47.141



Statewide Transportation Improvement Program 2022-2026

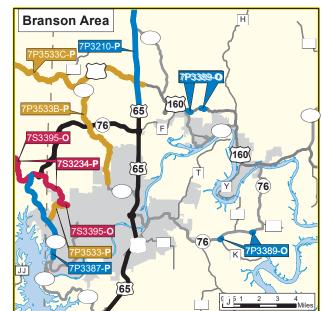
Southwest District

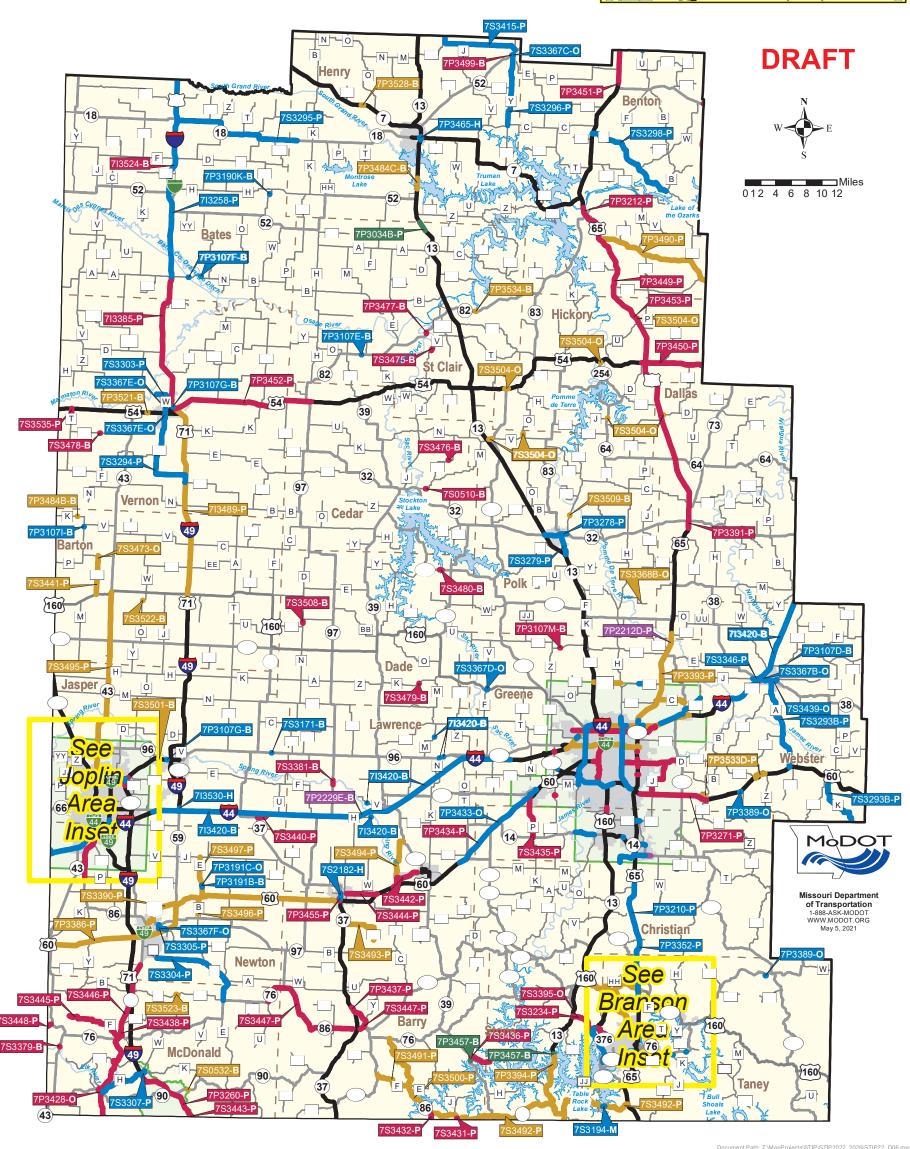
Joplin

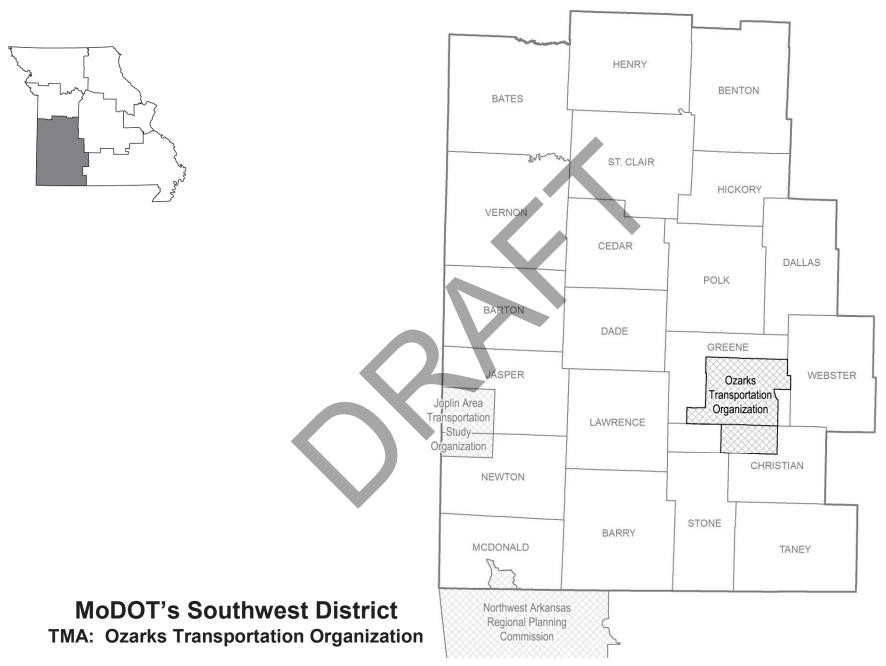
Area

Highway and Bridge Construction Projects










(Note: The following MoDOT projects are located inside the Ozarks Transportation Organization planning area boundary.)

PROJECT DESCRIPTION KEY







P.O. Box 270 Jefferson City, MO 65102

Construction contingency applied to construction cost in the year the project is awarded. Three percent project growth factor compounded annually is applied to right-of-way and construction costs in program years 2, 3, 4, and 5. STATE FISCAL YEAR PROJECT BUDGETING No inflation is applied to the Funding From Other Sources (FFOS) or Payments. 7/2021- 7/2022- 7/2023- 7/2024- 7/2025-Engineering includes PE costs, CE costs and R/W incidentals. 6/2022 6/2023 6/2025 Prior Prog. 6/2024 6/2026 County: Christian Roadway improvements on South Street from 6th Avenue to 14th Avenue in Ozark. 25 25 50 308 371 Engineering: MO 14 Route: Job No.: 8P0583B R/W: 1,014 Length: 0.51 MPO: Y Construction: 0 0 3,325 Fund Cat: Flexible & Other AC-State: 4.094 State: 1.024 Local: FFOS: 0 0 0 Sec Cat: Regional Awd Date: 2026 Anticipated Fed Cat: STBG Let With: Payments: 0 TIP#: Future Cost: 0 Estimate Total: 5,118 Christian High friction surface treatment from west of Carroll Road to west of Hilltop Court and at County: Engineering: 18 31 0 0 0 Route: MO 14 Richwood Road. 8P3206 Job No.: 0.60 MPO: Y Length: Construction: 218 0 0 224 State: 25 Fund Cat: Safety Fed: Local FFOS: Sec Cat: Safety Awd Date: Fall 21 Anticipated Fed Cat: 0 Payments: TIP #: Let With: Future Cost: 0 Estimate Total: Christian Pavement preservation treatment from Antler Road to Rte. M in Nixa, on Rte. F from County: 0 0 46 0 Engineering: MO 14 Riverdale Road to Rte, 65 in Ozark, and on Rte, DD from Rte, 125 to the end of state Route: Job No.: 8P3229 maintenance near Strafford. R/W: 8.37 MPO: Y Length: 227 0 Construction: Fund Cat: Taking Care Of System AC-State: State: Local: 0 0 0 FFOS: 0 Awd Date: Anticipated Fed Cat: STBG Sec Cat: **Preventive Maint** Winter 22 Payments: 0 TIP#: Future Cost: Let With: **0** Estimate Total: County: Christian Intersection improvements at Rte. CC near Nixa. 516 Engineering: 148 547 0 0 **US 160** Route: 8S3138 R/W: Job No.: 300 0.31 MPO: Y Length: Construction: 3.800 Fund Cat: Flexible & Other Fed: **3,836** State: 959 Local: FFOS: 0 0 Sec Cat: Regional Awd Date: 2023 Anticipated Fed Cat: **NHPP** Payments: 0 CC1802 Let With: 8S3138B, 8S3244 TIP #: Future Cost: 0 Estimate Total: 5.311 Christian Rehabilitate northbound bridge over the James River and add turn lanes and replace County: 150 386 799 0 0 Engineering: Route: **US 160** signal at Rte. AA. Project involves bridge A1198. 8S3138B R/W: 10 0 Job No.: 0.41 MPO: Y Length: Construction: 4.391 Fund Cat: Flexible & Other AC-State: 4.469 State: 1.117 Local: FFOS: 0 0 0 0 Sec Cat: Regional Awd Date: 2023 Anticipated Fed Cat: NHPP 0 Payments: TIP#: Let With: 8S3138, 8S3244 Future Cost: 0 Estimate Total: 5,736

^{*} Subject to the approval of the Transportation Improvement Program by the governing Metropolitan Planning Organization.





P.O. Box 270 Jefferson City, MO 65102

Construction contingency applied to construction cost in the year the project is awarded. Three percent project growth factor compounded annually is applied to right-of-way and construction costs in program years 2, 3, 4, and 5. STATE FISCAL YEAR PROJECT BUDGETING No inflation is applied to the Funding From Other Sources (FFOS) or Payments. 7/2021- 7/2022-7/2023- 7/2024- 7/2025-Engineering includes PE costs, CE costs and R/W incidentals. 6/2022 Prior Prog. 6/2023 6/2024 6/2025 6/2026 County: Christian Intersection improvements at 22nd Street in Ozark. Project involves culvert A3861. 50 100 227 294 Engineering: RT CC Route: Job No.: 8S0736E R/W: 320 Length: 0.18 MPO: Y Construction: 0 2,129 Fund Cat: Flexible & Other AC-State: **2.497** State: 623 Local: FFOS: 0 A 0 Sec Cat: System Expansion Awd Date: 2025 Anticipated Fed Cat: STBG Payments: 0 TIP#: Let With: Future Cost: 0 Estimate Total: 3,120 Christian Bridge rehabilitation on eastbound bridge over Rte. 65 in Ozark, Project involves bridge County: Engineering: 2 13 71 0 Route: RT J A3860. 8S3245 2 0 0 Job No.: 0.06 MPO: Y Length: Construction: 0 536 0 Fund Cat: Taking Care Of System 501 State: 123 Fed: Local FFOS: Rehab And Reconst Awd Date: 2024 Anticipated Fed Cat: NHPP Payments: TIP #: Let With: Future Cost: 0 Estimate Total: Christian Safety improvements at various locations in the urban Southwest District. County: 50 100 180 0 Engineering: Route: Various Job No.: 8P3248 R/W: 0 0 0.00 MPO: Y Length: 1,112 0 Construction: 0 Fund Cat: Safety Local: State: 0 0 FFOS: 0 2024 Anticipated Fed Cat: Sec Cat: Awd Date: Safety Safety Payments: TIP#: Let With: **Future Cost:** 0 Estimate Total: 1,442 Intersection improvements at various locations in Strafford. County: Greene Engineering: 120 130 360 0 MO 125 Route: 8S3238 R/W: 10 Job No.: 1.82 MPO: Y Length: Construction: 1,613 AC-State: 1,786 Fund Cat: Flexible & Other State: 447 Local: FFOS: 0 0 Sec Cat: Regional Awd Date: 2024 Anticipated Fed Cat: STBG Payments: 0 TIP#: Let With: Future Cost: **0** Estimate Total: **2.23**3 Greene Bridge improvement on Melville Road over I-44 in Springfield. Project involves bridge County: 100 215 310 0 Engineering: Route: **CRD 127** A0441. 32 8S3156 R/W: 0 0 Job No.: 0.07 MPO: Y Length: Construction: 2,445 Fund Cat: Taking Care Of System Fed: **2,482** State: 620 Local: FFOS: 0 0 0 Sec Cat: Rehab And Reconst Awd Date: 2024 Anticipated Fed Cat: NHPP 0 Payments: TIP #: Let With: Future Cost: 0 Estimate Total: 3,116

^{*} Subject to the approval of the Transportation Improvement Program by the governing Metropolitan Planning Organization.





Sec Cat:

Regional

SP1815-18A Let With:

2022-2026 Highway and Bridge Construction Schedule

P.O. Box 270 Jefferson City, MO 65102

Construction contingency applied to construction cost in the year the project is awarded. Three percent project growth factor compounded annually is applied to right-of-way and construction costs in program years 2, 3, 4, and 5. STATE FISCAL YEAR PROJECT BUDGETING No inflation is applied to the Funding From Other Sources (FFOS) or Payments. 7/2021- 7/2022- 7/2023- 7/2024- 7/2025-Engineering includes PE costs, CE costs and R/W incidentals. 6/2022 6/2023 6/2024 6/2025 6/2026 **Prior Prog** County: Greene Add lanes, improve pedestrian access and replace signal on Kansas Expressway at Sunset Engineering: 221 286 241 0 MO 13 Street in Springfield. \$279,000 Springfield and \$1,116,000 STBG-Urban funds. Route: Job No.: 8P3087E R/W: 195 Length: 0.37 MPO: Y Construction: 1,902 0 Fund Cat: Flexible & Other 245 Local: 279 Fed: **2.100** State: FFOS: 133 1,262 0 0 NHPP Sec Cat: Regional Awd Date: Fall 22 Anticipated Fed Cat: Payments: 0 TIP #: **SP1816-18A** Let With: Future Cost: 0 Estimate Total: 2.845 Greene Add lanes, improve pedestrian access and replace signal on Kansas Expressway at Walnut County: Engineering: 157 209 321 0 0 Lawn Street in Springfield, \$331,000 Springfield and \$1,324,000 STBG-Urban funds. Route: MO 13 8P3087F 0 Job No.: 364 0.45 MPO: Y Length: Construction: 2,327 0 Fund Cat: Flexible & Other Fed: **2,577** State: 313 Local: 331 FFOS: 230 1,425 NHPP Sec Cat: Regional Awd Date: Fall 22 Anticipated Fed Cat: Payments: 0 0 TIP #: **SP1817-18A**Let With: Future Cost: 0 Estimate Total: 3.378 County: Greene Pavement resurfacing on Kansas Expressway from north of I-44 to Rte, 60 (James River 12 0 40 271 0 Engineering: MO 13 Route: Freeway). Job No.: 8S3165 R/W: 0 7.62 MPO: Y Length: 2,961 0 Construction: Fund Cat: Taking Care Of System State: Local: 0 0 FFOS: 0 Awd Date: Fall 22 Anticipated Fed Cat: NHPP Sec Cat: Thin Lift Overlay Payments: 0 Let With: 8P3202 TIP#: Future Cost: 0 Estimate Total: 3,284 Upgrade pedestrian facilities to comply with the ADA Transition Plan at various locations County: Greene 52 0 Engineering: 1,293 642 0 MO 13 on Kansas Expressway from north of I-44 to Rte. 60 (James River Freeway). \$329,000 Route: 8S3173 Statewide Transportation Alternatives Funds. R/W: 50 Job No.: Length: 7.62 MPO: Y Construction: 2,969 AC-State: 3,963 Fund Cat: Taking Care Of System 991 State: Local: FFOS: 0 329 0 0 Sec Cat: N- Ada Trans Awd Date: 2023 Anticipated Fed Cat: STBG Payments: 0 EN2003 Let With: Future Cost: TIP #: 0 Estimate Total: 5.006 Greene Add intersection turn lanes on West Bypass at Rte. 744 (Kearney Street) in Springfield. County: 320 271 0 0 0 Engineering: \$255,900 Springfield and \$1,023,600 STBG-Urban funds. Route: **US 160** 112 8P3087D R/W: Job No.: 0.45 MPO: Y Length: Construction: 1.856 Fund Cat: Flexible & Other Fed: 1.701 State: 185 Local: 241

Fall 21

Anticipated Fed Cat:

Future Cost:

Awd Date:

NHPP

0 Estimate Total: 2,559

FFOS:

Payments:

73

1,206

0

0

0

0

^{*} Subject to the approval of the Transportation Improvement Program by the governing Metropolitan Planning Organization.



P.O. Box 270 Jefferson City, MO 65102

Construction contingency applied to construction cost in the year the project is awarded. Three percent project growth factor compounded annually is applied to right-of-way and construction costs in program years 2, 3, 4, and 5. STATE FISCAL YEAR PROJECT BUDGETING No inflation is applied to the Funding From Other Sources (FFOS) or Payments. 7/2021- 7/2022- 7/2023- 7/2024- 7/2025-Engineering includes PE costs, CE costs and R/W incidentals. 6/2022 6/2023 6/2024 6/2025 6/2026 **Prior Prog** County: Greene Pavement resurfacing from I-44 to Rte. 413 (Sunshine Street). 24 156 0 Engineering: **US 160** Route: Job No.: 8P3170 R/W: Length: 4.33 MPO: Y Construction: 1,529 0 0 Fund Cat: Taking Care Of System Fed: 1.348 State: 337 Local: FFOS: A 0 0 0 Sec Cat: Thin Lift Overlay Awd Date: Fall 21 Anticipated Fed Cat: NHPP Let With: 8S3168 Payments: 0 TIP#: 0 Estimate Total: 1.709 Future Cost: Greene Pavement resurfacing on West Bypass from Rte. 413 (Sunshine Street) to north of Rte. 60 County: Engineering: 11 71 0 0 0 Route: **US 160** (James River Freeway). 8S3168 R/W: Job No.: 2.18 MPO: Y Length: Construction: 693 0 0 Fund Cat: Taking Care Of System State: 154 Fed: 610 Local FFOS: Fall 21 Thin Lift Overlay Awd Date: Anticipated Fed Cat: NHPP 0 Payments: TIP #: Let With: 8P3170 Future Cost: 0 Estimate Total: Greene Bridge rehabilitation on eastbound bridge over Farm Road 156 and BNSF Railroad and County: 0 48 0 0 Engineering: MO 360 on Rte, 60 eastbound bridge over South Creek west of Rte, 160. Project involves bridges Route: Job No.: 8P3223 A5842 and A4148. R/W: 0.26 MPO: Y Length: 283 0 0 Construction: Fund Cat: Taking Care Of System State: Local: 0 0 FFOS: 0 0 Anticipated Fed Cat: NHPP Sec Cat: Rehab And Reconst Awd Date: Spring 22 Payments: 0 Let With: 8P3201, 8P3032C, 8P3032D TIP#: Future Cost: **0** Estimate Total: Bridge replacement, add sidewalks, and ADA Transition Plan improvements on Sunshine County: Greene 317 Engineering: 416 796 0 0 MO 413 Street from 0.1 mile east of Scenic Avenue to Rte. 13 (Kansas Expressway) in Springfield. Route: 8S3157 R/W: Job No.: Project involves bridge H0945. 338 0.61 MPO: Y Length: Construction: 3,895 Fund Cat: Taking Care Of System Fed: 4,356 State: 1,089 Local: FFOS: 0 0 0 0 Sec Cat: Rehab And Reconst Awd Date: 2023 Anticipated Fed Cat: **NHPP** Payments: 0 TIP#: Let With: Future Cost: 0 Estimate Total: 5.762 Greene Roadway improvements from Rte. H (Glenstone Avenue) to Rte. 65 in Springfield. County: 404 206 620 0 Engineering: Route: IS 44 8I3044C R/W: 0 0 0 Job No.: 2.08 MPO: Y Length: Construction: 10,525 Fund Cat: Flexible & Other Fed: **9.404** State: 2.351 Local: FFOS: 0 0 0 Sec Cat: Regional Awd Date: 2024 Anticipated Fed Cat: NHPP 0 Payments: TIP #: Let With: Future Cost: 0 Estimate Total: 11,755

Apr-19-2021 Section 4 - 4 District Southwest TMA Dollars in Thousands

^{*} Subject to the approval of the Transportation Improvement Program by the governing Metropolitan Planning Organization.



P.O. Box 270 Jefferson City, MO 65102

Construction contingency applied to construction cost in the year the project is awarded. Three percent project growth factor compounded annually is applied to right-of-way and construction costs in program years 2, 3, 4, and 5.

STATE FISCAL YEAR PROJECT BUDGETING

mree percent project growth factor compounded annually is applied to right-of-way and constituction costs in program year	3 2, 3, 4, and 3.	SIAIE	I ISCAL I	EARTIN	JUECT D	ODGETIN	10
to inflation is applied to the Funding From Other Sources (FFOS) or Payments. Ingineering includes PE costs, CE costs and R/W incidentals.		Prior Prog.	7/2021- 6/2022	7/2022- 6/2023	7/2023- 6/2024	7/2024- 6/2025	7/2025- 6/2026
County: Greene Job Order Contracting for pavement repair in the Ozarks Transportation Organization	Engineering:	0	38	0	0	0	
Route: IS 44 area. Job No.: 8I3210	R/W:	0	0	0	0	0	
Length: 21.40 MPO: Y	Construction:		400	0	0	0	
Fund Cat: Taking Care Of System AC-State: 394 State: 44 Local:	o FFOS:		0	0	0	0	
Sec Cat: Preventive Maint Awd Date: Winter 22 Anticipated Fed Cat: NHPP		ľ		_	_	•	
	Payments:	0	0	0	0	0	
County: Greene Pavement resurfacing from 0.6 mile west of Rte. 266 (Chestnut Expressway) to Rte. H Route: IS 44 (Glenstone Avenue) in Springfield and from Rte. 65 in Springfield to 0.5 mile east of Rte	Engineering:	0	50	55	538	0	
Job No.: 813225 125 in Strafford.	R/W:	0	0	0	0	0	
Length: 15.55 MPO: Y	Construction:	0	0	0	5,796	0	
Fund Cat: Taking Care Of System Fed: 5,794 State: 645 Local:	FFOS:	0	0	0	0	0	
Sec Cat: Thin Lift Overlay Awd Date: 2024 Anticipated Fed Cat: NHPP	Payments:	ا	0	0	0	0	
TIP #: Let With: Future Cost: 0 Estimate Total: 6,4	•	l v					
County: Greene Job Order Contracting for pavement repair in the Ozarks Transportation Organization area.	Engineering:	0	0	0	38	0	
Job No.: 8I3232	R/W:	0	0	0	0	0	
Length: 21.40 MPO: Y	Construction:	0	0	0	424	0	
Fund Cat: Taking Care Of System AC-State: 416 State: 46 Local: Sec Cat: Preventive Maint Awd Date: 2024 Anticipated Fed Cat: NHPP	FFOS:	0	0	0	0	0	
	Payments:	0	0	0	0	0	
County: Greene Pavement resurfacing on Glenstone Avenue from Evergreen Street to bridge over	Engineering:	37	109	0	0	0	
Route: LP 44 Burlington Northern Santa Fe Railroad and on Rte. H from north of Stoneridge Street t Job No.: 8P3050B McClernon Street in Springfield.	R/W:		0	0	0	0	
Length: 3.19 MPO: Y		Ĭ	_	_	U	U	
Fund Cat: Taking Care Of System Fed: 938 State: 235 Local:	Construction:	0	1,064	0	0	0	
Sec Cat: Thin Lift Overlay Awd Date: Spring 22 Anticipated Fed Cat: NHPP	FFOS:	0	0	0	0	0	
TIP #: SP1710 Let With: 8S3112, 8S3117, 8S3160, 8S3175 Future Cost: 0 Estimate Total: 1,2	Payments:	0	0	0	0	0	
County: Greene Pavement resurfacing on Chestnut Expressway from College Street to Rte. 13 (Kansas	Engineering:	4	2	2	38	0	
Route: LP 44 Expressway). Job No.: 883166	R/W:	0	0	0	0	0	
Length: 1.10 MPO: Y	Construction:		0	0	390	0	
Fund Cat: Taking Care Of System Fed: 347 State: 85 Local:	o FFOS:				0		
Sec Cat: Thin Lift Overlay Awd Date: 2024 Anticipated Fed Cat: NHPP		ľ	0	0	v	0	
TIP #: SP2013-20 Let With: Future Cost: 0 Estimate Total: 4	Payments:	0	0	0	0	0	

^{*} Subject to the approval of the Transportation Improvement Program by the governing Metropolitan Planning Organization.

Apr-19-2021 Section 4 - 5 **District Southwest TMA Dollars in Thousands**



P.O. Box 270 Jefferson City, MO 65102

Construction contingency applied to construction cost in the year the project is awarded. Three percent project growth factor compounded annually is applied to right-of-way and construction costs in program years 2, 3, 4, and 5. STATE FISCAL YEAR PROJECT BUDGETING No inflation is applied to the Funding From Other Sources (FFOS) or Payments. 7/2021- 7/2022- 7/2023- 7/2024- 7/2025-Engineering includes PE costs, CE costs and R/W incidentals. 6/2022 6/2023 6/2024 6/2025 6/2026 Prior Prog. County: Greene Pavement resurfacing on Chestnut Expressway from 0.1 mile west of Bus. 65 (Glenstone Engineering: 7 110 LP 44 Avenue) to 0.1 mile east of Eastgate Avenue in Springfield. Route: Job No.: 883167 R/W: Length: 3.18 MPO: Y Construction: 0 1,175 0 Fund Cat: Taking Care Of System Fed: 1.041 State: 260 Local: FFOS: 0 0 0 **NHPP** Sec Cat: Thin Lift Overlay Awd Date: 2024 Anticipated Fed Cat: Payments: 0 TIP#: Let With: Future Cost: 0 Estimate Total: 1,305 Greene Upgrade pedestrian facilities to comply with the ADA Transition Plan at various locations County: Engineering: 2 25 22 0 Route: LP 44 on Chestnut Expressway from 0.1 mile west of Bus. 65 (Glenstone Avenue) to Belcrest 8S3171 Avenue in Springfield. \$79,000 Statewide Transportation Alternatives funds. 0 10 0 Job No.: 1.74 MPO: Y Length: Construction: 0 105 0 Fund Cat: Taking Care Of System AC-State: 132 State: 32 Local FFOS: 79 0 Sec Cat: N- Ada Trans Awd Date: 2024 Anticipated Fed Cat: STBG 0 0 Payments: TIP #: Let With: Future Cost: 0 Estimate Total: County: Greene Pavement resurfacing on various outer roads in Springfield and Strafford. 0 0 53 0 Engineering: **OR 44** Route: Job No.: 8S3217 R/W: 5.08 MPO: Y Length: 523 0 Construction: Fund Cat: Taking Care Of System State: Local: 0 0 0 FFOS: 0 Awd Date: Fall 21 Anticipated Fed Cat: Sec Cat: Thin Lift Overlay State Payments: 0 584 GR2012 Let With: 8S3219, 8S3218 **Future Cost:** TIP #: **0** Estimate Total: Pavement resurfacing from Farm Road 112 to 0.2 mile west of Rte. 13 in Springfield. County: Greene 0 Engineering: 33 0 0 **OR 44** Route: 883219 R/W: Job No.: Length: 2.11 MPO: Y Construction: 308 Fund Cat: Taking Care Of System Fed: State: 341 Local: FFOS: 0 0 0 0 Sec Cat: Thin Lift Overlay Awd Date: Fall 21 Anticipated Fed Cat: State Payments: 0 **GR2014** Let With: 8S3218, 8S3217 TIP #: Future Cost: **0** Estimate Total: Greene Pavement resurfacing on Chestnut Expressway from Lullwood Street to Scenic Avenue County: 5 30 189 0 Engineering: Route: LP 44 and from west of Rte. 13 (Kansas Expressway) to 0.1 mile east of Delaware Avenue in 8S3224 R/W: 0 0 Job No.: Springfield. 5.24 MPO: Y Length: Construction: 2,026 Fund Cat: Taking Care Of System Fed: 1.801 State: 449 Local: FFOS: 0 0 0 Thin Lift Overlay Sec Cat: Awd Date: 2024 Anticipated Fed Cat: NHPP 0 Payments: TIP #: Let With: Future Cost: 0 Estimate Total: 2,250

^{*} Subject to the approval of the Transportation Improvement Program by the governing Metropolitan Planning Organization.





P.O. Box 270 Jefferson City, MO 65102

Construction contingency applied to construction cost in the year the project is awarded. Three percent project growth factor compounded annually is applied to right-of-way and construction costs in program years 2, 3, 4, and 5. STATE FISCAL YEAR PROJECT BUDGETING No inflation is applied to the Funding From Other Sources (FFOS) or Payments. 7/2021- 7/2022- 7/2023- 7/2024- 7/2025-Engineering includes PE costs, CE costs and R/W incidentals. 6/2022 6/2024 6/2025 6/2026 **Prior Prog** 6/2023 County: Greene Add interchange at Rte. 125 in Rogersville. \$4,008,000 Open Container funds. 1,850 200 755 0 Engineering: **US 60** Route: Job No.: 8P0683E R/W: 3,396 Length: 1.02 MPO: Y Construction: 16,932 0 Fund Cat: Flexible & Other Fed: 19.154 State: 2.129 Local: FFOS: 0 4,008 0 0 Sec Cat: Regional Awd Date: Summer 22 Anticipated Fed Cat: Safety Payments: 0 TIP #: RG0901 Let With: Future Cost: 0 Estimate Total: 23,133 Add lanes and sound abatement on James River Freeway from west of Rte. 160 (Campbell Greene County: Engineering: 1,450 0 0 0 Avenue) to National Avenue in Springfield, Project involves bridges A4182 and A4183. Route: US 60 8P3032C R/W: Job No.: 1.28 MPO: Y Length: 8.323 Construction: 0 Fund Cat: Flexible & Other Fed: 7,818 State: 1,955 Local: FFOS: System Expansion Awd Date: Spring 22 Anticipated Fed Cat: O Payments: TIP #: Let With: 8P3201, 8P3223, 8P3032D Future Cost: 0 Estimate Total: Greene Add lanes on James River Freeway from Rte. 13 (Kansas Expressway) to west of Rte. 160 County: 0 1,018 0 0 Engineering: **US 60** (Campbell Avenue) in Springfield. Route: Job No.: 8P3032D R/W: 1.42 MPO: Y Length: 5,826 0 Construction: Fund Cat: Flexible & Other State: 1.368 Local: 0 0 0 FFOS: Anticipated Fed Cat: NHPP Sec Cat: Awd Date: Spring 22 System Expansion Payments: 0 Let With: 8P3201, 8P3223, 8P3032C TIP#: Future Cost: **0** Estimate Total: **6.844** Pavement resurfacing from Highland Springs Boulevard east of Springfield to west of Rte. County: Greene 33 2 Engineering: 162 0 0 **US 60** 125 in Rogersville. Route: 8P3122B Job No.: R/W: 0 Length: 4.94 MPO: Y Construction: 1,682 Fund Cat: Taking Care Of System Fed: 1,478 368 State: Local: FFOS: 0 0 0 Sec Cat: Thin Lift Overlay Awd Date: Fall 22 Anticipated Fed Cat: **NHPP** Payments: 0 GR1907-19 Let With: 7P3271 TIP #: Future Cost: **0** Estimate Total: **1.879** Greene Railroad crossing safety improvements at various locations from County Rd. 194 west of County: 42 136 0 0 0 Engineering: Route: US 60 Republic to O'Neal St., and at BNSF railroad crossings on Main St., Hampton Ave., Hines 8P3197 St. and Rte. 174 in Republic. \$394,000 CRISI Program and \$395,000 GCSA funds. R/W: 24 Job No.: 1.96 MPO: Y Length: Construction: 646 Fund Cat: Flexible & Other Fed: 645 State: 161 Local: FFOS: 0 0 670 0 Anticipated Fed Cat: Sec Cat: Regional Awd Date: Winter 22 STBG 0 0 Payments: TIP #: Let With: 7P3433 Future Cost: 0 Estimate Total:

Apr-19-2021 Section 4 - 7 District Southwest TMA Dollars in Thousands

^{*} Subject to the approval of the Transportation Improvement Program by the governing Metropolitan Planning Organization.





P.O. Box 270 Jefferson City, MO 65102

Construction contingency applied to construction cost in the year the project is awarded. Three percent project growth factor compounded annually is applied to right-of-way and construction costs in program years 2, 3, 4, and 5. STATE FISCAL YEAR PROJECT BUDGETING No inflation is applied to the Funding From Other Sources (FFOS) or Payments. 7/2021- 7/2022- 7/2023- 7/2024- 7/2025-Engineering includes PE costs, CE costs and R/W incidentals. 6/2022 6/2023 6/2024 6/2025 6/2026 Prior Prog. County: Greene Pavement resurfacing from County Road 194 to 0.7 mile west of Illinois Street in 25 Engineering: **US 60** Route: Job No.: 8P3198 R/W: Length: 0.42 MPO: Y Construction: 242 0 Fund Cat: Taking Care Of System AC-State: 220 State: 55 Local: FFOS: 0 0 0 Sec Cat: Thin Lift Overlay Awd Date: Fall 22 Anticipated Fed Cat: NHPP Payments: 0 TIP#: Let With: 0 Estimate Total: Future Cost: Greene Pavement resurfacing on auxiliary ramps from Rte. 13 (Kansas Expressway) to Rte. 160 County: Engineering: 23 0 0 0 Route: **US 60** (Campbell Avenue) in Springfield. 8P3201 R/W: 0 Job No.: 0.71 MPO: Y Length: Construction: 131 0 0 Fund Cat: Taking Care Of System 123 State: 31 Fed: Local FFOS: 0 Anticipated Fed Cat: Thin Lift Overlay Awd Date: Spring 22 NHPP 0 Payments: TIP #: Let With: 8P3223, 8P3032D, 8P3032C Future Cost: 0 Estimate Total: Greene Add ITS for Ozarks Traffic at various locations on Rte. 60 (James River Freeway) in County: 50 0 69 0 0 Engineering: **US 60** Springfield, Rte. FF (West Bypass) near Battlefield and various locations in Ozark. Route: Job No.: 8P3207 R/W: 8.56 MPO: Y Length: 940 0 0 Construction: Fund Cat: Flexible & Other AC-State: State: Local: 0 0 0 FFOS: 0 Anticipated Fed Cat: STBG **Systems Operations** Awd Date: Winter 22 Sec Cat: Payments: 0 TIP#: Future Cost: 0 Estimate Total: 1,059 Upgrade pedestrian facilities to comply with the ADA Transition Plan on Nature Center County: Greene 58 98 0 Engineering: 0 0 **OR 60** Way from 0.1 mile east of Republic Road to end of route. Route: 8S3175 R/W: Job No.: Length: 0.82 MPO: Y Construction: 341 Fund Cat: Taking Care Of System Fed: 359 State: 89 Local: FFOS: 0 0 0 0 Sec Cat: N- Ada Trans Awd Date: Spring 22 Anticipated Fed Cat: **STBG** Payments: 0 TIP#: Let With: 8S3112, 8S3117, 8S3160, 8P3050B Future Cost: **0** Estimate Total: Greene Pavement resurfacing on various sections at the Rte. D (Sunshine Street) interchange. County: 8 37 0 0 Engineering: Route: US 65 8P3043 R/W: 0 Job No.: 0.52 MPO: Y Length: Construction: 363 Fund Cat: Taking Care Of System AC-State: 326 State: 82 Local: FFOS: 0 0 0 Sec Cat: Thin Lift Overlay Awd Date: Fall 22 Anticipated Fed Cat: NHPP 0 Payments: TIP#: SP1418 Let With: 8S3212 Future Cost: 0 Estimate Total:

^{*} Subject to the approval of the Transportation Improvement Program by the governing Metropolitan Planning Organization.



P.O. Box 270 Jefferson City, MO 65102

Construction contingency applied to construction cost in the year the project is awarded. Three percent project growth factor compounded annually is applied to right-of-way and construction costs in program years 2, 3, 4, and 5. STATE FISCAL YEAR PROJECT BUDGETING No inflation is applied to the Funding From Other Sources (FFOS) or Payments. 7/2021- 7/2022- 7/2023- 7/2024- 7/2025-Engineering includes PE costs, CE costs and R/W incidentals. 6/2022 6/2023 6/2024 6/2025 6/2026 Prior Prog. County: Greene Pavement resurfacing on northbound lanes from north of I-44 to Rtes. KK and A. 12 134 Engineering: **US 65** Route: Job No.: 8P3164 R/W: Length: 6.59 MPO: Y Construction: 0 1,429 0 Fund Cat: Taking Care Of System Fed: 1.264 State: 315 Local: FFOS: 0 0 0 Sec Cat: Thin Lift Overlay Awd Date: 2024 Anticipated Fed Cat: NHPP Payments: 0 TIP#: Let With: Future Cost: 0 Estimate Total: 1.587 Greene Pavement resurfacing on Glenstone Avenue from Battlefield Road to Rte. 60 (James River County: Engineering: 14 91 0 0 0 Route: BU 65 Freeway) and on Nature Center Way at Reed Avenue in Springfield. 8S3112 R/W: 0 Job No.: 1.55 MPO: Y Length: Construction: 781 0 0 Fund Cat: Taking Care Of System 698 State: 174 Local Fed: FFOS: Anticipated Fed Cat: Thin Lift Overlay Awd Date: Spring 22 NHPP 0 Payments: TIP#: SP1903-19 Let With: 8S3117, 8S3160, 8S3175, 8P3050B Future Cost: 0 Estimate Total: Greene Pavement resurfacing on Glenstone Avenue from Burlington Northern Santa Fe Railroad County: 22 0 157 0 0 Engineering: **BU 65** Route: south of Chestnut Expressway to Battlefield Road in Springfield. Job No.: 8S3117 R/W: 3.69 MPO: Y Length: 1,312 0 0 Construction: Fund Cat: Taking Care Of System State: Local: 0 0 0 FFOS: 0 Anticipated Fed Cat: NHPP Thin Lift Overlay Awd Date: Sec Cat: Spring 22 Payments: SP1904-19 Let With: 8S3112, 8S3160, 8S3175, 8P3050B Future Cost: 0 Estimate Total: 1,491 Bridge replacement on Eastgate Avenue over Burlington Northern Santa Fe Railroad in County: Greene 17 Engineering: 100 157 261 0 **OR 65** Springfield. Project involves bridge W0574. Route: 8S3158 R/W: 212 Job No.: Length: 0.02 MPO: Y Construction: 0 2,168 Fund Cat: Taking Care Of System Fed: 2,319 State: 579 Local: FFOS: 0 0 Sec Cat: Rehab And Reconst Awd Date: 2024 Anticipated Fed Cat: **NHPP** Payments: 0 TIP#: 0 Estimate Total: 2,915 Let With: Future Cost: Modify access, signals, comply with ADA Transition Plan and replace bus stop pads on Greene County: 656 2,471 0 0 0 Engineering: Glenstone Ave. from Valley Water Mill Rd. to Rte. 60 (James River Frwy) in Springfield. **BU 65** Route: \$677,000 Open Container, \$315,000 Statewide Trans, Alt. and \$67,500 City Utilities R/W: 221 Job No.: 8S3160 Transit funds. Construction: 5,787 8.10 MPO: Y Length: Fund Cat: Taking Care Of System Fed: **6.784** State: **1.627** Local: FFOS: 0 0 1,060 0 Awd Date: **STBG** Sec Cat: N- Ada Trans Spring 22 Anticipated Fed Cat: 0 Payments: Let With: 8S3112, 8S3117, 8S3175, 8P3050B 9,135 TIP #: Future Cost: **0** Estimate Total:

^{*} Subject to the approval of the Transportation Improvement Program by the governing Metropolitan Planning Organization.



P.O. Box 270 Jefferson City, MO 65102

Construction contingency applied to construction cost in the year the project is awarded. Three percent project growth factor compounded annually is applied to right-of-way and construction costs in program years 2, 3, 4, and 5. STATE FISCAL YEAR PROJECT BUDGETING No inflation is applied to the Funding From Other Sources (FFOS) or Payments. 7/2021- 7/2022- 7/2023- 7/2024- 7/2025-Engineering includes PE costs, CE costs and R/W incidentals. 6/2022 Prior Prog. 6/2023 6/2024 6/2025 6/2026 County: Greene Pavement resurfacing on Kearney Street from Rte. 13 (Kansas Expressway) to Loop 44 15 2 97 0 Engineering: MO 744 Route: (Glenstone Avenue). Job No.: 8P3050C R/W: Length: 2.64 MPO: Y Construction: 903 0 Fund Cat: Taking Care Of System 802 200 Fed: State: Local: FFOS: 0 0 0 Sec Cat: Thin Lift Overlay Awd Date: 2023 Anticipated Fed Cat: NHPP Payments: 0 TIP#: SP1708 Let With: 8S3172, 8S3162, 8S3149, 8S3190, 8S3169 Future Cost: 0 Estimate Total: 1,01 Upgrade pedestrian facilities to comply with the ADA Transition Plan on Kearney Street County: Greene Engineering: 174 405 313 0 0 **MO 744** at various locations between Rte. 13 (Kansas Expressway) and Loop 44 (Glenstone Route: Job No.: 8S3149 Avenue) in Springfield. R/W: 104 0 Length: 2.69 MPO: Y Construction: 1,566 Fund Cat: Taking Care Of System Fed: 1,911 State: 477 Sec Cat: N- Ada Trans Awd Date: 2023 Anticipated Fed Cat: STBG FFOS: 0 883172, 883162, 883190, 883169, EN1901-19 Let With: TIP #: Future Cost: 0 Estimate Total: 2.562 Payments: 0 8P3050C Payement resurfacing from east of Loop 44 (Glenstone Avenue) to Mulroy Road, and on County: Greene 26 3 0 155 0 Engineering: MO 744 Mulroy Road from Rte. OO to I-44. Route: 8S3162 Job No.: R/W: 0 4.66 MPO: Y Length: 1,630 0 Construction: Fund Cat: Taking Care Of System Fed: **1.430** State: 358 Local: Sec Cat: Thin Lift Overlay Awd Date: 2023 Anticipated Fed Cat: NHPP 0 FFOS: 0 0 883172, 883149, 883190, 883169, Let With: TIP #: Future Cost: **0** Estimate Total: Payments: 8P3050C Greene Pavement resurfacing on Kearney Street from Springfield Airport to west of Rte. 13 County: 20 3 Engineering: 127 0 0 Route: MO 744 (Kansas Expressway). 8S3169 Job No.: R/W: 0 3.73 MPO: Y Length: Construction: 1,309 AC-State: 1,151 Fund Cat: Taking Care Of System 288 State: Local: Anticipated Fed Cat: Sec Cat: Thin Lift Overlay Awd Date: 2023 STBG FFOS: 0 0 883172, 883162, 883149, 883190, Let With: Future Cost: TIP#: 0 Estimate Total: 1,459 Payments: 0 8P3050C Greene Upgrade pedestrian facilities to comply with the ADA Transition Plan at various locations County: 137 254 235 0 0 Engineering: Route: MO 744 on Kearney Street from east of Loop 44 (Glenstone Avenue) to LeCompte Road. Job No.: 8S3172 50 R/W: 0 Length: 2.44 MPO: Y Construction: 1,132 Fund Cat: Taking Care Of System Fed: **1,337** State: 334 Local: Sec Cat: N- Ada Trans Awd Date: 2023 Anticipated Fed Cat: **STBG** FFOS: 0 0 0 883162, 883149, 883190, 883169, TIP #: Let With: Future Cost: 0 Estimate Total: 1,808 0 Payments: 8P3050C

^{*} Subject to the approval of the Transportation Improvement Program by the governing Metropolitan Planning Organization.





P.O. Box 270 Jefferson City, MO 65102

Construction contingency applied to construction cost in the year the project is awarded. Three percent project growth factor compounded annually is applied to right-of-way and construction costs in program years 2, 3, 4, and 5. STATE FISCAL YEAR PROJECT BUDGETING No inflation is applied to the Funding From Other Sources (FFOS) or Payments. 7/2021- 7/2022- 7/2023- 7/2024- 7/2025-Engineering includes PE costs, CE costs and R/W incidentals. 6/2022 6/2024 6/2025 6/2026 **Prior Prog** 6/2023 Upgrade pedestrian facilities to comply with the ADA Transition Plan on Kearney Street Greene County: 200 286 304 Engineering: Route: MO 744 from Rte. 160 (West Bypass) to Rte. 13 (Kansas Expressway) in Springfield. 8S3190 Job No.: R/W: 107 1.94 MPO: Y Length: Construction: 1,469 0 Fund Cat: Taking Care Of System AC-State: 1.734 **432** Local: State: N- Ada Trans **STBG** Sec Cat: Awd Date: 2023 Anticipated Fed Cat: FFOS: A 0 0 0 883172, 883162, 883149, 883169, TIP #: Let With: Future Cost: **0** Estimate Total: Payments: 0 8P3050C Greene Pavement resurfacing at Rte. 65 in Springfield. County: Engineering: 8 24 0 0 CST BATTLEFIELD Route: RD 0 8S3212 Job No.: Construction: 230 0 0.22 MPO: Y Length: 52 Fund Cat: Taking Care Of System AC-State: 210 State: Local: FFOS: 0 Awd Date: Thin Lift Overlay Fall 22 Anticipated Fed Cat: NHPP Sec Cat: 0 Payments: Let With: 8P3043 TIP #: Future Cost: 0 Estimate Total: 262 County: Greene Pavement resurfacing from Rte. 65 to Rte. 125 north of Strafford. 27 2 6 0 Engineering: RT C Route: Job No.: 8S3226 R/W: 0 0 3.67 MPO: Y Length: 275 0 0 Construction: Fund Cat: Taking Care Of System AC-State: State: Local: 0 0 FFOS: 0 Awd Date: 2024 Anticipated Fed Cat: **STBG** Sec Cat: Thin Lift Overlay Payments: 0 310 TIP#: Future Cost: Let With: **0** Estimate Total: Bridge rehabilitation over Rte. 65. Project involves bridge A1652. County: Greene Engineering: 4 23 0 0 CST CHERRY ST Route: 8S3221 2 Job No.: R/W: 0 0.06 MPO: Y Length: Construction: 157 Fund Cat: Taking Care Of System Fed: 151 State: 35 Local: FFOS: 0 0 Sec Cat: **Preventive Maint** Awd Date: 2023 Anticipated Fed Cat: **NHPP** Payments: 0 TIP#: Let With: Future Cost: **0** Estimate Total: Greene Pavement resurfacing on Sunshine Street from Bus. 65 (Glenstone Avenue) to Blackman County: 2 112 0 0 Engineering: Route: RT D Road in Springfield. **8S0745** R/W: 0 Job No.: 2.62 MPO: Y Length: Construction: 1.190 Fund Cat: Taking Care Of System AC-State: 1.044 State: 260 Local: FFOS: 0 0 0 Thin Lift Overlay Sec Cat: Awd Date: Fall 22 Anticipated Fed Cat: STBG 0 Payments: SP1906-19 Let With: 8S3215, 8S3211, 8S3153 Future Cost: 0 Estimate Total: 1,352

^{*} Subject to the approval of the Transportation Improvement Program by the governing Metropolitan Planning Organization.





P.O. Box 270 Jefferson City, MO 65102

Construction contingency applied to construction cost in the year the project is awarded. Three percent project growth factor compounded annually is applied to right-of-way and construction costs in program years 2, 3, 4, and 5. STATE FISCAL YEAR PROJECT BUDGETING No inflation is applied to the Funding From Other Sources (FFOS) or Payments. 7/2021- 7/2022- 7/2023- 7/2024- 7/2025-Engineering includes PE costs, CE costs and R/W incidentals. 6/2022 6/2024 6/2025 6/2026 Prior Prog. 6/2023 County: Greene Upgrade pedestrian facilities to comply with the ADA Transition Plan on Sunshine Street Engineering: 44 134 214 RT D from Bus. 65 (Glenstone Avenue) to Blackman Road in Springfield. Route: Job No.: 8S3153 R/W: 53 Length: 2.56 MPO: Y Construction: 661 0 Fund Cat: Taking Care Of System AC-State: 850 State: 212 Local: FFOS: 0 0 0 Sec Cat: N- Ada Trans Awd Date: Fall 22 Anticipated Fed Cat: STBG SP1413-19 Let With: 8S3215, 8S0745, 8S3211 Payments: 0 TIP#: 0 Estimate Total: 1.100 Future Cost: Greene Pavement resurfacing from east of Blackman Road to Rte. 125 east of Springfield. County: Engineering: 22 120 0 0 Route: RT D 8S3215 0 0 Job No.: 5.47 MPO: Y Length: Construction: 1,267 Fund Cat: Taking Care Of System AC-State: 1,128 State: 281 Local FFOS: 0 Thin Lift Overlay Fall 22 Awd Date: Anticipated Fed Cat: STBG 0 Payments: TIP #: Let With: 8S0745, 8S3211, 8S3153 Future Cost: 0 Estimate Total: 1.409 Greene Pavement resurfacing from Rte. 125 in Strafford to the Webster County line. County: 2 6 21 0 Engineering: RT DD Route: Job No.: 8S3228 R/W: 0 0 2.75 MPO: Y Length: 213 0 0 Construction: Fund Cat: Taking Care Of System AC-State: State: Local: 0 0 FFOS: 0 Awd Date: 2024 Anticipated Fed Cat: **STBG** Sec Cat: Thin Lift Overlay Payments: 0 TIP#: **Future Cost:** 242 Let With: **0** Estimate Total: Pavement resurfacing from Rte. D to 0.3 mile north of Rte. 60 east of Springfield. County: Greene 8 0 Engineering: 47 0 RT J Route: 8S3211 R/W: Job No.: 0 Length: 5.50 MPO: Y Construction: 475 AC-State: Fund Cat: Taking Care Of System 424 State: 106 Local: FFOS: 0 0 Anticipated Fed Cat: Sec Cat: Thin Lift Overlay Awd Date: Fall 22 STBG Payments: 0 TIP#: Let With: 8S3215, 8S0745, 8S3153 Future Cost: **0** Estimate Total: Greene Replace culvert east of Hidden Lake Lane. Project involves culvert T0150. County: 80 0 0 0 Engineering: Route: RT KK 8S3222 R/W: 2 Job No.: 0.39 MPO: Y Length: Construction: 207 Fund Cat: Taking Care Of System AC-State: 232 State: 57 Local: FFOS: 0 0 0 0 Sec Cat: Rehab And Reconst Awd Date: Winter 22 Anticipated Fed Cat: STBG 0 Payments: TIP #: Let With: Future Cost: 0 Estimate Total:

^{*} Subject to the approval of the Transportation Improvement Program by the governing Metropolitan Planning Organization.



P.O. Box 270 Jefferson City, MO 65102

Construction contingency applied to construction cost in the year the project is awarded. Three percent project growth factor compounded annually is applied to right-of-way and construction costs in program years 2, 3, 4, and 5. STATE FISCAL YEAR PROJECT BUDGETING No inflation is applied to the Funding From Other Sources (FFOS) or Payments. 7/2021- 7/2022-7/2023- 7/2024- 7/2025-Engineering includes PE costs, CE costs and R/W incidentals. 6/2022 Prior Prog. 6/2023 6/2024 6/2025 6/2026 County: Greene Relocate roadway and add railroad grade separation from County Road 160 to Rte. 60 in 600 600 311 817 Engineering: MM Route: Job No.: 8S0836D R/W: 3.970 Length: 0.00 MPO: N Construction: 0 23,914 Fund Cat: Flexible & Other AC-State: 24.170 State: 6.042 Local: FFOS: 0 A 0 Sec Cat: System Expansion Awd Date: 2025 Anticipated Fed Cat: STBG 0 Estimate Total: 30,212 Payments: 0 TIP#: Let With: Future Cost: Greene Ramp intersection improvements at I-44. County: Engineering: 50 70 0 0 Route: RT MM 8S3239 0 0 Job No.: Length: 0.25 MPO: Y Construction: 0 420 0 Fund Cat: Flexible & Other AC-State: 432 State: 108 Local FFOS: 0 Sec Cat: Regional Awd Date: 2023 Anticipated Fed Cat: STBG 0 Payments: TIP #: Let With: Future Cost: 0 Estimate Total: Greene Upgrade pedestrian facilities to comply with the ADA Transition Plan on Norton Road County: 24 0 0 60 0 Engineering: CST NORTON RD near Rte. 13 in Springfield and on Rte. Z at the Frisco Highline Trail north of Jackson Route: Job No.: 8S3179 Street in Willard. R/W: 15 0.19 MPO: Y Length: 217 0 0 Construction: Fund Cat: Taking Care Of System State: Local: 0 0 FFOS: 0 0 Anticipated Fed Cat: **STBG** N- Ada Trans Awd Date: Spring 22 Sec Cat: Payments: 0 EN2103-20ALet With: Future Cost: 316 **0** Estimate Total: Greene Pavement resurfacing on various outer road locations near Rte. 13 in north Springfield. County: Engineering: 16 0 0 0 CST NORTON RD Route: 8S3218 Job No.: R/W: 0.41 MPO: Y Length: Construction: 143 Fund Cat: Taking Care Of System Fed: State: 159 Local: FFOS: 0 0 0 Sec Cat: Thin Lift Overlay Awd Date: Fall 21 Anticipated Fed Cat: State Payments: 0 GR2013 Let With: 8S3219, 8S3217 TIP #: Future Cost: **0** Estimate Total: Greene Pavement resurfacing from Rte. 60 to County Road 194 in Republic. County: 8 22 0 0 Engineering: Route: RT P 8S3199 R/W: 0 Job No.: 1.17 MPO: Y Length: Construction: 210 Fund Cat: Taking Care Of System AC-State: 192 State: 48 Local: FFOS: 0 0 0 Sec Cat: Thin Lift Overlay Awd Date: Fall 22 Anticipated Fed Cat: STBG 0 Payments: TIP#: Let With: Future Cost: 0 Estimate Total:

^{*} Subject to the approval of the Transportation Improvement Program by the governing Metropolitan Planning Organization.





P.O. Box 270 Jefferson City, MO 65102

Construction contingency applied to construction cost in the year the project is awarded. Three percent project growth factor compounded annually is applied to right-of-way and construction costs in program years 2, 3, 4, and 5. STATE FISCAL YEAR PROJECT BUDGETING No inflation is applied to the Funding From Other Sources (FFOS) or Payments. 7/2021- 7/2022- 7/2023- 7/2024- 7/2025-Engineering includes PE costs, CE costs and R/W incidentals. 6/2022 Prior Prog. 6/2023 6/2024 6/2025 6/2026 County: Greene Upgrade pedestrian facilities to comply with the ADA Transition Plan from Rte. 60 to 53 49 Engineering: RT P Grace Street in Republic. Route: Job No.: 8S3200 R/W: 2 Length: 0.64 MPO: Y Construction: 228 0 Fund Cat: Taking Care Of System AC-State: 267 State: 65 Local: FFOS: 0 0 0 Sec Cat: N- Ada Trans Awd Date: 2023 Anticipated Fed Cat: STBG Payments: 0 TIP#: Let With: Future Cost: **0** Estimate Total: Greene Bridge rehabilitation over Rte. 60 (James River Freeway) 0.5 mile east of Kansas County: Engineering: 32 172 0 Route: CST REPUBLIC ST Expressway in Springfield. Project involves bridge A4184. 8S3240 2 0 0 Job No.: 0.08 MPO: Y Length: Construction: 0 1.316 0 Fund Cat: Taking Care Of System Fed: 1,222 State: 304 Local FFOS: 0 Rehab And Reconst Awd Date: 2024 Anticipated Fed Cat: NHPP 0 Payments: TIP #: Let With: Future Cost: 0 Estimate Total: Greene Pavement resurfacing from Rte. 13 to Rte. H. County: 28 2 6 0 Engineering: RT WW Route: Job No.: 8S3227 R/W: 0 0 3.50 MPO: Y Length: 276 0 0 Construction: Fund Cat: Taking Care Of System AC-State: State: Local: 0 0 FFOS: 0 Awd Date: 2024 Anticipated Fed Cat: **STBG** Sec Cat: Thin Lift Overlay Payments: **Future Cost:** TIP#: 312 Let With: **0** Estimate Total: Add roundabout on Wilson's Creek Boulevard at County Road 182. \$870,000 Federal County: Greene 20 Engineering: 152 153 0 0 RT ZZ Lands Access Program and \$100,000 National Parks Service funds. Route: 8S3194 R/W: Job No.: 0.34 MPO: Y 💥 Length: Contingent Construction: 1.033 AC-State: 1,071 Fund Cat: Flexible & Other 267 State: Local: FFOS: 0 970 0 0 Sec Cat: Regional Awd Date: 2023 Anticipated Fed Cat: STBG Payments: 0 Let With: TIP #: Future Cost: 0 Estimate Total: 1.358 Various Safety projects at various locations in the urban Southwest District. County: 0 59 0 Engineering: Route: Various 0 0P3024I R/W: 0 Job No.: 0.00 MPO: Y Length: Construction: 891 Fund Cat: Safety Fed: 855 State: 95 Local: FFOS: 0 840 0 Sec Cat: Safety Awd Date: 2024 Anticipated Fed Cat: Safety 0 0 Payments: TIP#: Let With: Future Cost: 0 Estimate Total:

^{*} Contingent upon the execution of the cost participation agreement.

^{*} Subject to the approval of the Transportation Improvement Program by the governing Metropolitan Planning Organization.

Apr-19-2021 Section 4 - 14 District Southwest



P.O. Box 270 Jefferson City, MO 65102

Construction contingency applied to construction cost in the year the project is awarded. Three percent project growth factor compounded annually is applied to right-of-way and construction costs in program years 2, 3, 4, and 5. STATE FISCAL YEAR PROJECT BUDGETING No inflation is applied to the Funding From Other Sources (FFOS) or Payments. 7/2021- 7/2022- 7/2023- 7/2024- 7/2025-Engineering includes PE costs, CE costs and R/W incidentals. 6/2022 6/2024 Prior Prog. 6/2023 6/2025 6/2026 Payback beginning in SFY 2008 for Safe and Sound bridges in the urban Southwest County: Various 0 Engineering: Various Route: Job No.: 5B0800X R/W: Length: 0.00 MPO: Y Construction: 0 0 Fund Cat: Taking Care Of System FFOS: 0 A 0 Anticipated Fed Cat: Sec Cat: Rehab And Reconst Awd Date: N/A State 292 292 292 292 Payments: 3,162 292 TIP#: MO1105 Let With: Future Cost: **2,001 - 5,000** Estimate Total: **4,629** Various On-call work zone enforcement at various locations in the urban Southwest District. County: Engineering: 0 0 0 0 Route: Various 8I3184 R/W: Job No.: 0.00 MPO: Y Length: Construction: 0 Fund Cat: Safety Local FFOS: Sec Cat: Safety Awd Date: Anticipated Fed Cat: 201 0 Payments: TIP #: Let With: Future Cost: 0 Estimate Total: Various On-call work zone enforcement at various locations in the urban Southwest District. County: 0 0 0 0 Engineering: Various Route: Job No.: 813214 R/W: 0.00 MPO: Y Length: 0 0 Construction: Fund Cat: Safety Local: 0 0 0 FFOS: Anticipated Fed Cat: Sec Cat: Awd Date: Safety Safety 201 Payments: TIP#: Let With: **Future Cost:** 201 **0** Estimate Total: On-call work zone enforcement at various locations in the urban Southwest District. County: Various Engineering: 0 0 0 Various Route: 813230 R/W: Job No.: Length: 0.00 MPO: Y Construction: Fund Cat: Safety Local: FFOS: 0 0 Sec Cat: Safety Awd Date: N/A Anticipated Fed Cat: Safety 201 Payments: 0 Let With: TIP #: Future Cost: **0** Estimate Total: Various Replace signs at various locations in the urban Southwest District. County: 30 40 0 0 Engineering: Route: Various 0 813243 R/W: 0 Job No.: 0.00 MPO: Y Length: Construction: 368 Fund Cat: Taking Care Of System AC-State: 350 State: 88 Local: FFOS: 0 0 0 Sec Cat: **Routine Maintenance** Awd Date: 2023 Anticipated Fed Cat: STBG 0 Payments: TIP #: Let With: Future Cost: 0 Estimate Total:

^{*} Subject to the approval of the Transportation Improvement Program by the governing Metropolitan Planning Organization.





P.O. Box 270 Jefferson City, MO 65102

Construction contingency applied to construction cost in the year the project is awarded. Three percent project growth factor compounded annually is applied to right-of-way and construction costs in program years 2, 3, 4, and 5. STATE FISCAL YEAR PROJECT BUDGETING No inflation is applied to the Funding From Other Sources (FFOS) or Payments. 7/2021- 7/2022- 7/2023- 7/2024- 7/2025-Engineering includes PE costs, CE costs and R/W incidentals. 6/2022 6/2023 6/2025 6/2026 Prior Prog. 6/2024 County: Various Bridge improvements at various locations in the urban Southwest District. 2 35 184 Engineering: Various Route: Job No.: 813246 R/W: Length: 0.00 MPO: Y Construction: 0 1,003 0 Fund Cat: Taking Care Of System Fed: 980 State: 244 Local: FFOS: 0 A 0 Sec Cat: **Preventive Maint** Awd Date: 2024 Anticipated Fed Cat: NHPP Payments: 0 TIP#: Let With: Future Cost: 0 Estimate Total: 1,224 Various Upgrade pedestrian facilities to comply with the ADA Transition Plan at various locations County: Engineering: 80 5 30 205 0 in the urban Southwest District. \$252,000 Statewide Transportation Alternatives funds. Route: Various 8P3192 0 21 0 Job No.: 0.00 MPO: Y Length: Construction: 0 1.082 0 Fund Cat: Taking Care Of System AC-State: 1,075 State: 268 Local FFOS: 0 252 Sec Cat: N- Ada Trans Awd Date: 2024 Anticipated Fed Cat: STBG 0 0 Payments: TIP #: Let With: Future Cost: 0 Estimate Total: 1.423 Various Job Order Contracting for guard cable and guardrail repair in the urban Southwest County: 0 84 0 Engineering: Route: Various District. Job No.: 8P3213 R/W: 0 0.00 MPO: Y Length: 840 0 Construction: Fund Cat: Taking Care Of System AC-State: State: Local: 0 FFOS: 0 0 Awd Date: 2023 Anticipated Fed Cat: **STBG** Sec Cat: **Routine Maintenance** Payments: 0 930 TIP#: Let With: Future Cost: **0** Estimate Total: Job Order Contracting for bridge repairs at various locations in the urban Southwest County: Various 0 Engineering: 40 0 0 Various District. Route: 8P3233 R/W: Job No.: 0.00 MPO: Y Length: Construction: 200 AC-State: Fund Cat: Taking Care Of System 192 State: 48 Local: FFOS: 0 0 0 Sec Cat: Rehab And Reconst Awd Date: Winter 22 Anticipated Fed Cat: **STBG** Payments: 0 TIP#: Let With: Future Cost: **0** Estimate Total: Various Job Order Contracting for bridge repairs at various locations in the urban Southwest County: 0 40 0 Engineering: Route: Various District. 8P3234 R/W: 0 0 Job No.: 0.00 MPO: Y Length: Construction: 212 Fund Cat: Taking Care Of System AC-State: 202 State: 50 Local: FFOS: 0 0 0 2024 Anticipated Fed Cat: Sec Cat: Rehab And Reconst Awd Date: STBG 0 Payments: TIP #: Let With: Future Cost: 0 Estimate Total:

^{*} Subject to the approval of the Transportation Improvement Program by the governing Metropolitan Planning Organization.





P.O. Box 270 Jefferson City, MO 65102

Construction contingency applied to construction cost in the year the project is awarded. Three percent project growth factor compounded annually is applied to right-of-way and construction costs in program years 2, 3, 4, and 5. STATE FISCAL YEAR PROJECT BUDGETING No inflation is applied to the Funding From Other Sources (FFOS) or Payments. 7/2021- 7/2022-7/2023- 7/2024- 7/2025-Engineering includes PE costs, CE costs and R/W incidentals. 6/2022 6/2025 Prior Prog. 6/2023 6/2024 6/2026 County: Various Replace signals at various locations in the urban Southwest District. 50 206 356 Engineering: Various Route: Job No.: 8P3236 R/W: Length: 0.00 MPO: Y Construction: 0 1,623 0 Fund Cat: Taking Care Of System AC-State: 1.788 State: 447 Local: FFOS: 0 A 0 Sec Cat: **Systems Operations** Awd Date: 2024 Anticipated Fed Cat: STBG Payments: 0 TIP#: Let With: Future Cost: 0 Estimate Total: 2.235 Various Replace signals at various locations in the urban Southwest District. County: Engineering: 10 10 10 226 356 Route: Various 8P3237 0 0 0 Job No.: 0.00MPO: Y Length: Construction: 0 0 1,722 Fund Cat: Taking Care Of System AC-State: 1,868 State: 466 Local FFOS: 0 **Systems Operations** Awd Date: 2026 Anticipated Fed Cat: STBG 0 Payments: TIP #: Let With: Future Cost: 0 Estimate Total: Various Concrete repairs at various locations in the urban Southwest District. County: 0 45 0 0 Engineering: Route: Various Job No.: 8P3241 R/W: 0.00 MPO: Y Length: 510 0 Construction: Fund Cat: Taking Care Of System State: Local: 0 0 0 FFOS: 0 Awd Date: Anticipated Fed Cat: STBG Sec Cat: Rehab And Reconst Winter 22 Payments: 0 Let With: 7I3498 TIP#: Future Cost: **0** Estimate Total: Concrete repairs at various locations in the urban Southwest District. County: Various 0 Engineering: 5 40 0 Various Route: 8P3242 R/W: Job No.: 0 0.00 MPO: Y Length: Construction: 525 AC-State: Fund Cat: Taking Care Of System 456 State: 114 Local: FFOS: 0 0 Sec Cat: Rehab And Reconst Awd Date: 2023 Anticipated Fed Cat: **STBG** Payments: 0 TIP#: Let With: Future Cost: **0** Estimate Total: Various Operations and management of Ozarks Traffic ITS in the urban Southwest District. County: 0 0 0 Engineering: Route: Various 803181 R/W: Job No.: 0.00 MPO: Y Length: Construction: Fund Cat: Taking Care Of System 135 Local: FFOS: 0 0 0 Anticipated Fed Cat: Sec Cat: **Systems Operations** Awd Date: N/A STBG 677 0 Payments: TIP #: Let With: Future Cost: 0 Estimate Total:

^{*} Subject to the approval of the Transportation Improvement Program by the governing Metropolitan Planning Organization.



Jefferson City, MO 65102



2022-2026 Highway and Bridge Construction Schedule

P.O. Box 270

Construction contingency applied to construction cost in the year the project is awarded. Three percent project growth factor compounded annually is applied to right-of-way and construction costs in program years 2, 3, 4, and 5. STATE FISCAL YEAR PROJECT BUDGETING No inflation is applied to the Funding From Other Sources (FFOS) or Payments. 7/2021- 7/2022- 7/2023- 7/2024- 7/2025-Engineering includes PE costs, CE costs and R/W incidentals. 6/2022 6/2023 6/2024 6/2025 6/2026 Prior Prog. County: Various Upgrade ITS message boards at various locations in the Urban Southwest District. Engineering: 12 0 Various Route: Job No.: 8Q3181B R/W: Length: 0.00MPO: Y Construction: 94 0 Fund Cat: Taking Care Of System AC-State: 85 State: 21 Local: FFOS: 0 0 0 0 Sec Cat: **Systems Operations** Awd Date: Summer 21 Anticipated Fed Cat: **STBG** Let With: 703414B Payments: 0 TIP #: Future Cost: 0 Estimate Total: Various Operations and management of Ozarks Traffic ITS in the urban Southwest District. County: Engineering: 0 0 0 Route: Various 8Q3208 Job No.: R/W: 0.00MPO: Y Length: Construction: 0 0 Fund Cat: Taking Care Of System Local FFOS: 0 **Systems Operations** Awd Date: Anticipated Fed Cat: STBG Payments: 771 TIP #: Let With: Future Cost: 0 Estimate Total: County: Various Operations and management of Ozarks Traffic ITS in the urban Southwest District. 0 0 0 Engineering: Route: Various 803231 Job No.: R/W: 0.00 MPO: Y Length: 0 Construction: Fund Cat: Taking Care Of System Local: 0 0 0 FFOS: **Systems Operations** Awd Date: Anticipated Fed Cat: STBG Sec Cat: N/A 771 Payments: 0 771 TIP#: Let With: **Future Cost: 0** Estimate Total:

Apr-19-2021 Section 4 - 18 District Southwest TMA Dollars in Thousands

^{*} Subject to the approval of the Transportation Improvement Program by the governing Metropolitan Planning Organization.





P.O. Box 270 Jefferson City, MO 65102

Construction contingency applied to construction cost in the year the project is awarded. Three percent project growth factor compounded annually is applied to right-of-way and construction costs in program years 2, 3, 4, and 5.

No inflation is applied to the Funding From Other Sources (FFOS) or Payments.

Engineering includes PE costs, CE costs and R/W incidentals.

	STATE FISCAL YEAR PROJECT BUDGETING								
	Prior	7/2021-	7/2022-	7/2023-	7/2024-	7/2025-			
	Prog.	6/2022	6/2023	6/2024	6/2025	6/2026			
FFOS:	80	3,299	7,994	1,171	0	0			
Total R/W:	134	5,227	289	4,290	1,014	0			
Total Construction:	0	32,559	57,077	36,635	26,043	5,047			
Paybacks:	3,162	1,170	1,264	1,264	292	292			
Sub-Total:	3,296	38,956	58,630	42,189	27,349	5,339			
Total Engineering:	5,433	12,733	8,753	4,561	1,645	727			
Grand Total:	8,729	51,689	67,383	46,750	28,994	6,066			
		2022	2023	2024	2025	2026			
	State	10,663	11,280	8,654	6,032	1,446			
	AC-State	5,501	17,770	10,112	22,962	4,620			
	Local	309	610	0	0	0			
Sui	b-total State	16,473	29,660	18,766	28,994	6,066			
Federal									
Sub-t	otal Federal	35,216	37,723	27,984	0	0			
G	rand Total	51,689	67,383	46,750	28,994	6,066			

Apr-19-2021 Section 4 - 1 District Southwest TMA Dollars in Thousands

Project Count: 88

^{*} Subject to the approval of the Transportation Improvement Program by the governing Metropolitan Planning Organization.

District Program Summary Southwest (Urban)

(Dollars in Millions)

Amounts include construction and right of way, excludes engineering.

State Fiscal Year	2022	2023	2024	2025	2026
Statewide Interstate And Major Bridge - Available					
Statewide Interstate And Major Bridge - FFOS	0.000	0.000	0.000	0.000	0.000
Statewide Interstate And Major Bridge - Fund Transfers	0.000	0.000	0.000	0.000	0.000
Statewide Interstate And Major Bridge - Carryover	-0.125	0.000	0.000	0.000	0.000
Award and Completed Project Adjustments	0.000	0.000	0.000	0.000	0.000
Statewide Interstate And Major Bridge - Total Available	-0.125	0.000	0.000	0.000	0.000
Statewide Interstate And Major Bridge - Programmed	0.000	0.000	0.000	0.000	0.000
Safety - Available	1.146	1.155	1.149	1.150	1.149
Safety - FFOS	0.000	0.000	0.840	0.000	0.000
Safety - Fund Transfers	-0.443	1.387	0.000	0.000	0.000
Safety - Carryover	-0.468	0.000	0.000	0.000	0.000
Award and Completed Project Adjustments	0.610	0.041	0.166	-0.017	0.000
Safety - Total Available	0.845	-0.191	2.155	1.133	1.149
Sarcty - Total Available	0.043	0.151	2.133	1.155	1.145
Safety - Programmed	0.419	0.201	2.204	0.000	0.000
Taking Care Of System - Available	18.758	19.350	23.494	24.198	24.924
Taking Care Of System - FFOS	1.060	0.329	0.331	0.000	0.000
Taking Care Of System - Fund Transfers	1.987	0.000	0.000	0.000	0.000
Faking Care Of System - Carryover	-0.812	0.000	0.000	0.000	0.000
Award and Completed Project Adjustments	0.809	-1.156	0.340	0.695	0.000
Taking Care Of System - Total Available	21.802	18.523	24.165	24.893	24.924
Taking Care Of System - Total Available	21.802	10.323	24.103	24.033	24.324
Taking Care Of System - Programmed	16.657	27.614	23.558	0.292	2.014
Flexible & Other - Available					
Flexible & Other - FFOS	2,239	7.665	0.000	0.000	0.000
Flexible & Other - Fund Transfers	19.641	22.582	15.485	24.761	2.954
Flexible & Other - Carryover	-3.826	0.000	0.000	0.000	0.000
Award and Completed Project Adjustments	0.000	0.000	0.000	0.000	0.000
Flexible & Other - Total Available	18.054	30.247	15.485	24.761	2.954
Flexible & Other - Programmed	21.880	30.816	16.428	27.057	3.325
Statewide Safety - Available					
Statewide Safety - FFOS	0.000	0.000	0.000	0.000	0.000
Statewide Safety - Fund Transfers	0.000	0.000	0.000	0.000	0.000
Statewide Safety - Carryover	0.000	0.000	0.000	0.000	0.000
Award and Completed Project Adjustments	0.000	0.000	0.000	0.000	0.000
Statewide Safety - Total Available	0.000	0.000	0.000	0.000	0.000
Statewide Safety - Programmed	0.000	0.000	0.000	0.000	0.000
Statewide Major Projects & Emerging Needs - Available	<u> </u>			ļ	
Statewide Major Projects & Emerging Needs - FFOS	0.000	0.000	0.000	0.000	0.000
Statewide Major Projects & Emerging Needs - Fund Transfers	0.000	0.000	0.000	0.000	0.000
Statewide Major Projects & Emerging Needs - Carryover	0.000	0.000	0.000	0.000	0.000
Award and Completed Project Adjustments	0.000	0.000	0.000	0.000	0.000
Statewide Major Projects & Emerging Needs - Total Available	0.000	0.000	0.000	0.000	0.000
Statewide Major Projects & Emerging Needs - Programmed	0.000	0.000	0.000	0.000	0.000
Statewide Amendment 3 - Available					
Statewide Amendment 3 - FFOS	0.000	0.000	0.000	0.000	0.000
Statewide Amendment 3 - Fund Transfers	0.000	0.000	0.000	0.000	0.000
Statewide Amendment 3 - Carryover	-3.510	0.000	0.000	0.000	0.000
Award and Completed Project Adjustments	0.000	0.000	0.000	0.000	0.000
Statewide Amendment 3 - Total Available	-3.510	0.000	0.000	0.000	0.000
Statewide Amendment 3 - Programmed	0.000	0.000	0.000	0.000	0.000
	0.000	0.000	0.000	0.000	0.000

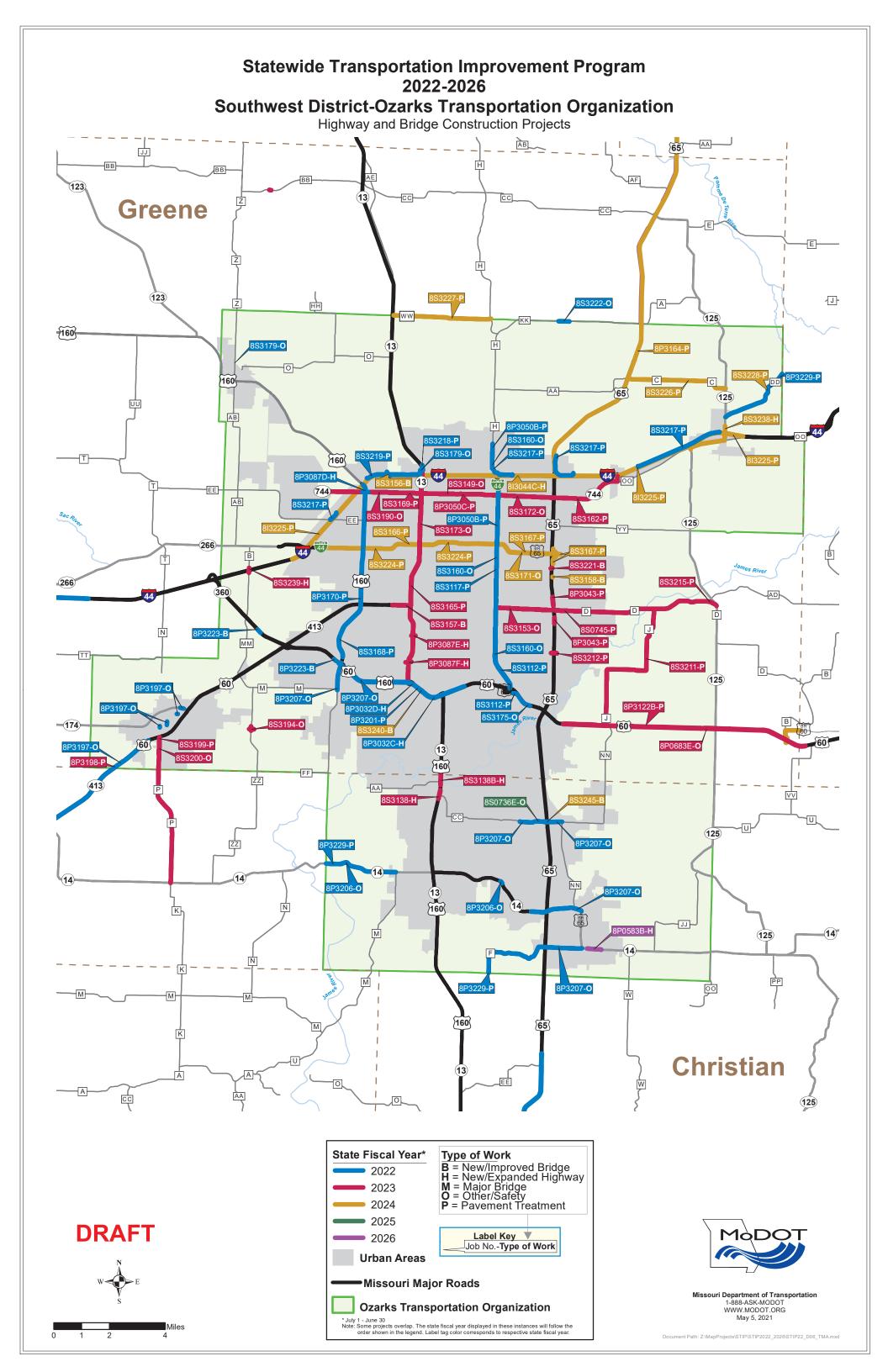
District Program Summary Southwest (Urban)

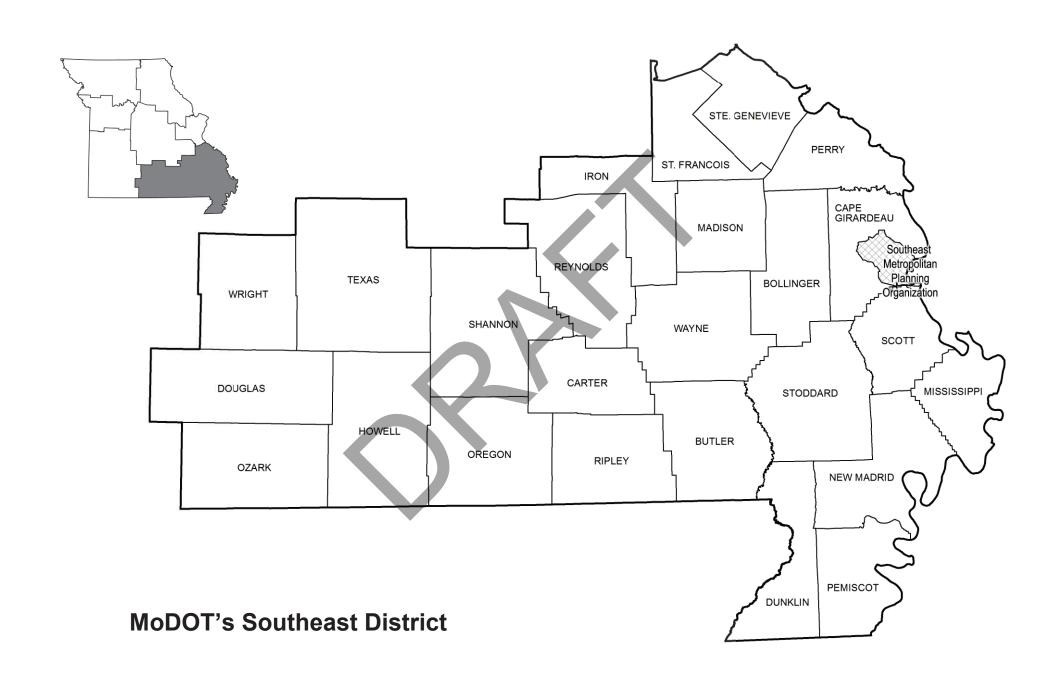
(Dollars in Millions)

Amounts include construction and right of way, excludes engineering.


Total Categorized Funding Available by SFY	37.066	48.579	41.805	50.787	29.027
Total Flexible Funds Available	6.115	-1.706	7.932	-14.095	10.876
Adjustments	1.419	-1.115	0.506	0.678	0.000
Carryovers	-8.741				
Total Available by SFY	43.181	46.873	49.737	36.692	39.903
Total Programmed by SFY	38.956	58.631	42.190	27.349	5.339







PROJECT DESCRIPTION KEY







P.O. Box 270 Jefferson City, MO 65102

Dollars in Thousands

Construction contingency applied to construction cost in the year the project is awarded. Three percent project growth factor compounded annually is applied to right-of-way and construction costs in program years 2, 3, 4, and 5. STATE FISCAL YEAR PROJECT BUDGETING No inflation is applied to the Funding From Other Sources (FFOS) or Payments. 7/2021- 7/2022- 7/2023- 7/2024- 7/2025-Engineering includes PE costs, CE costs and R/W incidentals. 6/2022 6/2024 Prior Prog. 6/2023 6/2025 6/2026 County: **Bollinger** Pavement resurfacing from County Road 808 to Rte. B. 131 Engineering: **MO 34** Route: Job No.: 9P3668 R/W: Length: 9.08 MPO: N Construction: 1,720 0 Fund Cat: Taking Care Of System AC-State: **1.487** State: **372** Local: FFOS: A 0 0 0 Sec Cat: Thin Lift Overlay Awd Date: 2023 Anticipated Fed Cat: STBG Payments: 0 TIP#: Let With: Future Cost: 0 Estimate Total: 1.859 **Bollinger** Intersection improvements at the south intersection of Rte. 51 in Marble Hill. County: Engineering: 32 31 85 0 Route: MO 34 9P3745 0 430 0 Job No.: 0.08 MPO: N Length: Construction: 0 0 928 0 Fund Cat: Taking Care Of System AC-State: 1,205 State: 301 Local FFOS: 0 Anticipated Fed Cat: Thin Lift Overlay Awd Date: 2024 STBG 0 Payments: TIP #: Let With: Future Cost: 0 Estimate Total: 1,506 **Bollinger** Intersection improvements Rte. 51. County: 20 39 74 0 Engineering: MO 72 Route: Job No.: 9P3842 R/W: 0 0 0.10 MPO: N Length: 839 0 0 Construction: Fund Cat: Safety State: Local: 0 0 FFOS: 0 2024 Anticipated Fed Cat: Sec Cat: Awd Date: Safety Safety Payments: 0 TIP#: Let With: Future Cost: **0** Estimate Total: Pavement preservation treatment from Rte. 51 to Rte. 25 in Delta. County: **Bollinger** 2 Engineering: 32 0 0 RT N Route: **9S3716** R/W: Job No.: 0 17.40 MPO: N Length: Construction: 403 AC-State: Fund Cat: Taking Care Of System 350 State: 87 Local: FFOS: 0 0 0 Sec Cat: **Preventive Maint** Awd Date: 2023 Anticipated Fed Cat: **STBG** Payments: 0 TIP#: Let With: Future Cost: **0** Estimate Total: **Bollinger** Bridge replacement over Little Crooked Creek. Project involves bridge N0987. County: 10 44 159 0 Engineering: Route: RT ZZ 9 0 **9S3646** R/W: Job No.: 0.22 MPO: N Length: Construction: 1,140 Fund Cat: Taking Care Of System AC-State: 1.089 State: 273 Local: FFOS: 0 0 0 Sec Cat: Rehab And Reconst Awd Date: 2024 Anticipated Fed Cat: STBG 0 Payments: TIP #: Let With: Future Cost: 0 Estimate Total: 1,364

^{*} Subject to the approval of the Transportation Improvement Program by the governing Metropolitan Planning Organization.



P.O. Box 270 Jefferson City, MO 65102

Construction contingency applied to construction cost in the year the project is awarded. Three percent project growth factor compounded annually is applied to right-of-way and construction costs in program years 2, 3, 4, and 5. STATE FISCAL YEAR PROJECT BUDGETING No inflation is applied to the Funding From Other Sources (FFOS) or Payments. 7/2021- 7/2022- 7/2023- 7/2024- 7/2025-Engineering includes PE costs, CE costs and R/W incidentals. 6/2022 6/2023 6/2024 6/2025 6/2026 Prior Prog. County: **Butler** Bridge replacement over Cane Creek. Project involves bridge S0524. 10 22 93 Engineering: MO 142 Route: Job No.: **9S3557** R/W: Length: 0.02 Construction: 723 0 Fund Cat: Taking Care Of System FFOS: 0 0 0 STBG Sec Cat: Rehab And Reconst Awd Date: 2023 Anticipated Fed Cat: **0** Estimate Total: Payments: 0 TIP#: Let With: Future Cost: **Butler** Pavement improvements from Rte. HH to Rte. 53. County: Engineering: 5 10 119 0 Route: MO 142 **9S3673** 0 0 0 Job No.: 13.12 MPO: N Length: Construction: 0 1,680 0 Fund Cat: Taking Care Of System AC-State: 1,451 State: 363 Local FFOS: 0 Thin Lift Overlay Awd Date: 2024 Anticipated Fed Cat: STBG 0 Payments: TIP #: Let With: Future Cost: 0 Estimate Total: Butler Pavement improvements from Rte. 67 to Rte. 142. County: 2 35 0 Engineering: MO 158 Route: Job No.: **9S3672** R/W: 0 0 5.22 MPO: N Length: 471 0 0 Construction: Fund Cat: Taking Care Of System AC-State: State: Local: 0 0 FFOS: 0 Awd Date: 2024 Anticipated Fed Cat: **STBG** Sec Cat: Thin Lift Overlay Payments: 509 TIP#: Future Cost: Let With: **0** Estimate Total: County: **Butler** Pavement resurfacing from Bus. 67 to Rte. 25. 10 70 Engineering: 493 0 0 MO 53 Route: 9P3524 R/W: Job No.: Length: 33.95 MPO: N Construction: 6.091 AC-State: 5,324 Fund Cat: Taking Care Of System State: 1,330 Local: FFOS: 0 0 0 Sec Cat: Thin Lift Overlay Awd Date: 2023 Anticipated Fed Cat: **STBG** Payments: 0 TIP#: Let With: Future Cost: 0 Estimate Total: 6.664 Butler Pavement improvements from east of Rte. PP to west of Rte. 67 includes ramps at Rte. County: 2 3 30 0 Engineering: Route: **US 60** 60/67. 9P3681 R/W: 0 0 Job No.: 1.53 MPO: N Length: Construction: 421 Fund Cat: Taking Care Of System Fed: 365 State: 91 Local: FFOS: 0 0 0 2024 Anticipated Fed Cat: Sec Cat: Thin Lift Overlay Awd Date: STBG 0 Payments: TIP#: Let With: 9P3703 Future Cost: 0 Estimate Total:

^{*} Subject to the approval of the Transportation Improvement Program by the governing Metropolitan Planning Organization.



Sec Cat:

TIP #:

Thin Lift Overlay

Let With: 9S3587

2022-2026 Highway and Bridge Construction Schedule

P.O. Box 270 Jefferson City, MO 65102

0

Construction contingency applied to construction cost in the year the project is awarded. Three percent project growth factor compounded annually is applied to right-of-way and construction costs in program years 2, 3, 4, and 5. STATE FISCAL YEAR PROJECT BUDGETING No inflation is applied to the Funding From Other Sources (FFOS) or Payments. 7/2021- 7/2022- 7/2023- 7/2024- 7/2025-Engineering includes PE costs, CE costs and R/W incidentals. 6/2022 6/2023 6/2024 6/2025 6/2026 Prior Prog. County: Butler Pavement resurfacing westbound from 0.8 mile west of Rte. PP to 0.3 mile east of Rte. V Engineering: 170 **US 60** and eastbound from 0.8 mile east of Rte. 21 south to Rte. V at Ellsinore. Route: Job No.: 9P3700 R/W: Length: 2.64 MPO: N Construction: 2,126 0 Fund Cat: Taking Care Of System AC-State: **1.843** State: 460 Local: FFOS: 0 0 0 Sec Cat: Thin Lift Overlay Awd Date: 2023 Anticipated Fed Cat: STBG Payments: 0 TIP#: Let With: Future Cost: 0 Estimate Total: 2,303 **Butler** Shoulder resurfacing from Rte. 60/67 interchange to 2.3 miles east of Rte. 51 and on Bus. County: Engineering: 20 244 0 0 Route: **US 60** from Rte. 60 to Rte. B. 9P3704 0 0 Job No.: 16.45 MPO: N Length: Construction: 3,238 0 Fund Cat: Taking Care Of System AC-State: 2,801 State: 701 Local: FFOS: 0 Fall 22 Thin Lift Overlay Awd Date: Anticipated Fed Cat: STBG 0 Payments: TIP #: Let With: Future Cost: 0 Estimate Total: 3.502 **Butler** Bridge replacement over Black River. Project involves bridge K0263. County: 72 0 0 459 0 Engineering: **BU 60** Route: Job No.: 983381 R/W: 251 0.10 Length: 3,446 0 Construction: Fund Cat: Taking Care Of System 0 0 FFOS: 0 Awd Date: Winter 22 Anticipated Fed Cat: NHPP Sec Cat: Rehab And Reconst Payments: 0 TIP#: Let With: 0 Estimate Total: 4,228 County: **Butler** Pavement resurfacing from Short Leaf Drive to Rte. W. Engineering: 5 20 0 0 **OR 60** Route: 983587 R/W: Job No.: 0 2.08 MPO: N Length: Construction: 219 AC-State: Fund Cat: Taking Care Of System 195 State: 49 Local: FFOS: 0 0 Sec Cat: Thin Lift Overlay Awd Date: 2023 Anticipated Fed Cat: **STBG** Payments: 0 TIP#: Let With: 9S3588 Future Cost: **0** Estimate Total: Butler Pavement resurfacing from Township Line Road to end of state maintenance. County: 5 13 0 0 Engineering: Route: OR 60 **9S3588** R/W: 0 Job No.: 1.22 MPO: N Length: Construction: 115 Fund Cat: Taking Care Of System AC-State: 106 State: 27 Local: FFOS: 0 0 0

2023

Anticipated Fed Cat:

Future Cost:

Awd Date:

STBG

0 Estimate Total:

Payments:

^{*} Subject to the approval of the Transportation Improvement Program by the governing Metropolitan Planning Organization.





P.O. Box 270 Jefferson City, MO 65102

Construction contingency applied to construction cost in the year the project is awarded. Three percent project growth factor compounded annually is applied to right-of-way and construction costs in program years 2, 3, 4, and 5. STATE FISCAL YEAR PROJECT BUDGETING No inflation is applied to the Funding From Other Sources (FFOS) or Payments. 7/2021- 7/2022-7/2023- 7/2024- 7/2025-Engineering includes PE costs, CE costs and R/W incidentals. 6/2022 Prior Prog. 6/2023 6/2024 6/2025 6/2026 County: **Butler** Pavement resurfacing from Rte. W to 0.2 mile west of Rte. B in Poplar Bluff. 2 20 174 Engineering: **BU 60** Route: Job No.: 983603 R/W: 5.10 MPO: N Length: Construction: 0 2,367 0 Fund Cat: Taking Care Of System AC-State: **2.051** State: **512** Local: FFOS: 0 A 0 Sec Cat: Thin Lift Overlay Awd Date: 2024 Anticipated Fed Cat: STBG Payments: TIP#: Let With: Future Cost: 0 Estimate Total: 2,565 **Butler** Pavement resurfacing from Arkansas State line to Rte. 160. County: Engineering: 21 10 148 0 0 Route: **US 67** 9P3514 0 0 Job No.: 11.82 MPO: N Length: Construction: 2.073 0 Fund Cat: Taking Care Of System Fed: 1,784 State: 447 Local FFOS: 0 0 Thin Lift Overlay Awd Date: 2023 Anticipated Fed Cat: NHPP 0 Payments: TIP #: Let With: Future Cost: 0 Estimate Total: Add lanes and outer roads to upgrade corridor to freeway standards from 0.5 mile north Butler County: 750 0 735 0 0 Engineering: of Rte. 160 to County Road 360, \$2,724,976 Governor's Cost Share Program and **US 67** Route: 1,290 Job No.: 9P3663 \$4,223,166 Poplar Bluff funds. R/W: Length: 3.17 5,659 0 Construction: Contingent Fund Cat: Flexible & Other State: Local: 4,224 0 FFOS: 6,949 0 0 Anticipated Fed Cat: NHPP Awd Date: Winter 22 Sec Cat: System Expansion Payments: **Future Cost:** TIP #: **0** Estimate Total: **8,434** County: **Butler** Add lanes and outer roads to upgrade corridor to freeway standards from County Road Engineering: 600 1.183 0 **US 67** 338 south to County Road 352. \$5,085,253 Cost Share and \$6,868,213 Poplar Bluff funds. Route: 9P3751 Job No.: R/W: 922 Length: 2.00 MPO: N Construction: 11,362 Fund Cat: Flexible & Other Fed: 6,658 State: 541 Local: 6,868 922 11,031 0 FFOS: 0 Sec Cat: **System Expansion** Awd Date: 2023 Anticipated Fed Cat: **NHPP** Payments: 0 TIP #: Let With: Future Cost: 0 Estimate Total: 14.06 Butler Add lanes and outer roads to upgrade corridor to freeway standards from County Road County: 72 411 0 0 Engineering: Route: **US 67** 360 to County Road 338. \$2,631,917 Governor's Cost Share Program, \$507,271 Cost 1,290 9P3764 Share Program and \$3,622,456 Poplar Bluff funds. R/W: 0 Job No.: MPO: N 💥 1.00 Length: Construction: 5,636 Fund Cat: Flexible & Other Fed: **3.432** State: 354 Local: 3.623 FFOS: 1,290 5,472 0 0 Sec Cat: System Expansion Awd Date: 2023 Anticipated Fed Cat: NHPP 0 Payments: TIP#: Let With: Future Cost: **0** Estimate Total: 7,409

^{*} Contingent upon the execution of the cost participation agreement.

^{*} Subject to the approval of the Transportation Improvement Program by the governing Metropolitan Planning Organization.





P.O. Box 270 Jefferson City, MO 65102

Construction contingency applied to construction cost in the year the project is awarded. Three percent project growth factor compounded annually is applied to right-of-way and construction costs in program years 2, 3, 4, and 5. STATE FISCAL YEAR PROJECT BUDGETING No inflation is applied to the Funding From Other Sources (FFOS) or Payments. 7/2021- 7/2022-7/2023- 7/2024- 7/2025-Engineering includes PE costs, CE costs and R/W incidentals. 6/2022 6/2023 6/2024 6/2025 6/2026 Prior Prog. County: Butler Pavement resurfacing from Bus. 60 to Rte. M and on Rte. M from 0.5 mile west of Bus. 67 Engineering: 10 123 **BU 67** to Bus. 67 in Poplar Bluff. Route: Job No.: 983602 R/W: Length: 4.66 MPO: N Construction: 0 1,505 0 Fund Cat: Taking Care Of System AC-State: 1.317 State: 329 Local: FFOS: 0 A 0 Sec Cat: Thin Lift Overlay Awd Date: 2024 Anticipated Fed Cat: STBG Payments: TIP#: Let With: Future Cost: 0 Estimate Total: 1,648 **Butler** Bridge replacements over Drainage Ditch 1 and 10. Project involves bridges X0789 and County: Engineering: 25 79 134 0 Route: RT AA X0790. **9S3677** R/W: 0 14 0 Job No.: 0.40 MPO: N Length: Construction: 0 0 1,292 0 Fund Cat: Taking Care Of System Fed: 1,235 State: 309 Local FFOS: 0 Rehab And Reconst Awd Date: 2024 Anticipated Fed Cat: NHPP 0 Payments: TIP #: Let With: Future Cost: 0 Estimate Total: **Butler** Bridge replacement over Drainage Ditch 1. Project involves bridge G0277. County: 5 56 94 0 Engineering: RT B Route: Job No.: **9S3606** R/W: 10 0 0.21 MPO: N Length: 0 815 0 Construction: Fund Cat: Taking Care Of System State: Local: 0 0 FFOS: 0 Awd Date: 2024 Anticipated Fed Cat: NHPP Sec Cat: Rehab And Reconst Payments: TIP#: Future Cost: Let With: **0** Estimate Total: County: **Butler** Intersection improvements at County Road 459. 13 43 0 Engineering: 80 0 RT M Route: 983453 R/W: 349 Job No.: Length: 0.77 MPO: N Construction: 583 AC-State: Fund Cat: Flexible & Other 844 211 State: Local: FFOS: 0 0 0 Sec Cat: **Systems Operations** Awd Date: 2023 Anticipated Fed Cat: STBG Payments: 0 Let With: TIP #: Future Cost: 0 Estimate Total: 1.068 Butler Bridge rehabilitation over St. Francis River. Project involves bridge A2470. County: 1 46 127 0 Engineering: Route: RT U 7 0 **9S3608** R/W: Job No.: 0.26 MPO: N Length: Construction: 1,230 Fund Cat: Taking Care Of System Fed: **1.130** State: 281 Local: FFOS: 0 0 0 Anticipated Fed Cat: Sec Cat: Rehab And Reconst Awd Date: 2024 NHPP 0 Payments: TIP #: Let With: Future Cost: 0 Estimate Total: 1,413

^{*} Subject to the approval of the Transportation Improvement Program by the governing Metropolitan Planning Organization.





P.O. Box 270 Jefferson City, MO 65102

Construction contingency applied to construction cost in the year the project is awarded. Three percent project growth factor compounded annually is applied to right-of-way and construction costs in program years 2, 3, 4, and 5. STATE FISCAL YEAR PROJECT BUDGETING No inflation is applied to the Funding From Other Sources (FFOS) or Payments. 7/2021- 7/2022- 7/2023- 7/2024- 7/2025-Engineering includes PE costs, CE costs and R/W incidentals. 6/2022 6/2023 6/2024 6/2025 Prior Prog. 6/2026 County: **Butler** Pavement resurfacing from Rte. CC to Rte. 25. 2 5 5 5 Engineering: RT U Route: Job No.: 983779 R/W: 11.77 MPO: N Length: Construction: 0 0 1,058 Fund Cat: Taking Care Of System 228 AC-State: 914 State: Local: FFOS: 0 0 0 Sec Cat: Thin Lift Overlay Awd Date: 2026 Anticipated Fed Cat: STBG 0 Estimate Total: 1,142 Payments: 0 TIP#: Let With: Future Cost: **Butler** Pavement resurfacing from Rte. O to Bus. 60. County: Engineering: 2 2 2 2 37 Route: RT W 9S3781 Job No.: 0 4.09 MPO: N Length: Construction: 0 566 Fund Cat: Taking Care Of System AC-State: 491 State: 120 Local FFOS: Thin Lift Overlay Awd Date: 2026 Anticipated Fed Cat: STBG 0 Payments: TIP #: Let With: Future Cost: 0 Estimate Total: Cape Girardeau Raising the road in two locations from County Road 651 to County Road 643. Potential County: 213 0 182 0 0 Engineering: MO 177 Route: ER project. Job No.: **9S3452** R/W: 460 4.24 MPO: Y Length: 2,294 0 0 Construction: Fund Cat: Flexible & Other AC-State: 1.981 State: Local: 0 0 0 FFOS: Awd Date: Anticipated Fed Cat: STBG **Systems Operations** Winter 22 Sec Cat: Payments: 0 TIP#: Future Cost: Let With: **0** Estimate Total: **3,149** County: Cape Girardeau Pavement resurfacing from Rte. J to end of state maintenance. Add rumblestripes from 7 Engineering: 10 165 0 MÔ 177 Ute Lane to Lexington Avenue. Route: 983590 R/W: Job No.: 0 11.92 MPO: N Length: Construction: 2,240 AC-State: 1,938 Fund Cat: Taking Care Of System 484 State: Local: FFOS: 0 0 Sec Cat: Thin Lift Overlay Awd Date: 2024 Anticipated Fed Cat: **STBG** Payments: 0 TIP#: Let With: Future Cost: **0** Estimate Total: **2.42**4 Cape Girardeau Bridge replacement over Drainage Ditch #25. Project involves bridge H0431. County: 10 20 21 61 Engineering: MO 25 Route: 7 9P3772 R/W: 0 0 Job No.: 0.20 MPO: N Length: Construction: 634 Fund Cat: Taking Care Of System 604 State: 150 Local: FFOS: 0 0 0 Sec Cat: Rehab And Reconst Awd Date: 2026 Anticipated Fed Cat: NHPP 0 Payments: TIP #: Let With: Future Cost: 0 Estimate Total:

^{*} Subject to the approval of the Transportation Improvement Program by the governing Metropolitan Planning Organization.





P.O. Box 270 Jefferson City, MO 65102

Dollars in Thousands

Construction contingency applied to construction cost in the year the project is awarded. Three percent project growth factor compounded annually is applied to right-of-way and construction costs in program years 2, 3, 4, and 5. STATE FISCAL YEAR PROJECT BUDGETING No inflation is applied to the Funding From Other Sources (FFOS) or Payments. 7/2021- 7/2022- 7/2023- 7/2024- 7/2025-Engineering includes PE costs, CE costs and R/W incidentals. 6/2022 6/2023 6/2024 6/2025 6/2026 Prior Prog. County: Cape Girardeau Bridge rehabilitation over Diversion Channel. Project involves bridge A4817. 5 5 54 Engineering: MO 25 Route: Job No.: 983706 R/W: Length: 0.25 MPO: N Construction: 0 775 Fund Cat: Statewide Interstate And Major Bridge Fed: 675 State: 169 Local: FFOS: 0 0 0 Sec Cat: Rehab And Reconst Awd Date: 2025 Anticipated Fed Cat: NHPP Payments: 0 TIP#: Let With: Future Cost: **0** Estimate Total: Cape Girardeau Intersection improvements at Rte. 25 and Rte. K. County: Engineering: 20 20 68 0 MO 25 Route: 9S3841 0 0 0 Job No.: 0.10 MPO: N Length: Construction: 0 0 745 0 767 State: Fund Cat: Safety Fed: Local FFOS: 0 Sec Cat: Safety Awd Date: 2024 Anticipated Fed Cat: Safety 0 Payments: TIP #: Let With: Future Cost: 0 Estimate Total: Cape Girardeau Bridge replacement over Dillard Creek. Project involves bridge J0883. County: 100 171 5 29 79 Engineering: MO 34 Route: Job No.: 9P3812 R/W: 0 0 43 0.40 MPO: N Length: 1,982 0 0 Construction: Fund Cat: Taking Care Of System State: Local: 0 0 FFOS: 0 Awd Date: 2026 Anticipated Fed Cat: NHPP Sec Cat: Rehab And Reconst Payments: 0 Future Cost: TIP#: Let With: 0 Estimate Total: 2,409 Pavement resurfacing on south bound lanes from Rte. 61 to Rte. 74 and on north bound County: Cape Girardeau Engineering: 50 100 676 0 IS 55 lanes from Rte. M to Rte. 61, Route: 913838 R/W: Job No.: 0 12.38 MPO: Y Length: Construction: 9,692 AC-State: **8,415** Fund Cat: Taking Care Of System State: **2,103** Local: FFOS: 0 0 0 Sec Cat: Thin Lift Overlay Awd Date: 2024 Anticipated Fed Cat: **STBG** Payments: 0 TIP#: Let With: 0 Estimate Total: 10.518 Future Cost: Cape Girardeau Bridge replacement over I-55. Project involves bridge A0628. County: 537 200 200 100 100 415 Engineering: Route: US 61 9P3122 R/W: 0 0 Job No.: 0.15 MPO: Y Length: Construction: 4,245 Fund Cat: Taking Care Of System Fed: 4.208 State: 1.052 Local: FFOS: 0 0 0 Anticipated Fed Cat: Sec Cat: Rehab And Reconst Awd Date: 2026 NHPP 0 Payments: TIP #: Let With: Future Cost: **0** Estimate Total: 5,79°

^{*} Subject to the approval of the Transportation Improvement Program by the governing Metropolitan Planning Organization.





P.O. Box 270 Jefferson City, MO 65102

Construction contingency applied to construction cost in the year the project is awarded. Three percent project growth factor compounded annually is applied to right-of-way and construction costs in program years 2, 3, 4, and 5. STATE FISCAL YEAR PROJECT BUDGETING No inflation is applied to the Funding From Other Sources (FFOS) or Payments. 7/2021- 7/2022- 7/2023- 7/2024- 7/2025-Engineering includes PE costs, CE costs and R/W incidentals. 6/2022 6/2023 Prior Prog. 6/2024 6/2025 6/2026 County: Cape Girardeau Drainage improvements in Cape Girardeau County. 22 5 88 Engineering: US 61 Route: Job No.: 9P3575 R/W: 10.76 MPO: Y Length: Construction: 0 1,290 0 Fund Cat: Taking Care Of System Fed: 1.110 State: 278 Local: FFOS: 0 0 0 Sec Cat: **Systems Operations** Awd Date: 2024 Anticipated Fed Cat: NHPP Payments: TIP#: Let With: Future Cost: 0 Estimate Total: 1,410 Cape Girardeau Bridge replacement at Hubble Creek and add turn lanes at Mary Street in Jackson. County: Engineering: 134 299 0 0 Route: US 61 Project involves bridge H0144. 9P3735 1,302 Job No.: 0.49 MPO: Y Length: Construction: 3.143 0 Fund Cat: Taking Care Of System Fed: **3,902** State: 976 Local FFOS: 0 Rehab And Reconst Awd Date: 2023 Anticipated Fed Cat: NHPP 0 Payments: TIP #: Let With: Future Cost: 0 Estimate Total: Cape Girardeau Pavement resurfacing from Rte. 177 to Drury Lane. County: 1 1 1 Engineering: US 61 Route: **9S3782** Job No.: R/W: 0 1.40 MPO: Y Length: 733 0 Construction: Fund Cat: Taking Care Of System AC-State: State: Local: 0 0 FFOS: 0 Awd Date: 2026 Anticipated Fed Cat: **STBG** Sec Cat: Thin Lift Overlay Payments: 0 TIP#: Future Cost: Let With: **0** Estimate Total: Bridge replacement over Erlide Creek. Project involves bridge G0027. County: Cape Girardeau 38 Engineering: 5 10 15 21 US 61 Route: **9S3810** R/W: Job No.: 0 10 0.30 MPO: N Length: Construction: 456 Fund Cat: Taking Care Of System Fed: 444 State: 111 Local: FFOS: 0 0 0 Sec Cat: Rehab And Reconst Awd Date: 2026 Anticipated Fed Cat: **NHPP** Payments: 0 TIP#: Let With: Future Cost: **0** Estimate Total: Cape Girardeau Pavement resurfacing from Rte. 34 to Rte. 25/61 in Jackson. County: 19 5 74 0 0 Engineering: MO 72 Route: 9P3121B R/W: 0 Job No.: 3.49 MPO: Y Length: Construction: 1.042 Fund Cat: Taking Care Of System Fed: 897 State: 224 Local: FFOS: 0 0 0 Sec Cat: Thin Lift Overlay Awd Date: Fall 22 Anticipated Fed Cat: NHPP 0 Payments: TIP#: Let With: Future Cost: 0 Estimate Total: 1,140

^{*} Subject to the approval of the Transportation Improvement Program by the governing Metropolitan Planning Organization.



P.O. Box 270 Jefferson City, MO 65102

Construction contingency applied to construction cost in the year the project is awarded. Three percent project growth factor compounded annually is applied to right-of-way and construction costs in program years 2, 3, 4, and 5. STATE FISCAL YEAR PROJECT BUDGETING No inflation is applied to the Funding From Other Sources (FFOS) or Payments. 7/2021- 7/2022- 7/2023- 7/2024- 7/2025-Engineering includes PE costs, CE costs and R/W incidentals. 6/2022 6/2023 6/2025 Prior Prog. 6/2024 6/2026 County: Cape Girardeau Bridge rehabilitation over Mississippi River "Emerson bridge". Project involves bridge 31 10 60 862 Engineering: MO 74 A5076. \$5,135,000 from IDOT. Route: Job No.: 9P3308 R/W: Length: 0.33 MPO: Y Construction: 0 11,223 Fund Cat: Statewide Interstate And Major Bridge Fed: **6.835** State: 186 Local: 5,135 FFOS: 0 0 5,135 Sec Cat: Rehab And Reconst Awd Date: 2025 Anticipated Fed Cat: NHPP Payments: 0 TIP#: Let With: Future Cost: 0 Estimate Total: 12.187 Cape Girardeau Intersection improvements at I-55 interchange. County: Engineering: 2 15 36 0 **MO 74** Route: 9P3840 0 0 Job No.: 0.00MPO: Y Length: Construction: 0 345 0 Fed: 358 State: 40 Fund Cat: Safety Local FFOS: 0 Sec Cat: Safety Awd Date: 2024 Anticipated Fed Cat: 0 Payments: TIP #: Let With: Future Cost: 0 Estimate Total: Cape Girardeau Pavement resurfacing and add rumblestripes from Rte. 25 to Rte. 61. Resurface only County: 0 19 245 0 Engineering: **MO 77** Route: from County Road 264 to Rte. 61. 9S3549 Job No.: R/W: 0 13.33 MPO: N Length: 1,991 0 Construction: Fund Cat: Taking Care Of System AC-State: 1.804 State: Local: 0 FFOS: 0 0 Awd Date: 2023 Anticipated Fed Cat: STBG Sec Cat: Thin Lift Overlay Payments: 0 TIP#: **Future Cost:** 0 Estimate Total: 2,259 Let With: Pavement resurfacing from County Road 217 to I-55 and on Airport Road from Rte. AB County: Cape Girardeau 30 84 0 Engineering: 0 0 RT AB south 1.1 miles. \$60,058.11 Earmark Demo ID MO208. Route: 9P3391 R/W: Job No.: 2.89 MPO: Y Length: Construction: 1,170 AC-State: 1,003 Fund Cat: Taking Care Of System State: 251 Local: FFOS: 60 0 0 0 Sec Cat: Thin Lift Overlay Awd Date: Winter 22 Anticipated Fed Cat: STBG Payments: 0 0 TIP#: Let With: 9S3464 Future Cost: 0 Estimate Total: 1.284 Cape Girardeau Bridge rehabilitation over Caney Creek. Project involves bridge R0071. County: 1 10 10 23 57 Engineering: RT BB Route: 5 **9S3776** R/W: 0 0 Job No.: 0.20 MPO: N Length: Construction: 512 Fund Cat: Taking Care Of System Fed: 495 State: 123 Local: FFOS: 0 0 0 Anticipated Fed Cat: Sec Cat: Rehab And Reconst Awd Date: 2026 NHPP 0 Payments: TIP #: Let With: Future Cost: 0 Estimate Total:

^{*} Subject to the approval of the Transportation Improvement Program by the governing Metropolitan Planning Organization.



P.O. Box 270 Jefferson City, MO 65102

Construction contingency applied to construction cost in the year the project is awarded. Three percent project growth factor compounded annually is applied to right-of-way and construction costs in program years 2, 3, 4, and 5. STATE FISCAL YEAR PROJECT BUDGETING No inflation is applied to the Funding From Other Sources (FFOS) or Payments. 7/2021- 7/2022-7/2023- 7/2024- 7/2025-Engineering includes PE costs, CE costs and R/W incidentals. 6/2022 Prior Prog. 6/2023 6/2024 6/2025 6/2026 County: Cape Girardeau Bridge replacement over Byrd Creek. Project involves bridge P0734. 10 40 164 Engineering: RT D Route: Job No.: 983645 R/W: 13 Length: 0.23 MPO: N Construction: 0 1,143 0 Fund Cat: Taking Care Of System Fed: 1.095 State: 275 Local: FFOS: 0 0 0 Sec Cat: Rehab And Reconst Awd Date: 2024 Anticipated Fed Cat: NHPP Payments: 0 TIP#: Let With: Future Cost: 0 Estimate Total: 1,372 Cape Girardeau Bridge replacement over Cane Creek. Project involves bridge P0714. County: Engineering: 5 20 20 27 Route: RT D **9S3773** 0 0 11 Job No.: 0.20 MPO: N Length: 728 Construction: 0 0 0 Fund Cat: Taking Care Of System 704 State: 176 Fed: Local FFOS: 0 Rehab And Reconst Awd Date: 2026 Anticipated Fed Cat: NHPP 0 Payments: TIP #: Let With: Future Cost: 0 Estimate Total: Cape Girardeau Pavement resurfacing from Rte. 25 in Delta to Rte. 77 in Chaffee. County: 2 48 0 Engineering: RT EE Route: Job No.: 9S3477 R/W: 0 0 4.30 MPO: N Length: 571 0 0 Construction: Fund Cat: Taking Care Of System AC-State: State: Local: 0 0 FFOS: 0 Awd Date: 2024 Anticipated Fed Cat: **STBG** Sec Cat: Thin Lift Overlay Payments: Future Cost: TIP#: Let With: **0** Estimate Total: Roadway widening and adding signals from Greenbriar Drive to 0.2 mile. west of I-55 in County: Cape Girardeau Engineering: 100 105 356 0 RT K Cape Girardeau. \$2,606,000 Open Container funds. Route: 983847 R/W: Job No.: 346 2.60 MPO: Y Length: Construction: 3,742 AC-State: 3,720 929 Fund Cat: Safety State: Local: FFOS: 0 2,606 Sec Cat: Safety Awd Date: 2024 Anticipated Fed Cat: **STBG** Payments: 0 0 Let With: TIP #: Future Cost: 0 Estimate Total: 4.649 Cape Girardeau Pavement resurfacing from Rte. 25 near Delta to Rte. 91. County: 98 0 0 0 Engineering: Route: RT P **9S3476** R/W: 0 Job No.: 12.40 MPO: N Length: Construction: 1,022 Fund Cat: Taking Care Of System AC-State: 896 State: 224 Local: FFOS: 0 0 0 0 Sec Cat: Thin Lift Overlay Awd Date: Winter 22 Anticipated Fed Cat: STBG 0 Payments: TIP #: Let With: Future Cost: 0 Estimate Total: 1,122

^{*} Subject to the approval of the Transportation Improvement Program by the governing Metropolitan Planning Organization.





P.O. Box 270 Jefferson City, MO 65102

Construction contingency applied to construction cost in the year the project is awarded. Three percent project growth factor compounded annually is applied to right-of-way and construction costs in program years 2, 3, 4, and 5. STATE FISCAL YEAR PROJECT BUDGETING No inflation is applied to the Funding From Other Sources (FFOS) or Payments. 7/2021- 7/2022- 7/2023- 7/2024- 7/2025-Engineering includes PE costs, CE costs and R/W incidentals. 6/2022 6/2023 6/2024 6/2025 Prior Prog. 6/2026 County: Cape Girardeau Pavement resurfacing from Rte. 177 to Rte. 61. 2 5 10 10 105 Engineering: RT W Route: Job No.: **9S3826** R/W: Length: 9.70 MPO: Y Construction: 0 0 1,639 Fund Cat: Taking Care Of System AC-State: 1.417 State: 354 Local: FFOS: 0 0 0 Sec Cat: Thin Lift Overlay Awd Date: 2026 Anticipated Fed Cat: STBG Payments: 0 TIP#: Let With: Future Cost: **0** Estimate Total: **1.77**1 Cape Girardeau Bridge deck and superstructure improvements over Little Indian Creek. Project involves County: Engineering: 15 27 72 0 Route: RT Y bridge N0198. 983589 0 11 0 Job No.: Length: 0.20 MPO: N Construction: 0 0 608 0 Fund Cat: Taking Care Of System 586 State: 147 Fed: Local FFOS: 0 Rehab And Reconst Awd Date: 2024 Anticipated Fed Cat: NHPP Payments: TIP #: Let With: Future Cost: 0 Estimate Total: Cape Girardeau Bridge replacements over Hubble Creek and Hubble Creek Overflow. Project involves County: 107 208 50 0 Engineering: RT Z bridges T0788 and T0842. Route: **9S3738** Job No.: R/W: 43 0 0.35 MPO: N Length: 2,446 0 Construction: 0 Fund Cat: Taking Care Of System State: Local: 0 FFOS: 0 0 Awd Date: 2024 Anticipated Fed Cat: NHPP Sec Cat: Rehab And Reconst Payments: Future Cost: TIP#: 0 Estimate Total: 2,854 Let With: Bridge rehabilitation in the westbound laned over Current River in Van Buren. Project County: Carter Engineering: 22 188 0 0 **US 60** involves bridge A5000. Route: 9P3758 R/W: Job No.: 0.44 MPO: N Length: Construction: 2,209 Fund Cat: Statewide Interstate And Major Bridge Fed: 1,936 483 State: Local: FFOS: 0 0 0 Sec Cat: Rehab And Reconst Awd Date: Fall 22 Anticipated Fed Cat: NHPP Payments: 0 TIP#: Let With: Future Cost: **0** Estimate Total: **2.419** Carter Bridge replacement over Cane Creek in Ellsinore. Project involves bridge G0348. County: 41 93 0 Engineering: Route: RT A **9S3609** R/W: 18 0 Job No.: 0.21 MPO: N Length: Construction: 721 Fund Cat: Taking Care Of System Fed: 702 State: 175 Local: FFOS: 0 0 0 Sec Cat: Rehab And Reconst Awd Date: 2024 Anticipated Fed Cat: NHPP 0 Payments: TIP #: Let With: Future Cost: 0 Estimate Total:

^{*} Subject to the approval of the Transportation Improvement Program by the governing Metropolitan Planning Organization.





P.O. Box 270 Jefferson City, MO 65102

Construction contingency applied to construction cost in the year the project is awarded. Three percent project growth factor compounded annually is applied to right-of-way and construction costs in program years 2, 3, 4, and 5. STATE FISCAL YEAR PROJECT BUDGETING No inflation is applied to the Funding From Other Sources (FFOS) or Payments. 7/2021- 7/2022- 7/2023- 7/2024- 7/2025-Engineering includes PE costs, CE costs and R/W incidentals. 6/2022 6/2023 Prior Prog. 6/2024 6/2025 6/2026 County: Carter Pavement preservation treatment from Rte. 60 near Ellsinore to Rte. 49. 15 Engineering: RT A Route: Job No.: 983717 R/W: Length: 8.32 MPO: N Construction: 195 0 Fund Cat: Taking Care Of System AC-State: 169 State: 42 Local: FFOS: 0 0 0 Sec Cat: **Preventive Maint** Awd Date: 2023 Anticipated Fed Cat: STBG Payments: 0 TIP#: Let With: Future Cost: **0** Estimate Total: Carter Bridge replacement over Ten Mile Creek. Project involves bridge R0240. County: Engineering: 5 49 115 0 Route: RT B **9S3612** 5 0 Job No.: 0.24 MPO: N Length: 922 Construction: 0 0 Fund Cat: Taking Care Of System 877 State: 219 Local Fed: FFOS: Rehab And Reconst Awd Date: 2024 Anticipated Fed Cat: NHPP 0 Payments: TIP #: Let With: Future Cost: 0 Estimate Total: Carter Bridge rail and guardrail upgrades at various locations in the Southeast District. County: 30 149 0 35 0 Engineering: RT B Route: Job No.: **9S3761** R/W: 0 110.62 MPO: N Length: 1,704 0 Construction: Fund Cat: Taking Care Of System AC-State: 1,510 State: Local: 0 FFOS: 0 0 Awd Date: 2023 Anticipated Fed Cat: **STBG** Sec Cat: **Routine Maintenance** Payments: 0 TIP#: Let With: Future Cost: 0 Estimate Total: 1,918 County: Carter Pavement resurfacing from Rte. 21 to Rte. 60. 17 Engineering: 1 0 RT U Route: 983807 R/W: Job No.: 0 2.15 MPO: N Length: Construction: 232 AC-State: Fund Cat: Taking Care Of System 202 State: 49 Local: FFOS: 0 0 0 Sec Cat: Thin Lift Overlay Awd Date: 2024 Anticipated Fed Cat: STBG Payments: 0 0 TIP#: Let With: Future Cost: **0** Estimate Total: Dent Pavement resurfacing from the east intersection of Rte. 32 to the west intersection of Rte. County: 2 2 2 5 259 Engineering: Route: MO 72 21. 9P3843 R/W: 0 Job No.: 33.76 MPO: N Length: Construction: 3,345 Fund Cat: Taking Care Of System AC-State: **2.893** State: 722 Local: FFOS: 0 0 0 2026 Anticipated Fed Cat: Sec Cat: Thin Lift Overlay Awd Date: STBG 0 Payments: TIP #: Let With: Future Cost: 0 Estimate Total: 3,615

^{*} Subject to the approval of the Transportation Improvement Program by the governing Metropolitan Planning Organization.





P.O. Box 270 Jefferson City, MO 65102

Construction contingency applied to construction cost in the year the project is awarded. Three percent project growth factor compounded annually is applied to right-of-way and construction costs in program years 2, 3, 4, and 5. STATE FISCAL YEAR PROJECT BUDGETING No inflation is applied to the Funding From Other Sources (FFOS) or Payments. 7/2021- 7/2022- 7/2023- 7/2024- 7/2025-Engineering includes PE costs, CE costs and R/W incidentals. 6/2022 6/2023 6/2024 6/2025 Prior Prog. 6/2026 County: **Douglas** Pavement resurfacing from Rte. 181 south to Rte. 63. 108 Engineering: **MO 14** Route: Job No.: 9P3701 R/W: 20.34 MPO: N Length: Construction: 0 1,486 Fund Cat: Taking Care Of System AC-State: 1.285 State: 321 Local: FFOS: 0 A 0 Sec Cat: Thin Lift Overlay Awd Date: 2025 Anticipated Fed Cat: STBG 0 Estimate Total: 1,606 Payments: 0 TIP#: Let With: Future Cost: **Douglas** Intersection improvements at Springfield Road and Jefferson Street. County: Engineering: 30 71 0 0 Route: MO 14 9P3747 104 0 Job No.: 0.10 MPO: N Length: Construction: 0 678 0 Fund Cat: Taking Care Of System AC-State: 706 State: 177 Local FFOS: 0 **Systems Operations** Awd Date: 2023 Anticipated Fed Cat: STBG 0 Payments: TIP #: Let With: Future Cost: 0 Estimate Total: **Douglas** Pavement resurfacing from Rte. Z to Rte. 5. County: 104 1 1 10 Engineering: MO 14 Route: Job No.: 9P3808 R/W: 0 12.55 MPO: N Length: 1,486 0 Construction: Fund Cat: Taking Care Of System AC-State: 1.283 State: Local: 0 0 FFOS: 0 Awd Date: 2026 Anticipated Fed Cat: STBG Sec Cat: Thin Lift Overlay Payments: 0 TIP#: Future Cost: 0 Estimate Total: 1,603 Let With: County: **Douglas** Add rumblestripes from Douglas County Rte. A to Rte. MM in Ozark County. 0 Engineering: 319 0 0 MO₅ Route: 9P3746 R/W: Job No.: 25.54 MPO: N Length: Construction: 2,173 AC-State: 1,993 Fund Cat: Taking Care Of System 499 State: Local: FFOS: 0 0 Sec Cat: **Systems Operations** Awd Date: Fall 21 Anticipated Fed Cat: STBG Payments: 0 Let With: 0 Estimate Total: 2.492 TIP #: Future Cost: Dunklin Pavement resurfacing from Arkansas State line to Rte. 412. County: 10 2 40 0 0 Engineering: Route: MO 108 **9S3465** R/W: 0 Job No.: 5.70 MPO: N Length: Construction: 464 Fund Cat: Taking Care Of System AC-State: 405 State: 101 Local: FFOS: 0 0 0 Sec Cat: Thin Lift Overlay Awd Date: 2023 Anticipated Fed Cat: STBG 0 Payments: TIP#: Let With: 9S3337, 9S3339 Future Cost: 0 Estimate Total:

^{*} Subject to the approval of the Transportation Improvement Program by the governing Metropolitan Planning Organization.





P.O. Box 270 Jefferson City, MO 65102

Construction contingency applied to construction cost in the year the project is awarded. Three percent project growth factor compounded annually is applied to right-of-way and construction costs in program years 2, 3, 4, and 5. STATE FISCAL YEAR PROJECT BUDGETING No inflation is applied to the Funding From Other Sources (FFOS) or Payments. 7/2021- 7/2022- 7/2023- 7/2024- 7/2025-Engineering includes PE costs, CE costs and R/W incidentals. 6/2022 6/2023 6/2024 6/2025 6/2026 Prior Prog. County: Dunklin Bridge replacement over Taylor Slough. Project involves bridge J0842. 12 23 Engineering: MO 153 Route: Job No.: 9S3517 R/W: 11 Length: 0.30 Construction: 204 0 Fund Cat: Taking Care Of System FFOS: 0 0 0 Sec Cat: Rehab And Reconst Awd Date: 2023 Anticipated Fed Cat: NHPP Let With: 9S3530 Payments: 0 TIP#: Future Cost: **0** Estimate Total: Dunklin Pavement resurfacing from Rte. 25 near Clarkton to Rte. 61 near Portageville. County: Engineering: 18 10 178 0 0 Route: MO 162 9S3326 0 0 Job No.: 16.49 MPO: N Length: Construction: 2,432 0 Fund Cat: Taking Care Of System AC-State: 2,097 State: 523 Local FFOS: 0 Thin Lift Overlay Awd Date: 2023 Anticipated Fed Cat: STBG 0 Payments: TIP #: Let With: Future Cost: 0 Estimate Total: 2.638 Dunklin Bridge replacement over Deering Drainage Ditch and Lateral Ditch 4. Project involves County: 31 152 25 25 Engineering: MO 164 bridges L0305 and L0304. Route: Job No.: 9P3678 R/W: 0 17 0 0.40 MPO: N Length: 1,580 0 Construction: Fund Cat: Taking Care Of System State: Local: 0 0 FFOS: 0 Awd Date: 2025 Anticipated Fed Cat: **NHPP** Sec Cat: Rehab And Reconst Payments: 0 TIP#: Let With: Future Cost: 0 Estimate Total: 1,830 County: Dunklin Pavement resurfacing from Rte. 412 to Rte. 61. 2 234 Engineering: 20 20 20 MO 164 Route: 983780 R/W: Job No.: 0 29.15 MPO: N Length: Construction: 3,755 AC-State: 3,241 Fund Cat: Taking Care Of System 810 State: Local: FFOS: 0 0 0 Sec Cat: Thin Lift Overlay Awd Date: 2026 Anticipated Fed Cat: **STBG** Payments: 0 TIP#: Let With: Future Cost: 0 Estimate Total: 4.051 Dunklin Pavement resurfacing and add shoulders from 1.8 mile south of Rte. 62 near Malden to County: 100 996 0 0 Engineering: Route: MO 25 0.3 miles north of Rte. 153. Add shoulders only from 0.3 miles north of Rte. 153 to 0.1 9P3721 R/W: 0 0 Job No.: miles north of Rte. E in Kennett. 22.04 MPO: N Length: Construction: 7.821 Fund Cat: Taking Care Of System AC-State: 7.134 State: 1.783 Local: FFOS: 0 0 0 Awd Date: Sec Cat: Thin Lift Overlay Fall 22 Anticipated Fed Cat: STBG 0 Payments: TIP #: Let With: Future Cost: 0 Estimate Total: 8.917

^{*} Subject to the approval of the Transportation Improvement Program by the governing Metropolitan Planning Organization.





P.O. Box 270 Jefferson City, MO 65102

Construction contingency applied to construction cost in the year the project is awarded. Three percent project growth factor compounded annually is applied to right-of-way and construction costs in program years 2, 3, 4, and 5. STATE FISCAL YEAR PROJECT BUDGETING No inflation is applied to the Funding From Other Sources (FFOS) or Payments. 7/2021- 7/2022- 7/2023- 7/2024- 7/2025-Engineering includes PE costs, CE costs and R/W incidentals. 6/2022 6/2023 6/2024 6/2025 6/2026 Prior Prog. County: Dunklin Payment to ARDOT for epoxy polymer overlay on St. Francis River bridge. Project Engineering: **US 412** involves bridge A4554. Route: Job No.: 9P3766 R/W: Length: 0.48 MPO: N Construction: 500 0 Fund Cat: Statewide Interstate And Major Bridge 402 Fed: State: 100 Local: FFOS: 0 0 0 Sec Cat: Rehab And Reconst Awd Date: N/A Anticipated Fed Cat: NHPP Payments: 0 TIP#: Let With: Future Cost: 0 Estimate Total: Dunklin Bridge replacement over Drainage Ditch #2 and Lateral Ditch #2. Project involves bridge County: Engineering: 25 152 302 0 Route: MO 53 G0423 and G0424. 9P3768 29 0 0 Job No.: Length: 0.27 MPO: N Construction: 0 0 2.314 0 Fund Cat: Taking Care Of System Fed: 2,258 State: 564 Local FFOS: 0 Rehab And Reconst Awd Date: 2024 Anticipated Fed Cat: NHPP 0 Payments: TIP #: Let With: Future Cost: 0 Estimate Total: Dunklin Pavement resurcacing from Arkansas State line to Rte. 53 and from Rte. 53 to Rte. 25. County: 10 142 5 10 Engineering: US 62 Route: Add rumblestripes from Arkansas State Line to Rte. 53. Job No.: 9P3667 R/W: 0 10.29 MPO: N Length: 0 2,166 Construction: Fund Cat: Taking Care Of System AC-State: 1.867 State: Local: 0 0 FFOS: 0 Awd Date: 2025 Anticipated Fed Cat: **STBG** Sec Cat: Thin Lift Overlay Payments: 0 TIP#: Future Cost: 0 Estimate Total: 2,333 Let With: Pavement resurfacing from Rte. O to Rte. 412 through Kennett. County: Dunklin 2 2 Engineering: 2 5 51 MO 84 Route: 9P3839 Job No.: R/W: 2.72 MPO: N Length: Construction: 747 AC-State: Fund Cat: Taking Care Of System 649 State: 160 Local: 0 0 0 FFOS: Sec Cat: Thin Lift Overlay Awd Date: 2026 Anticipated Fed Cat: **STBG** Payments: 0 TIP#: Let With: Future Cost: **0** Estimate Total: Dunklin Bridge replacements over Drainage Ditch 5, Main Drainage Ditch and Levee Ditch. County: 96 31 123 0 Engineering: Project involves bridges S0973, S0974 and S0975. Route: RT A **9S3676** R/W: 0 25 0 Job No.: 0.60 MPO: N Length: Construction: 1,520 Fund Cat: Taking Care Of System Fed: **1.436** State: 359 Local: FFOS: 0 0 0 Anticipated Fed Cat: Sec Cat: Rehab And Reconst Awd Date: 2024 NHPP 0 Payments: TIP #: Let With: Future Cost: 0 Estimate Total: 1,795

^{*} Subject to the approval of the Transportation Improvement Program by the governing Metropolitan Planning Organization.





P.O. Box 270 Jefferson City, MO 65102

Construction contingency applied to construction cost in the year the project is awarded. Three percent project growth factor compounded annually is applied to right-of-way and construction costs in program years 2, 3, 4, and 5. STATE FISCAL YEAR PROJECT BUDGETING No inflation is applied to the Funding From Other Sources (FFOS) or Payments. 7/2021- 7/2022- 7/2023- 7/2024- 7/2025-Engineering includes PE costs, CE costs and R/W incidentals. 6/2022 6/2024 6/2025 6/2026 Prior Prog. 6/2023 County: Dunklin Pavement resurfacing from Bus. 25 in Malden to Rte. 53. 14 108 Engineering: RT J Route: Job No.: 983403 R/W: 11.50 MPO: N Length: Construction: 1,477 0 Fund Cat: Taking Care Of System AC-State: **1.275** State: 319 Local: FFOS: 0 0 0 Sec Cat: Thin Lift Overlay Awd Date: 2023 Anticipated Fed Cat: STBG 0 Estimate Total: 1,608 Payments: 0 TIP #: Let With: Future Cost: Dunklin Pavement resurfacing from Rte. 25 to Rte. 153. County: Engineering: 10 27 0 0 Route: RT M **9S3337** 0 Job No.: 2.51 MPO: N Length: Construction: 295 0 Fund Cat: Taking Care Of System AC-State: 261 State: 65 Local FFOS: 0 Thin Lift Overlay Awd Date: 2023 Anticipated Fed Cat: STBG 0 Payments: TIP #: Let With: 9S3465, 9S3339 Future Cost: 0 Estimate Total: Dunklin Pavement resurfacing from Rte. 412 to Arkansas State line. County: 24 0 152 0 0 Engineering: RT NN Route: Job No.: **9S3404** R/W: 16.41 MPO: N Length: 2,138 0 Construction: Fund Cat: Taking Care Of System AC-State: 1.832 State: Local: 0 0 FFOS: 0 Awd Date: Anticipated Fed Cat: STBG Sec Cat: Thin Lift Overlay Winter 22 Payments: 0 Let With: 9S3600 TIP#: 0 Estimate Total: 2,314 Add rumblestripes from Rte, 412 to Arkansas State line. County: Dunklin 30 Engineering: 136 0 0 0 RT NN Route: 983600 R/W: Job No.: 16.41 MPO: N Length: Construction: 1,722 Fed: **1,672** State: Fund Cat: Safety 186 Local: FFOS: 0 0 Sec Cat: Safety Awd Date: Winter 22 Anticipated Fed Cat: Safety Payments: 0 TIP#: Let With: 9S3404 0 Estimate Total: 1.888 Future Cost: Dunklin Pavement resurfacing from Rte. C in Senath to Rte. Y. County: 10 37 0 0 Engineering: Route: RT P **9S3339** R/W: 0 Job No.: 4.30 MPO: N Length: Construction: 482 Fund Cat: Taking Care Of System AC-State: 419 State: 104 Local: FFOS: 0 0 0 Sec Cat: Thin Lift Overlay Awd Date: 2023 Anticipated Fed Cat: STBG 0 Payments: TIP#: Let With: 9S3465, 9S3337 Future Cost: 0 Estimate Total:

^{*} Subject to the approval of the Transportation Improvement Program by the governing Metropolitan Planning Organization.





P.O. Box 270 Jefferson City, MO 65102

Construction contingency applied to construction cost in the year the project is awarded. Three percent project growth factor compounded annually is applied to right-of-way and construction costs in program years 2, 3, 4, and 5. STATE FISCAL YEAR PROJECT BUDGETING No inflation is applied to the Funding From Other Sources (FFOS) or Payments. 7/2021- 7/2022- 7/2023- 7/2024- 7/2025-Engineering includes PE costs, CE costs and R/W incidentals. 6/2022 6/2023 6/2024 Prior Prog. 6/2025 6/2026 County: Dunklin Upgrade pedestrian facilities to comply with the ADA Transition Plan at various locations Engineering: 176 RT V in Cardwell, Holcomb, Holland, Hornersville, Steele and Wardell. \$1,421,000 Statewide Route: Job No.: 983734 Transportation Alternatives funds. R/W: 6 Length: 3.90 MPO: N Construction: 1,829 0 Fund Cat: Taking Care Of System **402** Local: AC-State: 1.610 State: FFOS: 0 1,421 0 0 Sec Cat: N- Ada Trans Awd Date: 2023 Anticipated Fed Cat: STBG Payments: 0 TIP#: Let With: Future Cost: 0 Estimate Total: 2,012 Dunklin Bridge replacement over Main Drainage Ditch. Project involves bridge S0924. County: Engineering: 5 13 20 22 57 Route: RTZ**9S3774** 0 5 Job No.: Length: 0.20 MPO: N 599 Construction: 0 Fund Cat: Taking Care Of System 577 State: 144 Fed: Local FFOS: Rehab And Reconst Awd Date: 2026 Anticipated Fed Cat: NHPP 0 Payments: TIP #: Let With: Future Cost: 0 Estimate Total: Howell Bridge replacement over Burlington Northern Santa Fe Railroad, Project involves bridge County: 5 154 383 1 Engineering: MO 137 Route: K0789. 9S3801 Job No.: R/W: 0 1,344 0.22 MPO: N Length: 0 3,004 Construction: Fund Cat: Taking Care Of System State: Local: 0 0 FFOS: 0 Awd Date: 2026 Anticipated Fed Cat: **NHPP** Sec Cat: Rehab And Reconst Payments: 0 Future Cost: TIP#: 0 Estimate Total: 4,892 Let With: Bridge replacement over Myatt Creek. Project involves bridge P0058. County: Howell 2 2 176 Engineering: 2 50 MO 142 Route: 983684 R/W: 10 Job No.: 0.20 MPO: N Length: Construction: 1,329 Fund Cat: Taking Care Of System Fed: 1,258 313 State: Local: FFOS: 0 0 0 Sec Cat: Rehab And Reconst Awd Date: 2026 Anticipated Fed Cat: **NHPP** Payments: 0 0 TIP#: Let With: Future Cost: 0 Estimate Total: 1.571 Howell Pavement resurfacing from Rte. E to Bus. 63 in Thayer. County: 1 1 2 157 Engineering: Route: MO 142 **9S3846** R/W: 0 Job No.: 26.17 MPO: N Length: Construction: 2,073 Fund Cat: Taking Care Of System AC-State: 1.789 State: 446 Local: FFOS: 0 0 0 Sec Cat: Thin Lift Overlay Awd Date: 2026 Anticipated Fed Cat: STBG 0 Payments: TIP#: Let With: Future Cost: 0 Estimate Total: 2,235

^{*} Subject to the approval of the Transportation Improvement Program by the governing Metropolitan Planning Organization.



P.O. Box 270 Jefferson City, MO 65102

Construction contingency applied to construction cost in the year the project is awarded. Three percent project growth factor compounded annually is applied to right-of-way and construction costs in program years 2, 3, 4, and 5. STATE FISCAL YEAR PROJECT BUDGETING No inflation is applied to the Funding From Other Sources (FFOS) or Payments. 7/2021- 7/2022- 7/2023- 7/2024- 7/2025-Engineering includes PE costs, CE costs and R/W incidentals. 6/2022 6/2023 6/2024 6/2025 6/2026 **Prior Prog** County: Howell Pavement resurfacing from Rte. 63 to Rte. 99. Rumblestripes from Allen Street to Rte. 17. Engineering: 31 104 317 0 **US 160** Add southbound lane at intersection at Rte. BB. Route: Job No.: 9P3614 R/W: 222 Length: 20.96 MPO: N Construction: 2,930 0 Fund Cat: Taking Care Of System AC-State: **2.859** State: **714** Local: FFOS: A 0 0 0 Sec Cat: Thin Lift Overlay Awd Date: 2023 Anticipated Fed Cat: STBG Payments: 0 TIP#: Let With: Future Cost: 0 Estimate Total: 3,604 Howell Add center turn lane from County Road 8270 to 0.5 miles east of County Road 8270 and County: Engineering: 216 0 0 0 Route: **US 160** from County Road 8620 to County Road 6070. **9S3750** R/W: Job No.: 1.29 MPO: N Length: Construction: 1,478 0 Fund Cat: Taking Care Of System AC-State: 1,355 State: 339 Local FFOS: **Systems Operations** Awd Date: Winter 22 Anticipated Fed Cat: STBG 0 Payments: TIP #: Let With: Future Cost: 0 Estimate Total: 1.694 County: Howell Pavement resurfacing from Rte. 63 to Arkansas State line. 14 1 160 Engineering: MO 17 Route: Job No.: **9S3692** R/W: 0 17.86 MPO: N Length: 2,184 0 Construction: Fund Cat: Taking Care Of System AC-State: 1.888 State: Local: 0 0 FFOS: 0 Awd Date: 2025 Anticipated Fed Cat: STBG Sec Cat: Thin Lift Overlay Payments: 0 TIP#: **Future Cost:** 0 Estimate Total: 2,360 Let With: Add rumblestripes from 0.4 mile south of Rte. WW to Rte. 160. \$2,683,000 Open County: Howell Engineering: 57 299 0 0 **MO 17** Container funds. Route: 9S3731 R/W: Job No.: Length: 17.41 MPO: N Construction: 2,763 Fed: **2,807** 312 Fund Cat: Safety State: Local: FFOS: 2,683 0 Sec Cat: Safety Awd Date: 2023 Anticipated Fed Cat: Safety Payments: 0 TIP#: Let With: Future Cost: 0 Estimate Total: 3.119 Howell Pavement resurfacing in the westbound lanes from 0.1 mile west of Rte. 63 south to 0.2 County: 26 217 0 0 Engineering: Route: US 60 mile east of Rte. 63 north. 0 9P3615 R/W: 0 Job No.: 13.00 MPO: N Length: Construction: 2,869 Fund Cat: Taking Care Of System Fed: **2,490** State: 622 Local: FFOS: 0 0 0 Anticipated Fed Cat: Sec Cat: Thin Lift Overlay Awd Date: 2023 NHPP 0 Payments: TIP #: Let With: Future Cost: 0 Estimate Total: 3,114

Apr-19-2021 Section 4 - 18 District Southeast Dollars in Thousands

^{*} Subject to the approval of the Transportation Improvement Program by the governing Metropolitan Planning Organization.





P.O. Box 270 Jefferson City, MO 65102

Construction contingency applied to construction cost in the year the project is awarded. Three percent project growth factor compounded annually is applied to right-of-way and construction costs in program years 2, 3, 4, and 5. STATE FISCAL YEAR PROJECT BUDGETING No inflation is applied to the Funding From Other Sources (FFOS) or Payments. 7/2021- 7/2022- 7/2023- 7/2024- 7/2025-Engineering includes PE costs, CE costs and R/W incidentals. 6/2022 Prior Prog. 6/2023 6/2024 6/2025 6/2026 County: Howell Pavement resurfacing from 0.1 mile south of South Bus. 63 to 0.5 mile south of Rte. F. Engineering: 41 565 **US 63** Route: Job No.: 9P3617 R/W: 14.91 MPO: N Length: Construction: 7,072 0 Fund Cat: Taking Care Of System Fed: **6.143** State: 1.535 Local: FFOS: 0 0 0 Sec Cat: Thin Lift Overlay Awd Date: 2023 Anticipated Fed Cat: NHPP Payments: 0 TIP#: Let With: Future Cost: 0 Estimate Total: 7,680 Howell Payment to the City of West Plains to construct a new intersection and connector street County: Engineering: 11 0 0 0 Route: **US 63** near Ozarks Healthcare at Fifth Street and between Sixth Street and Eighth Street. 9P3664 \$1,230,639 Governor's Cost Share funds. R/W: Job No.: MPO: N 💥 0.50 Length: Construction: 1,231 0 Fund Cat: Taking Care Of System AC-State: State: 248 Local FFOS: 1,231 Sec Cat: **Systems Operations** Awd Date: Anticipated Fed Cat: STBG 0 Payments: TIP #: Let With: Future Cost: 0 Estimate Total: Howell Bridge replacement over Burlington Northern Santa Fe Railroad, Project involves bridge County: 439 0 143 0 Engineering: **US 63** F0373. Route: Job No.: 9P3683 R/W: 115 0 0.60 MPO: N Length: 0 3,172 0 Construction: Fund Cat: Taking Care Of System State: Local: 0 FFOS: 0 0 Awd Date: 2023 Anticipated Fed Cat: **NHPP** Sec Cat: Rehab And Reconst Payments: 0 TIP#: **Future Cost:** 0 Estimate Total: 3,869 Let With: Pavement resurfacing from McFarland Street to Rte. 63 in West Plains. County: Howell 48 Engineering: 172 0 0 0 **BU 63** Route: **9S3390** R/W: Job No.: 4.02 MPO: N Length: Construction: 2,000 AC-State: 1,738 Fund Cat: Taking Care Of System 434 State: Local: FFOS: 0 0 0 0 Sec Cat: Thin Lift Overlay Awd Date: Fall 21 Anticipated Fed Cat: STBG Payments: 0 TIP#: Let With: Future Cost: 0 Estimate Total: 2,220 Howell Bridge replacement over Howell Creek. Project involves bridge N0497. County: 16 41 95 0 0 Engineering: Route: RT ZZ 9 9S3565 R/W: 0 Job No.: 0.02 Length: Construction: 829 Fund Cat: Taking Care Of System FFOS: 0 0 0 Sec Cat: Rehab And Reconst Awd Date: 2023 Anticipated Fed Cat: NHPP 0 Payments: TIP#: Let With: Future Cost: 0 Estimate Total:

^{*} Contingent upon the execution of the cost participation agreement.

^{*} Subject to the approval of the Transportation Improvement Program by the governing Metropolitan Planning Organization.





P.O. Box 270 Jefferson City, MO 65102

Construction contingency applied to construction cost in the year the project is awarded. Three percent project growth factor compounded annually is applied to right-of-way and construction costs in program years 2, 3, 4, and 5. STATE FISCAL YEAR PROJECT BUDGETING No inflation is applied to the Funding From Other Sources (FFOS) or Payments. 7/2021- 7/2022- 7/2023- 7/2024- 7/2025-Engineering includes PE costs, CE costs and R/W incidentals. 6/2022 6/2023 6/2024 6/2025 6/2026 Prior Prog. County: Howell Pavement resurfacing from Rte. 63 to end of state maintenance. Engineering: RT ZZ Route: Job No.: 983845 R/W: 7.58 MPO: N Length: Construction: 626 Fund Cat: Taking Care Of System AC-State: 541 State: 134 Local: FFOS: 0 0 0 Sec Cat: Thin Lift Overlay Awd Date: 2026 Anticipated Fed Cat: STBG Payments: 0 TIP#: Let With: Future Cost: **0** Estimate Total: Iron Pavement preservation treatment from Rte. 49 to Rte 34. County: Engineering: 2 1 27 0 Route: MO 143 **9S3783** 0 0 Job No.: 17.40 MPO: N Length: 403 Construction: 0 0 Fund Cat: Taking Care Of System AC-State: 347 State: Local FFOS: Preventive Maint Awd Date: 2024 Anticipated Fed Cat: STBG 0 Payments: TIP #: Let With: Future Cost: 0 Estimate Total: Iron Pavement resurfacing and safety improvements from Rte. E to Rte. 49. County: 0 66 425 0 Engineering: MO 21 Route: Job No.: 9P3548 R/W: 83 0 8.06 MPO: N Length: 3,385 0 Construction: Fund Cat: Taking Care Of System AC-State: 3.167 State: Local: 0 FFOS: 0 0 Awd Date: 2023 Anticipated Fed Cat: **STBG** Sec Cat: Thin Lift Overlay Payments: 0 TIP#: Future Cost: 0 Estimate Total: 3,960 Let With: County: Iron Pavement resurfacing from Rte. 32 to Rte. N. Engineering: 1 100 **MO 21** Route: 9P3570 R/W: Job No.: 0 6.81 MPO: N Length: Construction: 1,340 AC-State: 1,159 Fund Cat: Taking Care Of System 289 State: Local: FFOS: 0 0 Sec Cat: Thin Lift Overlay Awd Date: 2025 Anticipated Fed Cat: **STBG** Payments: 0 0 TIP#: Let With: Future Cost: 0 Estimate Total: 1.448 Pavement preservation treatment from Rte. 21 to Rte. 34. County: Iron 2 2 44 0 Engineering: Route: MO 49 9P3796 R/W: 0 0 Job No.: 28.80 MPO: N Length: Construction: 654 Fund Cat: Taking Care Of System AC-State: 563 State: 139 Local: FFOS: 0 0 0 2024 Sec Cat: Preventive Maint Awd Date: Anticipated Fed Cat: STBG 0 Payments: TIP #: Let With: Future Cost: 0 Estimate Total:

^{*} Subject to the approval of the Transportation Improvement Program by the governing Metropolitan Planning Organization.





P.O. Box 270 Jefferson City, MO 65102

Dollars in Thousands

Construction contingency applied to construction cost in the year the project is awarded. Three percent project growth factor compounded annually is applied to right-of-way and construction costs in program years 2, 3, 4, and 5. STATE FISCAL YEAR PROJECT BUDGETING No inflation is applied to the Funding From Other Sources (FFOS) or Payments. 7/2021- 7/2022- 7/2023- 7/2024- 7/2025-Engineering includes PE costs, CE costs and R/W incidentals. 6/2022 6/2023 6/2025 6/2026 Prior Prog. 6/2024 County: Iron Bridge replacement over Branch Creek near Vulcan. Project involves bridge G0633. 53 144 Engineering: MO 49 Route: Job No.: 9P3849 R/W: 10 0.09 MPO: N Length: Construction: 0 961 0 Fund Cat: Taking Care Of System 233 936 State: Local: FFOS: 0 0 0 Sec Cat: Rehab And Reconst Awd Date: 2024 Anticipated Fed Cat: NHPP Payments: 0 TIP#: Let With: Future Cost: 0 Estimate Total: 1,169 Iron Pavement resurfacing and add rumblestripes from Rte. 21 to Rte. 67. County: Engineering: 5 330 0 Route: MO 72 9P3736 0 0 Job No.: Length: 17.74 MPO: N Construction: 0 5,027 0 Fund Cat: Taking Care Of System AC-State: 4,291 State: 1,072 Local FFOS: Thin Lift Overlay Awd Date: 2024 Anticipated Fed Cat: STBG 0 Payments: TIP #: Let With: Future Cost: 0 Estimate Total: 5.363 Iron Pavement resurfacing from Rte. 32 to Rte. 72. County: 34 188 0 24 0 Engineering: RT KK Route: Job No.: **9S3613** R/W: 0 20.43 MPO: N Length: 2,470 0 Construction: Fund Cat: Taking Care Of System AC-State: 2,145 State: Local: 0 FFOS: 0 0 Awd Date: 2023 Anticipated Fed Cat: **STBG** Sec Cat: Thin Lift Overlay Payments: 0 TIP#: Future Cost: 0 Estimate Total: 2,716 Let With: Pavement resurfacing from Rte. 21 north to Rte. 21 south. County: Iron Engineering: 13 137 0 0 RT N Route: 9S3371 R/W: Job No.: 18.96 MPO: N Length: Construction: 1,853 AC-State: 1,601 Fund Cat: Taking Care Of System 402 State: Local: FFOS: 0 0 0 Sec Cat: Thin Lift Overlay Awd Date: 2023 Anticipated Fed Cat: **STBG** Payments: 0 TIP#: Let With: Future Cost: 0 Estimate Total: 2.011 Laclede Pavement resurfacing from Rte. J to Rte. 60. County: 3 16 265 Engineering: Route: MO 5 9P3697 R/W: 0 0 Job No.: 30.86 MPO: N Length: Construction: 0 3,532 Fund Cat: Taking Care Of System AC-State: **3.054** State: 763 Local: FFOS: 0 0 0 Awd Date: Anticipated Fed Cat: Sec Cat: Thin Lift Overlay 2025 STBG 0 Payments: TIP #: Let With: Future Cost: 0 Estimate Total: 3,817

^{*} Subject to the approval of the Transportation Improvement Program by the governing Metropolitan Planning Organization.





P.O. Box 270 Jefferson City, MO 65102

Construction contingency applied to construction cost in the year the project is awarded. Three percent project growth factor compounded annually is applied to right-of-way and construction costs in program years 2, 3, 4, and 5. STATE FISCAL YEAR PROJECT BUDGETING No inflation is applied to the Funding From Other Sources (FFOS) or Payments. 7/2021- 7/2022- 7/2023- 7/2024- 7/2025-Engineering includes PE costs, CE costs and R/W incidentals. 6/2022 6/2023 6/2024 6/2025 Prior Prog. 6/2026 County: Laclede Pavement resurfacing from Rte. 32 to Rte. 60. 19 164 Engineering: MO 95 Route: Job No.: 983696 R/W: 28.66 MPO: N Length: Construction: 0 2,288 Fund Cat: Taking Care Of System 495 AC-State: 1.978 State: Local: FFOS: 0 A 0 Sec Cat: Thin Lift Overlay Awd Date: 2025 Anticipated Fed Cat: STBG Payments: 0 TIP#: Let With: Future Cost: 0 Estimate Total: 2,473 Madison Pavement resurfacing various sections northbound and southbound from 1.8 miles south County: 92 Engineering: 260 0 0 0 Route: **US 67** of Rte. A near Cherokee Pass to 0.1 mile south of County Road 303 near Lodi. 9P3564 R/W: Job No.: 15.64 MPO: N Length: Construction: 2,748 0 Fund Cat: Taking Care Of System Fed: **2,406** State: 602 Local FFOS: Anticipated Fed Cat: Thin Lift Overlay Awd Date: Winter 22 NHPP 0 Payments: TIP #: Let With: 9P3435 Future Cost: 0 Estimate Total: 3.100 Madison Pavement resurfacing from Iron County line to Rte. 67. County: 43 0 82 0 0 Engineering: RT E Route: Job No.: **9S3433** R/W: 16.45 MPO: N Length: 1,110 0 Construction: Fund Cat: Taking Care Of System AC-State: State: Local: 0 0 0 FFOS: Awd Date: Anticipated Fed Cat: STBG Sec Cat: Thin Lift Overlay Winter 22 Payments: 0 0 TIP#: Future Cost: 0 Estimate Total: 1,235 Let With: Bridge replacement over Black Bayou. Project involves bridge T0545. County: Mississippi Engineering: 20 20 22 73 MO 102 Route: **9S3680** R/W: 5 Job No.: 0 0.20 MPO: N Length: Construction: 796 Fund Cat: Taking Care Of System Fed: 749 State: 187 Local: FFOS: 0 0 0 Sec Cat: Rehab And Reconst Awd Date: 2025 Anticipated Fed Cat: NHPP Payments: 0 TIP#: Let With: Future Cost: **0** Estimate Total: Mississippi Pavement resurfacing from Rte. 62 in Charleston to Rte. 80 in East Prairie. County: 5 10 202 0 Engineering: Route: MO 105 9S3714 R/W: 0 0 Job No.: 10.64 MPO: N Length: Construction: 2,662 Fund Cat: Taking Care Of System AC-State: 2,304 State: 575 Local: FFOS: 0 0 0 Awd Date: 2024 Sec Cat: Thin Lift Overlay Anticipated Fed Cat: STBG 0 Payments: TIP #: Let With: Future Cost: 0 Estimate Total: 2,879

^{*} Subject to the approval of the Transportation Improvement Program by the governing Metropolitan Planning Organization.





P.O. Box 270 Jefferson City, MO 65102

Construction contingency applied to construction cost in the year the project is awarded. Three percent project growth factor compounded annually is applied to right-of-way and construction costs in program years 2, 3, 4, and 5. STATE FISCAL YEAR PROJECT BUDGETING No inflation is applied to the Funding From Other Sources (FFOS) or Payments. 7/2021- 7/2022- 7/2023- 7/2024- 7/2025-Engineering includes PE costs, CE costs and R/W incidentals. 6/2022 6/2023 6/2024 Prior Prog. 6/2025 6/2026 County: Mississippi Payment to IDOT for deck sealing at Mississippi River "Cairo Bridge". Project involves 0 Engineering: IS 57 bridge A2000. Route: Job No.: 913160 R/W: Length: 0.50 MPO: N Construction: 30 0 Fund Cat: Statewide Interstate And Major Bridge Fed: 25 State: 6 Local: FFOS: 0 0 0 Sec Cat: Preventive Maint Awd Date: N/A Anticipated Fed Cat: NHPP Payments: 0 TIP#: Let With: Future Cost: 0 Estimate Total: Mississippi Payment to IDOT for bridge painting on Mississippi River "Cairo bridge". Project County: Engineering: 1 1 Route: IS 57 involves bridge A2000. 913583 0 Job No.: 0.50 MPO: N Length: Construction: 0 15,000 Fund Cat: Statewide Interstate And Major Bridge Fed: 12,004 State: 3,000 Local FFOS: 0 Preventive Maint Awd Date: N/A Anticipated Fed Cat: NHPP 0 Payments: TIP #: Let With: Future Cost: 0 Estimate Total: 15.006 County: Mississippi Payment to IDOT for deck sealing on Mississippi River "Cairo bridge". Project involves 1 1 0 Engineering: IS 57 Route: bridge A2000. Job No.: 913666 R/W: 0 0 0.30 MPO: N Length: 75 0 0 Construction: Fund Cat: Statewide Interstate And Major Bridge State: Local: 0 0 FFOS: 0 Anticipated Fed Cat: NHPP Sec Cat: Awd Date: N/A Payments: 0 TIP#: Let With: **Future Cost: 0** Estimate Total: County: Mississippi Pavement improvements from east of Rte. B to west of Rte. 105 and on the northbound Engineering: 5 45 0 0 IS 57 lanes from Rte. 105 to Rte. 60. Route: 913730 R/W: Job No.: Length: 5.48 MPO: N Construction: 594 AC-State: Fund Cat: Taking Care Of System 515 129 State: Local: FFOS: 0 0 0 Sec Cat: Thin Lift Overlay Awd Date: 2023 Anticipated Fed Cat: STBG Payments: 0 TIP#: Let With: Future Cost: **0** Estimate Total: Mississippi Payment to IDOT for replacing approach payement on Mississippi River "Cairo bridge." County: 1 1 0 Engineering: Route: IS 57 Project involves bridge A2000. 0 913765 R/W: 0 Job No.: 0.30 MPO: N Length: Construction: 500 Fund Cat: Statewide Interstate And Major Bridge Fed: 403 State: 100 Local: FFOS: 0 0 0 Sec Cat: Rehab And Reconst Awd Date: N/A Anticipated Fed Cat: NHPP 0 Payments: TIP #: Let With: Future Cost: 0 Estimate Total:

^{*} Subject to the approval of the Transportation Improvement Program by the governing Metropolitan Planning Organization.



P.O. Box 270 Jefferson City, MO 65102

Construction contingency applied to construction cost in the year the project is awarded. Three percent project growth factor compounded annually is applied to right-of-way and construction costs in program years 2, 3, 4, and 5. STATE FISCAL YEAR PROJECT BUDGETING No inflation is applied to the Funding From Other Sources (FFOS) or Payments. 7/2021- 7/2022- 7/2023- 7/2024- 7/2025-Engineering includes PE costs, CE costs and R/W incidentals. 6/2022 6/2023 6/2024 Prior Prog. 6/2025 6/2026 County: Mississippi Payment to IDOT for substructure repair on Mississippi River "Cairo bridge". Project 0 Engineering: **US 60** involves bridge K0950 Route: Job No.: 983582 R/W: Length: 0.55 MPO: N Construction: 125 0 0 Fund Cat: Statewide Interstate And Major Bridge Fed: 101 State: 25 Local: FFOS: A 0 0 0 Sec Cat: Rehab And Reconst Awd Date: N/A Anticipated Fed Cat: NHPP Payments: 0 TIP#: Let With: Future Cost: 0 Estimate Total: Mississippi Payment to IDOT for expansion joint repairs on Mississippi River "Old Cairo bridge". County: Engineering: 1 0 0 Route: **US 60** Project involves K0950. 983665 0 Job No.: 0.15 MPO: N Length: Construction: 1,250 Fund Cat: Taking Care Of System Fed: 1,002 State: 250 Local FFOS: 0 Sec Cat: Awd Date: N/A Anticipated Fed Cat: NHPP 0 Payments: TIP #: Let With: Future Cost: 0 Estimate Total: Mississippi Add rumblestripes from Rte. EE to Mississippi River Bridge. County: 60 10 10 0 Engineering: **US 60** Route: Job No.: **9S3707** R/W: 0 0 4.84 Length: MPO: N 0 611 0 Construction: Fund Cat: Safety AC-State: State: Local: 0 0 FFOS: 0 2024 Anticipated Fed Cat: **STBG** Sec Cat: Awd Date: Safety Payments: TIP#: Let With: Future Cost: **0** Estimate Total: Bridge rehabilitation and payement replacement at I-57. Project involves bridge A2024. County: Mississippi 22 Engineering: 10 123 0 0 **US 62** Route: **9S3325** R/W: Job No.: 0 0.60 MPO: N Length: Construction: 1,645 Fund Cat: Taking Care Of System Fed: 1,422 State: 356 Local: FFOS: 0 0 Sec Cat: Rehab And Reconst Awd Date: 2023 Anticipated Fed Cat: NHPP Payments: 0 TIP#: Let With: 9S3740 Future Cost: 0 Estimate Total: 1.800 Mississippi Add center turn lane from 0.5 miles west of I-57 to 0.4 miles east of I-57 in Charleston. County: 20 261 0 0 Engineering: Route: US 62 0 **9S3740** R/W: 0 Job No.: 0.90 MPO: N Length: Construction: 1.979 Fund Cat: Taking Care Of System AC-State: 1.808 State: 452 Local: FFOS: 0 0 0 Sec Cat: Rehab And Reconst Awd Date: 2023 Anticipated Fed Cat: STBG 0 Payments: TIP #: Let With: 9S3325 Future Cost: 0 Estimate Total: 2,260

^{*} Subject to the approval of the Transportation Improvement Program by the governing Metropolitan Planning Organization.





P.O. Box 270 Jefferson City, MO 65102

Construction contingency applied to construction cost in the year the project is awarded. Three percent project growth factor compounded annually is applied to right-of-way and construction costs in program years 2, 3, 4, and 5. STATE FISCAL YEAR PROJECT BUDGETING No inflation is applied to the Funding From Other Sources (FFOS) or Payments. 7/2021- 7/2022- 7/2023- 7/2024- 7/2025-Engineering includes PE costs, CE costs and R/W incidentals. 6/2022 6/2023 Prior Prog. 6/2024 6/2025 6/2026 County: Mississippi Bridge replacement over Drainage Ditch #14. Project involves F0757. 27 65 Engineering: **MO 75** Route: Job No.: 983769 R/W: 0.20 MPO: N Length: Construction: 0 447 0 Fund Cat: Taking Care Of System 108 439 State: Fed: Local: FFOS: 0 0 0 Sec Cat: Rehab And Reconst Awd Date: 2024 Anticipated Fed Cat: NHPP Payments: 0 TIP#: Let With: Future Cost: **0** Estimate Total: Mississippi Pavement resurfacing from Rte. 60/62 to end of state maintenance. County: Engineering: 29 7 150 0 0 Route: MO 77 **9S3405** 0 Job No.: Length: 25.57 MPO: N Construction: 2.105 0 Fund Cat: Taking Care Of System AC-State: 1,810 State: 452 Local FFOS: 0 Thin Lift Overlay Awd Date: 2023 Anticipated Fed Cat: STBG 0 Payments: TIP #: Let With: Future Cost: 0 Estimate Total: 2.291 Mississippi Pavement resurfacing and add rumblestripes from Rte. 62 in Bertrand to Rte. 80. County: 0 380 0 0 Engineering: RT B Route: Job No.: 983651 R/W: 8.91 MPO: N Length: 2,927 0 0 Construction: Fund Cat: Taking Care Of System AC-State: 2,646 State: Local: 0 0 0 FFOS: Awd Date: Anticipated Fed Cat: STBG Sec Cat: Thin Lift Overlay Winter 22 Payments: 0 0 TIP#: Future Cost: 0 Estimate Total: 3,310 Let With: County: Mississippi Bridge replacement over Drainage Ditch 31. Project involves bridge X0396. Engineering: 15 15 18 57 RT DD Route: 983679 R/W: Job No.: 0 5 0.10 MPO: N Length: Construction: 628 Fund Cat: Taking Care Of System Fed: 589 State: 149 Local: FFOS: 0 0 0 Sec Cat: Rehab And Reconst Awd Date: 2025 Anticipated Fed Cat: NHPP Payments: 0 TIP#: Let With: Future Cost: **0** Estimate Total: Mississippi Pavement resurfacing from Rte. 62 in Charleston to Rte. D. County: 2 42 0 Engineering: Route: RT UU 9S3715 R/W: 0 0 Job No.: 5.42 MPO: N Length: Construction: 563 Fund Cat: Taking Care Of System AC-State: 487 State: 121 Local: FFOS: 0 0 0 2024 Anticipated Fed Cat: Sec Cat: Thin Lift Overlay Awd Date: STBG 0 Payments: TIP#: Let With: Future Cost: 0 Estimate Total:

^{*} Subject to the approval of the Transportation Improvement Program by the governing Metropolitan Planning Organization.





P.O. Box 270 Jefferson City, MO 65102

Construction contingency applied to construction cost in the year the project is awarded. Three percent project growth factor compounded annually is applied to right-of-way and construction costs in program years 2, 3, 4, and 5. STATE FISCAL YEAR PROJECT BUDGETING No inflation is applied to the Funding From Other Sources (FFOS) or Payments. 7/2021- 7/2022-7/2023- 7/2024- 7/2025-Engineering includes PE costs, CE costs and R/W incidentals. 6/2022 6/2024 6/2025 6/2026 **Prior Prog** 6/2023 County: New Madrid Bridge replacement over Drainage Ditches 1 and 251. Project involves bridges L0454 and Engineering: 108 393 0 0 MO 162 Route: Job No.: **9S3560** R/W: 34 Length: 0.20 MPO: N Construction: 2,934 0 0 Fund Cat: Taking Care Of System FFOS: A 0 0 0 Sec Cat: Rehab And Reconst Awd Date: Winter 22 Anticipated Fed Cat: NHPP Payments: 0 TIP#: Let With: 9S3562 0 Estimate Total: 3,469 Future Cost: **New Madrid** Bridge replacement over Drainage Ditch 62. Project involves bridge L0457. County: Engineering: 21 59 0 0 0 Route: MO 162 9S3562 17 R/W: 0 Job No.: 0.21 MPO: N Length: Construction: 458 0 0 Fund Cat: Taking Care Of System FFOS: 0 Sec Cat: Rehab And Reconst Awd Date: Winter 22 Anticipated Fed Cat: NHPP 0 Payments: TIP #: Let With: 9S3560 Future Cost: 0 Estimate Total: **New Madrid** Pavement preservation treatment from I-55 near Portageville to Rte. M. County: 0 12 0 Engineering: MO 162 Route: **9S3718** Job No.: R/W: 0 6.59 MPO: N Length: 159 0 Construction: Fund Cat: Taking Care Of System AC-State: State: Local: 0 0 FFOS: 0 Awd Date: 2023 Anticipated Fed Cat: **STBG** Sec Cat: **Preventive Maint** Payments: TIP#: **Future Cost:** Let With: **0** Estimate Total: Pavement resurfacing on southbound lanes from Rte. 61 north to north of Rte. A and on County: **New Madrid** 987 Engineering: 100 100 0 IS 55 northbound lanes from Rte. A to Rte. 61 North. Route: 913844 R/W: Job No.: 0 20.14 MPO: N Length: Construction: 13,931 AC-State: 12,095 Fund Cat: Taking Care Of System State: **3,023** Local: FFOS: 0 0 Sec Cat: Thin Lift Overlay Awd Date: 2024 Anticipated Fed Cat: **STBG** Payments: 0 TIP#: Let With: Future Cost: 0 Estimate Total: 15.118 **New Madrid** Add overpass 1 mile east of Rte. 61. \$1,375,000 Governor's Cost Share Program funds and County: 345 535 0 0 0 Engineering: \$1.475.000 Sikeston funds. Route: **US 60** 9P3584 R/W: Job No.: Contingent 1.00 Length: Construction: 2,850 Fund Cat: Flexible & Other AC-State: 1.803 State: 107 Local: 1.475 FFOS: 0 0 2,850 0 Sec Cat: Regional Awd Date: Spring 22 Anticipated Fed Cat: NHPP 0 Payments: TIP#: Let With: Future Cost: 0 Estimate Total: 3,730

^{*} Contingent upon the execution of the cost participation agreement.

^{*} Subject to the approval of the Transportation Improvement Program by the governing Metropolitan Planning Organization.





P.O. Box 270 Jefferson City, MO 65102

Construction contingency applied to construction cost in the year the project is awarded. Three percent project growth factor compounded annually is applied to right-of-way and construction costs in program years 2, 3, 4, and 5. STATE FISCAL YEAR PROJECT BUDGETING No inflation is applied to the Funding From Other Sources (FFOS) or Payments. 7/2021- 7/2022- 7/2023- 7/2024- 7/2025-Engineering includes PE costs, CE costs and R/W incidentals. 6/2022 6/2023 6/2024 Prior Prog. 6/2025 6/2026 County: New Madrid Pavement resurfacing and add rumblestripes from Rte. 60 to Rte. 114 near Sikeston. 10 123 Engineering: **BU 60** Route: Job No.: **9S3722** R/W: Length: 1.30 MPO: N Construction: 941 0 Fund Cat: Taking Care Of System AC-State: 859 State: 215 Local: FFOS: 0 0 0 Sec Cat: Thin Lift Overlay Awd Date: 2023 Anticipated Fed Cat: STBG Payments: 0 TIP#: Let With: Future Cost: 0 Estimate Total: 1.074 **New Madrid** Pavement resurfacing from 0.1 mile north of Rte. 60 in Sikeston to 0.3 mile south of I-55 County: Engineering: 1 10 356 Route: US 61 at exit 44. 983516 0 0 Job No.: 21.36 MPO: N Length: Construction: 0 4,574 Fund Cat: Taking Care Of System AC-State: 3,954 State: 988 Local FFOS: 0 0 Thin Lift Overlay Awd Date: 2025 Anticipated Fed Cat: STBG 0 Payments: TIP #: Let With: Future Cost: 0 Estimate Total: **New Madrid** Upgrade pedestrian facilities to comply with the ADA Transition Plan at various locations County: 20 2 146 0 Engineering: in Portageville, Parma, Matthews and Vanduser, \$1,216,000 Statewide Transportation US 61 Route: Job No.: **9S3798** Alternative funds. R/W: 0 5 2.22 MPO: N Length: 0 1,613 0 Construction: Fund Cat: Taking Care Of System AC-State: 1.429 State: Local: FFOS: 0 1,216 0 Awd Date: 2024 Anticipated Fed Cat: STBG Sec Cat: N- Ada Trans Payments: 0 Future Cost: TIP#: Let With: 0 Estimate Total: 1,786 Bridge replacement over Drainage Ditch 1. Project involves bridge L0224. County: **New Madrid** Engineering: 20 56 191 0 RT D Route: 983641 Job No.: R/W: 6 0.23 MPO: N Length: Construction: 1,423 Fund Cat: Taking Care Of System Fed: 1,357 339 State: Local: FFOS: 0 0 Sec Cat: Rehab And Reconst Awd Date: 2024 Anticipated Fed Cat: NHPP Payments: 0 TIP#: Let With: Future Cost: 0 Estimate Total: 1.698 **New Madrid** Bridge replacement over Drainage Ditch 1. Project involves bridge L0226. County: 5 24 84 0 Engineering: Route: RT D 5 9S3724 R/W: 0 Job No.: 0.21 MPO: N Length: Construction: 599 Fund Cat: Taking Care Of System Fed: 573 State: 144 Local: FFOS: 0 0 0 Sec Cat: Rehab And Reconst Awd Date: 2024 Anticipated Fed Cat: NHPP 0 Payments: TIP #: Let With: Future Cost: 0 Estimate Total:

^{*} Subject to the approval of the Transportation Improvement Program by the governing Metropolitan Planning Organization.





P.O. Box 270 Jefferson City, MO 65102

Dollars in Thousands

Construction contingency applied to construction cost in the year the project is awarded. Three percent project growth factor compounded annually is applied to right-of-way and construction costs in program years 2, 3, 4, and 5. STATE FISCAL YEAR PROJECT BUDGETING No inflation is applied to the Funding From Other Sources (FFOS) or Payments. 7/2021- 7/2022-7/2023- 7/2024- 7/2025-Engineering includes PE costs, CE costs and R/W incidentals. 6/2022 Prior Prog. 6/2023 6/2024 6/2025 6/2026 County: New Madrid Bridge replacement over Otter Slough Ditch. Project involves bridge S0443. 22 95 Engineering: RT E Route: Job No.: 983723 R/W: 5 Length: 0.21 MPO: N Construction: 0 660 0 Fund Cat: Taking Care Of System 630 State: 157 Local: FFOS: 0 0 0 Sec Cat: Rehab And Reconst Awd Date: 2024 Anticipated Fed Cat: NHPP Payments: 0 TIP#: Let With: Future Cost: 0 Estimate Total: **New Madrid** Bridge replacement over Ash Slough Ditch and Drainage Ditch. Project involves bridges County: 50 Engineering: 154 0 0 0 Route: RT H L0619 and L0620. **9S3540** 41 R/W: Job No.: 0.43 MPO: N Length: Construction: 1.109 0 Fund Cat: Taking Care Of System FFOS: Sec Cat: Rehab And Reconst Awd Date: Winter 22 Anticipated Fed Cat: NHPP 0 Payments: TIP #: Let With: Future Cost: 0 Estimate Total: 1.354 **New Madrid** Pavement preservation treatment from Rte. 61 to end of state maintenance. County: 1 14 0 Engineering: RT T Route: **9S3800** Job No.: R/W: 0 0 8.60 MPO: N Length: 208 0 0 Construction: Fund Cat: Taking Care Of System AC-State: State: Local: 0 0 FFOS: 0 Awd Date: 2024 Anticipated Fed Cat: **STBG** Sec Cat: **Preventive Maint** Payments: TIP#: Future Cost: Let With: **0** Estimate Total: Bridge replacement over Eleven Point River and raise roadway from bridge east 0.6 miles. County: Oregon Engineering: 106 395 0 0 MO 142 Project involves bridge T0395. Route: 9P3686 R/W: 83 Job No.: 0.96 MPO: N Length: Construction: 3,678 Fund Cat: Taking Care Of System Fed: **3,409** 853 State: Local: FFOS: 0 0 0 Sec Cat: Rehab And Reconst Awd Date: 2023 Anticipated Fed Cat: NHPP Payments: 0 0 TIP#: Let With: Future Cost: 0 Estimate Total: 4.262 Oregon Bridge replacement over Cox Creek. Project involves bridge H0173. County: 1 1 33 153 Engineering: Route: **US 160** 0 **9S3802** R/W: 0 12 Job No.: 0.40 MPO: N Length: Construction: 970 Fund Cat: Taking Care Of System Fed: 937 State: 234 Local: FFOS: 0 0 0 Sec Cat: Rehab And Reconst Awd Date: 2026 Anticipated Fed Cat: NHPP 0 Payments: TIP #: Let With: Future Cost: 0 Estimate Total: 1,171

^{*} Subject to the approval of the Transportation Improvement Program by the governing Metropolitan Planning Organization.





P.O. Box 270 Jefferson City, MO 65102

Construction contingency applied to construction cost in the year the project is awarded. Three percent project growth factor compounded annually is applied to right-of-way and construction costs in program years 2, 3, 4, and 5. STATE FISCAL YEAR PROJECT BUDGETING No inflation is applied to the Funding From Other Sources (FFOS) or Payments. 7/2021- 7/2022- 7/2023- 7/2024- 7/2025-Engineering includes PE costs, CE costs and R/W incidentals. 6/2022 6/2023 6/2024 6/2025 6/2026 Prior Prog. County: Oregon Pavement resurfacing from Rte. 19 to Arkansas State line. 147 0 Engineering: US 63 Route: Job No.: 9P3682 R/W: Length: 6.80 MPO: N 1,794 Construction: 0 0 Fund Cat: Taking Care Of System 389 Fed: 1.552 State: Local: FFOS: 0 0 0 Sec Cat: Thin Lift Overlay Awd Date: Winter 22 Anticipated Fed Cat: NHPP Future Cost: Payments: 0 TIP#: Let With: 0 Estimate Total: 1,941 Oregon Modify turn lanes at Rte. 19. County: Engineering: 23 0 0 0 Route: **US 63** 9P3748 Job No.: 0.50 MPO: N Length: Construction: 156 Fund Cat: Taking Care Of System AC-State: 144 State: 35 Local FFOS: **Systems Operations** Awd Date: Winter 22 Anticipated Fed Cat: STBG 0 Payments: TIP #: Let With: Future Cost: 0 Estimate Total: Oregon Pavement resurfacing from Rte. 19 to end of state maintenance. County: 1 1 3 51 Engineering: RT AA Route: 9S3809 Job No.: R/W: 0 9.18 MPO: N Length: 725 0 Construction: Fund Cat: Taking Care Of System AC-State: State: Local: 0 0 FFOS: 0 Awd Date: 2026 Anticipated Fed Cat: **STBG** Sec Cat: Thin Lift Overlay Payments: 0 TIP#: Future Cost: Let With: **0** Estimate Total: County: Oregon Pavement resurfacing from Rte. 142 to Rte. 19. Engineering: 86 0 0 RT E Route: 9S3191 R/W: Job No.: 0 12.41 MPO: N Length: Construction: 1,169 AC-State: 1,006 Fund Cat: Taking Care Of System 253 State: Local: FFOS: 0 0 Sec Cat: Thin Lift Overlay Awd Date: 2023 Anticipated Fed Cat: STBG Payments: 0 TIP#: Let With: Future Cost: 0 Estimate Total: 1.267 Ozark Bridge washing over Bull Shoals Lake. Project involves bridge K0817. County: 1 1 Engineering: Route: **US 160** 9P3728 R/W: 0 0 Job No.: 0.50 MPO: N Length: Construction: 45 Fund Cat: Statewide Interstate And Major Bridge Fed: 42 State: 10 Local: FFOS: 0 0 0 Sec Cat: Preventive Maint Awd Date: 2025 Anticipated Fed Cat: NHPP 0 Payments: TIP #: Let With: Future Cost: 0 Estimate Total:

^{*} Subject to the approval of the Transportation Improvement Program by the governing Metropolitan Planning Organization.





Fund Cat: Taking Care Of System

Preventive Maint

Let With:

Sec Cat:

TIP #:

2022-2026 Highway and Bridge Construction Schedule

P.O. Box 270 Jefferson City, MO 65102

Construction contingency applied to construction cost in the year the project is awarded. Three percent project growth factor compounded annually is applied to right-of-way and construction costs in program years 2, 3, 4, and 5. STATE FISCAL YEAR PROJECT BUDGETING No inflation is applied to the Funding From Other Sources (FFOS) or Payments. 7/2021- 7/2022- 7/2023- 7/2024- 7/2025-Engineering includes PE costs, CE costs and R/W incidentals. 6/2022 6/2024 Prior Prog. 6/2023 6/2025 6/2026 County: Ozark Pavement improvements from Rte. H to Rte. 160. 10 108 Engineering: MO 181 Route: Job No.: 983379 R/W: 18.15 MPO: N Length: Construction: 1,467 0 Fund Cat: Taking Care Of System AC-State: 1.268 State: 317 Local: FFOS: 0 0 0 Sec Cat: Thin Lift Overlay Awd Date: 2023 Anticipated Fed Cat: STBG Payments: 0 TIP#: Let With: Future Cost: 0 Estimate Total: 1.593 Ozark Pavement resurfacing and add rumblestripes from Rte. 160 to Arkansas State line. County: Engineering: 16 258 0 0 Route: MO₅ 9P3599 0 0 Job No.: Length: 8.60 MPO: N Construction: 1,926 0 Fund Cat: Taking Care Of System AC-State: 1,760 State: 440 Local FFOS: 0 Thin Lift Overlay Awd Date: 2023 Anticipated Fed Cat: STBG 0 Payments: TIP #: Let With: Future Cost: 0 Estimate Total: 2.202 Pemiscot Pavement resurfacing from Rte. 412 to Tennessee State line. County: 152 0 811 0 0 Engineering: IS 155 Route: Job No.: 913597 R/W: 10.25 MPO: N Length: 10,280 0 Construction: Fund Cat: Taking Care Of System AC-State: 8.873 State: 2.218 Local: 0 0 FFOS: 0 Awd Date: Anticipated Fed Cat: STBG Sec Cat: Thin Lift Overlay Winter 22 Payments: 0 TIP#: Future Cost: Let With: 0 Estimate Total: 11,243 Bridge washing over the Mississippi River. Project involves bridges A1700 and A5076. County: Pemiscot Engineering: 1 12 0 IS 155 Route: 913729 R/W: Job No.: 0 0.96 MPO: N Length: Construction: 74 71 Fund Cat: Statewide Interstate And Major Bridge Fed: State: 17 Local: FFOS: 0 0 Sec Cat: **Preventive Maint** Awd Date: 2024 Anticipated Fed Cat: NHPP Payments: 0 TIP#: Let With: Future Cost: **0** Estimate Total: Pemiscot Pavement preservation treatment from I-55 to Rte. D. County: 1 10 0 Engineering: Route: MO 164 **9S3795** R/W: 0 0 Job No.: 5.31 MPO: N Length: Construction: 136

2024

Awd Date:

AC-State:

Anticipated Fed Cat:

Future Cost:

119

State:

29

0 Estimate Total:

Local:

STBG

FFOS:

Payments:

0

0

0

0

^{*} Subject to the approval of the Transportation Improvement Program by the governing Metropolitan Planning Organization.





P.O. Box 270 Jefferson City, MO 65102

Construction contingency applied to construction cost in the year the project is awarded. Three percent project growth factor compounded annually is applied to right-of-way and construction costs in program years 2, 3, 4, and 5. STATE FISCAL YEAR PROJECT BUDGETING No inflation is applied to the Funding From Other Sources (FFOS) or Payments. 7/2021- 7/2022- 7/2023- 7/2024- 7/2025-Engineering includes PE costs, CE costs and R/W incidentals. 6/2022 6/2024 Prior Prog. 6/2023 6/2025 6/2026 County: Pemiscot Pavement resurfacing from Rte. 25 to I-155 40 18 186 Engineering: **US 412** Route: Job No.: 9P3586 R/W: 16.24 MPO: N Length: Construction: 2,493 0 Fund Cat: Taking Care Of System AC-State: **2.157** State: 540 Local: FFOS: 0 0 0 Sec Cat: Thin Lift Overlay Awd Date: Fall 22 Anticipated Fed Cat: STBG Payments: 0 TIP #: Let With: Future Cost: **0** Estimate Total: **2.73** Pemiscot Pavement resurfacing from Rte. 412 to I-55. County: Engineering: 5 85 0 0 Route: MO 84 **9S3528** 0 Job No.: 2.88 MPO: N Length: Construction: 1.108 0 Fund Cat: Taking Care Of System AC-State: 958 State: 240 Local FFOS: 0 Thin Lift Overlay Awd Date: 2023 Anticipated Fed Cat: STBG 0 Payments: TIP #: Let With: Future Cost: 0 Estimate Total: 1.198 Pemiscot Bridge replacement over Drainage Ditch 72. Project involves bridge T0536. County: 12 0 12 45 0 Engineering: Route: RT A Job No.: **9S3530** R/W: 5 0 0.20 Length: 347 0 Construction: Fund Cat: Taking Care Of System 0 FFOS: 0 0 Awd Date: 2023 Anticipated Fed Cat: NHPP Sec Cat: Rehab And Reconst Payments: 0 Let With: 9S3517 TIP#: **Future Cost:** 421 **0** Estimate Total: County: Pemiscot Pavement resurfacing from Rte. 412 to Rte. EE. 60 Engineering: 5 5 0 RT A Route: **9S3778** R/W: Job No.: 0 10.95 MPO: N Length: Construction: 832 AC-State: Fund Cat: Taking Care Of System 722 State: 180 Local: FFOS: 0 0 Sec Cat: Thin Lift Overlay Awd Date: 2024 Anticipated Fed Cat: **STBG** Payments: 0 0 TIP#: Let With: **0** Estimate Total: Future Cost: Pemiscot Pavement preservation treatment from Rte. EE to I-55. County: 1 17 0 Engineering: Route: RT A 0 9S3794 R/W: 0 Job No.: 10.34 MPO: N Length: Construction: 251 Fund Cat: Taking Care Of System AC-State: 217 State: 53 Local: FFOS: 0 0 0 Sec Cat: Preventive Maint Awd Date: 2024 Anticipated Fed Cat: STBG 0 Payments: TIP #: Let With: Future Cost: **0** Estimate Total:

^{*} Subject to the approval of the Transportation Improvement Program by the governing Metropolitan Planning Organization.





P.O. Box 270 Jefferson City, MO 65102

Construction contingency applied to construction cost in the year the project is awarded. Three percent project growth factor compounded annually is applied to right-of-way and construction costs in program years 2, 3, 4, and 5. STATE FISCAL YEAR PROJECT BUDGETING No inflation is applied to the Funding From Other Sources (FFOS) or Payments. 7/2021- 7/2022- 7/2023- 7/2024- 7/2025-Engineering includes PE costs, CE costs and R/W incidentals. 6/2022 6/2023 Prior Prog. 6/2024 6/2025 6/2026 County: Pemiscot Bridge replacement over Drainage Ditch #4. Project involves bridge S0712. 5 20 21 Engineering: RT C Route: Job No.: 983770 R/W: 2 Length: 0.20 MPO: N Construction: 0 475 Fund Cat: Taking Care Of System 456 State: 114 Fed: Local: FFOS: 0 0 0 Sec Cat: Rehab And Reconst Awd Date: 2026 Anticipated Fed Cat: NHPP Payments: 0 TIP#: Let With: Future Cost: **0** Estimate Total: Pemiscot Pavement improvements from Rte. 61 to Rte. 164 County: Engineering: 2 3 51 0 Route: RT E 983675 0 0 Job No.: 7.74 MPO: N Length: Construction: 0 716 0 Fund Cat: Taking Care Of System AC-State: 618 State: 154 Local FFOS: Thin Lift Overlay Awd Date: 2024 Anticipated Fed Cat: STBG 0 Payments: TIP #: Let With: Future Cost: 0 Estimate Total: Pemiscot Bridge replacement over Drainage Ditch 85. Project involves bridge X0939. County: 11 0 24 68 0 Engineering: RT HH Route: 9S3593 Job No.: R/W: 2 0 0.20 MPO: N Length: 564 0 Construction: Fund Cat: Taking Care Of System State: Local: 0 FFOS: 0 0 Awd Date: 2023 Anticipated Fed Cat: NHPP Sec Cat: Rehab And Reconst Payments: 0 Future Cost: TIP#: Let With: **0** Estimate Total: Bridge replacement over Main Ditch 8. Project involves bridge T0142. County: Pemiscot 21 Engineering: 33 108 0 0 RT K Route: 983595 R/W: 2 Job No.: 0.20 MPO: N Length: Construction: 889 AC-State: Fund Cat: Taking Care Of System 825 207 State: Local: FFOS: 0 0 0 Sec Cat: Rehab And Reconst Awd Date: 2023 Anticipated Fed Cat: STBG Payments: 0 TIP#: Let With: Future Cost: 0 Estimate Total: 1.053 Pemiscot Bridge replacement over Pemiscot Bayou. Project involves bridge P0132. County: 10 39 57 0 Engineering: Route: RT O 5 **9S3669** R/W: 0 Job No.: 0.20 MPO: N Length: Construction: 573 Fund Cat: Taking Care Of System Fed: 547 State: 137 Local: FFOS: 0 0 0 Sec Cat: Rehab And Reconst Awd Date: 2024 Anticipated Fed Cat: NHPP 0 Payments: TIP #: Let With: Future Cost: 0 Estimate Total:

^{*} Subject to the approval of the Transportation Improvement Program by the governing Metropolitan Planning Organization.





P.O. Box 270 Jefferson City, MO 65102

Construction contingency applied to construction cost in the year the project is awarded. Three percent project growth factor compounded annually is applied to right-of-way and construction costs in program years 2, 3, 4, and 5. STATE FISCAL YEAR PROJECT BUDGETING No inflation is applied to the Funding From Other Sources (FFOS) or Payments. 7/2021- 7/2022- 7/2023- 7/2024- 7/2025-Engineering includes PE costs, CE costs and R/W incidentals. 6/2022 6/2024 6/2025 6/2026 Prior Prog. 6/2023 County: Perry Pavement resurfacing 0.4 mile south of I-55 in Perryville to Rte. 72. 156 Engineering: MO 51 Route: Job No.: 9P3459 R/W: Length: 15.89 MPO: N Construction: 1,711 0 Fund Cat: Taking Care Of System AC-State: 1.498 State: 374 Local: FFOS: 0 0 0 Sec Cat: Thin Lift Overlay Awd Date: 2023 Anticipated Fed Cat: STBG Payments: 0 TIP#: Let With: Future Cost: 0 Estimate Total: 1.874 Perry Bridge rehabilitation and painting over Mississippi River "Chester Bridge". Project County: Engineering: 120 1,686 0 0 0 involves bridge L0135. \$5,000,000 from IDOT. Route: MO 51 9P3585 R/W: Job No.: 0.40 MPO: N Length: Construction: 10,000 0 Fund Cat: Statewide Interstate And Major Bridge Fed: **6,349** State: 337 Local: 5,000 FFOS: 5,000 NHPP Rehab And Reconst Awd Date: Summer 21 Anticipated Fed Cat: 0 0 Payments: TIP #: Let With: Future Cost: 0 Estimate Total: 11.806 Perry Add center turn lane from Old St. Mary Road to Brenda Avenue in Perryville. County: 0 89 0 0 Engineering: MO 51 Route: Job No.: 9P3737 R/W: 1.55 MPO: N Length: 1,034 0 Construction: Fund Cat: Taking Care Of System AC-State: State: Local: 0 0 0 FFOS: Awd Date: Anticipated Fed Cat: STBG Sec Cat: Thin Lift Overlay Spring 22 Payments: 0 TIP#: Future Cost: 0 Estimate Total: 1,123 Let With: Drainage repairs 0.2 mile west of County Road 446 to County Road 446. County: Perry 75 Engineering: 124 0 0 0 RT A Route: 983499 R/W: 50 Job No.: Length: 0.37 MPO: N Construction: 1,436 AC-State: 1,248 Fund Cat: Taking Care Of System State: 312 Local: FFOS: 0 0 0 0 Sec Cat: **Systems Operations** Awd Date: Winter 22 Anticipated Fed Cat: STBG Payments: 0 Let With: TIP #: Future Cost: 0 Estimate Total: 1.685 Perry Pavement preservation treatment from Rte. 61 to end of state maintenance. County: 1 21 0 Engineering: Route: RT A 0 0 **9S3792** R/W: Job No.: 12.88 MPO: N Length: Construction: 303 65 Local: Fund Cat: Taking Care Of System AC-State: 261 State: FFOS: 0 0 0 Sec Cat: Preventive Maint Awd Date: 2024 Anticipated Fed Cat: STBG 0 Payments: TIP #: Let With: Future Cost: 0 Estimate Total:

^{*} Subject to the approval of the Transportation Improvement Program by the governing Metropolitan Planning Organization.





P.O. Box 270 Jefferson City, MO 65102

Construction contingency applied to construction cost in the year the project is awarded. Three percent project growth factor compounded annually is applied to right-of-way and construction costs in program years 2, 3, 4, and 5. STATE FISCAL YEAR PROJECT BUDGETING No inflation is applied to the Funding From Other Sources (FFOS) or Payments. 7/2021- 7/2022- 7/2023- 7/2024- 7/2025-Engineering includes PE costs, CE costs and R/W incidentals. 6/2022 6/2023 6/2024 Prior Prog. 6/2025 6/2026 County: Perry Pavement resurfacing from National Guard Drive to Rte. KK in Perryville. 2 2 2 10 57 Engineering: RT B Route: Job No.: 983821 R/W: 11.29 MPO: N Length: Construction: 0 906 Fund Cat: Taking Care Of System 194 AC-State: 785 State: Local: FFOS: 0 0 0 Sec Cat: Thin Lift Overlay Awd Date: 2026 Anticipated Fed Cat: STBG Payments: 0 TIP#: Let With: Future Cost: **0** Estimate Total: Perry Pavement resurfacing from Rte. 51 to Rte. A in Frohna. County: Engineering: 12 138 0 0 Route: RT C 9S3431 0 0 Job No.: 23.69 MPO: N Length: Construction: 1,661 0 Fund Cat: Taking Care Of System AC-State: 1,450 State: 361 Local FFOS: 0 Thin Lift Overlay Awd Date: 2023 Anticipated Fed Cat: STBG 0 Payments: TIP #: Let With: Future Cost: 0 Estimate Total: Perry Pavement preservation treatment from Rte. A to Rte. 61. County: 20 1 0 Engineering: RT C Route: 9S3793 Job No.: R/W: 0 0 12.10 MPO: N Length: 289 0 0 Construction: Fund Cat: Taking Care Of System AC-State: State: Local: 0 0 FFOS: 0 Awd Date: 2024 Anticipated Fed Cat: **STBG** Sec Cat: **Preventive Maint** Payments: 0 Future Cost: TIP#: 311 Let With: **0** Estimate Total: Bridge rehabilitation over Apple Creek. Project involves bridge N0877. County: Perry 5 Engineering: 15 22 49 RT K Route: 983671 R/W: Job No.: 0 0.20 MPO: N Length: Construction: 498 Fund Cat: Taking Care Of System Fed: 476 State: 119 Local: FFOS: 0 0 0 Sec Cat: Rehab And Reconst Awd Date: 2025 Anticipated Fed Cat: **NHPP** Payments: 0 TIP#: Let With: Future Cost: **0** Estimate Total: Perry Pavement preservation treatment from Rte. B to Rte. O. County: 1 10 0 Engineering: Route: RT K **9S3791** R/W: 0 0 Job No.: 5.70 MPO: N Length: Construction: 144 Fund Cat: Taking Care Of System AC-State: 125 State: 31 Local: FFOS: 0 0 0 Sec Cat: Preventive Maint Awd Date: 2024 Anticipated Fed Cat: STBG 0 Payments: TIP #: Let With: Future Cost: 0 Estimate Total:

^{*} Subject to the approval of the Transportation Improvement Program by the governing Metropolitan Planning Organization.





P.O. Box 270 Jefferson City, MO 65102

Construction contingency applied to construction cost in the year the project is awarded. Three percent project growth factor compounded annually is applied to right-of-way and construction costs in program years 2, 3, 4, and 5. STATE FISCAL YEAR PROJECT BUDGETING No inflation is applied to the Funding From Other Sources (FFOS) or Payments. 7/2021- 7/2022- 7/2023- 7/2024- 7/2025-Engineering includes PE costs, CE costs and R/W incidentals. 6/2022 6/2023 Prior Prog. 6/2024 6/2025 6/2026 County: Perry Bridge replacement over Saline Creek. Project involves bridge N0062. 32 50 51 138 Engineering: RT NN Route: Job No.: 983771 R/W: 2 0.20 MPO: N Length: Construction: 0 0 1,438 Fund Cat: Taking Care Of System Fed: **1.373** State: 343 Local: FFOS: 0 0 0 Sec Cat: Rehab And Reconst Awd Date: 2026 Anticipated Fed Cat: NHPP 0 Estimate Total: 1.710 Payments: 0 TIP#: Let With: Future Cost: Perry Pavement preservation treatment from Rte. 61 to Rte. C. County: Engineering: 1 12 0 Route: RT P 983799 0 0 Job No.: 6.67 MPO: N Length: Construction: 0 166 0 Fund Cat: Taking Care Of System AC-State: 145 State: 35 Local FFOS: Preventive Maint Awd Date: 2024 Anticipated Fed Cat: STBG 0 Payments: TIP #: Let With: Future Cost: 0 Estimate Total: Perry Bridge replacement over Saline Creek. Project involves bridge \$0734. County: **79** 25 50 146 Engineering: RT T Route: Job No.: **9S3670** R/W: 0 30 0 0.20 MPO: N Length: 0 1,662 Construction: Fund Cat: Taking Care Of System State: Local: 0 0 FFOS: 0 Awd Date: 2025 Anticipated Fed Cat: **NHPP** Sec Cat: Rehab And Reconst Payments: 0 Future Cost: TIP#: 0 Estimate Total: 1,992 Let With: Pavement preservation treatment from end of state maintenance to Rte. 49. County: Revnolds Engineering: 1 12 0 RT AA Route: **9S3786** R/W: Job No.: 6.90 MPO: N Length: Construction: 170 AC-State: Fund Cat: Taking Care Of System 148 State: 36 Local: FFOS: 0 0 Sec Cat: **Preventive Maint** Awd Date: 2024 Anticipated Fed Cat: **STBG** Payments: 0 TIP#: Let With: Future Cost: **0** Estimate Total: Revnolds Bridge replacement over Logan Creek. Project involves bridge S0851. County: 5 45 196 0 Engineering: Route: RT B 5 **9S3688** R/W: 0 Job No.: 0.20 MPO: N Length: Construction: 1,335 Fund Cat: Taking Care Of System Fed: **1.269** State: 317 Local: FFOS: 0 0 0 Anticipated Fed Cat: Sec Cat: Rehab And Reconst Awd Date: 2024 NHPP 0 Payments: TIP #: Let With: Future Cost: 0 Estimate Total: 1,586

^{*} Subject to the approval of the Transportation Improvement Program by the governing Metropolitan Planning Organization.





P.O. Box 270 Jefferson City, MO 65102

Construction contingency applied to construction cost in the year the project is awarded. Three percent project growth factor compounded annually is applied to right-of-way and construction costs in program years 2, 3, 4, and 5. STATE FISCAL YEAR PROJECT BUDGETING No inflation is applied to the Funding From Other Sources (FFOS) or Payments. 7/2021- 7/2022- 7/2023- 7/2024- 7/2025-Engineering includes PE costs, CE costs and R/W incidentals. 6/2022 **Prior Prog** 6/2023 6/2024 6/2025 6/2026 County: Revnolds Curve improvements from Rte. 21 to Rte. 49. 17 27 113 Engineering: RT K Route: Job No.: 983455 R/W: 12 21.74 MPO: N Length: Construction: 1.085 0 Fund Cat: Flexible & Other 991 AC-State: State: 246 Local: FFOS: A 0 0 0 Sec Cat: **Systems Operations** Awd Date: 2023 Anticipated Fed Cat: STBG 0 Estimate Total: 1,254 Payments: 0 TIP#: Let With: Future Cost: Revnolds Pavement resurfacing from Rte. KK to Rte. 72. County: Engineering: 29 0 0 Route: RT TT **9S3468** 0 Job No.: 3.68 MPO: N Length: Construction: 367 0 Fund Cat: Taking Care Of System AC-State: 318 State: Local FFOS: 0 Thin Lift Overlay Awd Date: 2023 Anticipated Fed Cat: STBG 0 Payments: TIP #: Let With: Future Cost: 0 Estimate Total: Ripley Bridge replacement over Mill Creek. Project involves bridge X0394. County: 102 0 26 0 Engineering: MO 142 Route: Job No.: 9P3749 R/W: 0 0.20 MPO: N Length: 700 0 Construction: Fund Cat: Taking Care Of System AC-State: State: Local: 0 FFOS: 0 0 Awd Date: 2023 Anticipated Fed Cat: **STBG Systems Operations** Sec Cat: Payments: 0 0 Future Cost: 836 TIP#: Let With: **0** Estimate Total: Bridge replacement over Drainage Ditch 2. Project involves bridge T0758. County: Ripley 2 2 18 Engineering: 62 MO 142 Route: 983685 R/W: Job No.: 0 8 0.20 MPO: N Length: Construction: 452 Fund Cat: Taking Care Of System Fed: 435 State: 109 Local: FFOS: 0 0 0 Sec Cat: Rehab And Reconst Awd Date: 2025 Anticipated Fed Cat: **NHPP** Payments: 0 0 TIP#: Let With: Future Cost: **0** Estimate Total: Ripley Pavement resurfacing from Rte. 21 south to Rte. JJ. County: 1 1 9 175 Engineering: Route: **US 160** 0 **9S3806** R/W: 0 Job No.: 9.13 MPO: N Length: Construction: 2,385 Fund Cat: Taking Care Of System AC-State: **2.058** State: 514 Local: FFOS: 0 0 0 2026 Anticipated Fed Cat: Sec Cat: Thin Lift Overlay Awd Date: STBG 0 Payments: TIP #: Let With: Future Cost: 0 Estimate Total: 2,572

^{*} Subject to the approval of the Transportation Improvement Program by the governing Metropolitan Planning Organization.



P.O. Box 270 Jefferson City, MO 65102

Construction contingency applied to construction cost in the year the project is awarded. Three percent project growth factor compounded annually is applied to right-of-way and construction costs in program years 2, 3, 4, and 5. STATE FISCAL YEAR PROJECT BUDGETING No inflation is applied to the Funding From Other Sources (FFOS) or Payments. 7/2021- 7/2022- 7/2023- 7/2024- 7/2025-Engineering includes PE costs, CE costs and R/W incidentals. 6/2022 6/2023 6/2024 Prior Prog. 6/2025 6/2026 County: Ripley Bridge replacement over Drainage Ditch No. 1. Project involves bridge P0676. 16 154 Engineering: RT W Route: Job No.: 983817 R/W: 0.20 MPO: N Length: Construction: 0 867 Fund Cat: Taking Care Of System 837 State: 209 Local: FFOS: 0 0 0 Sec Cat: Rehab And Reconst Awd Date: 2025 Anticipated Fed Cat: NHPP Payments: 0 TIP#: Let With: Future Cost: 0 Estimate Total: 1,046 Ripley Bridge replacement over Drainage Ditch 3. Project involves bridge P0677. County: Engineering: 1 5 164 Route: RT W **9S3848** 7 0 Job No.: 0.20 MPO: N Length: Construction: 0 867 Fund Cat: Taking Care Of System Fed: 837 State: 208 Local FFOS: Rehab And Reconst Awd Date: 2025 Anticipated Fed Cat: NHPP 0 Payments: TIP #: Let With: Future Cost: 0 Estimate Total: 1,045 Scott Bridge rehabilitation over Rte. 62. Project involves twin bridges A0938, County: 55 399 0 0 0 Engineering: IS 55 Route: Job No.: 913643 R/W: 5 0.25 MPO: N Length: 3,472 0 0 Construction: Fund Cat: Taking Care Of System State: Local: 0 0 FFOS: 0 Awd Date: Anticipated Fed Cat: NHFP Sec Cat: Rehab And Reconst Winter 22 Payments: 0 TIP#: Future Cost: 0 Estimate Total: 3,931 Let With: County: Scott Pavement resurfacing from Rte. 77 to Rte. Y. 143 Engineering: 1 10 10 10 **US 61** Route: 9S3777 Job No.: R/W: 0 11.03 MPO: N Length: Construction: 2,171 AC-State: 1,877 Fund Cat: Taking Care Of System 468 State: Local: FFOS: 0 0 0 Sec Cat: Thin Lift Overlay Awd Date: 2026 Anticipated Fed Cat: **STBG** Payments: 0 TIP#: Let With: 0 Estimate Total: 2.345 Future Cost: Scott Pavement resurfacing from Rte. 77 to Rte. 61. County: 2 2 2 8 59 Engineering: Route: RT A 9S3827 R/W: 0 Job No.: 9.02 MPO: N Length: Construction: 915 Fund Cat: Taking Care Of System AC-State: 791 State: 197 Local: FFOS: 0 0 0 Sec Cat: Thin Lift Overlay Awd Date: 2026 Anticipated Fed Cat: STBG 0 Payments: TIP#: Let With: Future Cost: 0 Estimate Total:

^{*} Subject to the approval of the Transportation Improvement Program by the governing Metropolitan Planning Organization.





P.O. Box 270 Jefferson City, MO 65102

Construction contingency applied to construction cost in the year the project is awarded. Three percent project growth factor compounded annually is applied to right-of-way and construction costs in program years 2, 3, 4, and 5. STATE FISCAL YEAR PROJECT BUDGETING No inflation is applied to the Funding From Other Sources (FFOS) or Payments. 7/2021- 7/2022- 7/2023- 7/2024- 7/2025-Engineering includes PE costs, CE costs and R/W incidentals. 6/2022 Prior Prog. 6/2023 6/2024 6/2025 6/2026 County: Scott Pavement resurfacing and add rumblestripes from Rte. ZZ to Rte. 114 near Sikeston. 27 169 Engineering: RT BB Route: Job No.: 983741 R/W: 99 3.87 MPO: N Length: Construction: 1.329 0 Fund Cat: Taking Care Of System AC-State: 1.299 State: **325** Local: FFOS: A 0 0 0 Sec Cat: Thin Lift Overlay Awd Date: 2023 Anticipated Fed Cat: STBG Payments: 0 TIP#: Let With: Future Cost: 0 Estimate Total: 1.62 Scott Bridge rehabilitation over St. Johns Drainage Ditch. Project involves bridge N0761. County: Engineering: 5 18 56 Route: RT C **9S3727** 7 Job No.: 0 0.23 MPO: N Length: Construction: 0 0 443 Fund Cat: Taking Care Of System 423 State: 107 Fed: Local FFOS: 0 0 Rehab And Reconst Awd Date: 2025 Anticipated Fed Cat: NHPP 0 0 Payments: TIP #: Let With: Future Cost: 0 Estimate Total: Scott Add intersection turn lanes at Ingram Road and County Road 473 near Sikeston. County: 49 0 0 Engineering: RT HH Route: Job No.: 9S3744 R/W: 0 0.34 MPO: N Length: 381 0 Construction: Fund Cat: Taking Care Of System AC-State: State: Local: 0 FFOS: 0 0 Awd Date: 2023 Anticipated Fed Cat: **STBG** Sec Cat: Rehab And Reconst Payments: 0 TIP#: Future Cost: Let With: **0** Estimate Total: County: Scott Pavement resurfacing from Rte. N near Scott City to Rte. AB. 10 Engineering: 13 0 0 0 RT K Route: 983464 Job No.: R/W: 1.32 MPO: N Length: Construction: 155 Fund Cat: Taking Care Of System AC-State: 135 State: 33 Local: FFOS: 0 0 0 Sec Cat: Thin Lift Overlay Awd Date: Winter 22 Anticipated Fed Cat: **STBG** Payments: 0 Let With: 9P3391 TIP #: Future Cost: **0** Estimate Total: Scott Upgrade pedestrian facilities to comply with the ADA Transition Plan between the West County: 62 0 0 0 Engineering: and East Outer Roads in Scott City. \$560,000 Statewide Transportation Alternatives Route: RT M 9S3063B R/W: Job No.: funds. 1 0.22 MPO: N Length: Construction: 881 Fund Cat: Taking Care Of System AC-State: 756 State: 188 Local: FFOS: 0 0 560 0 Sec Cat: Rehab And Reconst Awd Date: Winter 22 Anticipated Fed Cat: STBG 0 0 Payments: TIP #: Let With: Future Cost: 0 Estimate Total:

^{*} Subject to the approval of the Transportation Improvement Program by the governing Metropolitan Planning Organization.





P.O. Box 270 Jefferson City, MO 65102

Construction contingency applied to construction cost in the year the project is awarded. Three percent project growth factor compounded annually is applied to right-of-way and construction costs in program years 2, 3, 4, and 5. STATE FISCAL YEAR PROJECT BUDGETING No inflation is applied to the Funding From Other Sources (FFOS) or Payments. 7/2021- 7/2022- 7/2023- 7/2024- 7/2025-Engineering includes PE costs, CE costs and R/W incidentals. 6/2022 6/2023 6/2024 6/2025 Prior Prog. 6/2026 County: Scott Pavement resurfacing from Rte. A to I-55. 5 10 73 Engineering: RT M Route: Job No.: 983813 R/W: 7.46 MPO: N Length: Construction: 0 0 1,118 Fund Cat: Taking Care Of System AC-State: 966 State: **242** Local: FFOS: 0 0 0 Sec Cat: Thin Lift Overlay Awd Date: 2026 Anticipated Fed Cat: STBG Payments: 0 TIP#: Let With: Future Cost: 0 Estimate Total: 1,208 Scott Pavement resurfacing from Rte. E to Rte. D. County: Engineering: 2 2 5 52 Route: RT N **9S3811** Job No.: 10.09 MPO: N Length: 778 Construction: 0 Fund Cat: Taking Care Of System AC-State: 673 State: 167 Local FFOS: Thin Lift Overlay Awd Date: 2026 Anticipated Fed Cat: STBG 0 Payments: TIP #: Let With: Future Cost: 0 Estimate Total: Scott Bridge replacement over Drainage Ditch No. 1. Project involves bridge S0971. County: 19 102 5 0 Engineering: RT Z Route: Job No.: **9S3640** R/W: 6 0 0.21 MPO: N Length: 0 669 0 Construction: Fund Cat: Taking Care Of System State: Local: 0 0 FFOS: 0 Awd Date: 2024 Anticipated Fed Cat: NHPP Sec Cat: Rehab And Reconst Payments: TIP#: Future Cost: Let With: **0** Estimate Total: County: Scott Pavement resurfacing from Rte. 61 to Rte. 114. 2 Engineering: 87 0 0 RTZRoute: 9S3825 Job No.: R/W: 0 13.58 MPO: N Length: Construction: 1,007 AC-State: Fund Cat: Taking Care Of System 878 State: 218 Local: FFOS: 0 0 Sec Cat: Thin Lift Overlay Awd Date: 2023 Anticipated Fed Cat: **STBG** Payments: 0 TIP#: Let With: Future Cost: 0 Estimate Total: 1.096 Scott Pavement resurfacing and add rumblestripes from beginning of state maintenance to Rte. County: 23 79 0 0 Engineering: 61 near Sikeston. Rumblestripes only from Rte. BB to 0.5 miles west of Rte. 61. Route: RT ZZ 138 **9S3743** R/W: 0 Job No.: 4.34 MPO: N Length: Construction: 802 Fund Cat: Taking Care Of System AC-State: 833 State: 209 Local: FFOS: 0 0 0 0 Sec Cat: Thin Lift Overlay Awd Date: 2023 Anticipated Fed Cat: STBG 0 Payments: TIP #: Let With: Future Cost: 0 Estimate Total: 1,042

Apr-19-2021 Section 4 - 39 District Southeast Dollars in Thousands

^{*} Subject to the approval of the Transportation Improvement Program by the governing Metropolitan Planning Organization.





P.O. Box 270 Jefferson City, MO 65102

Construction contingency applied to construction cost in the year the project is awarded. Three percent project growth factor compounded annually is applied to right-of-way and construction costs in program years 2, 3, 4, and 5. STATE FISCAL YEAR PROJECT BUDGETING No inflation is applied to the Funding From Other Sources (FFOS) or Payments. 7/2021- 7/2022- 7/2023- 7/2024- 7/2025-Engineering includes PE costs, CE costs and R/W incidentals. 6/2022 6/2023 6/2024 6/2025 6/2026 **Prior Prog** Upgrade pedestrian facilities to comply with the ADA Transition Plan in Eminence, Shannon County: 58 96 0 Engineering: Winona, Ironton, Thayer, Mtn View, Houston, Lesterville, Raymondville, Mtn Grove, Route: MO 19 Mansfield, Norwood, Willow Springs and West Plains. \$1,080,000 Statewide R/W: Job No.: 9P3621 **Transportation Alternatives funds** Construction: 1,344 0 0 3.47 MPO: N Length: Fund Cat: Taking Care Of System Fed: **1,157** State: 289 Local: FFOS: 1.080 0 0 0 Sec Cat: N- Ada Trans Awd Date: Anticipated Fed Cat: **STBG** Spring 22 Payments: 0 TIP #: Let With: 0 Estimate Total: 1.504 Future Cost: Shannon Bridge replacement over Hurricane Creek. Project involves bridge K0358. County: Engineering: 1 53 217 0 Route: MO 19 9P3687 5 0 0 Job No.: 0.20 MPO: N Length: Construction: 0 0 1,456 0 Fund Cat: Taking Care Of System Fed: 1,385 State: 347 Local FFOS: 0 Anticipated Fed Cat: Rehab And Reconst Awd Date: 2024 NHPP 0 Payments: TIP #: Let With: Future Cost: 0 Estimate Total: 1.732 Shannon Pavement preservation treatment from Rte. 60 to Rte. 160. County: 2 39 2 0 Engineering: MO 19 Route: Job No.: 9P3785 R/W: 0 0 25.80 MPO: N Length: 588 0 0 Construction: Fund Cat: Taking Care Of System AC-State: State: Local: 0 0 0 FFOS: Awd Date: 2024 Anticipated Fed Cat: **STBG** Sec Cat: **Preventive Maint** Payments: 0 Future Cost: TIP#: Let With: 631 **0** Estimate Total: Bridge replacement over Spring Valley. Project involves bridge J0420. County: Shannon 772 Engineering: 10 12 353 MO 19 Route: 9P3814 481 Job No.: R/W: 0 0.26 MPO: N Length: Construction: 6,589 Fund Cat: Taking Care Of System Fed: **6,577** State: 1,644 Local: FFOS: 0 0 0 Sec Cat: Rehab And Reconst Awd Date: 2026 Anticipated Fed Cat: **NHPP** Payments: 0 TIP#: Let With: Future Cost: **0** Estimate Total: **8.22**1 St. François Pavement resurfacing and roadway improvements from Rte. 67 in Farmington to Rte. 21. County: 51 122 462 0 0 Engineering: Route: MO 221 **9S3610** R/W: 218 0 Job No.: 16.19 MPO: N Length: Construction: 4.277 Fund Cat: Taking Care Of System AC-State: 4.064 State: 1.015 Local: FFOS: 0 0 0 0 Sec Cat: Thin Lift Overlay Awd Date: 2023 Anticipated Fed Cat: STBG 0 Payments: TIP #: Let With: Future Cost: 0 Estimate Total: 5,130

^{*} Subject to the approval of the Transportation Improvement Program by the governing Metropolitan Planning Organization.



Fund Cat: Taking Care Of System

St. François

Fund Cat: Taking Care Of System

Thin Lift Overlay

MO 32

9P3852

13.91

Thin Lift Overlay

Sec Cat:

TIP#:

County:

Job No.:

Length:

Sec Cat:

TIP #:

Route:

2022-2026 Highway and Bridge Construction Schedule

Fed: 4,427

AC-State: **1.773**

Anticipated Fed Cat:

Future Cost:

Anticipated Fed Cat:

Future Cost:

Pavement resurfacing from High Street in Bismark to the south intersection of Bus. 32.

P.O. Box 270 Jefferson City, MO 65102

Construction contingency applied to construction cost in the year the project is awarded. Three percent project growth factor compounded annually is applied to right-of-way and construction costs in program years 2, 3, 4, and 5. STATE FISCAL YEAR PROJECT BUDGETING No inflation is applied to the Funding From Other Sources (FFOS) or Payments. 7/2021- 7/2022- 7/2023- 7/2024- 7/2025-Engineering includes PE costs, CE costs and R/W incidentals. 6/2022 6/2023 6/2024 6/2025 Prior Prog. 6/2026 County: St. Francois Box culvert replacement over Brewers Creek Project involves Bridge Y0935 3 20 Engineering: MO 221 Route: Job No.: 983853 R/W: Length: 0.08 MPO: N Construction: 0 0 497 Fund Cat: Taking Care Of System State: 118 Local: FFOS: 0 0 0 Sec Cat: Rehab And Reconst Awd Date: 2026 Anticipated Fed Cat: NHPP Payments: 0 TIP#: Let With: Future Cost: 0 Estimate Total: St. Francois Upgrade pedestrian facilities to comply with the ADA Transition Plan at various locations County: Engineering: 139 0 0 0 Route: MO 32 in Bismarck, Bell City, Bonne Terre, Poplar Bluff, Marquand, Steele and Holland. 9P3622 \$987,000 Statewide Transportation Alternatives funds. Job No.: 2.05 MPO: N Length: Construction: 1,234 0 Fund Cat: Taking Care Of System Fed: 1,103 State: 276 Local FFOS: 987 Sec Cat: N- Ada Trans Awd Date: Spring 22 Anticipated Fed Cat: **STBG** 0 0 Payments: TIP #: Let With: Future Cost: 0 Estimate Total: 1.381 St. François Pavement resurfacing from Maple Valley Drive to 1.3 miles east of Rte. OO in County: 0 5 116 0 Engineering: MO 32 Farmington and on Rte. D from Rte. EE to Rte. 32 in Farmington. Route: Job No.: 9P3644 R/W: 0 4.12 MPO: N Length: 1,329 0 Construction: Fund Cat: Taking Care Of System Fed: 1.160 State: Local: 0 FFOS: 0 0 Awd Date: 2023 Anticipated Fed Cat: NHPP Sec Cat: Thin Lift Overlay Payments: Let With: 9P3392, 9P3650 **Future Cost:** TIP#: 0 Estimate Total: 1,456 Payement resurfacing from 1.3 miles east of Rte. OO near Farmington to 0.3 mile east of County: St. Francois Engineering: 58 633 0 0 MO 32 I-55 and add left turn lane at I-55 intersection. Route: 9P3650 Job No.: R/W: 19.81 MPO: N Length: Construction: 4,844

State: 1,108

State:

443

Local:

NHPP

Local:

STBG

0 Estimate Total: 2,216

0 Estimate Total: 5.53

FFOS:

R/W:

FFOS:

Payments:

Payments:

Engineering:

Construction:

2026

2023

Awd Date:

Awd Date:

Let With: 9P3392, 9P3644

MPO: N

Let With:

0

0

10

0

0

148

2,055

0

0

1

0

0

0

0

1

0

0

^{*} Subject to the approval of the Transportation Improvement Program by the governing Metropolitan Planning Organization.



P.O. Box 270 Jefferson City, MO 65102

Construction contingency applied to construction cost in the year the project is awarded. Three percent project growth factor compounded annually is applied to right-of-way and construction costs in program years 2, 3, 4, and 5. STATE FISCAL YEAR PROJECT BUDGETING No inflation is applied to the Funding From Other Sources (FFOS) or Payments. 7/2021- 7/2022- 7/2023- 7/2024- 7/2025-Engineering includes PE costs, CE costs and R/W incidentals. 6/2022 6/2023 6/2024 6/2025 6/2026 Prior Prog. County: St. Francois Pavement resurfacing from Washington County line to 0.2 mile east of Rte. 67 in Bonne Engineering: 87 0 MO 47 Route: Job No.: **9S3482** R/W: Length: 7.25 MPO: N Construction: 911 0 0 Fund Cat: Taking Care Of System AC-State: 798 State: 200 Local: FFOS: 0 0 0 Sec Cat: Thin Lift Overlay Awd Date: Winter 22 Anticipated Fed Cat: STBG Payments: 0 TIP#: Let With: Future Cost: 0 Estimate Total: 1,001 St. Francois Pavement resurfacing from Rte. 221 in Farmington to 0.5 mile south of Rte. 72 near County: Engineering: 145 436 0 0 0 Route: **US 67** Fredericktown. 9P3435 Job No.: 16.82 MPO: N Length: Construction: 4,752 0 Fund Cat: Taking Care Of System Fed: 4,151 State: 1,037 Local FFOS: 0 Thin Lift Overlay Awd Date: Winter 22 Anticipated Fed Cat: NHPP 0 Payments: TIP #: Let With: 9P3564 Future Cost: 0 Estimate Total: 5.333 St. Francois Bridge rehabilitation over Union Pacific Railroad. Project involves bridge L0666. County: 0 19 50 0 Engineering: **US 67** Route: Job No.: 9P3547 R/W: 19 0 0.07 Length: 504 0 0 Construction: Fund Cat: Taking Care Of System 0 FFOS: 0 0 Awd Date: 2023 Anticipated Fed Cat: NHPP Sec Cat: Rehab And Reconst Payments: 0 TIP#: **Future Cost:** Let With: **0** Estimate Total: County: St. Francois Install J-turn at Rte. H. 30 70 Engineering: 0 0 0 **US 67** Route: 9P3598 R/W: Job No.: Length: 0.77 MPO: N Construction: 954 Fed: 921 State: 103 Fund Cat: Safety Local: FFOS: 0 0 0 0 Sec Cat: Safety Awd Date: Winter 22 Anticipated Fed Cat: Safety Payments: 0 0 TIP#: Let With: Future Cost: 0 Estimate Total: 1.054 St. François Pavement resurfacing from Rte 8. to Main Street through Park Hills. County: 1 1 1 19 Engineering: Route: **BU 67** 9S3851 R/W: 0 Job No.: 0.91 MPO: N Length: Construction: 281 Fund Cat: Taking Care Of System AC-State: 245 State: 59 Local: FFOS: 0 0 0 2026 Sec Cat: Thin Lift Overlay Awd Date: Anticipated Fed Cat: STBG 0 Payments: TIP #: Let With: Future Cost: 0 Estimate Total:

^{*} Subject to the approval of the Transportation Improvement Program by the governing Metropolitan Planning Organization.





P.O. Box 270 Jefferson City, MO 65102

Construction contingency applied to construction cost in the year the project is awarded. Three percent project growth factor compounded annually is applied to right-of-way and construction costs in program years 2, 3, 4, and 5. STATE FISCAL YEAR PROJECT BUDGETING No inflation is applied to the Funding From Other Sources (FFOS) or Payments. 7/2021- 7/2022- 7/2023- 7/2024- 7/2025-Engineering includes PE costs, CE costs and R/W incidentals. 6/2022 **Prior Prog** 6/2023 6/2024 6/2025 6/2026 County: St. Francois Add intersection turn lanes and upgrade signals at State Street in Desloge. 200 62 143 Engineering: **MO8** Route: Job No.: 9P3448 R/W: 173 Length: 0.15 MPO: N Construction: 1,239 0 Fund Cat: Flexible & Other Fed: 1.293 State: 324 Local: FFOS: A 0 0 0 Sec Cat: **Systems Operations** Awd Date: 2023 Anticipated Fed Cat: NHPP 0 Estimate Total: 1.81 Payments: 0 TIP#: Let With: Future Cost: St. Francois Pavement preservation treatment from Rte. M to Rte. 32. County: Engineering: 1 12 0 Route: RT BB 9S3789 0 0 Job No.: 6.38 MPO: N Length: Construction: 0 163 0 Fund Cat: Taking Care Of System AC-State: 142 State: 35 Local FFOS: Preventive Maint Awd Date: 2024 Anticipated Fed Cat: STBG 0 Payments: TIP #: Let With: Future Cost: 0 Estimate Total: St. Francois Pavement preservation treatment from Rte. D to Rte. 32. County: 20 1 0 Engineering: RT C Route: **9S3788** Job No.: R/W: 0 0 12.80 MPO: N Length: 300 0 0 Construction: Fund Cat: Taking Care Of System AC-State: State: Local: 0 0 FFOS: 0 Awd Date: 2024 Anticipated Fed Cat: **STBG** Sec Cat: **Preventive Maint** Payments: TIP#: Let With: Future Cost: **0** Estimate Total: Pavement resurfacing from Rte. Y to Rte. EE in Farmington. County: St. Francois 3 Engineering: 122 0 0 RT D Route: **9S3478** R/W: Job No.: 0 12.70 MPO: N Length: Construction: 1,352 AC-State: 1,182 Fund Cat: Taking Care Of System 295 State: Local: FFOS: 0 0 Sec Cat: Thin Lift Overlay Awd Date: 2023 Anticipated Fed Cat: STBG Payments: 0 TIP#: Let With: Future Cost: 0 Estimate Total: 1.483 St. François Pavement preservation treatment from Rte. OO to Rte. WW. County: 1 19 0 Engineering: Route: RT F **9S3797** R/W: 0 0 Job No.: 11.88 MPO: N Length: Construction: 280 Fund Cat: Taking Care Of System AC-State: 241 State: 60 Local: FFOS: 0 0 0 2024 Sec Cat: Preventive Maint Awd Date: Anticipated Fed Cat: STBG 0 Payments: TIP #: Let With: Future Cost: 0 Estimate Total:

^{*} Subject to the approval of the Transportation Improvement Program by the governing Metropolitan Planning Organization.





P.O. Box 270 Jefferson City, MO 65102

Dollars in Thousands

Construction contingency applied to construction cost in the year the project is awarded. Three percent project growth factor compounded annually is applied to right-of-way and construction costs in program years 2, 3, 4, and 5. STATE FISCAL YEAR PROJECT BUDGETING No inflation is applied to the Funding From Other Sources (FFOS) or Payments. 7/2021- 7/2022- 7/2023- 7/2024- 7/2025-Engineering includes PE costs, CE costs and R/W incidentals. 6/2022 6/2023 6/2024 6/2025 6/2026 Prior Prog. County: St. Francois Pavement preservation treatment from Rte. N to Rte. 221. Engineering: RT NN Route: Job No.: 983787 R/W: Length: 4.30 MPO: N Construction: 0 112 0 Fund Cat: Taking Care Of System AC-State: 99 State: 23 Local: FFOS: 0 0 0 Sec Cat: **Preventive Maint** Awd Date: 2024 Anticipated Fed Cat: STBG Payments: 0 TIP#: Let With: Future Cost: 0 Estimate Total: St. Francois Pavement resurfacing from 0.1 mile south of Rte. 32 in Farmington to Rte. 72 County: Engineering: 5 243 0 RT OO Route: Fredericktown. **9S3490** 0 0 0 Job No.: 16.76 MPO: N Length: Construction: 0 2,774 0 Fund Cat: Taking Care Of System AC-State: 2,418 State: 605 Local FFOS: 0 Thin Lift Overlay Awd Date: 2024 Anticipated Fed Cat: STBG 0 Payments: TIP #: Let With: Future Cost: 0 Estimate Total: 3.025 Ste. Genevieve Pavement resurfacing from I-55 to Gerard Street in Ste. Genevieve. County: 30 0 88 0 Engineering: MO 32 Route: 9P3392 Job No.: R/W: 0 5.23 MPO: N Length: 1,093 0 Construction: Fund Cat: Taking Care Of System AC-State: State: Local: 0 FFOS: 0 0 Awd Date: 2023 Anticipated Fed Cat: STBG Sec Cat: Thin Lift Overlay Payments: 0 **Future Cost:** TIP#: Let With: 9P3650, 9P3644 0 Estimate Total: 1,220 Payement resurfacing on northbound lanes from Rte. T to 0.4 mile south of Rte. M and on County: Ste. Genevieve 150 0 Engineering: 466 0 0 IS 55 southbound lanes from 0.4 mile south of Rte. M to Rte. 51. Route: 913601 R/W: Job No.: 13.58 MPO: N Length: Construction: 6,409 Fund Cat: Taking Care Of System Fed: 5,500 State: 1,375 Local: FFOS: 0 0 Sec Cat: Thin Lift Overlay Awd Date: Fall 21 Anticipated Fed Cat: **NHPP** Payments: 0 TIP#: Let With: Future Cost: 0 Estimate Total: 7.025 Ste. Genevieve Job Order Contracting for asphalt pavement repair from the Jefferson County line to the County: 23 0 0 0 Engineering: Arkansas State line and all of I-57 and all of I-155. Route: IS 55 0 913618 R/W: Job No.: 198.09 MPO: Y Length: Construction: 250 Fund Cat: Taking Care Of System AC-State: 245 State: 28 Local: FFOS: 0 0 0 0 Sec Cat: Preventive Maint Awd Date: Spring 22 Anticipated Fed Cat: NHPP 0 Payments: TIP #: Let With: Future Cost: 0 Estimate Total:

^{*} Subject to the approval of the Transportation Improvement Program by the governing Metropolitan Planning Organization.





P.O. Box 270 Jefferson City, MO 65102

Construction contingency applied to construction cost in the year the project is awarded. Three percent project growth factor compounded annually is applied to right-of-way and construction costs in program years 2, 3, 4, and 5. STATE FISCAL YEAR PROJECT BUDGETING No inflation is applied to the Funding From Other Sources (FFOS) or Payments. 7/2021- 7/2022- 7/2023- 7/2024- 7/2025-Engineering includes PE costs, CE costs and R/W incidentals. 6/2022 6/2023 6/2024 6/2025 6/2026 Prior Prog. County: Ste. Genevieve Job Order Contracting for concrete pavement repair from the Jefferson County line to Engineering: 23 0 IS 55 the Arkansas State line and all of I-57 and all of I-155. Route: Job No.: 913619 R/W: Length: 198.10 MPO: Y Construction: 250 0 0 Fund Cat: Taking Care Of System AC-State: 245 State: 28 Local: FFOS: 0 0 0 Sec Cat: **Preventive Maint** Awd Date: Spring 22 Anticipated Fed Cat: NHPP Payments: 0 TIP #: Let With: **0** Estimate Total: Future Cost: Ste. Genevieve Job Order Contracting for concrete pavement repair from the Jefferson County line to County: Engineering: 1 27 0 0 Route: IS 55 the Arkansas State line and all of I-57 and all of I-155. 913828 0 Job No.: 198.09 MPO: Y Length: Construction: 258 0 Fund Cat: Taking Care Of System AC-State: 257 State: 29 Local FFOS: 0 Sec Cat: Preventive Maint Awd Date: 2023 Anticipated Fed Cat: NHPP 0 Payments: TIP #: Let With: Future Cost: 0 Estimate Total: Ste. Genevieve Job Order Contracting for asphalt pavement repair from the Jefferson County line to the County: 0 27 0 Engineering: IS 55 Arkansas State line and all of I-57 and all of I-155. Route: Job No.: 913829 R/W: 0 198.09 MPO: Y Length: 258 0 Construction: Fund Cat: Taking Care Of System AC-State: State: Local: 0 0 FFOS: 0 Awd Date: 2023 Anticipated Fed Cat: NHPP Sec Cat: **Preventive Maint** Payments: 0 **Future Cost:** 286 TIP#: Let With: **0** Estimate Total: Job Order Contracting for concrete payement repair from the Jefferson County line to County: Ste. Genevieve Engineering: 1 26 0 IS 55 the Arkansas State line and all of I-57 and all of I-155. Route: 913830 R/W: 0 Job No.: 0 Length: 198.09 MPO: Y Construction: 265 AC-State: Fund Cat: Taking Care Of System 263 30 State: Local: FFOS: 0 0 Sec Cat: **Preventive Maint** Awd Date: 2024 Anticipated Fed Cat: **NHPP** Payments: 0 TIP#: Let With: Future Cost: **0** Estimate Total: Ste. Genevieve Job Order Contracting for asphalt pavement repair from the Jefferson County line to the County: 1 26 0 Engineering: Arkansas State line and all of I-57 and all of I-155. Route: IS 55 0 913831 R/W: 0 Job No.: 198.09 MPO: Y Length: Construction: 265 Fund Cat: Taking Care Of System AC-State: 263 State: 30 Local: FFOS: 0 0 0 Sec Cat: Preventive Maint Awd Date: 2024 Anticipated Fed Cat: NHPP 0 Payments: TIP #: Let With: Future Cost: 0 Estimate Total:

^{*} Subject to the approval of the Transportation Improvement Program by the governing Metropolitan Planning Organization.





P.O. Box 270 Jefferson City, MO 65102

Construction contingency applied to construction cost in the year the project is awarded. Three percent project growth factor compounded annually is applied to right-of-way and construction costs in program years 2, 3, 4, and 5. STATE FISCAL YEAR PROJECT BUDGETING No inflation is applied to the Funding From Other Sources (FFOS) or Payments. 7/2021- 7/2022- 7/2023- 7/2024- 7/2025-Engineering includes PE costs, CE costs and R/W incidentals. 6/2022 Prior Prog. 6/2023 6/2024 6/2025 6/2026 County: Ste. Genevieve Adding turn lane at intersection at Industrial River Road. 21 40 Engineering: US 61 Route: Job No.: 9P3739 R/W: 27 Length: 0.20 MPO: N Construction: 377 0 Fund Cat: Taking Care Of System 92 AC-State: 373 State: Local: FFOS: 0 0 0 0 Sec Cat: Thin Lift Overlay Awd Date: Fall 22 Anticipated Fed Cat: STBG Future Cost: Payments: 0 TIP#: Let With: **0** Estimate Total: Ste. Genevieve Pavement resurfacing from Rte. 32 to Rte. WW. County: Engineering: 5 8 109 0 Route: RT B 983698 0 0 Job No.: 13.73 MPO: N Length: Construction: 0 1,469 0 Fund Cat: Taking Care Of System AC-State: 1,272 State: 319 Local FFOS: 0 Anticipated Fed Cat: Thin Lift Overlay Awd Date: 2024 STBG 0 Payments: TIP #: Let With: Future Cost: 0 Estimate Total: Ste. Genevieve Add rumblestripes from Rte. 61 to Rte. N. Upgrade pedestrian facilities to comply with County: 0 148 0 0 Engineering: RT M the ADA Transition Plan in the City of Ste. Genevieve, \$131,000 Statewide Transportation Route: Job No.: **9S3449** Alternatives funds. R/W: 5 7.41 Length: MPO: N 1,100 0 Construction: Fund Cat: Safety State: 126 Local: 0 0 FFOS: 131 0 Anticipated Fed Cat: Sec Cat: Awd Date: Winter 22 Safety Safety 0 Payments: 0 TIP#: Let With: Future Cost: 0 Estimate Total: 1,256 County: Ste. Genevieve Pavement preservation treatment from Rte. 61 to Rte. J. Engineering: 1 1 12 0 RT M Route: **9S3790** Job No.: R/W: 7.13 MPO: N Length: Construction: 177 AC-State: Fund Cat: Taking Care Of System 154 State: 37 Local: FFOS: 0 0 Sec Cat: **Preventive Maint** Awd Date: 2024 Anticipated Fed Cat: **STBG** Payments: 0 0 TIP#: Let With: **0** Estimate Total: Future Cost: Ste. Genevieve Pavement resurfacing from Rte. 61 to Rte. 32. County: 1 3 43 Engineering: Route: RT O 0 983699 R/W: 0 0 Job No.: 6.20 MPO: N Length: Construction: 591 Fund Cat: Taking Care Of System AC-State: 512 State: 127 Local: FFOS: 0 0 0 Sec Cat: Thin Lift Overlay Awd Date: 2025 Anticipated Fed Cat: STBG 0 Payments: TIP #: Let With: Future Cost: 0 Estimate Total:

^{*} Subject to the approval of the Transportation Improvement Program by the governing Metropolitan Planning Organization.





P.O. Box 270 Jefferson City, MO 65102

Construction contingency applied to construction cost in the year the project is awarded. Three percent project growth factor compounded annually is applied to right-of-way and construction costs in program years 2, 3, 4, and 5. STATE FISCAL YEAR PROJECT BUDGETING No inflation is applied to the Funding From Other Sources (FFOS) or Payments. 7/2021- 7/2022- 7/2023- 7/2024- 7/2025-Engineering includes PE costs, CE costs and R/W incidentals. 6/2022 6/2023 6/2024 6/2025 6/2026 Prior Prog. County: Stoddard Bridge improvements over Drainage Ditch 5 and Little River Drainage Ditch. Project Engineering: 10 69 272 MO 114 involves bridges J0740 and F0565. Route: Job No.: 983725 R/W: 0 15 Length: 0.46 MPO: N Construction: 0 0 1,908 Fund Cat: Taking Care Of System Fed: 1.820 State: 455 Local: FFOS: 0 A 0 Sec Cat: Rehab And Reconst Awd Date: 2025 Anticipated Fed Cat: NHPP Payments: 0 TIP#: Let With: Future Cost: 0 Estimate Total: 2,27 Stoddard Bridge replacement over Dexter Creek. Project involves bridge K0031. County: Engineering: 10 44 231 Route: MO 114 **9S3726** 0 32 Job No.: 0.23 MPO: N Length: Construction: 0 0 1,583 Fund Cat: Taking Care Of System Fed: 1,521 State: 380 Local FFOS: 0 0 NHPP Rehab And Reconst Awd Date: 2025 Anticipated Fed Cat: 0 Payments: TIP #: Let With: Future Cost: 0 Estimate Total: 1.901 Stoddard Bridge replacement over Union Pacific Railroad. Project involves bridge K0032. County: 50 144 10 50 Engineering: MO 114 Route: **9S3775** Job No.: R/W: 0 0.20 MPO: N Length: 1,270 0 Construction: Fund Cat: Taking Care Of System State: Local: 0 0 FFOS: 0 Awd Date: 2025 Anticipated Fed Cat: NHPP Sec Cat: Rehab And Reconst Payments: 0 TIP#: Future Cost: 0 Estimate Total: 1,524 Let With: County: Stoddard Pavement improvements from Rte. Z to Bus. 25. 3 Engineering: 5 55 0 MO 25 Route: 9P3674 R/W: 0 Job No.: 0 Length: 5.30 MPO: N Construction: 766 AC-State: Fund Cat: Taking Care Of System 663 State: 166 Local: FFOS: 0 0 Sec Cat: Thin Lift Overlay Awd Date: 2024 Anticipated Fed Cat: **STBG** Payments: 0 TIP#: Let With: Future Cost: **0** Estimate Total: Stoddard Pavement resurfacing on the eastbound lanes from 2 miles east of Rte. 51 to Rte. F and County: 15 178 0 0 Engineering: Route: **US 60** shoulder resurfacing at various locations from Rte. DD to west of Rte. F. 0 9P3702 R/W: 0 Job No.: 6.28 MPO: N Length: Construction: 2.357 Fund Cat: Taking Care Of System AC-State: 2.041 State: 509 Local: FFOS: 0 0 0 Sec Cat: Thin Lift Overlay Awd Date: Fall 22 Anticipated Fed Cat: STBG 0 Payments: TIP #: Let With: Future Cost: 0 Estimate Total: 2,550

^{*} Subject to the approval of the Transportation Improvement Program by the governing Metropolitan Planning Organization.





P.O. Box 270 Jefferson City, MO 65102

Dollars in Thousands

Construction contingency applied to construction cost in the year the project is awarded. Three percent project growth factor compounded annually is applied to right-of-way and construction costs in program years 2, 3, 4, and 5. STATE FISCAL YEAR PROJECT BUDGETING No inflation is applied to the Funding From Other Sources (FFOS) or Payments. 7/2021- 7/2022- 7/2023- 7/2024- 7/2025-Engineering includes PE costs, CE costs and R/W incidentals. 6/2022 6/2023 6/2024 6/2025 6/2026 Prior Prog. County: Stoddard Shoulder resurfacing from County Road 531 to Rte. 60/61 interchange. 5 75 Engineering: **US 60** Route: Job No.: 9P3703 R/W: 7.05 MPO: N Length: Construction: 0 1,080 0 Fund Cat: Taking Care Of System 932 AC-State: State: 233 Local: FFOS: 0 A 0 Sec Cat: Thin Lift Overlay Awd Date: 2024 Anticipated Fed Cat: STBG Let With: 9P3681 0 Estimate Total: 1,165 Payments: 0 TIP #: Future Cost: Stoddard Pavement resurfacing from Rte. P to Rte. 61. County: Engineering: 10 3 118 0 0 Route: MO 91 **9S3525** 0 Job No.: 9.65 MPO: N Length: Construction: 1.318 Fund Cat: Taking Care Of System AC-State: 1,150 State: 289 Local FFOS: 0 Thin Lift Overlay Awd Date: 2023 Anticipated Fed Cat: STBG 0 Payments: TIP #: Let With: Future Cost: 0 Estimate Total: Stoddard Pavement resurfacing from Rte. 25 to Rte. P. County: 2 2 2 5 Engineering: MO 91 Route: 9S3824 Job No.: R/W: 6.59 MPO: N Length: 656 0 Construction: Fund Cat: Taking Care Of System AC-State: State: Local: 0 0 FFOS: 0 Awd Date: 2026 Anticipated Fed Cat: **STBG** Sec Cat: Thin Lift Overlay Payments: 0 709 TIP#: Future Cost: Let With: **0** Estimate Total: County: Stoddard Pavement resurfacing from Rte. 25 to Rte. Y. 10 3 Engineering: 71 0 0 RT AB Route: **9S3526** R/W: Job No.: 0 11.60 MPO: N Length: Construction: 908 Fund Cat: Taking Care Of System AC-State: 785 197 State: Local: FFOS: 0 0 Sec Cat: Thin Lift Overlay Awd Date: Fall 22 Anticipated Fed Cat: STBG Payments: 0 TIP#: Let With: 0 Estimate Total: Future Cost: Stoddard Pavement resurfacing from Rte. K to Rte. 25 in Aquilla. County: 3 64 0 Engineering: Route: RT M **9S3485** R/W: 0 0 Job No.: 9.35 MPO: N Length: Construction: 774 Fund Cat: Taking Care Of System AC-State: 673 State: 169 Local: FFOS: 0 0 0 2024 Sec Cat: Thin Lift Overlay Awd Date: Anticipated Fed Cat: STBG 0 Payments: TIP #: Let With: Future Cost: 0 Estimate Total:

^{*} Subject to the approval of the Transportation Improvement Program by the governing Metropolitan Planning Organization.





P.O. Box 270 Jefferson City, MO 65102

Construction contingency applied to construction cost in the year the project is awarded. Three percent project growth factor compounded annually is applied to right-of-way and construction costs in program years 2, 3, 4, and 5. STATE FISCAL YEAR PROJECT BUDGETING No inflation is applied to the Funding From Other Sources (FFOS) or Payments. 7/2021- 7/2022-7/2023- 7/2024- 7/2025-Engineering includes PE costs, CE costs and R/W incidentals. 6/2022 Prior Prog. 6/2023 6/2024 6/2025 6/2026 County: Stoddard Bridge replacement over Drainage Ditch 35. Project involves bridge R0185. 14 54 Engineering: RT P Route: Job No.: 983642 R/W: Length: 0.22 MPO: N Construction: 0 485 0 Fund Cat: Taking Care Of System State: 113 Local: FFOS: 0 0 0 Sec Cat: Rehab And Reconst Awd Date: 2024 Anticipated Fed Cat: NHPP Payments: 0 TIP#: Let With: Future Cost: 0 Estimate Total: Stoddard Pavement resurfacing from Rte. 51 near Puxico to Rte. 60. Resurfacing and rumblestripes County: 59 Engineering: 282 0 0 0 Route: RT T from Rte. D to Rte. 60. **9S3363** R/W: Job No.: 19.55 MPO: N Length: Construction: 4,024 0 Fund Cat: Taking Care Of System AC-State: 3,445 State: 861 Local FFOS: Thin Lift Overlay Awd Date: Winter 22 Anticipated Fed Cat: **STBG** 0 Payments: TIP #: Let With: Future Cost: 0 Estimate Total: Stoddard Bridge rehabilitation over Drainage Ditch 26. Project involves bridge N0433. County: 35 0 62 0 0 Engineering: RT WW Route: Job No.: 9S3396 R/W: 8 0.05 Length: 510 0 Construction: Fund Cat: Taking Care Of System 0 0 0 FFOS: 0 Awd Date: Anticipated Fed Cat: NHPP Sec Cat: Rehab And Reconst Spring 22 Payments: 0 TIP#: Let With: **0** Estimate Total: County: Texas Pavement resurfacing from Rte. 17 to Bus. 60 144 Engineering: 1 12 0 MO 137 Route: 983693 R/W: Job No.: 0 23.97 MPO: N Length: Construction: 1,892 AC-State: 1,641 Fund Cat: Taking Care Of System 408 State: Local: FFOS: 0 0 Sec Cat: Thin Lift Overlay Awd Date: 2024 Anticipated Fed Cat: **STBG** Payments: 0 TIP#: Let With: 0 Estimate Total: 2.049 Future Cost: Texas Pavement resurfacing from Rte. 38 to Rte. 63. County: 11 7 86 0 0 Engineering: Route: MO 17 9P3604 R/W: 0 Job No.: 7.67 MPO: N Length: Construction: 1.080 Fund Cat: Taking Care Of System AC-State: 939 State: 234 Local: FFOS: 0 0 0 Sec Cat: Thin Lift Overlay Awd Date: 2023 Anticipated Fed Cat: STBG 0 Payments: TIP#: Let With: Future Cost: 0 Estimate Total: 1,184

^{*} Subject to the approval of the Transportation Improvement Program by the governing Metropolitan Planning Organization.





P.O. Box 270 Jefferson City, MO 65102

Construction contingency applied to construction cost in the year the project is awarded. Three percent project growth factor compounded annually is applied to right-of-way and construction costs in program years 2, 3, 4, and 5. STATE FISCAL YEAR PROJECT BUDGETING No inflation is applied to the Funding From Other Sources (FFOS) or Payments. 7/2021- 7/2022- 7/2023- 7/2024- 7/2025-Engineering includes PE costs, CE costs and R/W incidentals. 6/2022 6/2023 Prior Prog. 6/2024 6/2025 6/2026 County: Texas Pavement resurfacing from Rte. 32 to Rte. 38. 14 91 Engineering: **MO 17** Route: Job No.: 9P3607 R/W: 14.88 MPO: N Length: Construction: 1,151 0 Fund Cat: Taking Care Of System AC-State: 1.000 State: 250 Local: FFOS: 0 0 0 Sec Cat: Thin Lift Overlay Awd Date: 2023 Anticipated Fed Cat: STBG Payments: 0 TIP #: Let With: Future Cost: 0 Estimate Total: 1,264 Texas Bridge rehabilitation over Roubidoux Creek. Project involves bridge L0713. County: Engineering: 2 2 49 199 Route: MO 17 9P3690 0 5 Job No.: 0.20 MPO: N Length: Construction: 0 1.394 Fund Cat: Taking Care Of System Fed: 1,321 State: 330 Local FFOS: 0 Rehab And Reconst Awd Date: 2025 Anticipated Fed Cat: NHPP 0 Payments: TIP #: Let With: Future Cost: 0 Estimate Total: 1.651 Texas Add turn lanes from Cherry Street to Rte. 60 in Cabool. County: 0 0 52 0 Engineering: MO 181 Route: **9S3742** Job No.: R/W: 0.44 MPO: N Length: 621 0 Construction: Fund Cat: Taking Care Of System AC-State: State: Local: 0 0 0 FFOS: 0 Awd Date: Anticipated Fed Cat: STBG **Systems Operations** Winter 22 Sec Cat: Payments: TIP#: Future Cost: Let With: **0** Estimate Total: County: Texas Pavement resurfacing from Rte. CC to Rte. 32. 3 60 Engineering: 226 0 **US 63** Route: 9P3819 R/W: 343 Job No.: 6.07 MPO: N Length: Construction: 2,868 AC-State: 2,799 Fund Cat: Taking Care Of System State: 701 Local: FFOS: 0 0 Sec Cat: Thin Lift Overlay Awd Date: 2024 Anticipated Fed Cat: NHPP Payments: 0 TIP#: Let With: Future Cost: 0 Estimate Total: 3.500 Texas Pavement resurfacing from Rte. E to Rte. B. County: 1 1 36 70 Engineering: Route: **US 63** 9P3820 R/W: 0 0 211 Job No.: 2.67 MPO: N Length: Construction: 0 1,013 Fund Cat: Taking Care Of System AC-State: 1.067 State: 266 Local: FFOS: 0 0 0 Sec Cat: Thin Lift Overlay Awd Date: 2026 Anticipated Fed Cat: NHPP 0 Payments: TIP #: Let With: Future Cost: 0 Estimate Total: 1,333

^{*} Subject to the approval of the Transportation Improvement Program by the governing Metropolitan Planning Organization.





P.O. Box 270 Jefferson City, MO 65102

Construction contingency applied to construction cost in the year the project is awarded. Three percent project growth factor compounded annually is applied to right-of-way and construction costs in program years 2, 3, 4, and 5. STATE FISCAL YEAR PROJECT BUDGETING No inflation is applied to the Funding From Other Sources (FFOS) or Payments. 7/2021- 7/2022- 7/2023- 7/2024- 7/2025-Engineering includes PE costs, CE costs and R/W incidentals. 6/2022 6/2023 6/2024 6/2025 Prior Prog. 6/2026 County: Texas Pavement resurfacing from Rte. 63 to end of state maintenance. 12 132 Engineering: RT B Route: Job No.: 983803 R/W: Length: 23.21 MPO: N Construction: 0 0 1,869 Fund Cat: Taking Care Of System 403 AC-State: **1.613** State: Local: FFOS: 0 0 0 Sec Cat: Thin Lift Overlay Awd Date: 2026 Anticipated Fed Cat: STBG Payments: 0 TIP#: Let With: Future Cost: 0 Estimate Total: 2.016 Various Payback beginning in SFY 2008 for Safe and Sound bridges in the Southeast District. County: Engineering: 0 0 0 Various Route: Job No.: 5B0800Z 99 R/W: Length: 0.00 MPO: N Construction: 0 Fund Cat: Taking Care Of System State: 30,830 Anticipated Fed Cat: Sec Cat: Rehab And Reconst Awd Date: FFOS: 99 TIP #: Let With: Future Cost: Estimate Total: 88.800 Payments: 57,871 6,166 6,166 6,166 6,166 6,166 50,000 Various Job Order Contracting for guard cable and guardrail repair for St. Francois, Ste. County: 128 0 Engineering: 1 Genevieve, Madison, Perry, Cape Girardeau, Wayne, Bollinger, Stoddard, Scott, Butler, Various Route: Job No.: 9P3624 New Madrid, Mississippi, Pemiscot and Dunklin Counties. R/W: 0 0 0.00 MPO: Y Length: 1,857 0 0 Construction: Fund Cat: Taking Care Of System AC-State: 1.594 State: Local: FFOS: 0 0 0 Awd Date: 2024 Anticipated Fed Cat: STBG Sec Cat: **Routine Maintenance** Payments: 0 **Future Cost:** TIP#: 0 Estimate Total: 1,997 Let With: Job Order Contracting for guard cable and guardrail repair for Wright, Douglas, Ozark, County: Various 0 Engineering: 26 0 0 Various Texas, Howell, Shannon, Reynolds, Iron, Carter, Oregon and Ripley Counties. Route: 9P3625 R/W: Job No.: Length: 0.00 MPO: N Construction: 300 AC-State: Fund Cat: Taking Care Of System 261 State: 65 Local: FFOS: 0 0 0 Sec Cat: **Routine Maintenance** Awd Date: Spring 22 Anticipated Fed Cat: **STBG** Payments: 0 TIP#: Let With: Future Cost: **0** Estimate Total: Various Job Order Contracting for guard cable and guardrail repair for St. François, Ste. County: 128 0 0 0 Engineering: Route: Various Genevieve, Madison, Perry, Cape Girardeau, Wayne, Bollinger, Stoddard, Scott, Butler, 9P3626 New Madrid, Mississippi, Pemiscot and Dunklin Counties. R/W: Job No.: 0.00 Length: MPO: Y Construction: 1,750 Fund Cat: Taking Care Of System AC-State: 1.502 State: 376 Local: FFOS: 0 0 0 Sec Cat: **Routine Maintenance** Awd Date: Spring 22 Anticipated Fed Cat: STBG 0 Payments: TIP #: Let With: Future Cost: 0 Estimate Total: 1,883

^{*} Subject to the approval of the Transportation Improvement Program by the governing Metropolitan Planning Organization.



0.00

Fund Cat: Taking Care Of System

Preventive Maint

Length:

Sec Cat:

TIP #:

MPO: Y

Let With:

Awd Date:

2022-2026 Highway and Bridge Construction Schedule

P.O. Box 270 Jefferson City, MO 65102

Construction contingency applied to construction cost in the year the project is awarded. Three percent project growth factor compounded annually is applied to right-of-way and construction costs in program years 2, 3, 4, and 5. STATE FISCAL YEAR PROJECT BUDGETING No inflation is applied to the Funding From Other Sources (FFOS) or Payments. 7/2021- 7/2022- 7/2023- 7/2024- 7/2025-Engineering includes PE costs, CE costs and R/W incidentals. 6/2022 6/2023 6/2024 6/2025 6/2026 Prior Prog. County: Various Job Order Contracting for erosion control repairs at various locations within Southeast Engineering: 48 0 Various Route: Job No.: 9P3629 R/W: Length: 0.00 MPO: Y Construction: 500 0 0 Fund Cat: Taking Care Of System **548** Local: Fed: State: FFOS: 0 0 0 0 Sec Cat: Rehab And Reconst Awd Date: Winter 22 Anticipated Fed Cat: State Payments: 0 TIP#: Let With: 0 Estimate Total: Future Cost: Various Job Order Contracting for asphalt pavement repair on all major highways except County: Engineering: 0 28 0 Route: Various interstates. 9P3631 0 0 Job No.: 0.00 MPO: Y Length: Construction: 0 265 0 Fund Cat: Taking Care Of System AC-State: 234 State: 59 Local FFOS: Preventive Maint Awd Date: 2024 Anticipated Fed Cat: STBG 0 Payments: TIP #: Let With: Future Cost: 0 Estimate Total: Various Job Order Contracting for asphalt pavement repair on all major highways except County: 0 23 0 0 Engineering: Route: Various interstates. Job No.: 9P3633 R/W: 0.00 MPO: Y Length: 250 0 Construction: Fund Cat: Taking Care Of System State: Local: 0 0 0 FFOS: 0 Awd Date: Anticipated Fed Cat: **STBG** Sec Cat: **Preventive Maint** Spring 22 Payments: 0 278 TIP#: Future Cost: Let With: **0** Estimate Total: County: Various Job Order Contracting for concrete pavement repair on all major highways except Engineering: 1 22 0 0 Various Route: interstates. 9P3635 R/W: Job No.: 0 0.00 MPO: Y Length: Construction: 258 AC-State: Fund Cat: Taking Care Of System 224 57 State: Local: FFOS: 0 0 Sec Cat: **Preventive Maint** Awd Date: 2023 Anticipated Fed Cat: **STBG** Payments: 0 TIP#: Let With: Future Cost: **0** Estimate Total: Various Job Order Contracting for concrete pavement repair on all major highways except County: 23 0 0 0 Engineering: Route: Various interstates. 0 9P3636 R/W: Job No.:

Spring 22

State:

55 Local:

0 Estimate Total:

STBG

AC-State: 218

Future Cost:

Anticipated Fed Cat:

Construction:

FFOS:

Payments:

250

0

0

0

0

0

^{*} Subject to the approval of the Transportation Improvement Program by the governing Metropolitan Planning Organization.





Various

Various

9P3733

0.00

Safety

Fund Cat: Safety

District (Phase II).

Awd Date:

MPO: N

County:

Job No.:

Length:

Sec Cat:

Route:

2022-2026 Highway and Bridge Construction Schedule

Three percent project growth factor compounded annually is applied to right-of-way and construction costs in program years 2, 3, 4, and 5.

Adding lights or conversion to low profile in various locations throughout the Southeast

Anticipated Fed Cat:

P.O. Box 270 Jefferson City, MO 65102

0

0

0

0

0

10

Engineering:

Construction:

R/W:

FFOS:

253

2,316

0

0

STATE FISCAL YEAR PROJECT BUDGETING

No inflation is applied to the Funding From Other Sources (FFOS) or Payments. 7/2021- 7/2022- 7/2023- 7/2024- 7/2025-Engineering includes PE costs, CE costs and R/W incidentals. 6/2022 6/2024 6/2025 6/2026 **Prior Prog** 6/2023 County: Various Adding lights or conversion to low profile in various locations throughout the Southeast 11 249 0 Engineering: Various District (Phase I). \$2,197,000 Open Container funds. Route: Job No.: 9P3649 R/W: Length: 0.00 MPO: N Construction: 2,197 0 0 Fund Cat: Safety Fed: **2.201** State: 245 Local: FFOS: 2,197 0 0 0 Sec Cat: Safety Awd Date: Spring 22 Anticipated Fed Cat: Safety Payments: 0 TIP#: Let With: 0 Estimate Total: 2,45 Future Cost: Various On-call work zone enforcement at various locations in the Southeast District. County: Engineering: 2 0 0 0 Route: Various 9P3657 Job No.: 0.00 MPO: Y Length: Construction: 0 0 Fund Cat: Safety Local FFOS: Sec Cat: Safety Awd Date: Anticipated Fed Cat: Safety 40 0 Payments: TIP #: Let With: Future Cost: 0 Estimate Total:

Payments: 0 Estimate Total: 2,579 TIP#: Let With: **Future Cost:** Job Order Contracting for erosion control repairs at various locations within the County: Various Engineering: 48 0 0 Various Southeast District. Route: 9P3753 R/W: Job No.: 0 Length: 0.00 MPO: Y Construction: 515 Fund Cat: Taking Care Of System Fed: State: 564 Local: FFOS: 0 0 0 Sec Cat: Rehab And Reconst Awd Date: 2023 Anticipated Fed Cat: State Payments: 0 TIP#: Let With: Future Cost: **0** Estimate Total: Various Job Order Contracting for guard cable and guardrail repair for Wright, Douglas, Ozark, County: 24 0 0 Engineering: Route: Various Texas, Howell, Shannon, Reynolds, Iron, Carter, Oregon and Ripley Counties. 9P3754 R/W: 0 Job No.: 0.00 MPO: N Length: Construction: 309 Fund Cat: Taking Care Of System AC-State: 267 State: 67 Local: FFOS: 0 0 0 Sec Cat: **Routine Maintenance** Awd Date: 2023 Anticipated Fed Cat: STBG 0 Payments: TIP #: Let With: Future Cost: **0** Estimate Total:

State:

Local:

Safety

2023

^{*} Subject to the approval of the Transportation Improvement Program by the governing Metropolitan Planning Organization.



P.O. Box 270 Jefferson City, MO 65102

Construction contingency applied to construction cost in the year the project is awarded. Three percent project growth factor compounded annually is applied to right-of-way and construction costs in program years 2, 3, 4, and 5. STATE FISCAL YEAR PROJECT BUDGETING No inflation is applied to the Funding From Other Sources (FFOS) or Payments. 7/2021- 7/2022- 7/2023- 7/2024- 7/2025-Engineering includes PE costs, CE costs and R/W incidentals. 6/2022 6/2023 6/2024 6/2025 6/2026 Prior Prog. County: Various Job Order Contracting for guard cable and guardrail repair for St. Francois, Ste. 128 Engineering: Various Genevieve, Madison, Perry, Cape Girardeau, Wayne, Bollinger, Stoddard, Scott, Butler, Route: Job No.: 9P3755 New Madrid, Mississippi, Pemiscot and Dunklin Counties. R/W: Length: 0.00 MPO: Y Construction: 1,803 0 Fund Cat: Taking Care Of System 387 AC-State: **1.545** State: Local: FFOS: 0 0 0 Sec Cat: **Routine Maintenance** Awd Date: 2023 Anticipated Fed Cat: STBG 0 Estimate Total: 1.932 Payments: 0 TIP#: Let With: Future Cost: Various Job Order Contracting for asphalt pavement repair County: Engineering: 21 0 0 Route: Various on all major highways except interstates. 9P3756 0 Job No.: 0.00MPO: Y Length: Construction: 258 Fund Cat: Taking Care Of System AC-State: 223 State: 57 Local FFOS: 0 Preventive Maint Awd Date: 2023 Anticipated Fed Cat: STBG 0 Payments: TIP #: Let With: Future Cost: 0 Estimate Total: Various Job Order Contracting for concrete pavement repair County: 1 21 0 Engineering: Route: Various on all major highways except interstates. Job No.: 9P3757 R/W: 0 0 0.00 MPO: Y Length: 265 0 0 Construction: Fund Cat: Taking Care Of System AC-State: State: Local: 0 0 FFOS: 0 Awd Date: 2024 Anticipated Fed Cat: **STBG** Sec Cat: **Preventive Maint** Payments: 0 288 TIP#: **Future Cost:** Let With: **0** Estimate Total: On-call work zone enforcement at various locations in the Southeast District. County: Various 0 2 0 Engineering: 0 Various Route: 9P3759 R/W: Job No.: Length: 0.00 MPO: Y Construction: Fund Cat: Safety Local: FFOS: 0 0 Sec Cat: Safety Awd Date: Anticipated Fed Cat: Safety Payments: 40 TIP#: Let With: Future Cost: **0** Estimate Total: Various On-call work zone enforcement at various locations in the Southeast District. County: 0 2 0 Engineering: Route: Various 9P3823 R/W: Job No.: 0.00 MPO: Y Length: Construction: Fund Cat: Safety Local: FFOS: 0 0 0 Sec Cat: Safety Awd Date: Anticipated Fed Cat: Safety 0 40 Payments: TIP#: Let With: Future Cost: 0 Estimate Total:

^{*} Subject to the approval of the Transportation Improvement Program by the governing Metropolitan Planning Organization.



P.O. Box 270 Jefferson City, MO 65102

Construction contingency applied to construction cost in the year the project is awarded. Three percent project growth factor compounded annually is applied to right-of-way and construction costs in program years 2, 3, 4, and 5. STATE FISCAL YEAR PROJECT BUDGETING No inflation is applied to the Funding From Other Sources (FFOS) or Payments. 7/2021- 7/2022- 7/2023- 7/2024- 7/2025-Engineering includes PE costs, CE costs and R/W incidentals. 6/2022 6/2023 Prior Prog. 6/2024 6/2025 6/2026 County: Various Job Order Contracting for guard cable and guardrail repair for Wright, Douglas, Ozark, Engineering: 2 23 Various Texas, Howell, Shannon, Reynolds, Iron, Carter, Oregon and Ripley Counties. Route: Job No.: 9P3832 R/W: Length: 0.00 MPO: N Construction: 0 318 0 Fund Cat: Taking Care Of System AC-State: 276 State: 68 Local: FFOS: 0 0 0 Sec Cat: **Routine Maintenance** Awd Date: 2024 Anticipated Fed Cat: STBG Payments: 0 TIP#: Let With: Future Cost: 0 Estimate Total: Various Job Order Contracting for erosion control repairs at various locations within the County: Engineering: 1 48 0 Route: Various Southeast District. 9P3834 0 0 Job No.: 0.00 MPO: Y Length: Construction: 0 530 0 Fund Cat: Taking Care Of System State: 580 Fed: Local FFOS: Anticipated Fed Cat: Rehab And Reconst Awd Date: 2024 0 Payments: TIP #: Let With: Future Cost: 0 Estimate Total: Various Erosion control repairs at various locations along Rtes. 60 and 67. County: 10 12 71 0 Engineering: Route: Various 9P3835 Job No.: R/W: 21 0 0.00 MPO: N Length: 0 1,061 0 Construction: Fund Cat: Taking Care Of System AC-State: State: Local: 0 FFOS: 0 0 2024 Anticipated Fed Cat: NHPP Sec Cat: **Systems Operations** Awd Date: Payments: 0 TIP#: **Future Cost:** 0 Estimate Total: 1,175 Let With: Erosion control repairs at various locations along Rtes. 60 and 67. County: Various 0 Engineering: 45 0 0 Various Route: 9P3836 R/W: Job No.: Length: 0.00 MPO: N Construction: 500 Fund Cat: Taking Care Of System Fed: 0 State: 545 Local: FFOS: 0 0 0 Sec Cat: Rehab And Reconst Awd Date: Spring 22 Anticipated Fed Cat: State Payments: 0 TIP#: Let With: Future Cost: **0** Estimate Total: Various Erosion control repairs at various locations along Rtes. 60 and 67. County: 44 0 0 Engineering: Route: Various 9P3837 R/W: 0 Job No.: 0.00 MPO: N Length: Construction: 515 Fund Cat: Taking Care Of System Fed: State: 560 Local: FFOS: 0 0 0 Sec Cat: Rehab And Reconst Awd Date: 2023 Anticipated Fed Cat: 0 Payments: TIP #: Let With: Future Cost: 0 Estimate Total:

^{*} Subject to the approval of the Transportation Improvement Program by the governing Metropolitan Planning Organization.





P.O. Box 270 Jefferson City, MO 65102

Construction contingency applied to construction cost in the year the project is awarded. Three percent project growth factor compounded annually is applied to right-of-way and construction costs in program years 2, 3, 4, and 5. STATE FISCAL YEAR PROJECT BUDGETING No inflation is applied to the Funding From Other Sources (FFOS) or Payments. 7/2021- 7/2022-7/2023- 7/2024- 7/2025-Engineering includes PE costs, CE costs and R/W incidentals. 6/2022 6/2023 6/2025 6/2026 Prior Prog. 6/2024 County: Various Wrong way striping and signing at various freeway and expressway interchange locations Engineering: 5 15 147 Various in Southeast District. Route: Job No.: 9P3850 R/W: Length: 0.00 MPO: Y Construction: 0 1,043 0 Fed: 1.088 Fund Cat: Safety State: 122 Local: FFOS: 0 0 0 Sec Cat: Safety Awd Date: 2024 Anticipated Fed Cat: Safety Let With: Payments: 0 TIP#: Future Cost: 0 Estimate Total: 1,210 Various Job Order Contracting for ADA Transition Plan improvements at various locations in the County: Engineering: 12 0 0 0 Route: Various Southeast District. 983639 Job No.: 0.00MPO: Y Length: Construction: 100 0 0 Fund Cat: Taking Care Of System AC-State: 90 State: 22 Local FFOS: 0 N- Ada Trans Awd Date: Spring 22 Anticipated Fed Cat: **STBG** 0 Payments: TIP #: Let With: Future Cost: 0 Estimate Total: Various Job Order Contracting for ADA Transition Plan Improvements at various locations in the County: 3 0 12 0 Engineering: Route: Various Southeast District. Job No.: **9S3752** R/W: 0 0.00 MPO: Y Length: 103 0 Construction: Fund Cat: Taking Care Of System AC-State: State: Local: 0 0 FFOS: 0 Awd Date: 2023 Anticipated Fed Cat: **STBG** Sec Cat: N- Ada Trans Payments: 0 Future Cost: TIP#: Let With: **0** Estimate Total: Job Order Contracting for ADA Transition Plan Improvements at various locations in the County: Various 2 3 Engineering: 12 0 Various Southeast District. Route: 983833 R/W: 0 Job No.: 0 Length: 0.00 MPO: Y Construction: 106 AC-State: 99 Fund Cat: Taking Care Of System State: 24 Local: FFOS: 0 0 Sec Cat: N- Ada Trans Awd Date: 2024 Anticipated Fed Cat: **STBG** Payments: 0 TIP#: Let With: Future Cost: **0** Estimate Total: Wavne Bridge replacement over Black River. Project involves bridge J0935. County: 300 686 0 0 0 Engineering: Route: MO 34 9P3218 R/W: 22 Job No.: 0.56 Length: Construction: 6,709 Fund Cat: Taking Care Of System FFOS: 0 0 0 Sec Cat: Rehab And Reconst Awd Date: Winter 22 Anticipated Fed Cat: NHPP 0 Payments: TIP #: Let With: Future Cost: **0** Estimate Total: 7,717

^{*} Subject to the approval of the Transportation Improvement Program by the governing Metropolitan Planning Organization.



Fund Cat: Taking Care Of System

Wavne

US 67

9P3705

Fund Cat: Taking Care Of System

Thin Lift Overlay

4.90

Rehab And Reconst

Let With:

Let With:

MPO: N

Sec Cat:

TIP#:

County:

Job No.:

Length:

Sec Cat:

TIP #:

Route:

2022-2026 Highway and Bridge Construction Schedule

Fed: 1,621

Fed: 1.855

Anticipated Fed Cat:

Anticipated Fed Cat:

Future Cost:

Future Cost:

Pavement resurfacing northbound from 0.7 mile north of Rte, 34 to south of Lodi and

southbound from 3.8 to 5.6 miles south of Madison County line and from 0.8 mile south of

State:

State:

405

463

Local:

NHPP

Local:

0 Estimate Total: 2,318

NHPP

0 Estimate Total: 2.026

FFOS:

R/W:

FFOS:

Payments:

Payments:

Engineering:

Construction:

P.O. Box 270 Jefferson City, MO 65102

Construction contingency applied to construction cost in the year the project is awarded. Three percent project growth factor compounded annually is applied to right-of-way and construction costs in program years 2, 3, 4, and 5. STATE FISCAL YEAR PROJECT BUDGETING No inflation is applied to the Funding From Other Sources (FFOS) or Payments. 7/2021- 7/2022- 7/2023- 7/2024- 7/2025-Engineering includes PE costs, CE costs and R/W incidentals. 6/2022 6/2024 6/2025 6/2026 **Prior Prog** 6/2023 County: Wavne Bridge redeck over St. Francis River. Project involves bridge F0111. 54 215 0 Engineering: MO 34 Route: Job No.: 9P3380 R/W: Length: 0.21 Construction: 1,959 0 0 Fund Cat: Taking Care Of System FFOS: A 0 0 0 NHPP Sec Cat: Rehab And Reconst Awd Date: Winter 22 Anticipated Fed Cat: Payments: 0 TIP#: Let With: Future Cost: 0 Estimate Total: 2,228 Wavne Pavement resurfacing from Rte. 49 to Rte. 67. County: Engineering: 5 10 143 0 **MO 34** Route: 9P3513 0 0 0 Job No.: 13.52 MPO: N Length: Construction: 0 1.899 0 Fund Cat: Taking Care Of System AC-State: 1,645 State: 412 Local FFOS: 0 Thin Lift Overlay Awd Date: 2024 Anticipated Fed Cat: STBG 0 0 Payments: TIP #: Let With: Future Cost: 0 Estimate Total: 2.065 Wayne County: Pavement preservation treatment from Rte. 67 to County Road 808. 2 37 2 0 Engineering: MO 34 Route: Job No.: 9P3784 R/W: 0 0 30.30 MPO: N Length: 557 0 0 Construction: Fund Cat: Taking Care Of System AC-State: State: Local: 0 0 FFOS: 0 Awd Date: 2024 Anticipated Fed Cat: **STBG** Sec Cat: **Preventive Maint** Payments: 0 Future Cost: TIP#: **0** Estimate Total: Let With: Bridge rehabilitation over Clark Creek. Project involves bridge A1300. County: Wavne 298 Engineering: 1 1 27 MO 34 Route: 9P3816 R/W: 2 Job No.: Length: 0.20 MPO: N Construction: 1,696

Winter 22

2026

Awd Date:

Awd Date:

Rte. 34 to Bus.67 at Greenville.

0

0

0

0

0

0

0

0

179

2,139

0

0

0

^{*} Subject to the approval of the Transportation Improvement Program by the governing Metropolitan Planning Organization.

Jefferson City, MO 65102



2022-2026 Highway and Bridge Construction Schedule

P.O. Box 270

Construction contingency applied to construction cost in the year the project is awarded. Three percent project growth factor compounded annually is applied to right-of-way and construction costs in program years 2, 3, 4, and 5. STATE FISCAL YEAR PROJECT BUDGETING No inflation is applied to the Funding From Other Sources (FFOS) or Payments. 7/2021- 7/2022-7/2023- 7/2024- 7/2025-Engineering includes PE costs, CE costs and R/W incidentals. 6/2022 6/2023 Prior Prog. 6/2024 6/2025 6/2026 County: Wavne Pavement resurfacing from Rte. 49 to south of Rte. JJ, Rte. 172 to south of F and Rte. A to Engineering: 3 10 20 30 288 **US 67** Route: Job No.: 9P3822 R/W: 7.42 MPO: N Length: Construction: 0 0 4,402 Fund Cat: Taking Care Of System AC-State: 3,802 State: 951 Local: FFOS: 0 0 0 Sec Cat: Thin Lift Overlay Awd Date: 2026 Anticipated Fed Cat: STBG Payments: 0 TIP#: Let With: Future Cost: 0 Estimate Total: 4,753 Wavne Bridge rehabilitation over Otter Creek. Project involves bridge A0518. County: Engineering: 1 1 13 241 Route: RT A **9S3815** 0 0 14 Job No.: Length: 0.20 MPO: N 1.334 Construction: 0 0 Fund Cat: Taking Care Of System Fed: 1,285 State: 320 Local FFOS: 0 Rehab And Reconst Awd Date: 2026 Anticipated Fed Cat: NHPP 0 Payments: TIP #: Let With: Future Cost: 0 Estimate Total: Wayne Road realignment from East Fork Lost Creek to County Road 524. \$6,081,000 United County: 1,750 0 672 0 0 Engineering: RT D Route: States Army Corps of Engineers. Job No.: **9S3504** R/W: 50 1.03 MPO: N Length: 6,081 0 Construction: Fund Cat: Flexible & Other AC-State: 5,443 State: 1.360 Local: 0 0 FFOS: 6.131 0 Awd Date: Fall 21 Anticipated Fed Cat: **STBG** Sec Cat: Regional Payments: 0 0 Estimate Total: 8,553 TIP#: Let With: **Future Cost:** Bridge replacement over Rings Creek. Project involves bridge N0205. County: Wavne 12 Engineering: 27 88 0 0 RT FF Route: **9S3568** R/W: Job No.: 0.03 Length: Construction: 947 Fund Cat: Taking Care Of System 857 FFOS: 0 0 0 0 Sec Cat: Rehab And Reconst Awd Date: 2023 Anticipated Fed Cat: **NHPP** Payments: 0 0 TIP#: Let With: Future Cost: 0 Estimate Total: 1.083 Wright Bridge replacement over Dove Creek. Project involves bridge A1812. County: 2 2 2 47 191 Engineering: Route: MO 38 0 7 **9S3689** R/W: 0 Job No.: 0.20 MPO: N Length: Construction: 1,408 Fund Cat: Taking Care Of System Fed: 1.329 State: 330 Local: FFOS: 0 0 0 Sec Cat: Rehab And Reconst Awd Date: 2026 Anticipated Fed Cat: NHPP 0 Payments: TIP #: Let With: Future Cost: 0 Estimate Total: 1,659

^{*} Subject to the approval of the Transportation Improvement Program by the governing Metropolitan Planning Organization.





P.O. Box 270 Jefferson City, MO 65102

Construction contingency applied to construction cost in the year the project is awarded. Three percent project growth factor compounded annually is applied to right-of-way and construction costs in program years 2, 3, 4, and 5. STATE FISCAL YEAR PROJECT BUDGETING No inflation is applied to the Funding From Other Sources (FFOS) or Payments. 7/2021- 7/2022-7/2023- 7/2024- 7/2025-Engineering includes PE costs, CE costs and R/W incidentals. 6/2022 6/2023 6/2024 6/2025 Prior Prog. 6/2026 County: Wright Pavement resurfacing from Rte. 60 to Rte. A in Douglas County. 8 432 Engineering: MO₅ Route: Job No.: 9P3605 R/W: 17.85 MPO: N Length: Construction: 0 5,378 0 Fund Cat: Taking Care Of System AC-State: 4.657 State: **1.166** Local: FFOS: 0 A 0 Sec Cat: Thin Lift Overlay Awd Date: 2024 Anticipated Fed Cat: STBG 0 Estimate Total: 5.825 Payments: 0 TIP#: Let With: Future Cost: Wright Pavement resurfacing from Bus. 60 in Mansfield to Rte. K. County: Engineering: 1 34 1 Route: RT A **9S3805** Job No.: 0 Length: 6.00 MPO: N Construction: 0 484 Fund Cat: Taking Care Of System AC-State: 418 State: 104 Local FFOS: 0 Thin Lift Overlay Awd Date: 2026 Anticipated Fed Cat: STBG 0 Payments: TIP #: Let With: Future Cost: 0 Estimate Total: Wright Bridge replacement over Beaver Creek. Project involves bridge N0675. County: 2 69 238 2 Engineering: RT AF Route: 983691 Job No.: R/W: 0 0 0.20 MPO: N Length: 1,734 0 Construction: Fund Cat: Taking Care Of System State: Local: 0 0 FFOS: 0 Awd Date: 2025 Anticipated Fed Cat: NHPP Sec Cat: Rehab And Reconst Payments: 0 TIP#: Future Cost: 0 Estimate Total: 2,051 Let With: County: Wright Pavement resurfacing from Rte. 5 to Rte. EE. 139 Engineering: 6 11 0 RT F Route: 983695 R/W: Job No.: 0 23.30 MPO: N Length: Construction: 1,868 AC-State: 1,619 Fund Cat: Taking Care Of System 405 State: Local: FFOS: 0 0 Sec Cat: Thin Lift Overlay Awd Date: 2024 Anticipated Fed Cat: STBG Payments: 0 TIP#: Let With: Future Cost: 0 Estimate Total: 2.024 Wright Box culvert replacement at Parks Creek. Project involves bridge X0164. County: 7 33 76 0 Engineering: Route: RT M 3 983611 R/W: 0 Job No.: 0.20 MPO: N Length: Construction: 604 Fund Cat: Taking Care Of System Fed: 578 State: 145 Local: FFOS: 0 0 0 Sec Cat: Rehab And Reconst Awd Date: 2024 Anticipated Fed Cat: NHPP 0 Payments: TIP #: Let With: Future Cost: 0 Estimate Total:

^{*} Subject to the approval of the Transportation Improvement Program by the governing Metropolitan Planning Organization.





P.O. Box 270 Jefferson City, MO 65102

Construction contingency applied to construction cost in the year the project is awarded. Three percent project growth factor compounded annually is applied to right-of-way and construction costs in program years 2, 3, 4, and 5. STATE FISCAL YEAR PROJECT BUDGETING No inflation is applied to the Funding From Other Sources (FFOS) or Payments. 7/2021- 7/2022- 7/2023- 7/2024- 7/2025-Engineering includes PE costs, CE costs and R/W incidentals. 6/2022 6/2023 6/2024 6/2025 6/2026 Prior Prog. County: Wright Bridge replacement over Burlington Northern Santa Fe Railroad. Project involves bridge Engineering: 5 45 198 RT U Route: 9S3818 Job No.: R/W: 24 MPO: N Length: 0.20 Construction: 0 0 1,281 Fund Cat: Taking Care Of System State: Fed: **1.244 311** Local: FFOS: 0 0 0 NHPP Sec Cat: Rehab And Reconst Awd Date: 2026 Anticipated Fed Cat: 0 Estimate Total: 1,555 Payments: 0 TIP #: Let With: Future Cost: Wright Pavement resurfacing from Rte. F to Rte. 5. County: Engineering: 1 3 42 RT V Route: 9S3804 Job No.: R/W: 7.29 MPO: N Length: Construction: 0 607 Fund Cat: Taking Care Of System AC-State: 525 State: 130 Local FFOS: Thin Lift Overlay Awd Date: 2026 Anticipated Fed Cat: STBG Payments: TIP #: Let With: Future Cost: 0 Estimate Total:

Apr-19-2021 Section 4 - 60 District Southeast Dollars in Thousands

^{*} Subject to the approval of the Transportation Improvement Program by the governing Metropolitan Planning Organization.





P.O. Box 270 Jefferson City, MO 65102

STATE FISCAL VEAR PROJECT RUDGETING

Construction contingency applied to construction cost in the year the project is awarded. Three percent project growth factor compounded annually is applied to right-of-way and construction costs in program years 2, 3, 4, and 5.

No inflation is applied to the Funding From Other Sources (FFOS) or Payments. Engineering includes PE costs, CE costs and R/W incidentals.

STATE FISCAL YEAR PROJECT BUDGETING							
Prior	7/2021-	7/2022-	7/2023-	7/2024-	7/2025-		
Prog.	6/2022	6/2023	6/2024	6/2025	6/2026		
99	29,388	20,607	3,822	5,135	0		
701	6,862	1,391	155	2,190	0		
0	112,926	148,824	108,679	60,886	65,570		
57,871	6,206	6,206	6,206	6,166	6,166		
58,572	125,994	156,421	115,040	69,242	71,736		
6,341	15,726	16,642	10,499	5,578	6,033		
64,913	141,720	173,063	125,539	74,820	77,769		
_	2022	2023	2024	2025	2026		
State	29,310	36,402	30,099	17,651	20,487		
AC-State	44,514	77,198	69,599	15,942	31,118		
Local	10,699	10,491	0	5,135	0		
b-total State	84,523	124,091	99,698	38,728	51,605		
otal Federal	57,197	48,972	25,841	36,092	26,164		
rand Total	141,720	173,063	125,539	74,820	77,769		
	Prior Prog. 99 701 0 57,871 58,572 6,341 64,913 State AC-State Local b-total State	Prior 7/2021- Prog. 6/2022 99 29,388 701 6,862 112,926 57,871 6,206 58,572 125,994 6,341 15,726 64,913 141,720 State AC-State AC-State Local 10,699 b-total State 84,523 otal Federal 57,197	Prior Prog. 7/2021- 7/2022- 6/2023 99 29,388 20,607 701 6,862 1,391 0 112,926 148,824 57,871 6,206 6,206 58,572 125,994 156,421 6,341 15,726 16,642 64,913 141,720 173,063 State AC-State 44,514 77,198 2022 2023 AC-State 44,514 77,198 10,699 10,491 b-total State 84,523 124,091 57,197 48,972	Prior Prog. 7/2021- 7/2022- 7/2023- 7/2023- 6/2022 7/2022- 6/2023 7/2024- 7/2023- 6/2024 99 29,388 20,607 3,822 701 6,862 1,391 155 0 112,926 148,824 108,679 57,871 6,206 6,206 6,206 58,572 125,994 156,421 115,040 6,341 15,726 16,642 10,499 64,913 141,720 173,063 125,539 State 29,310 36,402 30,099 AC-State 44,514 77,198 69,599 Local 10,699 10,491 0 b-total State 84,523 124,091 99,698	Prior Prog. 7/2021- 7/2022- 7/2023- 7/2024- 6/2023 6/2024 6/2023 6/2024 6/2025 99 29,388 20,607 3,822 5,135 701 6,862 1,391 155 2,190 0 112,926 148,824 108,679 60,886 57,871 6,206 6,206 6,206 6,166 58,572 125,994 156,421 115,040 69,242 6,341 15,726 16,642 10,499 5,578 64,913 141,720 173,063 125,539 74,820 State 29,310 36,402 30,099 17,651 AC-State 44,514 77,198 69,599 15,942 Local 10,699 10,491 0 5,135 o-total State 84,523 124,091 99,698 38,728 otal Federal 57,197 48,972 25,841 36,092		

Project Count: 297

^{*} Subject to the approval of the Transportation Improvement Program by the governing Metropolitan Planning Organization.

Apr-19-2021 Section 4 - 1 District Southeast

District Program Summary Southeast

(Dollars in Millions)

Amounts include construction and right of way, excludes engineering.

		1			1
State Fiscal Year	2022	2023	2024	2025	2026
Statewide Interstate And Major Bridge - Available					
Statewide Interstate And Major Bridge - FFOS	5.000	0.000	0.000	5.135	0.000
Statewide Interstate And Major Bridge - Fund Transfers	5.155	2.645	0.645	20.886	0.000
Statewide Interstate And Major Bridge - Carryover	-6.023	0.000	0.000	0.000	0.000
Award and Completed Project Adjustments	0.000	0.000	0.000	0.000	0.000
Statewide Interstate And Major Bridge - Total Available	4.132	2.645	0.645	26.021	0.000
Statewide Interstate And Major Bridge - Programmed	10.155	2.709	0.649	27.043	0.000
Safety - Available	3.719	3.521	3.567	3.567	3.567
Safety - FFOS	2.328	2.683	2.606	0.000	0.000
Safety - Fund Transfers	0.033	-1.527	0.750	0.000	0.000
Safety - Carryover	0.184	0.000	0.000	0.000	0.000
Award and Completed Project Adjustments	0.206	0.112	0.060	0.027	0.000
Safety - Total Available	6.470	4.789	6.983	3.594	3.567
Safety - Programmed	6.018	5.466	7.364	0.000	0.000
Taking Care Of System - Available	81.241	83.684	86.284	88.873	91.539
Taking Care Of System - FFOS	3.918	1.421	1.216	0.000	0.000
Taking Care Of System - Fund Transfers	20.311	16.295	6.964	0.000	0.000
Taking Care Of System - Carryover	-15.794	0.000	0.000	0.000	0.000
Award and Completed Project Adjustments	-6,283	2.033	1.003	-0.899	0.000
Taking Care Of System - Total Available	83.393	103.433	95.467	87.974	91.539
Taking Care Of System - Programmed	88.851	128.342	107.030	42.199	71.736
Flexible & Other - Available	10112	16 502	0.000	0.000	0.000
Flexible & Other - FFOS	18.142	16.503	0.000	0.000	0.000
Flexible & Other - Fund Transfers	2.828	2.822	0.000	0.000	0.000
Flexible & Other - Carryover	1.022	0.000	0.000	0.000	0.000
Award and Completed Project Adjustments	0.000	0.000	0.000	0.000	0.000
Flexible & Other - Total Available	21.992	19.325	0.000	0.000	0.000
Flexible & Other - Programmed	20.970	19.905	0.000	0.000	0.000
Statewide Safety - Available					
Statewide Safety - FFOS	0.000	0.000	0.000	0.000	0.000
Statewide Safety - Fund Transfers	0.000	0.000	0.000	0.000	0.000
Statewide Safety - Carryover	0.000	0.000	0.000	0.000	0.000
Award and Completed Project Adjustments	0.000	0.000	0.000	0.000	0.000
Statewide Safety - Total Available	0.000	0.000	0.000	0.000	0.000
Chahamida Cafaha Buannanana	0.000	0.000	0.000	0.000	0.000
Statewide Safety - Programmed	0.000	0.000	0.000	0.000	0.000
Statewide Major Projects & Emerging Needs - Available	0.000	0.000	0.000	0.000	0.000
Statewide Major Projects & Emerging Needs - FFOS	0.000	0.000	0.000	0.000	0.000
Statewide Major Projects & Emerging Needs - Fund Transfers	4.750				
Statewide Major Projects & Emerging Needs - Carryover		0.000	0.000	0.000	0.000
Award and Completed Project Adjustments	0.000	0.000	0.000	0.000	0.000
Statewide Major Projects & Emerging Needs - Total Available	4.750	0.000	0.000	0.000	0.000
Statewide Major Projects & Emerging Needs - Programmed	0.000	0.000	0.000	0.000	0.000
Statewide Amendment 3 - Available					
Statewide Amendment 3 - FFOS	0.000	0.000	0.000	0.000	0.000
Statewide Amendment 3 - Fund Transfers	0.000	0.000	0.000	0.000	0.000
Statewide Amendment 3 - Carryover	0.006	0.000	0.000	0.000	0.000
Award and Completed Project Adjustments	0.000	0.000	0.000	0.000	0.000
Statewide Amendment 3 - Total Available	0.006	0.000	0.000	0.000	0.000
Statewide Amendment 3 - Programmed	0.000	0.000	0.000	0.000	0.000

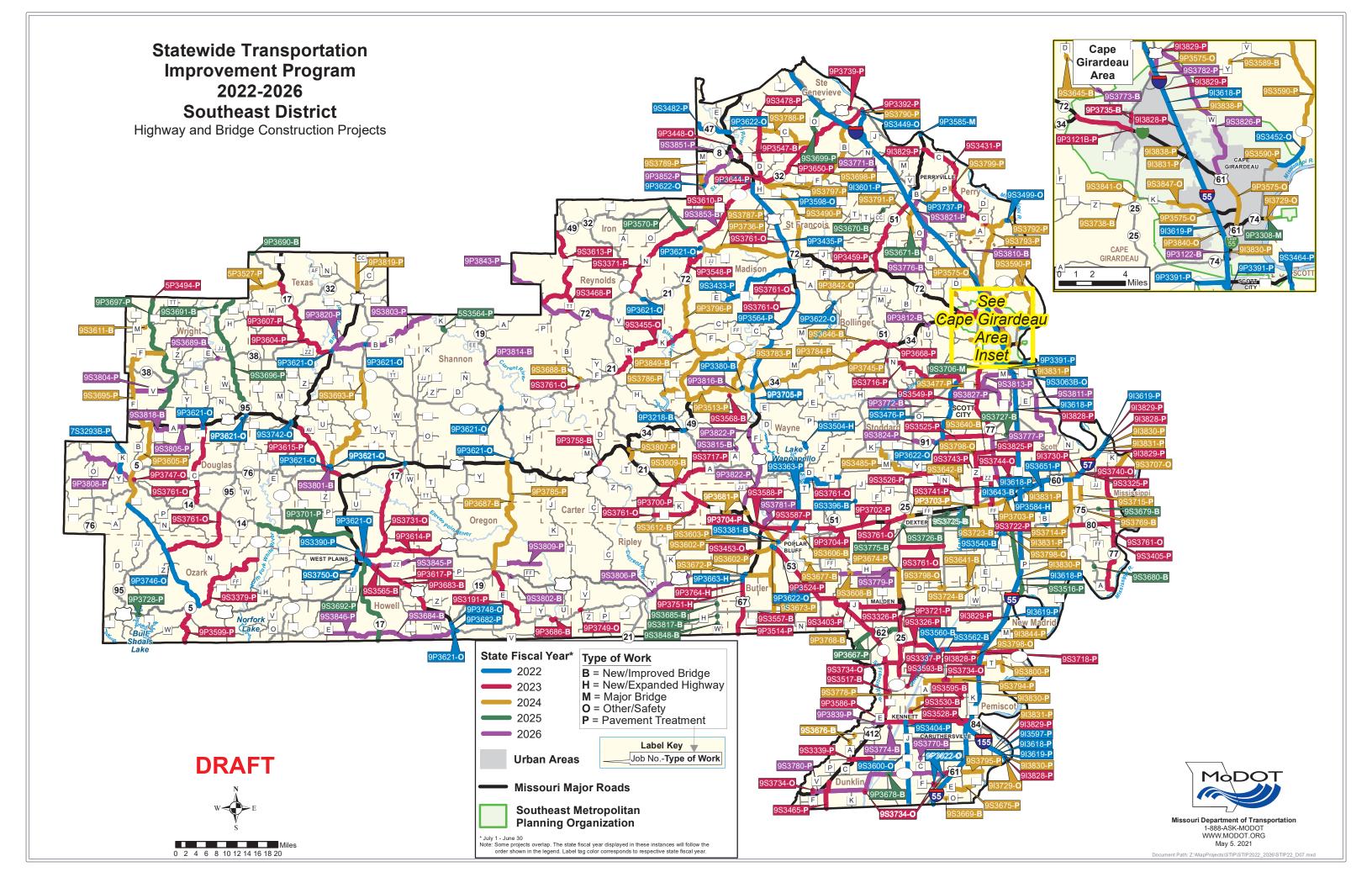
District Program Summary Southeast

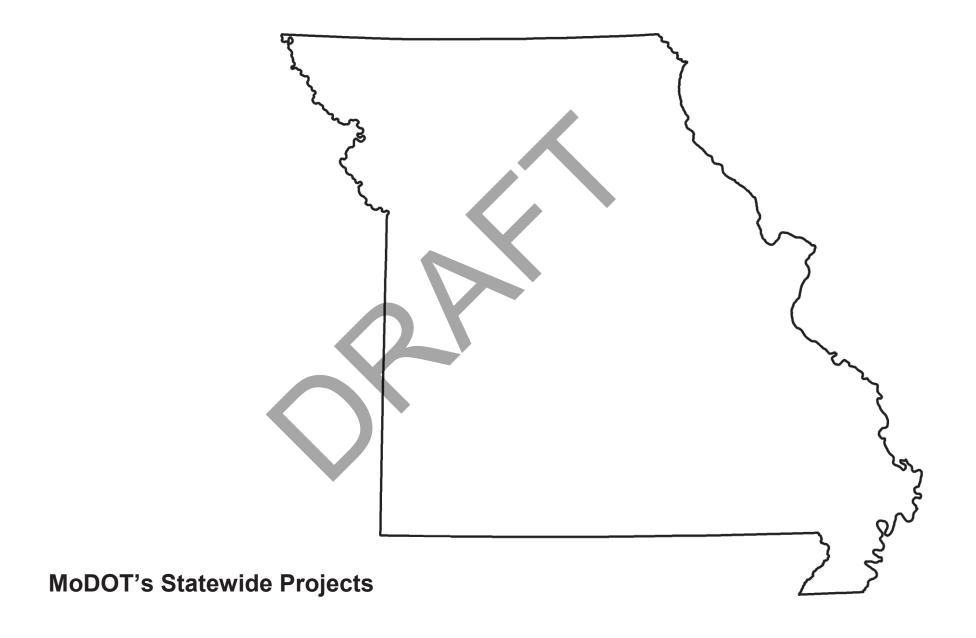
(Dollars in Millions)

Amounts include construction and right of way, excludes engineering.


Total Categorized Funding Available by SFY	120.743	130.192	103.095	117.589	95.106
Total Flexible Funds Available	-2.198	25.932	20.090	14.372	20.622
Adjustments	-6.077	2.145	1.063	-0.872	0.000
Carryovers	-15.855				
Total Available by SFY	118.545	156.124	123.185	131.961	115.728
Total Programmed by SFY	125.994	156.422	115.043	69.242	71.736







PROJECT DESCRIPTION KEY







P.O. Box 270 Jefferson City, MO 65102

Construction contingency applied to construction cost in the year the project is awarded. Three percent project growth factor compounded annually is applied to right-of-way and construction costs in program years 2, 3, 4, and 5. STATE FISCAL YEAR PROJECT BUDGETING No inflation is applied to the Funding From Other Sources (FFOS) or Payments. 7/2021- 7/2022- 7/2023- 7/2024- 7/2025-Engineering includes PE costs, CE costs and R/W incidentals. 6/2022 6/2023 6/2024 6/2025 6/2026 Prior Prog. County: Various Improvements at various statewide locations. Cost Share Program funds. 0 Engineering: Various Route: Job No.: 0P3004I R/W: Length: 0.00 MPO: N Construction: 9,509 0 0 Fund Cat: Flexible & Other State: 1.902 Local: AC-State: **7.607** FFOS: 9,509 0 0 0 Sec Cat: System Expansion Awd Date: 2022 Anticipated Fed Cat: STBG Payments: 0 TIP#: Let With: Future Cost: 0 Estimate Total: 9,509 Various Improvements at various statewide locations. Cost Share Program funds. County: Engineering: 0 0 0 Route: Various 0P3123 R/W: Job No.: 0.00 MPO: N Length: Construction: 11,702 0 Fund Cat: Flexible & Other AC-State: 9,362 State: 2,340 Local FFOS: 11,361 **System Expansion** Awd Date: 2023 Anticipated Fed Cat: STBG Payments: 0 TIP #: Let With: Future Cost: 0 Estimate Total: 11.702 County: Various Improvements at various statewide locations. Cost Share Program funds. 0 0 0 Engineering: Route: Various Job No.: 0P3124 R/W: 0 0.00 MPO: N Length: 26,503 0 0 Construction: Fund Cat: Flexible & Other AC-State: 21,202 State: 5.301 Local: FFOS: 0 24,982 0 Awd Date: 2024 Anticipated Fed Cat: **STBG** Sec Cat: System Expansion Payments: TIP#: **Future Cost:** 0 Estimate Total: 26,503 Let With: Improvements at various statewide locations. Cost Share Program funds. County: Various 0 Engineering: 0 0 Various Route: 0P3125 R/W: Job No.: Length: 0.00 MPO: N Construction: 49,173 AC-State: 39,338 Fund Cat: Flexible & Other State: 9,835 Local: FFOS: 0 0 45,000 Sec Cat: **System Expansion** Awd Date: 2025 Anticipated Fed Cat: **STBG** Future Cost: Payments: 0 TIP#: Let With: **0** Estimate Total: **49.173**

^{*} Subject to the approval of the Transportation Improvement Program by the governing Metropolitan Planning Organization.

Apr-19-2021 Section 4 - 1 District Statewide





P.O. Box 270 Jefferson City, MO 65102

Construction contingency applied to construction cost in the year the project is awarded. Three percent project growth factor compounded annually is applied to right-of-way and construction costs in program years 2, 3, 4, and 5.

No inflation is applied to the Funding From Other Sources (FFOS) or Payments. Engineering includes PE costs, CE costs and R/W incidentals.

STATE FISCAL YEAR PROJECT BUDGETING						
Prior Prog.	7/2021- 6/2022	7/2022- 6/2023	7/2023- 6/2024	7/2024- 6/2025	7/2025- 6/2026	
0	9,509	11,361	24,982	45,000	0	
0	0	0	0	0	0	
0	9,509	11,702	26,503	49,173	0	
0	0	0	0	0	0	
0	9,509	11,702	26,503	49,173	0	
0	0	0	0	0	0	
0	9,509	11,702	26,503	49,173	0	
	2022	2023	2024	2025	2026	
State	1,902	2,340	5,301	9,835	0	
AC-State	7,607	9,362	21,202	39,338	0	
Local	0	0	0	0	0	
b-total State	9,509	11,702	26,503	49,173	0	
otal Federal	0	0	0	0	0	
rand Total	9,509	11,702	26,503	49,173	0	
	Prior Prog. 0 0 0 0 0 0 0 State AC-State Local o-total State	Prior 7/2021- Prog. 6/2022 0 9,509 0 0 9,509 0 0 9,509 0 0 9,509 2022 State 1,902 AC-State 7,607 Local 0 0 0-total State 9,509 otal Federal 0	Prior Prog. 7/2021- 7/2022- 6/2023 0 9,509 11,361 0 0 0 0 0 9,509 11,702 0 0 0 0 9,509 11,702 0 0 0 0 9,509 11,702 0 0 0 0 9,509 11,702 2022 2023 State 1,902 2,340 AC-State 7,607 9,362 Local 0 0 0 0-total State 9,509 11,702 otal Federal 0 0 0	Prior Prog. 7/2021- 7/2022- 7/2023- 6/2024 0 9,509 11,361 24,982 0 0 0 0 0 0 9,509 11,702 26,503 0 0 0 0 9,509 11,702 26,503 0 <td>Prior Prog. 7/2021- 7/2022- 7/2023- 7/2024- 6/2023 6/2024 6/2023 6/2024 6/2025 0 9,509 11,361 24,982 45,000 0 0 0 0 0 0 0 9,509 11,702 26,503 49,173 49,173 0 0 0 0 0 9,509 11,702 26,503 49,173 0</td>	Prior Prog. 7/2021- 7/2022- 7/2023- 7/2024- 6/2023 6/2024 6/2023 6/2024 6/2025 0 9,509 11,361 24,982 45,000 0 0 0 0 0 0 0 9,509 11,702 26,503 49,173 49,173 0 0 0 0 0 9,509 11,702 26,503 49,173 0	

Project Count: 4

^{*} Subject to the approval of the Transportation Improvement Program by the governing Metropolitan Planning Organization.

Apr-19-2021 Section 4 - 1 District Statewide



Section 5 – Estimated Financial Summary

Estimated Financial Summary for the 2022-2026 Highway and Bridge Construction Schedule

Overview

Section 5 of the Statewide Transportation Improvement Program explains the sources and projected levels of Missouri's transportation revenues, while also sharing the planned expenditures for the next five years.

The department is proud to build and maintain a safe and reliable transportation system that connects people with jobs and services, connects businesses with suppliers and customers, moves students to and from school and allows visitors to explore the state's many destinations. Given the current funding resources, most of the revenue will address maintaining and preserving the existing system in the current condition; however, many high-priority unfunded needs still exist.

About 67 percent of every dollar MoDOT receives comes from fuel taxes. But the fuel tax rate at the state level hasn't changed since 1996, and the federal level hasn't changed since 1993. In addition, while more miles are being traveled, cars are becoming more fuel efficient. With the cost of concrete tripled, steel prices doubled, and asphalt costing more than twice what it did 20 years ago, this means Missouri is trying to fund its current transportation needs with a budget that is almost two decades out of date. What was 17 cents of purchasing power in 1996 is now about 6 cents today. It should come as no surprise that under these circumstances, MoDOT faces challenges in maintaining and preserving the current system.

Other sources of state revenue for transportation include motor vehicle sales tax, vehicle and driver licensing fees, interest earned on invested funds and other miscellaneous collections, and general revenue funds. Revenue collected through these avenues has remained relatively flat in recent years with the exception of sales taxes which are projected to grow 2.0 percent annually through 2023 and 3.0 percent thereafter.

Additional transportation funds have recently been made available via general revenue for the Governor's Focus on Bridges and Transportation Cost Share Programs. The Governor's Focus on Bridges Program authorized \$50 million from the General Revenue Fund to expedite bridge repairs in fiscal year 2020 and the borrowing of \$301 million to fund the costs to plan, design, construct, reconstruct, rehabilitate and make significant repairs to 215 bridges on the state highway system. General Revenue Fund allocations of \$45.5 million for debt service payments will be made available annually for seven years. An allocation from the General Revenue Fund of \$25 million has been made available for the Governor's Transportation Cost Share Program.

On December 4, 2015, Congress enacted the five-year Fixing America's Surface Transportation (FAST) Act, which authorizes federal surface transportation funding for highways, highway safety, transit, freight, ports and rail. Prior to the FAST Act, Congress had not passed a long-term highway authorization act since 2005. The FAST Act is funded with receipts into the Highway Trust Fund, transfers from the General Fund and additional funding offsets. The bill expired on September 30, 2020. In the 116th Congress, the

FAST Act was extended by the Continuing Appropriations Act, 2021, and other Extensions Act (P.L. 116-159) for an additional year, while Congress works on a new federal surface transportation bill. Congress needs to identify a long-term source of transportation revenue to support the nation's infrastructure needs.

MoDOT continues to operate efficiently. The department's operating expenses remain relatively flat, with the exception of minimal increases. In the past ten years, MoDOT has completed 4,333 projects worth \$10.9 billon, at 7.5 percent under budget. Since 2011, MoDOT has reduced its workforce by 19 percent, disposed of more than 750 pieces of equipment and sold 124 facilities. Those efforts have saved more than \$1.2 billion and bolstered the construction program to enable critical roadway improvements. But the department cannot cut its way to an improved transportation system and solve its funding constraints.

Even with these savings, Missouri has some challenges ahead. Missouri's 2022-2026 STIP is primarily maintenance-focused. In previous years, the annual contractor awards in the STIP were as high as \$1.2 billion, with about 50 percent used for meeting asset management goals. In this STIP, the annual contractor awards average \$1.1 billion, and nearly 84 percent is aimed at meeting asset management goals. The opportunities to expand the system – widening a busy two-lane road to four lanes to reduce congestion and make systematic safety improvements, or building a new roadway or interchange to help promote business development and bring jobs to the state – are minimal. The financial capacity to reconstruct and modernize our interstate system is also minimal.

Missourians rely on a modern and safe transportation system to get to work, school and everywhere in between. A healthy transportation infrastructure ensures businesses can operate and grow. Essentially, transportation is what keeps Missouri moving. Missourians must work together and recognize that investments in transportation are part of the solution for the state's growth and prosperity.

Revenue

Federal

The largest source of transportation revenue is from the **federal government** including the 18.4-cents per gallon tax on gasoline and 24.4-cents per gallon tax on diesel fuel. The last time either tax was increased was in 1993. Other sources include various taxes on tires, truck and trailer sales, and heavy vehicle use. These highway user fees are deposited in the federal Highway Trust Fund and distributed to the states based on formulas prescribed by federal law through transportation funding acts. Also, included are COVID-19 Relief Fund allocations to help mitigate the financial impact of the pandemic. This revenue source also includes multimodal and highway safety grants (see Section 7 for a summary of all multimodal operations). Approximately 41 percent of Missouri's transportation revenue comes from the federal government.

State

The next largest source of transportation revenue is from the **state fuel tax**. Fuel taxes represent the state share (approximately 27 percent is distributed to cities and counties) of revenue received from the state's 17-cent per gallon tax on gasoline and diesel fuels which must be spent on highways and bridges. This revenue source also includes a 9-cent per gallon tax on aviation fuel which must be spent on airport projects (see Section 7). These tax revenues provide approximately 24 percent of transportation revenues. The state motor fuel tax is not indexed to keep pace with inflation, and no rate increase has occurred since 1996.

MoDOT receives a portion of the **state sales tax** paid on the purchase or lease of motor vehicles. This revenue source also includes the sales tax paid on aviation fuel which is dedicated to airport projects (see Section 7). These tax revenues provide approximately 16 percent of transportation revenues. In November 2004, voters passed constitutional Amendment 3, which set in motion a four-year phase in, redirecting motor vehicle sales taxes previously deposited in the state's general revenue fund to a newly created State Road Bond Fund. In state fiscal year 2009, the process of redirecting motor vehicle sales taxes to transportation was fully phased in, and the rate of growth in this revenue source slowed dramatically. Starting July 2013, state legislation eliminated the state motor vehicle use tax. The state motor vehicle use tax was replaced with the state motor vehicle sales tax which directs more of the tax to local government agencies.

Vehicle and driver licensing fees include the state share of revenue received from licensing motor vehicles and drivers. This revenue source also includes fees for railroad regulation which are dedicated to multimodal programs (see Section 7). These fees provide approximately 12 percent of transportation revenues. Similar to motor fuel tax, the motor vehicle and driver licensing fees are not indexed to keep pace with inflation, and most have not increased since the 1980's.

The interest earned on invested funds and other miscellaneous collections provides approximately 5 percent of transportation revenues. Cash balances for roads and bridges are declining. As referenced in Table 1 in Section 5-12, the cash balance of all funds for roads and bridges is expected to decline from \$833 million at the beginning of fiscal year 2022 to approximately \$584 million by the end of fiscal year 2026. Other miscellaneous collections include construction cost reimbursements from local governments and other states, proceeds from the sale of surplus property and fees associated with the Missouri logo-signing program.

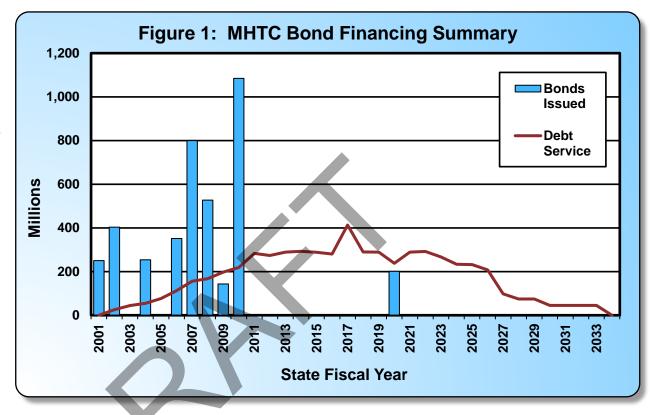
The state **General Revenue Fund** for the Governor's Transportation Cost Share Program, Governor's Focus on Bridges' debt service payments and multimodal programs provide 2 percent of transportation revenue (see Section 7).

Bonding

While not a true revenue, **bonding** is a method of financing used by the Missouri Highways and Transportation Commission (MHTC) to deliver needed transportation improvements. Statutory authority was established in May 2000 for the MHTC to begin borrowing money, now called senior lien bonds. The **senior lien** bonds were limited to a total issuance of not more than \$2.25 billion. The lien

was closed after \$907 million was issued from 2001 to 2004. The MHTC will issue no additional bonds under this lien. Bonding is not a source of funding; it is a method of financing. It is debt that must be repaid along with interest payments.

In November 2004, Constitutional **Amendment 3** was approved by Missouri voters. Amendment 3 redirects motor vehicle sales taxes to transportation. In accordance with this constitutional change, MoDOT borrowed money and dedicated the funds to the *Smoother, Safer, Sooner* program. The Amendment 3 revenues are used for principal



and interest payments on Amendment 3 debt. MoDOT borrowed \$2 billion authorized by Amendment 3 in fiscal years 2006 to 2010.

In fiscal year 2009, MoDOT borrowed \$143 million for a portion of the new Interstate 64, a design-build project in the St. Louis region. For the first time, MoDOT secured bonds primarily with federal funds, rather than state funds. These bonds are called Federal Reimbursement or **Grant Anticipation Revenue Vehicle** (**GARVEE**) bonds. In fiscal year 2010, MoDOT borrowed \$100 million additional GARVEE bonds for the new Mississippi River Bridge project and \$685 million for the Safe and Sound Bridge Improvement Program. The GARVEE principal and interest is scheduled to be repaid through state fiscal year 2033. MoDOT sold \$928 million of GARVEE bonds.

In 2020, MoDOT borrowed \$201 million and plans to borrow an additional \$100 million in 2022 for the Governor's Focus on Bridges Program. The bond proceeds will be used to fund the costs to plan, design, construct, reconstruct, rehabilitate and make significant repairs to 215 bridges on the state highway system. General Revenue Fund allocations of \$45.5 million will be made available for seven years for debt service payments.

In 2023 and 2026, MoDOT plans to borrow \$500 million in each year. The bond proceeds will be used to fund the costs to plan, design, construct and reconstruct roads and bridges on the state highway system. Amendment 3 revenues will be used for debt service payments.

See Figure 1 for a summary of the MHTC bond financing program. The summary includes calling \$118 million of bonds in 2017, which provides interest savings of \$29 million. The summary does not include future bond issuances.

Other

In 2020, MoDOT borrowed \$62.5 million from the Missouri Transportation Finance Corporation (MTFC)/State Infrastructure Bank (SIB) to help fund the Rocheport Bridge/Mineola Hill INFRA Grant project. Along with federal and state revenue, **existing cash balances** are used each year to remain fiscally constrained. The existing cash balances are made up of federal and state revenue in the State Road Fund, State Highways and Transportation Department Fund, and the State Road Bond Fund. These funds are considered available for funding highway and bridge construction projects.

Expenditures

Missouri's Constitution dictates a portion of state transportation revenues can be appropriated by the General Assembly to **other state agencies**. Appropriations are limited to (1) the Missouri State Highway Patrol (MSHP) to administer and enforce motor vehicle laws and (2) the Missouri Department of Revenue (DOR) to cover the cost of collection. DOR is entitled to the actual cost of collection not to exceed 3 percent of revenues collected. Approximately 93 percent of these expenditures are appropriated to the MSHP, and the remaining 7 percent is appropriated to the DOR. These costs are approximately 10 percent of transportation expenditures.

The state constitution also dictates that **debt service**, which is principal and interest payments on any outstanding state road bonds, must be paid prior to funding MoDOT operations and STIP costs. MoDOT borrowed \$3.8 billion during state fiscal years 2001 to 2010. In state fiscal year 2020, MoDOT borrowed \$201 million and plans to borrow an additional \$100 million in state fiscal year 2022 for the Governor's Focus on Bridges Program. The bond proceeds will be used to fund the costs to plan, design, construct, reconstruct, rehabilitate and make significant repairs to 215 bridges on the state highway system. Debt service for the Focus on Bridges Program will be \$45.5 million annually for seven years. Funding for the debt service payments will be provided by the General Revenue Fund. In state fiscal years 2023 and 2026, MoDOT plans to borrow \$500 million in each year. The bond proceeds will be used to fund the costs to plan, design, construct and reconstruct roads and bridges on the state highway system. Amendment 3 revenues will be used for debt service payments. Also included in the total debt service are annual payments of \$9.2 million starting in state fiscal year 2024 for the Missouri Transportation Finance Corporation (MTFC)/State Infrastructure Bank (SIB) loan to help fund the Rocheport Bridge/Mineola Hill INFRA Grant project. These costs are approximately 11 percent of transportation expenditures. See Figure 1, Section 5-4 for a summary of the MHTC bond financing program.

Administration includes activities such as audits and investigations, financial services, human resources, communications, governmental relations and legal services. The dollars associated with administering self-insurance plans and contributions to retiree medical plans are included in this disbursement category. Administration is approximately 2 percent of transportation expenditures.

Safety and Operations includes maintenance, traffic, highway safety and motor carrier services. Maintenance and traffic costs, approximately 93 percent of safety and operations costs, include funding for activities such as snow removal, signing, striping, litter control, mowing, maintaining roadsides and rest areas, completing routine road and bridge repairs, repairing guardrail and median guard cable, and traffic signal operations. The Highway Safety and Traffic Division, approximately 6 percent of safety and operations costs, implements programs addressing behavioral traffic safety issues. Emphasis areas include high-risk drivers, serious crash types and vulnerable roadway users. Safety strategies include enforcement (manpower, training and equipment), education (promotional materials, campaigns and educational/awareness programs) and engineering (data collection/evaluation and high accident location assessments). Division staff works with safety advocates statewide to implement the Motor Carrier Safety Assistance Plan and Missouri's Strategic Highway Safety Plan to reduce traffic crashes, prevent serious injuries and save lives. This category includes the Highway Safety Program, Motor Carrier Safety Assistance Program, and Motorcycle Safety Trust Fund. The Motor Carrier Services Division, approximately 1 percent of safety and operations costs, is the one-stop shop for commercial vehicle licensing and permits, and works with commercial vehicle safety and compliance. Commercial vehicles include trucks, tractor-trailers, buses, limousines and other vehicles that transport property, passengers or hazardous materials. Safety and operations costs are approximately 19 percent of transportation expenditures.

MoDOT's continued investment in the **fleet, facilities and information systems** infrastructure is necessary to support the safety and operations and program delivery. Annual costs to maintain MoDOT's fleet, facilities and information systems are included in this disbursement category. These costs are approximately 3 percent of transportation expenditures.

The **Multimodal** Division works with cities, counties and regional authorities to plan improvements for public transit, railroad, aviation, waterway facilities and freight development in Missouri. These costs are approximately 3 percent of transportation expenditures. See Section 7 for further information on Multimodal Operations.

The **program delivery operating costs** are costs associated with implementing MoDOT's construction program which primarily includes in-house preliminary engineering, construction engineering and right of way incidentals as identified in Sections 3 and 4. These costs are approximately 5 percent of the transportation expenditures. All remaining revenues are made available for the **highway and bridge construction program.** This category encompasses payments to contractors for construction projects, right of way purchases, consultant engineering, utility relocations and federal funding for local governments that passes through MoDOT's budget. Contractor payments encompass the majority of construction program expenditures. Contractor payments, right of way purchases, consultant engineering, utility relocations and federal pass through payments are approximately 47 percent of the transportation expenditures.

Sections 5-1 through 5-6 describe the overview of all revenue and expenditures for the Missouri Department of Transportation, which includes the Highway and Bridge Construction Program, Multimodal and Highway Safety. The remaining Sections contain only projections of future revenue and expenditures for the Highway and Bridge Construction Program. Highway Safety programs not intended for road improvements are included in Section 6. Multimodal programs are included in Section 7.

<u>Projections of future revenues and expenditures for the Highway and Bridge Construction Program as determined by cash flow analysis.</u>

The following provides a description of each revenue and expenditure category and how they are projected.

Revenue

• Federal reimbursements

- o Annual obligation limitation is \$1,029 million in 2022 and remains the same through 2026. Obligation limitation is estimated to be 99 percent of apportionments. Obligation limitation is a restriction or "ceiling" on the amount of federal assistance that can be programmed to projects (obligated) during a specific time period. It is a statutory budgetary control that does not affect the apportionment or allocation of funds. Rather, it controls the rate at which the funds may be used.
- The Coronavirus Response and Relief Supplemental Appropriations Act (CRRSAA) allocated \$234.8 million to Missouri in state fiscal year 2021.
- o MoDOT estimates an average of \$1,128 million of federal reimbursements in fiscal year 2022 to fiscal year 2026.
- o Additional detail regarding federal funding starts on Section 5-17.

Motor fuel taxes

- Projections are based on historical data and gasoline and diesel consumption projections from the U.S. Energy Information Administration's Annual Energy Outlook 2020 (AEO 2020) for the region (region includes: ND, SD, NE, KS, MO, IA, and MN).
- o In fiscal year 2022, MoDOT estimates \$511 million of motor fuel tax receipts, growing to \$514 million in 2023, and then declining, as we expect Missourians will turn to more fuel-efficient vehicles due to Corporate Average Fuel Economy (CAFE) standards that reduce energy consumption by increasing the fuel economy of vehicles. While good for the environment, these actions erode motor fuel tax revenues. The greater fuel economy of vehicles will off-set increases in vehicle miles traveled.

Motor vehicle & driver licensing fees

- o Projections are based on historical data and drivers' licensing renewal data from the Department of Revenue.
- o In fiscal year 2022, MoDOT estimates \$304 million of motor vehicle and driver licensing fee receipts, growing to \$316 million in fiscal year 2026, an annual growth rate of 1.00 percent.

• Motor vehicle sales tax

- o Projections are based on historical data, real disposable income estimates from the AEO 2020.
- o In fiscal year 2022, MoDOT estimates \$368 million of motor vehicle sales tax receipts, growing to \$410 million in fiscal year 2026, an annual growth rate of 2.0 percent through 2023 and 3.0 percent thereafter.

Interest and Miscellaneous Revenue

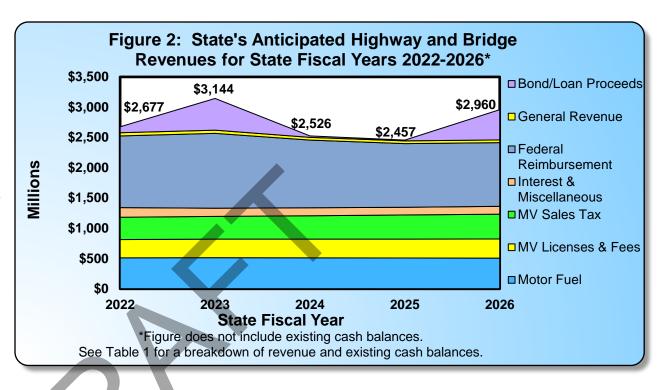
- o Projections are based on 0.73 percent earnings rate for interest revenue and historic receipts for miscellaneous revenue.
- MoDOT estimates \$158 million of interest earned on invested funds and other miscellaneous receipts in fiscal year 2022 will
 decrease to \$129 million in fiscal year 2026. This category includes construction project cost reimbursements from local
 governments and other states.

Bond/Loan proceeds

- O Bond proceeds to fund the costs to plan, design, construct, reconstruct, rehabilitate and make significant repairs to 215 bridges on the state highway system for the Governor's Focus on Bridges Program. In fiscal year 2020, MoDOT borrowed \$201 million and plans to borrow an additional \$100 million in fiscal year 2022. General Revenue Fund allocations of \$45.5 million will be made available for debt service payments.
- o In fiscal years 2023 and 2026, MoDOT plans to borrow \$500 million in each year. The bond proceeds will be used to fund the costs to plan, design, construct and reconstruct roads and bridges on the state highway system. Amendment 3 revenues will be used for debt service payments.
- o MTFC/SIB loan proceeds of \$62.5 million to fund the Rocheport Bridge/ Mineola Hill INFRA Grant project.

Total Revenue

The stability and predictability of future transportation revenues is subject to many variables; however, using the U.S. Energy Information Administration's projections, Figure 2, Section 5-9 provides an estimate of Missouri's transportation revenues which includes bond and loan proceeds for state fiscal years 2022 through 2026. As shown in Figure 2, estimated revenue increases from \$2.7 billion in 2022 to \$3.1 billion in 2023, and then decreases to \$3.0 billion in 2026. See Table 1, Section 5-12 for a breakdown of revenue.



Expenditures

- Other State Agencies
 - o Projections are based on historical amounts with an annual growth rate assumption of 1.5 percent.
 - o In fiscal year 2022, MoDOT estimates \$293 million of other state agency expenditures, growing to \$311 million in fiscal year 2026.

Debt Service

- o Projections are based on the repayment of outstanding state road bonds and MTFC/SIB loan to help fund the Rocheport Bridge/Mineola Hill INFRA Grant project.
- Amounts include the planned borrowing of \$100 million in state fiscal year 2022 for the Focus on Bridges Program and \$500 million in state fiscal years 2023 and 2026 for Amendment 3.
- o Amounts do not include capital or operating lease payments which are included in operating costs.
- In fiscal year 2022, MoDOT estimates \$294 million of debt service expenditures, increasing to \$299 million in fiscal year 2026.

- Operating Costs (includes Administration; Safety and Operations; Fleet, Facilities and Information Systems; Multimodal; and Program Delivery Operating costs)
 - O Projections are based on the fiscal year 2021 budget and fiscal year 2022 appropriations request; the personal service and fringe benefits growth rate assumption is based on the fiscal year 2022 Department Requested Pay Strategies, 2.0 percent cost of living adjustments starting in 2024 for every other year and 2.0 percent staff increase in 2023; an additional \$15.0 million in 2022 and 2023 and \$12.5 million in 2024 for the maintenance asset management deficit program; and an additional \$5.0 million for expense and equipment each year, not cumulative, starting in 2023.
 - o In fiscal year 2022, MoDOT estimates \$801 million of operating expenditures, growing to \$838 million in fiscal year 2026, an average annual growth rate of 1.1 percent.

• Construction Program expenditures

- o Projections are based on a cash flow model that calculates payment schedules of MoDOT's active and future construction projects as provided in Section 4 of the STIP.
- o Contractor payments, right of way purchases, consultant engineering, accelerated program payments, suballocated federal funding for local governments and utility relocation costs are included.
- o In fiscal year 2022, MoDOT estimates \$1,337 million of construction program disbursements that grow to \$1,476 million in fiscal year 2023, and then gradually decrease to \$1,307 million in 2026. See Table 1, Section 5-12 for further details on the Construction program expenditures.

Total expenditures

Consistent with future transportation revenues, future transportation expenditures are also subject to many variables; however, using historical trends and various economic indicators, Figure 3, Section 5-11 provides an estimate of Missouri's transportation expenditures for state fiscal years 2022 through 2026. As shown in Figure 3, estimated transportation expenditures (including costs associated with state advance construction projects, see Section 5-18 through 5-20 for further discussion on state advance construction projects), will grow from \$2.7 billion in fiscal year 2022 to \$2.9 billion in fiscal year 2023, and then decrease to \$2.8 billion by 2026.

From fiscal years 2022-2026, total expenditures exceed total revenue by \$250 million, which is offset by projected cash balances totaling approximately \$833 million available at the beginning of fiscal year 2022. The construction expenditures are derived from the cash flow analysis on the 2022-2026 Highway and Bridge Construction Schedule (Section 4). Assumptions for the construction program expenditures are in the next subsection. The remaining expenditures are expected to have inflationary growth as outlined above. See Table 1 in Section 5-12 below for a breakdown of expenditures by each budget category.

Missouri's Statewide **Transportation Improvement** Program (STIP) includes a fiveyear plan of highway and bridge construction projects, which is financially constrained for each fiscal year. Table 1 provides the cash flow analysis summary for the fiscal year 2022-2026 STIP. An adequate cash flow balance is maintained as determined by projected monthly cash balances in any given year. MoDOT maintains at least a \$250 million cash balance based on debt covenants and cash reserve to manage revenue and expenditure fluctuations. The amounts only include revenues and disbursements dedicated to highways and bridges since Multimodal and a portion of Highway Safety funding cannot be included in the minimum cash balance.

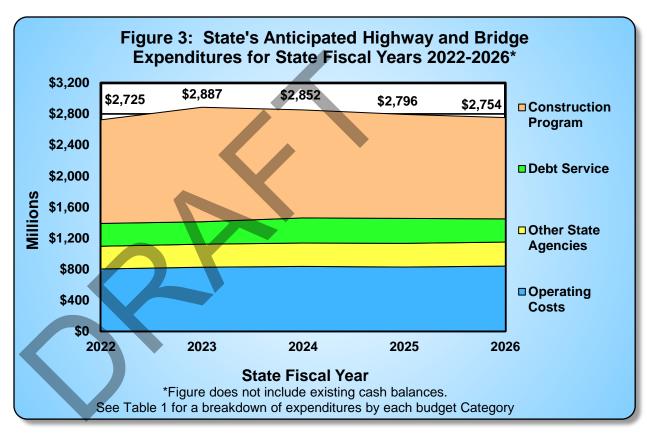


Table 1: MoDOT Construction Cash Flow Projections for Roads and Bridges for Fiscal Years 2022-2026

	Dollars in Millions														
	Additions to Cash Balance Subtractions from Cash Balance														
	←														
	Beginning	Federal Reim-	Motor Fuel	Motor Vehicle & Drivers	Motor Vehicle	Interest and	Bond &		Other			Safety and	Fleet, Facilities and Infor-	Total	
Fiscal Year	Cash Balance	burse-	Tax Revenue	Licensing		Misc.	Loan	General Revenue	State Agencies	Debt Service	Admin- istration	Opera- tions	mation Systems	Construction Disbursements**	Ending Cash Balance
2022	\$832.9	\$1,184.8	\$510.6	\$303.6	\$367.7	\$158.4	\$100.0	\$52.1	\$292.9	\$294.2	\$56.1	\$515.9	\$90.9	\$1,475.4	\$784.7
2023	\$784.7	\$1,236.6	\$514.5	\$306.6	\$375.0	\$135.5	\$524.4	\$51.6	\$297.3	\$288.8	\$57.9	\$523.6	\$91.5	\$1,627.6	\$1,042.2
2024	\$1,042.2	\$1,117.7	\$511.9	\$309.7	\$386.3	\$130.2	\$24.8	\$45.5	\$301.8	\$323.8	\$59.7	\$527.7	\$92.0	\$1,546.8	\$716.5
2025	\$716.5	\$1,050.7	\$509.3	\$312.7	\$397.9	\$127.8	\$13.3	\$45.5	\$306.3	\$322.5	\$60.9	\$516.9	\$92.2	\$1,496.9	\$378.0
2026	\$378.0	\$1,052.8	\$506.8	\$315.8	\$409.8	\$129.3	\$500.0	\$45.5	\$310.9	\$ 298.7	\$62.8	\$523.8	\$92.7	\$1,465.1	\$584.0

^{*}Includes regular federal funds, federal advance construction conversions and sub-allocated pass-through funds to local governments.

Construction Program

The anticipated expenditures for active construction projects awarded in prior fiscal years and the future construction projects programmed in the STIP, as provided in Section 4, are summarized in the following discussion. For example, a construction contract awarded today can result in contractor payments over multiple years as the project is completed. The future award amount assumptions and the contractor payments assumptions resulting from the cash flow analysis are summarized in Table 2. Other expenditures are included in the Highway and Bridge Construction Program in addition to awards. These other expenditures include utility relocation payments, right of way payments, MoDOT and consultant engineering, and accelerated program payments, as well as suballocated federal dollars that pass through MoDOT to local governments. The Total Construction Disbursements in Table 2 below (blue line) match the Construction Disbursements from Table 1 in Section 5-12 (blue column).

^{**} Includes engineering, payments (see Section 4) and sub-allocated funds to local governments. See Table 2, Section 5-13 (blue line) for further analysis.

Table 2: STIP construction awards versus contractor payments

Ho	How we budget for STIP projects (dollars in millions)									
	Award	FY22	FY23	FY24	FY25	FY26	Future FY			
Prior FY Remaining Balance	\$1,117.0	\$685.8	\$431.2	-	-	-	-			
FY22	\$1,118.9	\$391.6	\$391.6	\$335.7	-	-	-			
FY23	\$1,150.0	-	\$402.5	\$402.5	\$345.0	-	-			
FY24	\$1,150.0	-	_	\$402.5	\$402.5	\$345.0	-			
FY25	\$1,050.0	-	-	-	\$367.5	\$367.5	\$315.0			
FY26	\$1,050.0	-	-	-	-	\$367.5	\$682.5			
Contractor Payments:		\$1,077.4	\$1,225.3	\$1,140.7	\$1,115.0	\$1,080.0				
Utility Relocation Payments		\$3.7	\$3.7	\$3.7	\$3.7	\$3.7				
Right of Way Payments		\$20.0	\$20.0	\$20.0	\$20.0	\$20.0				
MoDOT and Consultant Engineering		\$198.5	\$211.6	\$214.6	\$215.1	\$218.3				
Transportation Cost Share – Local Pass Through		\$9.5	-	-	-	-				
Federal Pass Through *		\$150.8	\$150.8	\$150.8	\$126.1	\$126.1				
Payments**		\$15.5	\$16.2	\$17.0	\$17.0	\$17.0				
Total Construction Disbursements		\$1,475.4	\$1,627.6	\$1,546.8	\$1,496.9	\$1,465.1				

^{*} Federal transportation dollars paid directly to local public agencies.

^{**} Payments include dollars to be paid back for accelerating a project or payments to others. Payments do not include GARVEE debt service payments.

Table 3 summarizes the total available funding for the highway and bridge construction program for state fiscal years 2022-2026 based on cash flow projections. These amounts do not include sub-allocated federal funds since they are administered by local governments.

Table 3: Highway and Bridge Construction Funding Summary

Dollars in Millions

State Fiscal Year	2022	2023	2024	2025	2026	Total
Available for Construction	\$1,118.9	\$1,150.0	\$1,150.0	\$1,050.0	\$1,050.0	\$5,518.9
Available for Right of Way & Utilities	\$23.7	\$23.7	\$23.7	\$23.7	\$23.7	\$118.5
Available for Payments	\$78.6	\$79.3	\$80.1	\$80.1	\$61.8	\$379.9
Available for Engineering	\$203.4	\$209.3	\$212.4	\$213.3	\$216.6	\$1,055.0
Total Available	\$1,424.6	\$1,462.3	\$1,466.2	\$1,367.1	\$1,352.1	\$7,072.3

Table 4 summarizes the programmed levels for state fiscal years 2022-2026. State Fiscal Years 2025 and 2026 are purposefully under programmed compared to the available amounts to accommodate unforeseen changes.

Table 4: Highway and Bridge Construction Program Summary

Dollars in Millions

State Fiscal Year	2022	2023	2024	2025	2026	Total
Programmed for Construction	\$1,252.5	\$952.8	\$1,100.2	\$363.7	\$250.0	\$3,919.2
Programmed for Right of Way & Utilities	\$48.4	\$32.1	\$15.3	\$7.9	\$1.7	\$105.4
Programmed for Payments	\$96.6	\$88.3	\$97.7	\$86.4	\$63.0	\$432.0
Programmed for Engineering	\$171.4	\$130.3	\$98.8	\$32.9	\$24.6	\$458.0
Total Programmed	\$1,568.9	\$1,203.5	\$1,312.0	\$490.9	\$339.3	\$4,914.6

^{*} If the cumulative construction amount is in excess of the cumulative amount programmed after the last letting of SFY 2022, MoDOT will delay SFY 2022 projects to outer years of the STIP and/or utilize the MoDOT available cash balance (demonstrated on Table 1, Section 5-12) funding to ensure fiscal constraint.

Funding Distribution

The Missouri Highways and Transportation Commission approved a funding distribution method in January 2003. It was developed with extensive public involvement and is consistent with MoDOT's Mission, Values and Tangible Results. Various modifications were approved in 2004, 2006, 2011 and 2012.

A modification in February 2016 resulted in several changes:

- Increased the Safety Program from \$25 million to \$35 million, of which \$3 million is set aside for a Statewide Safety Program.
- Eliminated the Major Projects and Emerging Needs category. All remaining funds now flow to the Flexible category.
- Allocated half of the Transportation Alternatives funds for MoDOT use for ADA transition plan compliance.
- Revised Multimodal funding to include federal funds.
- Released unallocated SFY 2018 Cost Share funds for district use.

A modification in January 2017 resulted in several changes:

- Reactivated the suspended Cost Share program, at \$10 million in 2018, \$15 million in 2019 and \$25 million in each year, thereafter.
- Created the Asset Management Deficit Program, at \$10 million per year, starting in 2018. The Asset Management Deficit Program allocates funds to districts to help meet MoDOT's asset management goals.

A modification in January 2018 resulted in a couple changes:

- Increased funding for the Cost Share Program to \$30 million in fiscal year 2021, \$35 million in 2022, \$40 million in 2023, \$45 million in 2024 and annually thereafter.
- Beginning in fiscal year 2021, distribute the current \$32 million of district-distributed safety funds based on a three-year average of the number of fatalities and serious injuries on the state highway system.

A modification in February 2019 resulted in several changes:

- Create the Asset Management category that will replace the TCOS category in fiscal year 2022. The allocation will be based on needs identified in MoDOT's Asset Management Plan.
- Create the Major Bridge category that will replace the Statewide Interstate and Major Bridge Program in fiscal year 2022.
- Create the System Improvement category that will replace the Flexible Funds category in fiscal year 2022.
- Create a deduction for engineering; eliminate the Asset Management Deficit Program.

A modification in March 2021 resulted in a change:

- Removed the sunset on the asset management deficit program.

The following steps outline the distribution of funds for the Highway and Bridge Construction Program.

Of the total funds available for awards, right of way, utilities, payments, and engineering, including federally earmarked funds:

- **Step 1:** Deduct federally sub-allocated pass-through funds designated for specific purposes (amount varies). This includes the following: the Off-System Bridge Replacement and Rehabilitation Program for county bridges, the Urban Surface Transportation Program for large city transportation improvements, the Congestion Mitigation and Air Quality Program for air quality improvements in the St. Louis and Kansas City regions, the Transportation Alternatives Program for regional improvements, the Recreational Trails program, the Rail/Highway Crossing Program, the Highway Planning & Research Program, and the Metropolitan Planning Program. Additional information about these programs may be found in Section 6.
- **Step 2:** Deduct state and federal funding for other transportation modes (aviation, railways, transit and waterways) (amount varies). This funding cannot be used for roads and bridges.
- **Step 3:** Deduct the repayment of borrowed funds for projects accelerated through bond financing (amount varies). Excludes GARVEE bonds.
- **Step 4:** Beginning in Fiscal Year 2022, deduct engineering budget.
- **Step 5:** Deduct funding for specific funding sources (amount varies). This includes categories such as Statewide Transportation Alternatives funds, Open Container safety funds, and other uniquely distributed funds.
- **Step 6:** Deduct funding for the Cost Share Program (amount varies). Deduct \$30 million, \$35 million in 2022, \$40 million in 2023, \$45 million in 2024 and \$45 million in each year thereafter.
- **Step 7:** Deduct funding contributed by Partnering Agencies (amount varies). These are funds dedicated to specific projects such as a city's portion of a cost share or cost participation project.
- **Step 8:** Deduct funding for project savings and adjustments (amount varies). Savings or over-runs are credited or debited to specific districts or programs. Adjustments for certain types of planning studies are debited from specific districts.

Of the remaining funds available for road and bridge improvements:

Step 1: Beginning in Fiscal Year 2022 and every year thereafter, allocate \$29 million for Safety Projects. Distribute \$27 million based on a three-year average of the number of fatalities and serious injuries on the state highway system. Allocate \$2 million for statewide safety initiatives.

- **Step 2:** Beginning in fiscal year 2022 and every year thereafter, establish an Asset Management funding category. The category allocation amount is based on needs identified in MoDOT's Asset Management Plan and will be reviewed and updated, if necessary, annually. These amounts will include inflation consistent with MoDOT's Asset Management Plan. The allocation is distributed as follows:
 - Major Bridges (bridges 1000 feet or greater in length)
 - Asset Management Remaining asset management total distributed based on formulas that average:
 - o Percent of total Vehicles Miles Traveled (VMT) on the National Highway System and remaining arterials.
 - o Percent of square feet of typical state bridge deck (bridges less than 1000 feet in length) on the total state system.
 - o Percent of total lane miles of National Highway System and remaining arterials.
- **Step 3:** Beginning in Fiscal Year 2022 and every year thereafter, allocate remaining funds to System Improvements. Funds must be first used to meet asset management goals, and then remaining funds may be used for other priorities.

Distribution based on the average of:

- Percent of total population.
- Percent of total employment.
- Percent of total VMT on the National Highway System and remaining arterials.

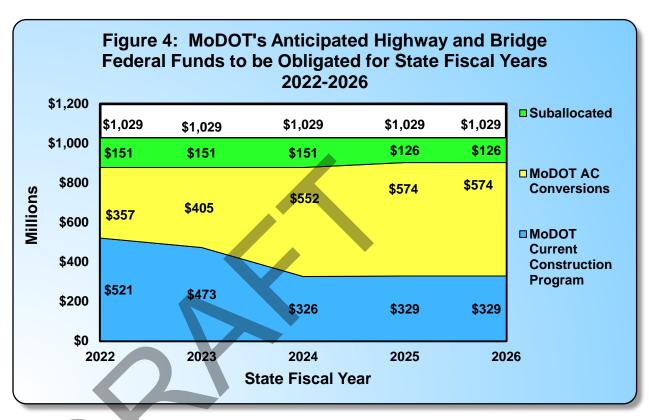
Federal Funding

The Fixing America's Surface Transportation (FAST) Act is five-year legislation to improve the Nation's surface transportation infrastructure, including our roads, bridges, transit systems, and rail transportation network. The bill reforms and strengthens transportation programs, refocuses on national priorities, provides long-term certainty and more flexibility for states and local governments, streamlines project approval processes, and maintains a strong commitment to safety.

The FAST Act expired on September 30, 2020, but was extended with the Continuing Appropriations Act, 2021, and other Extensions Act (P.L. 116-159) for an additional year, while Congress works on a new federal surface transportation bill.

From Fiscal Year 2016 to Fiscal Year 2020, Missouri received an average of about \$1 billion in federal transportation dollars per year, which represents an increase of 9.8 percent over the previous federal bill – MAP 21.

Our forecasted federal revenue is based on our anticipated annual obligation limitation, which is the annual funding made available through the appropriations bill rather than the funding authorized in the surface transportation act. Federal funding for the 2022-2026 STIP will be obligated for the following (1) suballocated funding that flows through MoDOT to local governments, (2) converting advance construction projects and (3) current construction program. First, suballocated federal funds will pass through MoDOT to local governments. Second, MoDOT will convert advance construction projects to regular federal funds (see Sections 5-18 through 5-20 for further information on advance construction). Lastly, any



remaining federal funding will be available for the current construction program. See Figure 4, Section 5-18 for federal obligation authority assumptions used for the 2022-2026 STIP.

Advance Construction (AC)

MoDOT uses a federal funding tool called advance construction to maximize the receipt of federal funds and provide greater flexibility/efficiency in matching federal aid categories to individual projects. Advance Construction (AC) is an innovative financing technique, which allows states to initiate a project using non-federal funds, while preserving eligibility for future federal aid. Eligibility means the Federal Highway Administration (FHWA) has determined the project qualifies for federal aid; however, no present or future federal aid is committed to the project. States may convert the project to regular federal aid provided federal aid is available for the project. AC does not provide additional federal funding, but simply changes the timing of receipts by allowing states to construct projects with state or local money and seek federal aid reimbursement in the future.

MoDOT began using AC in 1992 and will continue to use it in future years. MoDOT generally utilizes AC for National Highway Performance Program (NHPP) and Surface Transportation Block Grant Program (STBG) projects or when sufficient obligation limitation is not available.

MoDOT anticipates sufficient revenue exists to cover new AC projects, as shown in Table 1, Section 5-12. Funding sources include existing cash balances, state motor fuel, motor vehicle sales tax and motor vehicle licensing and fees revenue, federal reimbursement (includes conversion of AC), interest and miscellaneous revenue as shown in Figure 2, Section 5-9.

Table 5, Section 5-20, provides MoDOT's AC forecast, which shows the projected balance at the end of each fiscal year. Generally, state funds pay for new AC project expenditures until federal aid is available. Once federal aid is available, the projects are converted to federal funds and previous state expenditures are reimbursed. The oldest projects are converted first, if possible, to maximize federal aid reimbursement. Which projects are converted also depends on what federal funds are made available. The AC balance is driven by the relationship between available federal funds and the construction program. For example, if available federal funds are more than the size of the construction program, the AC balance will decrease. The amounts in Table 5 are based on MoDOT's AC forecast. Also included in Table 5 are AC conversions of projects from prior STIPs. The amounts are subject to change based on future federal apportionment amounts and categories.

Table 5: MoDOT's Advance Construction Forecast Estimates

Dollars in Millions

State Fiscal Year	2022	2023	2024	2025	2026
Beginning AC Balance*	\$357	\$405	\$602	\$856	\$1,005
Plus: New AC Projects (incl. Unprogrammed)**	\$405	\$602	\$806	\$723	\$723
AC Subtotal	\$762	\$1,007	\$1,408	\$1,579	\$1,728
Less: AC Conversions (prior STIP projects)	\$357	\$0	\$0	\$0	\$0
Less: AC Conversions (incl. Unprogrammed)**	\$0	\$405	\$552	\$574	\$574
Estimated Ending AC Balance	\$405	\$602	\$856	\$1,005	\$1,154

The timing on the distribution of obligation limitation and August Redistribution and the availability of federal funding categories may impact projects programmed as AC-State and Federal Program funds at the time of federal authorization. MoDOT anticipates sufficient revenues exist to cover these differences at the time of federal authorization, as shown in Table 1, Section 5-12. Funding sources include existing cash balances, state motor fuel, motor vehicle sales tax and motor vehicle licensing and fees revenue, federal reimbursement (includes conversion of AC), interest and miscellaneous revenue as shown in Figure 2, Section 5-9.

This STIP does not contain a listing of partial AC projects, as previous STIPs have. Projects will be wholly federal funded, AC, or state funded.

The chart below is the Federal Funds Supplement. The Federal Funds Supplement compares the projected available federal funds, by category, with the proposed programmed use of federal funds.

^{*}Estimated Beginning AC Balance

^{**}Additional projects will be programmed in outer years of the STIP

Federal Funds Supplement (dollars in millions)

Table 6
Federal Funding Categories - Apportionment Levels³

	March 2021	Est. 2022	•	•	•	•	
	Balances	Apportionment	2022 ¹	2023 ²	2024 ²	2025 ²	2026 ²
NHPP	598.6	567.4	1166.1	1013.3	1060.2	989.3	1383.8
STBG	141.9	196.4	338.3	510.3	701.0	891.0	1084.1
HSIP	22.5	58.8	81.3	103.6	97.8	128.6	186.4
NHFP	38.1	34.9	73.0	29.6	43.0	39.9	62.6
Total	801.1	857.5	1658.6	1656.9	1902.0	2048.8	2716.9

Table 7 Federal Funding Categories - Program Levels³

	2022	2023	2024	2025	2026
NHPP	720.2	520.6	638.4	172.9	132.7
STBG	24.3	5.7	6.3	3.3	14.5
HSIP	36.5	64.6	28.0	1.0	0.1
NHFP	78.3	21.6	38.0	12.2	6.5
Total	859.2	612.5	710.7	189.4	153.8

¹Includes federal category balances as of March 31, 2021.

Figure 4 in STIP does not include August Redistribution

²Includes previous years available balances (apportionment less program) plus current year estimated apportionment (Assumes apportionment amount remains flat for years subsequent to 2020).

³Apportionments are subject to annual obligation limitation. Obligation limitations (authority) is estimated to be 98 percent of apportionments. Obligation limitation is the annual funding made available through the appropriations bill. Section 5-6 of the STIP provides the additional information regarding the obligation limitation available for programming. Table 1 and Table 2 reflect only MoDOT's share of apportionments and obligation limitation, Local Program funding has been removed. Table 1 reflects apportionment funds available to be applied to the projects programmed in the STIP. Table 2 provides a summary of the projects programmed in the STIP by federal category and is representative of the available obligation limitation.



Section 6 – Federal Programs

Introduction

On December 4, 2015, the President signed into law the Fixing America's Surface Transportation (FAST) Act, which authorizes the federal surface transportation programs for highways, highway safety, transit and rail for the five-year period from 2016 through 2020.

On October 1, 2020, the President signed into law a one-year extension to the Fixing America's Surface Transportation (FAST) Act, which authorizes the federal surface transportation programs for highway, highway safety, transit and rail for 2021.

The "Special Programs" portion of this section includes some of the more unique federal programs.

The "Sub-Allocated Programs" portion of this section includes programs which provide federal transportation funds for cities and counties. Funding for some of these programs are subject to future Commission action.

Special Programs

The following special programs were established, replaced, or continued in FAST:

Disadvantaged Business Enterprise Program

FAST provides funding for Disadvantaged Business Enterprise programs. Missouri receives approximately \$300,000 annually for this program.

On the Job Training Program

FAST provides funding for On The Job Training activities. Missouri receives approximately \$200,000 annually for this program.

Non-State System Bridge Inspection Program

Federal law mandates that bridges must be inspected on a periodic basis. Missouri uses approximately \$1.0 million of Surface Transportation Block Grant funds annually for non-state system bridge inspections.

State System Bridge Inspection Program

Federal law mandates that bridges must be inspected on a periodic basis. Missouri uses approximately \$2 million in performance of these inspections on the state system.

Narrative Cost Allocation Plan - Local Program Oversight and Administration

Federal regulations require state departments of transportation to provide the necessary oversight and administration for sub-allocated programs. The Missouri Department of Transportation (MoDOT) administers the local public agency (LPA) program for cities and counties. A considerable amount of state resources are used to administer the LPA program. MoDOT estimates it costs \$4.9 million annually to administer the LPA program and approximately \$1.0 million annually to perform environmental oversight for LPA projects. Recent guidance provides recipients of federal funds the ability to use a Narrative Cost Allocation Methodology to seek reimbursement for indirect costs associated with administering the federal-aid program. MoDOT will establish a federal project for costs to monitor and oversee the local program and projects administered by local public agencies.

<u>Narrative Cost Allocation Plan – State Program – General Design Activities</u>

Federal regulations require state departments of transportation provide the necessary oversight and administration on delivering projects programmed in its Statewide Transportation Improvement Program (STIP.) A considerable amount of state resources are used by the Design Division in administering projects as they move through the various project phases. MoDOT estimates it costs \$3.3 million to administer the delivery of the STIP on an annual basis. Recent guidance provides recipients of federal funds the ability to use a Narrative Cost Allocation Methodology to seek reimbursement for indirect costs associated with administering the federal-aid program. MoDOT will establish a federal project for design-related costs to monitor and oversee the delivery of the STIP.

Preventive Maintenance Program

Missouri continues to work with the Federal Highway Administration (FHWA) to expand federal funding of our preventive maintenance efforts for qualifying work. These efforts will include both contract and in-house efforts which are deemed preventive maintenance or have other specific approval by FHWA. Missouri typically spends between \$100 to \$150 million per year on preventive maintenance activities. Activities we currently pursue include: striping, Intelligent Transportation Systems (ITS) maintenance, pavement repair or overlays, pavement surface treatments or surface seals, crack sealing, bridge maintenance, and drainage maintenance. We are also working on future activities to include: sign maintenance, signal maintenance, and highway lighting.

Eligible Operating Costs Program

Missouri is working with FHWA to expand federal reimbursement to eligible operating expenses of the state's transportation system. Certain components of the system require ongoing operating costs to provide continuous operation. Missouri typically spends between \$5 and \$10 million per year on operating costs related to traffic signals, highway lighting, and ITS. Operating costs include utilities, labor, administrative costs, and system maintenance costs.

Prioritization of Projects to Improve Freight Movement Program

Efficient movement of freight is critical to the economy, jobs and quality of life in Missouri. Freight movement is completely dependent on the reliability, condition, and safety of the transportation system. FAST created a new federal funding category, the National Highway Freight Program, for projects that improve the efficient movement of freight. These projects implement the strategies identified in the Missouri Freight Plan. Activities include replacement of load-posted bridges, technology to improve the flow of freight, truck parking facilities, and geometric improvements to interchanges and ramps. The projects are included in the STIP and also identified in the Missouri Freight Plan Appendix G (see http://www.modot.org/othertransportation/freight/FreightPlan.htm).

Open Container Penalty Transfer

Section 154 (Open Container) penalty transfer funds are used to address system-wide safety initiatives. Funding from this program has allowed Missouri to implement systemic safety treatments, such as median guard cable which significantly reduced cross-median fatalities. This funding source, approximately \$17 million, will continue to be focused on reducing severe crashes by deploying strategies identified in Missouri's Strategic Highway Safety Plan (https://www.modot.org/sites/default/files/documents/Show-Me ZeroPlan.pdf).

Transportation Investment Generating Economic Recover (TIGER) Program

FAST provides funding through a competitive application process to support projects, including multimodal and multijurisdictional projects which are difficult to fund through traditional federal programs. Successful TIGER projects leverage resources, encourage partnership, catalyze investment and growth, fill a critical void in the transportation system or provide substantial benefit to the nation, region or metropolitan area in which the project is located. https://ops.fhwa.dot.gov/Freight/infrastructure/tiger/index.htm

Infrastructure for Rebuilding America (INFRA) Grant Program

The INFRA program provides dedicated, discretionary federal funding for projects that address critical issues facing our nation's highways and bridges. INFRA advances a pre-existing grant program established in the FAST Act of 2015 and utilizes updated criteria to evaluate projects to align them with national and regional economic vitality goals and to leverage additional non-federal funding. Additionally, the program promotes innovative safety solutions that will improve our transportation system. Grants are awarded by the USDOT through a competitive application process. https://www.transportation.gov/buildamerica/infragrants

Better Utilizing Investments to Leverage Development (BUILD) Grant Program

The BUILD program provides dedicated, discretionary federal funding to invest in road, rail, transit and port projects that promise to achieve national objectives. Previously known as Transportation Investment Generating Economic Recovery, or TIGER Discretionary Grants, Congress has dedicated nearly 8.9 billion for twelve rounds of National Infrastructure Investments to fund projects that have a significant local or regional impact. In 2020, Missouri received \$22.8 million and \$20.8 million jointly with Illinois in BUILD grants. https://ops.fhwa.dot.gov/Freight/infrastructure/tiger/index.htm

<u>Competitive Highway Bridge Grant Program</u> - These funds go toward highway bridge replacement or rehabilitation projects on public roads that demonstrate cost savings by bundling at least two highway bridge projects into a single contract. https://www.fhwa.dot.gov/bridge/chbp/2019grantawards/

Transportation Infrastructure Finance and Innovations Act (TIFIA) Loan Program

The TIFIA program provides Federal credit assistance to nationally or regionally significant surface transportation projects, including highway, transit and rail. https://www.transportation.gov/buildamerica/programs-services/tifia

Surface Transportation System Funding Alternatives (STSFA) Program

The STSFA provides grant opportunities to states to demonstrate user based alternative revenue mechanisms that utilize a user fee structure to maintain the long-term solvency of the Federal Highway Trust Fund. The FAST Act provides that \$15 million in FY 2016 and \$20 million annually from FY 2017 through FY 2020 be made available for this program. https://www.fhwa.dot.gov/fastact/factsheets/surftransfundaltfs.cfm https://www.fhwa.dot.gov/pressroom/fhwa1902.cfm

Accelerated Innovation Deployment (AID) Program

The AID Demonstration program provides funding as an incentive for eligible entities to accelerate the implementation and adoption of innovation in highway transportation projects. FHWA expects approximately \$10 million to be made available for AID grants in each of fiscal years 2016 through 2020. Missouri has received approximately \$3,600,000 in AID program funds. https://www.fhwa.dot.gov/innovation/grants/projects/

State Transportation Innovation Council (STIC) Incentive Program

The STIC Incentive program provides funding for initiatives that support or offset some of the costs of standardizing innovative practices in a state transportation agency. STIC Incentive funds may be used to develop guidance, standards and specifications;

implement process changes; organize peer exchange; or offset implementation costs. STIC Incentive program provides up to \$100,000 annually per state. https://www.fhwa.dot.gov/innovation/stic/incentive_project/

Repurposed Earmarks

Section 125 of the 2016, Section 422 of the 2017, Section 126 of the 2018 and Section 125 of the 2019 U.S. Department of Transportation Appropriations Acts authorized states to repurpose unobligated balances of certain eligible earmarks. MoDOT identified 49 earmarks totaling \$72.6 million in 2016, 8 earmarks totaling \$9.7 million in 2017 and 9 earmarks totaling \$1.2 million in 2019. MoDOT repurposed the eligible earmarks on Statewide Transportation Improvement Program (STIP) projects either already underway or included in the STIP and local projects. The list of eligible earmarks and corresponding projects can be found on MoDOT's web page at https://www.modot.org/media/19860 and at https://www.modot.org/media/26200.

Highway Infrastructure Program (HIP)

The HIP program provides funding for activities eligible under section 133(b) of title 23, United States Code (U.S.C.). The Department of Transportation Appropriations Acts of 2018, 2019, 2020 and 2021 has set aside funds for this program, including suballocation to urbanized areas. In 2019, 2020 and 2021, the appropriation also included funding specifically for the Bridge Replacement and Rehabilitation Program. These specific funds were apportioned to the States based on total deck area of bridges classified as in poor condition in each qualifying State.

Coronavirus Response and Relief Supplemental Appropriations Act of 2021 (CRRSAA)

On December 27, 2020, the Coronavirus Response and Relief Supplemental Appropriations Act of 2021 (CRRSAA), which includes \$900 billion in supplemental appropriations for COVID-19 relief, was signed into law. This funding includes \$50 million nationally for Enhanced Mobility of Seniors and Individuals with Disabilities (Section 5310 formula grants). In Missouri, MoDOT will fully administers the Federal Transit Administration (FTA) Section 5310 program in rural areas (populations less than 50,000) and in small urbanized areas (Columbia, St. Joseph, Joplin, Jefferson City, Cape Girardeau, and Lee's Summit). CRRSAA Section 5310 funding is available for operating assistance at 100% federal share for agencies serving older adults and persons with disabilities. The CRRSAA Section 5310 apportionment for Missouri small urbanized areas is \$141,054 and for Missouri rural areas is \$307,545. St. Louis and Springfield FTA Section 5310 funds are \$352,003 and \$50,792 respectively. The Kansas City Section 5310 allocation of \$231,773 will not be administered by MoDOT.

Coronavirus Response and Relief Supplemental Appropriations Act of 2021 (HIP-CRRSAA funds)

On December 27, 2020, the CRRSAA was enacted into law. These funds are eligible to be used for activities eligible under 23 U.S.C. 133(b) (Surface Transportation Block Grant Program (STBG)) and costs related to to preventive maintenance, routine maintenance, operations, personnel, including salaries of employees (including those employees who have been placed on administrative leave) or contractors, debt service payments, availability payments, and coverage for other revenue losses. The distribution for Missouri is \$234.8 million with \$206.3 million for any area of the state and \$28.5 million for urbanized areas with a population over 200,000.

American Rescue Plan Act of 2021

The \$1.9 trillion American Rescue Plan Act of 2021 was signed into law on March 11, 2021. The bill includes \$30.5 billion for the transit industry. This bill delivers an estimated \$250 million to Missouri transit providers. MoDOT administered transit estimated funding for the following Rescue Plan Act programs:

Section 5311 Rural Transit Program	\$9,058,625
Section 5310 Small Urbanized Area Program	\$141,054
Section 5310 Rural Program	\$307,545
Section 5310 St. Louis Urbanized Area	\$352,003
Section 5310 Springfield Urbanized Area	\$50,792

FTA Public Transportation COVID-19 Research Demonstration Competitive (Section 5312) Grant

MoDOT was selected for an FTA Public Transportation COVID-19 Research Demonstration Competitive Section 5312 grant to support a Statewide Vanpool Pilot program. The grant provides \$450,000 to develop a statewide pilot vanpool program in partnership with Commute with Enterprise.

Sub-Allocated Programs

Sub-allocated programs utilize transportation funds provided under the Fixing America's Surface Transportation (FAST) Act. These programs include the Off-System Bridge, Congestion Mitigation and Air Quality, Surface Transportation Block Grant Programs and Transportation Alternatives. The Missouri Department of Transportation administers these programs through its planning and programming functions in the Jefferson City Central Office and seven district offices around the state. Projects under these programs are typically funded on an 80 percent federal / 20 percent local match basis.

A Reasonable Progress Policy was implemented on January 1, 2005 for all of the sub-allocated programs, and updated on October 5, 2010. This policy ensures Missouri receives the maximum benefit for its federal transportation funds. The policy has two objectives: (1) ensure federal funds will be programmed for a project within three months of the funds being allocated by MoDOT, and (2) ensure once a project is programmed it will be constructed. Transportation Management Areas with a reasonable progress policy in place are exempt from MoDOT's Reasonable Progress Policy.

Information on these programs and MoDOT's Reasonable Progress Policy can be found in the Local Public Agency Manual on MoDOT's web site at http://epg.modot.org/index.php/LPA:136_Local_Public_Agency_(LPA)_Policy

Off-System Bridge Replacement and Rehabilitation Program

This program funds the replacement or rehabilitation of deficient bridges located on roads functionally classified as local or rural minor collectors. \$20.8 million of the state's Surface Transportation Block Grant Program (STBG) apportionment are used on off-system bridges and off-system bridge inspections. The Missouri Highways and Transportation Commission allocates STBG funds to the counties and St. Louis City for this program.

The estimated annual allocation for the Off-System Bridge Replacement and Rehabilitation Program in Missouri is \$20.8 million. These funds are distributed to the counties based on the ratio of the replacement cost of the square footage of deficient bridge deck per county compared to the replacement cost of the square footage of deficient bridge deck in all counties of the state.

Northwest District	\$4,800,000	Northeast District	\$2,500,000
Kansas City District	\$2,600,000	Central District	\$2,100,000
St. Louis District	\$1,800,000	Southwest District	\$3,200,000
Southeast District	\$2,800,000	Statewide Inspections	\$1,000,000

Surface Transportation Block Grant Program

Large Urban Program

This program funds projects such as pavement preservation, bridges, highway expansion, congestion mitigation, safety, environmental mitigation, transit, and pedestrian facilities. FAST mandates that a portion of the Federal Surface Transportation Program funds be spent in the Transportation Management Areas. Transportation Management Areas are urbanized areas with populations greater than 200,000 (large cities). There are four Metropolitan Planning Organizations (MPO) that are responsible for carrying out metropolitan transportation planning in the four Missouri Transportation Management Areas – Mid-America Regional Council in the Kansas City area, East-West Gateway Council of Governments in the St. Louis area, Ozarks Transportation Organization in the Springfield area, and Northwest Arkansas Regional Planning Commission in the Fayetteville-Springdale-Rogers, Arkansas-Missouri area, a small part

of which extends into McDonald County in southwest Missouri. Their allocations are distributed based on their population relative to the state.

The Surface Transportation Block Grant Program has the most flexible funding allocation among the sub-allocated programs. Projects on roads functionally classified as local or rural minor collectors are not eligible for these funds. However, all bridge projects are eligible, regardless of their functional classification.

The MPO's identify regional transportation needs. The MPO's work in coordination with the state and local agencies to address the regional needs, to define the scope of projects, and to identify appropriate project sponsors. Any agency, state or local, who wants to sponsor a project submits an application to the MPO. Projects that MoDOT sponsors compete with all other applications for Large Urban Funding using MPO's defined prioritization and project selection process.

The annual allocation for the Large Urban Program in Missouri is approximately \$73.3 million. This figure includes the urban clusters (populations between 5,000 to 50,000) and small urbanized areas (population between 50,000 to 200,000) within the Kansas City, St. Louis and Southwest district boundaries.

Transportation Alternatives Program

Project examples include facilities for bicycle and pedestrian activities, construction of overlooks for scenic views, control and removal of outdoor advertising, and wildlife crossings. Projects are selected through a selection process. The annual allocation for the Transportation Alternatives Program in Missouri is approximately \$18.6 million, with half provided to the sub-allocated program and half retained for MoDOT use. The half retained by MoDOT will be used for Americans With Disabilities Act (ADA) Transition Plan activities to improve access at crosswalks.

Congestion Mitigation and Air Quality

Project examples include alternative fuel vehicle research, signal coordination, transit services, intelligent transportation systems, bike/pedestrian facilities, rideshare programs, programs to educate the public about air quality ozone issues, construction of high occupancy vehicle lanes and congestion management systems. FAST mandates federal funds for this program be spent on projects that improve air quality in affected areas. Affected areas are defined as areas required by the Clean Air Act to address air quality issues. MoDOT distributes funding to eligible areas for project selection. The Environmental Protection Agency (EPA) determines the geographical boundaries for this program.

The Federal Highway Administration and the EPA establish the Congestion Mitigation and Air Quality Improvement Program funding levels and eligible work types. The purpose of these funds is to reduce transportation-related emissions and improve air quality. A Congestion Mitigation and Air Quality (CMAQ) guidance booklet is available at:

www.fhwa.dot.gov/environment/air_quality/cmaq

Missouri receives approximately \$25 million annually. The Missouri Highways and Transportation Commission approved a funding distribution such that the estimated minimum guarantee of CMAQ funds to Missouri is distributed to East-West Gateway Council of Governments (EWG) in the St. Louis area and Mid-America Regional Council (MARC) in the Kansas City area. The remaining CMAQ funds (the total Missouri CMAQ funds less the estimated minimum guarantee) will be distributed to the areas not meeting federal air quality requirements. EWG (St. Louis area) - \$22 million, MARC (Kansas City area) - \$3 million.

Recreational Trails Program - Department of Natural Resources

The Recreational Trails Program (RTP) is a federally-funded assistance program authorized by the U.S. Congress under the Fixing America's Surface Transportation (FAST) Act. Its purpose is to help states provide and maintain recreational trails and trail-related facilities for both motorized and non-motorized recreational use. Examples of recreational trail uses include hiking, bicycling, in-line skating, equestrian use, boating, off-road motorcycling, all-terrain vehicle riding, four-wheel driving or using other off-road motorized vehicles.

The U.S. Department of Transportation, Federal Highway Administration (FHWA), oversees the RTP and has delegated the administration of the program to each state. In Missouri, the Governor has designated the Department of Natural Resources (DNR) as the agency responsible for administering the RTP.

The Department of Natural Resources has a call for projects each year and distributes the funding in response to recreational trail needs within the state. The Recreational Trails Program grants are scored and ranked by an eight member Missouri Trail Advisory Board which represents diverse trail interest groups. The Recreational Trails Program encourages trail enthusiasts to work together to provide a wide variety of recreational trail opportunities.

The fiscal year 2020 Missouri grantees are shown in the tables on the following pages. The fiscal year 2020 projects were amended to the STIP in March 2021.

For a grant application or to address questions regarding the Recreational Trails Program, call Missouri Department of Natural Resources' Missouri State Parks' Grants Management Section at (573) 751-0848.

Recreational Trails Program - FY2020 Grant Recipients

Grant #	Project Sponsor and Scope of Work	Grant Award	Project Cost
2020-02	Perche Creek Trail, MKT to Gillespie Bridge Road Phase I - Non-Motorized Trails Project	\$250,000	\$1,200,000
	To plan and construct a multi-use concrete trail approximately 1.1 miles with a bridge over Perche Creek.		
	Columbia Parks & Recreation		
2020-03	Piedmont Walk trail Extension Phase 2 – Non-Motorized Trail Project	\$89,469	\$127,666
	To construct a 1,550 ft long, six-foot-wide, and 4" thick asphalt extension of the City's pedestrian trail to tie Handy Park to existing trail in Ash Park.		
	City of Piedmont		
2020-05	Lions Club Park Recreation Trail - Non-Motorized Trail Project	\$129,621	\$205,056
	To construct two trails, one 0.34 mile and one 0.30 mile separated by creek running through existing park including two bridges on either end of trail, 2 ADA picnic areas, 4 ADA park benches, 6 solar powered lights and ADA bathroom renovation.		
	City of Winona		
2020-06	Duquesne Memorial Park – Non-Motorized Trail Project	\$96,886	\$121,107
	To construct an 8' wide and 0.22 mile concrete loop trail and amenities to include benches, trash cans, and landscaping.		
	City of Duquesne		
2020-07	Cassville South Park Trail Improvements – Non-Motorized Trail Project	\$53,101	\$70,432

To renovate 0.55 mile of gravel trail with asphalt paving and installation of 64' of 12" corrugated metal pipe.

City of Cassville

2020-08	The James-Maramec Iron Works Bike Path Restroom Facility – Non-Motorized	\$25,000	\$31,500
	Trail Project		

To install a precast all concrete constructed ADA restroom, fencing and landscaping at the trail head of the St. James-Maramec Iron Works Bike Path.

City of St. James

2020-11 **Finger Lakes ORV Trail Upgrade and Trail Amenities** – Non-Motorized Trail \$49,200 \$61,500 Project

To renovate 9 miles of 8 to 12-foot-wide gravel and dirt trail using gravel and dirt. Install culverts to move water away from the trail surface. Accommodate future expansion by constructing a widened trail for machines greater than 50 inches. Install trail makers on the main ORV trail, including directional signs, maps and points of interest with GPS coordinates. Install an air pump station at motocross track trailhead, under the overhang at the scoring tower (a central location), that will allow riders to serve their machines within the park.

MSP - Finger Lakes

2020-12 **Black River Trail:** – Motorized Trail Project

To pave approximately 3,867 linear feet of existing rock trail.

MSP - Johnson's Shut Ins SP

2020-13 **Weston Bend SP Paved Trail Rehabilitation** Phase 1 – Non-Motorized Trail Project \$144,000 \$180,000

\$125,465

\$156.83

This project will rehabilitate 0/84 mile of the 2.75 miles of paved trails. The park intends to renovate 116,160 square feet of 8-foot-wild asphalt trail using asphalt.

MSP - Weston Bend

To construct three 0.25 mile trail segments, trailhead amenities, signage and trash receptacles.

Clay County Parks



Access and Mobility Partnership Grant

The Federal Transit Administration FTA-ICAM (Innovative Coordinated Access and Mobility) Discretionary is authorized under Section 3006 (b) of the Fixing America's Surface Transportation (FAST) Act (Pub. L. 114-94, Dec. 4, 2015). FTA's Access and Mobility Partnership Grants focus on transportation and technology solutions to reach medical appointments, access healthy food and improve paratransit services. The program emphasizes better coordination between health care providers and transit agencies, as well as technology improvements such as mobility-on-demand shared transportation services and smart phone apps for booking services. The FTA selected the Missouri Rural Health Care Association (MRHA) \$830,243 project proposal to receive \$592,358 in federal funds for the project. MRHA will provide the \$237,885 local match. This grant will be administered directly by the FTA.

Federal Lands Access Program

The Federal Lands Access Program (FLAP) is a subcomponent of the Federal Lands Highway Program, as authorized in FAST. The FLAP provides funds for projects on Federal lands to access transportation facilities located adjacent to, or provide access to Federal lands. Eligible activities include:

- Transportation planning, research, engineering, preventive maintenance, rehabilitation, restoration, construction and reconstruction of Federal lands access transportation and
 - adjacent vehicular parking areas;
 - acquisition of necessary scenic easements and scenic or historic sites;
 - provisions for pedestrians and bicycles;
 - environmental mitigation in or adjacent to Federal land to improve public safety and reduce vehicle-caused wildlife mortality while maintaining habitat connectivity;
 - construction and reconstruction of roadside rest areas, including sanitary and water facilities; and
 - other appropriate public road facilities.
- Operations and maintenance of transit facilities
- Any transportation project eligible for assistance under Title 23 of the United States Code that is within or adjacent to, or provides access to, Federal land.

Federal lands access transportation facilities include public highway, road, bridge, trail, or transit systems located on, adjacent to, or provide access to Federal lands for which title or maintenance responsibility belongs to a state, county, town, township, tribal, municipal or local government.

The Eastern Federal Lands Highways Division of the Federal Highway Administration administers the program in Missouri. The estimated annual allocation for Missouri is \$1.5 million.

The Fiscal Years 2017-2020 projects have been selected. The project lists for Fiscal Years 2017-2020, 2015-2018 and 2013-2014 are available at: http://flh.fhwa.dot.gov/programs/flap/mo/

Additional information about the Federal Lands Access Program may be found at: http://flh.fhwa.dot.gov/programs/flap/.

Ferry Boat Federal Program

FAST provides capital funds to the public ferry services of Mississippi County Port Authority, Ozark National Park Service and Ste. Genevieve-Modoc which operate in lieu of constructing a bridge or tunnel. Funds are distributed by a formula based on the number of passengers, vehicles and total route miles. Funds can be used by the designated operator for activities such as construction of terminal facilities, ferry boat upgrades and docks. These funds cannot be used for routine maintenance, operating costs, other transportation purposes, nor by any other entity. Missouri receives approximately \$100,000 annually for this program. https://www.fhwa.dot.gov/specialfunding/fbp/



Section 7 – Multimodal Programs

Multimodal Operations

The Multimodal Operations Division performs statewide planning, grant administration, and technical assistance in the areas of aviation, railroads, transit, freight development, and waterways. In addition, MoDOT has regulatory responsibility over railroads.

The Fixing America's Surface Transportation (FAST) Act of 2015, Federal Aviation Administration (FAA) Reauthorization Act of 2018, and state revenue provide the proposed funding for this section. Coronavirus Relief Funding is detailed in Section 6 of the STIP. Changes in any fiscal year may occur depending on the availability of state, federal or local funds; federal or state laws and regulations; local goals and objectives; or unforeseen changes in planning variables. This section begins with an estimated financial summary for the next five state fiscal years.

Program descriptions are included within the appropriate modal area of responsibility. The programs listed support local projects that are locally matched, owned, and operated. These projects are impacted by community priorities and budgets. Therefore, the projects change with the dynamics around the community.

Some Multimodal Operations programs require investments from State General Revenue funds; however, these are subject to the legislative appropriations process and gubernatorial release of funds. At the completion of the State Budget, a STIP Amendment will be processed to include these investments and associated projects.

Multimodal Estimated Financial Summary – FY 2022-2026

Table 7-1			STATE FISCAL YEAR PROJECT BUDGETING							
Multimodal Estimated Financial Summary		7/2021 - 6/2022	7/2022 - 6/2023	7/2023 - 6/2024	7/2024 - 6/2025	7/2025 - 6/2026	Total			
STAR Fund	State Cost	\$1,000,000	\$1,000,000	\$1,000,000	\$1,000,000	\$1,000,000	\$5,000,000			
STAR Fullu	Total	\$1,000,000	\$1,000,000	\$1,000,000	\$1,000,000	\$1,000,000	\$5,000,000			
	Federal Cost	\$19,656,335	\$28,403,000	\$19,073,000	\$21,863,000	\$22,373,000	\$111,368,335			
Aviation Program	State Cost	\$4,021,000	\$4,710,999	\$5,241,000	\$5,079,000	\$4,516,000	\$23,567,999			
	Total	\$23,677,335	\$33,113,999	\$24,314,000	\$26,942,000	\$26,889,000	\$134,936,334			
Railroad Program	State Cost									
State Supported Passenger Rail Service *	Total									
Railroad Program	State Cost	\$25,000	\$25,000	\$25,000	\$25,000	\$25,000	\$125,000			
Station Improvements	Total	\$25,000	\$25,000	\$25,000	\$25,000	\$25,000	\$125,000			
Railroad Program	Federal Cost	\$16,914,000	\$5,253,000	\$4,048,000	\$1,478,000	\$2,133,000	\$29,826,000			
Rail Crossing Safety Program	State Cost	\$3,839,000	\$1,137,000	\$1,792,000	\$412,000	\$657,000	\$7,837,000			
Kan Crossing Saicty Frogram	Total	\$20,753,000	\$6,390,000	\$5,840,000	\$1,890,000	\$2,790,000	\$37,663,000			
Transit Program – FTA	Federal Cost	\$440,000	\$340,000	\$340,000	\$340,000	\$340,000	\$1,800,000			
Section 5304	Total	\$440,000	\$340,000	\$340,000	\$340,000	\$340,000	\$1,800,000			
Transit Program – FTA	Federal Cost	\$3,292,000	\$2,768,000	\$2,768,000	\$2,768,000	\$2,768,000	\$14,364,000			
Section 5310	Total	\$3,292,000	\$2,768,000	\$2,768,000	\$2,768,000	\$2,768,000	\$14,364,000			
Transit Program – FTA	Federal Cost	\$21,233,500	\$20,285,800	\$20,285,800	\$20,285,800	\$20,285,800	\$102,376,700			
Section 5311	Total	\$21,233,500	\$20,285,800	\$20,285,800	\$20,285,800	\$20,285,800	\$102,376,700			
Transit Program – FTA	Federal Cost	\$314,000	\$314,000	\$314,000	\$314,000	\$314,000	\$1,570,000			
Section 5311 (b)	Total	\$314,000	\$314,000	\$314,000	\$314,000	\$314,000	\$1,570,000			
Transit Program – FTA	Federal Cost	\$560,000	\$560,000	\$560,000	\$560,000	\$560,000	\$2,800,000			
Section 5329	State Cost	\$140,000	\$140,000	\$140,000	\$140,000	\$140,000	\$700,000			
Section 3327	Total	\$700,000	\$700,000	\$700,000	\$700,000	\$700,000	\$3,500,000			
Transit Program – FTA	Federal Cost	\$16,582,000	\$4,364,000	\$4,364,000	\$4,364,000	\$4,364,000	\$34,038,000			
Section 5339	Total	\$16,582,000	\$4,364,000	\$4,364,000	\$4,364,000	\$4,364,000	\$34,038,000			

Multimodal Estimated Financial Summary – FY 2022-2026

Table 7-1 Multimodal Estimated Financial Summary		STATE FISCAL YEAR PROJECT BUDGETING						
		7/2021 - 6/2022	7/2022 - 6/2023	7/2023 - 6/2024	7/2024 - 6/2025	7/2025 - 6/2026	Total	
Transit ProgramMEHTAP	State Cost	\$3,000,000	\$3,000,000	\$3,000,000	\$3,000,000	\$3,000,000	\$15,000,000	
	Total	\$3,000,000	\$3,000,000	\$3,000,000	\$3,000,000	\$3,000,000	\$15,000,000	
Transit Program	State Cost	\$1,710,875	\$1,710,875	\$1,710,875	\$1,710,875	\$1,710,875	\$8,554,375	
Missouri State Transit Assistance	Total	\$1,710,875	\$1,710,875	\$1,710,875	\$1,710,875	\$1,710,875	\$8,554,375	
Waterways Program	State Cost	\$600,000	\$600,000	\$600,000	\$600,000	\$600,000	\$3,000,000	
Port Administration	Total	\$600,000	\$600,000	\$600,000	\$600,000	\$600,000	\$3,000,000	
Waterways Program	State Cost	\$176,000	\$176,000	\$176,000	\$176,000	\$176,000	\$880,000	
Ferryboat Operating Assistance	Total	\$176,000	\$176,000	\$176,000	\$176,000	\$176,000	\$880,000	
Waterways Program	State Cost							
Port Capital Improvement	Total							
Freight Enhancement Program	State Cost	\$1,000,000	\$1,000,000	\$1,000,000	\$1,000,000	\$1,000,000	\$5,000,000	
	Total	\$1,000,000	\$1,000,000	\$1,000,000	\$1,000,000	\$1,000,000	\$5,000,000	
TOTAL	Federal Cost	\$78,991,835	\$62,287,800	\$51,752,800	\$51,972,800	\$53,137,800	\$298,143,035	
	State Cost	\$15,511,875	\$13,499,874	\$14,684,875	\$13,142,875	\$12,824,875	\$69,664,374	
	Total	\$94,503,710	\$75,787,674	\$66,437,675	\$65,115,675	\$65,962,675	\$367,807,409	

^{*} Funding for Passenger Rail and Port Capital Improvements is annually appropriated by the Missouri legislature. The numbers for FY 2022 were passed out of the House Budget Committee on March 25, 2021. Because of uncertainty, no funds are budgeted for FY 2023 - 2026.

State Transportation Assistance Revolving Fund

In 1996, Senate Bill 780 established the State Transportation Assistance Revolving Fund, and an initial appropriation of \$2.5 million was made in 1997. Provisions are contained in the Revised Statutes of Missouri (RSMo) 226.191. The Missouri Highways and Transportation Commission administers the fund, which assists political subdivisions or not-for-profit organizations in the development of non-highway transportation facilities. This includes aviation, rail, water, freight or transit facilities. Funds cannot be used for operating expenses or for the construction or maintenance of state highways. The following are the specific eligibility requirements:

- The planning, acquisition, development and construction of facilities for transportation by air, water, rail, freight or transit;
- The purchase of vehicles for the transportation of elderly or disabled persons; or
- The purchase of rolling stock for transit purposes.

Applications are received and reviewed at any time. Loans are awarded based on the type of project, the benefit to the public, the financial viability and the local sponsor's willingness and ability to complete the project. Loan repayments and any interest earned go back into the fund for additional transportation projects. Since its inception, this program has been primarily used to help local public airports finance improvements not eligible for federal or state grant programs. This includes hangar, terminal building, and fuel facility projects. The program also assisted in financing a multimodal facility in St. Louis to bring together passenger rail, light rail, and public transit modes.

			STATE FISCAL YEAR PROJECT BUDGETING						
	Table 7-2 State Transportation Assistance Revolving (STAR) Fund		7/2021 - 6/2022	7/2022 - 6/2023	7/2023 - 6/2024	7/2024 - 6/2025	7/2025 - 6/2026		
	STAR Funding	State Funds	1,000,000	1,000,000	1,000,000	1,000,000	1,000,000		
	STARTunung	Total	1,000,000	1,000,000	1,000,000	1,000,000	1,000,000		



Aviation

Grant Program Funding - Aviation grant programs assist in the planning, purchase, construction, maintenance and improvement of airports.

Federal funding is appropriated by the U.S. Congress through the Federal Airport Improvement Program (AIP) and provides up to 90 percent of eligible project costs. Missouri is one of ten states currently participating in the State Block Grant Program, under which MoDOT administers federal aviation funding to general aviation airports. The FAA programs and administers federal funding to the airports with commercial passenger service over 10,000 annual passenger enplanements including St. Louis Lambert International, Kansas City International, Springfield-Branson National, Columbia Regional, Joplin Regional, and Cape Girardeau Regional.

There is a significant amount of uncertainty associated with federal aviation funding. Notification of the amount to be received and the actual transfer of funds often do not occur until several months into the federal fiscal year. Also, the non-primary airport entitlement program can significantly impact funding available for MoDOT programming, but it is only implemented if Congress appropriates funding above a threshold level. There are currently 68 airports participating in this program. Eligible airports may receive federal funding of up to \$150,000 annually, with an exception for airports with more than 8,000 but less than 10,000 passenger enplanements. Those airports may receive up to \$600,000 per year. MoDOT is basically a pass-through agency for the non-primary airport entitlement program. There are also opportunities for additional federal funding through discretionary grants. MoDOT staff aggressively pursues this additional funding whenever possible.

Current federal authorization legislation for the FAA and for the AIP, the Federal Aviation Administration Reauthorization Act of 2018, which includes all federal aviation funding, expires on September 30, 2023. The FAA Reauthorization Act of 2018 continues AIP funding at the same level as it has been at since 2012, as established in the FAA Modernization and Reform Act of 2012.

State funding comes from the State Aviation Trust Fund, which derives its revenue from a portion of the state sales tax on jet fuel and a 9-cent per gallon tax on aviation gasoline. On state/local projects, the state can provide up to 90 percent of eligible project costs. The state can also provide up to 50 percent of the local share on federally funded projects. Safety-related equipment and services do not require cost sharing.

<u>Project Priorities</u> - The primary sources for prioritizing airport projects are the FAA National Plan of Integrated Airport Systems (NPIAS), the MoDOT State Airport System Plan, and the Capital Improvement Plans (CIPs) submitted by airports. The NPIAS establishes basic criteria for airports to be eligible for federal aviation funds. The State Airport System Plan is a working document updated regularly to reflect current activity levels and changes to airport facilities and air navigation aids. All federally-obligated airports are required to annually submit an updated CIP, and non-NPIAS airports are encouraged, but not required, to submit similar documentation. These plans document an airport's upcoming project needs.

Project applications are reviewed and funds are distributed based on an established priority system that considers items such as the number of based aircraft, activity levels and the type of project requested. To program AIP funds, FAA requires MoDOT Aviation to utilize the project prioritization

formula in FAA Order 5090.5. This formula determines how projects compete for federal funding. MoDOT Aviation uses the same prioritization formula to program Aviation Trust Fund projects, but also considers additional factors such as the political subdivision's willingness and ability to complete the project, commitment of local matching funds, prior maintenance and support of the airport, and aviation staff knowledge of airport needs. Project needs always exceed the funds available, so throughout the project prioritization process, MoDOT Aviation works closely with airport sponsors to discuss project needs, to ensure they are aware of what can and cannot be funded, and to package projects together that will best compete for federal funding. These detailed discussions with airport sponsors ensure that airports are already aware of which projects will be programmed prior to the release of the STIP.



MISSOURI STATEWIDE TRANSPORTATION IMPROVEMENT PROGRAM, FY 2022-2026 AVIATION PROGRAM

Table 7-3

D: 4 : 4		7/2021 -	7/2022 -	7/2023 -	7/2024 -	7/2025 -
District		6/2022	6/2023	6/2024	6/2025	6/2026
	Federal Cost	1,166,667	1,050,000	7,200,000	7,590,000	3,060,000
Northwest	State Cost	0	0	0	0	0
Northwest	Local Cost	0	116,667	800,000	843,333	340,000
	Total	1,166,667	1,166,667	8,000,000	8,433,333	3,400,000
	Federal Cost	1,166,667	900,000	1,050,000	1,050,000	1,050,000
Northeast	State Cost	0	0	0	558,000	0
Northeast	Local Cost	0	100,000	116,667	178,667	116,667
	Total	1,166,667	1,000,000	1,166,667	1,786,667	1,166,667
	Federal Cost	1,450,000	4,500,000	1,800,000	1,800,000	1,050,000
Kansas City	State Cost	1,125,000	599,999	50,000	50,000	0
Kansas City	Local Cost	175,000	566,667	150,000	150,000	116,667
	Total	2,750,000	5,666,666	2,000,000	2,000,000	1,166,667
	Federal Cost	4,716,667	2,580,000	2,850,000	2,100,000	2,100,000
Central	State Cost	1,500,000	50,000	50,000	50,000	50,000
Central	Local Cost	130,000	336,667	366,667	283,333	283,333
	Total	6,346,667	2,966,667	3,266,667	2,433,333	2,433,333
	Federal Cost	666,667	2,250,000	1,800,000	600,000	600,000
St. Louis	State Cost	0	0	0	0	225,000
St. Louis	Local Cost	0	250,000	200,000	66,667	91,667
	Total	666,667	2,500,000	2,000,000	666,667	916,667
	Federal Cost	7,666,667	12,500,000	1,650,000	1,650,000	1,650,000
Southwest	State Cost	0	540,000	0	0	0
Southwest	Local Cost	0	226,667	183,333	183,333	183,333
	Total	7,666,667	13,266,667	1,833,333	1,833,333	1,833,333

Table 7-3 (continued)

District		7/2021 -	7/2022 -	7/2023 -	7/2024 -	7/2025 -
District		6/2022	6/2023	6/2024	6/2025	6/2026
	Federal Cost	2,500,000	4,300,000	2,400,000	2,250,000	8,040,000
Southeast	State Cost	167,000	887,000	167,000	1,697,000	167,000
Southeast	Local Cost	0	313,333	266,667	420,000	893,333
	Total	2,667,000	5,500,333	2,833,667	4,367,000	9,100,333
	Federal Cost	323,000	323,000	323,000	4,823,000	4,823,000
Statewide	State Cost	1,229,000	2,634,000	4,974,000	2,724,000	4,074,000
Statewide	Local Cost	111,000	267,111	527,111	777,111	927,111
	Total	1,663,000	3,224,111	5,824,111	8,324,111	9,824,111
	Federal Cost	19,656,335	28,403,000	19,073,000	21,863,000	22,373,000
Total	State Cost	4,021,000	4,710,999	5,241,000	5,079,000	4,516,000
Total	Local Cost	416,000	2,177,112	2,610,445	2,902,444	2,952,111
	Total	24,093,335	35,291,111	26,924,445	29,844,444	29,841,111



		Trefeels in incussional of well		State F	iscal Year Pro	ject Budge	t		
					7/202 6/20			7/2024 - 6/2025	7/2025 - 6/2026
District: County:		Apron Re	ehabilitation						
City:	Monett	Federal:	State:	Local:					
		0	270	30	0	300	0	0	0
			Estimate Total:	300					
District: County:		Runway	18/36 and Parallel Taxiway	Paving					
City:	Monett	Federal:	State:	Local:					
		17000	0	0	600	0 1100	0 0	0	0
			Estimate Total:	17000					
District: County:	NW Buchanan	Construc	t Taxiway - fix hotspot #1						
City:	St. Joseph	Federal:	State:	Local:					
		2700	0 Estimate Total:	3000	0	0	0	600	2400
District:	NW	D 1 1 1 1 1 1 1 1 1 1 1 1 1 1 1 1 1 1 1							
County:	Buchanan	Rehabilit	ate Runway 17/35						
City:	St. Joseph	Federal:	State:	Local:					
		12600	0	1400	0	0	7000	7000	0
			Estimate Total:	14000					
District:	CD	Oparata	air traffic control tower						
County:	Callaway	Operate a	an traine control tower						
City:	Jefferson Cit	ty Federal:		Local:					
		0	250	250	10	100	100	100	100
			Estimate Total:	500					



	-	s are measured by actions				;	State Fiscal Year Project Budget			
						7/2021 - 6/2022	7/2022 - 6/2023	7/2023 - 6/2024	7/2024 - 6/2025	7/2025 - 6/2026
District: County:		Complete Parallel	Taxiway							
City:	Camdenton	Federal:	State:		Local:					
		2550	0		0	2550	0	0	0	0
		Est	timate Total:	2550						
District:	KC	Pavement Mainter	nance							
County:			nance			•				
City:	Harrisonville	Federal:	State:		Local:					
		450	225		75	750	0	0	0	0
		Est	timate Total:	750						
District:		Runway 18/36 Re	habilitation							
County:	=	•								
City:	Mosby	Federal:	State:		Local:		4000			
		3600	0		400	0	4000	0	0	0
	~~		timate Total:	4000						
District:		Rehabilitate Runv Rehabilitation	vay 18/36 and Conn	ecting Taxiv	vay, Runway Lighting	g				
County:			Chatra		Local:					
City:	Cuba	Federal: 1530	State:		170	0	700	1000	0	0
			timate Total:	1700	170	U	700	1000	U	U
District:	CD	Est	muit Total.	1700						
County:		Apron Rehabilitat	ion							
-	Hermann	Federal:	State:		Local:					
		0	720		80	800	0	0	0	0
			timate Total:	800			Ĭ	Ŭ	Ŭ	Ŭ



Subject to the approval of the local entity, the Transportation Improvement Program by the governing Metropolitan Planning Organization (as applicable), and as funds are available.

State Fiscal Year Project Budget

						State Fiscal Teal Troject Duuge			
					7/2021 6/202		7/2023 - 6/2024	7/2024 - 6/2025	7/2025 - 6/2026
District: County:		Land Acquisition	n for runway extension	n - Phase 3					
City:	Lee's Summit	Federal: 1800	State: 100	Local: 100	0	0	1000	1000	0
		E	stimate Total:	2000					
District: County:	SE New Madrid	Acquire land and	l obstruction removal	for runway extension					
City:	New Madrid County	Federal:	State:	Local:					
		0 E :	360 stimate Total:	400	0	0	0	400	0
District: County:	New Madrid	Reconstruct and	Extend Runway						
City:	New Madrid County	Federal:	State:	Local:					
		5940 E s	0 stimate Total:	6600	0	0	0	0	6600
District: County:		Reconstruct Sout	theast Taxiway and E	ast Apron Taxilane					
City:	Perryville	Federal: 2200	State:	Local:		2200	0	0	0
			stimate Total:	2200		2200			
District: County:	KC Platte								
City:	Kansas City International	Federal:	State:	Local:					
		0 E :	1500 stimate Total:	167 1667	1000	667	0	0	0



	Ų.	Ų.					State Fiscal Year Project Budget			t
						7/2021 - 6/2022	7/2022 - 6/2023	7/2023 - 6/2024	7/2024 - 6/2025	7/2025 - 6/2026
District: County:		Commercial Ter	minal Facility Improv	ements						
City:	Waynesville	Federal:	State:		Local:					
		0	730		0	730	0	0	0	0
		E	stimate Total:	730						
District:	SE	Operate air traffi	ia aantral tawar							
County:	Scott	Operate all traffi	ic control tower							
City:	Cape Girardeau	Federal:	State:		Local:					
		0	835		0	167	167	167	167	167
		E	stimate Total:	835						
District:	SE	Apron Rehabilita	ation							
County:	Scott	Apron Kenaoma	ation							
City:	Sikeston	Federal:	State:		Local:					
		0	720		80	0	800	0	0	0
		E	stimate Total:	800						
District:		Master Plan Upd	late							
County:	St. Charles	Waster Fran Ope								
City:	St. Charles SMARTT	Federal:	State:		Local:					
		0	225		25	0	0	0	0	250
		E	stimate Total:	250						
District:	SE	Acquire land; cle	par obstructions							
County:	St. Francois	Acquire fand; cie	zai oosuuciions							
City:	Farmington	Federal:	State:		Local:					
		0	1170		130	0	0	0	1300	0
		E	stimate Total:	1300						



		- · · · · · · · · · · · · · · · · · · ·					State Fiscal Year Project Budget			t
						7/2021 - 6/2022	7/2022 - 6/2023	7/2023 - 6/2024	7/2024 - 6/2025	7/2025 - 6/2026
District: County:	SL St. Louis	Land acq	uisition							
City:	Spirit of St. Louis	Federal:	State:		Local:					
		1800	0 Estimate Total:	2000	200	0	2000	0	0	0
District: County:	SL St. Louis	Land acq	uisition							
City:	Spirit of St. Louis	Federal:	State:		Local:					
		1350	0 Estimate Total:	1500	150	0	0	1500	0	0
District: County:	Warren	Land acq	uisition and obstruction							
City:	Washington Regional	Federal:			Local:					
		0	558 Estimate Total:	620	62	0	0	0	620	0
District: County:	Statewide Various	Aircraft 1	rescue fire-fighting (ARI	FF) training						
City:	Various	Federal:	State: 270		Local:	60	60	60	60	60
			Estimate Total:	300						
District: County:	Statewide Various	Airport E	Business Plans & Strateg	ic Plans						
City:	Various	Federal:			Local:					
		0	720 Estimate Total:	800	80	300	200	100	100	100



		v v				;	State Fiscal Year Project Budget			t
						7/2021 - 6/2022	7/2022 - 6/2023	7/2023 - 6/2024	7/2024 - 6/2025	7/2025 - 6/2026
District: County:	Statewide Various	Automated	weather observing system o	ngoing ma	intenance					
City:	Various	Federal:	State:		Local:					
		0	1000		0	200	200	200	200	200
			Estimate Total:	1000						
District: County:	Statewide Various	Pavement C	Condition Index (PCI) Study							
City:	Various	Federal:	State:		Local:					
		1350	150		0	300	300	300	300	300
			Estimate Total:	1500						
District: County:	Statewide Various	Pavement M	Maintenance Package for Sta	te Airports						
City:		Federal:	State:		Local:					
·		0	2700		300	0	500	2500	0	0
			Estimate Total:	3000						
District: County:	Statewide Various	Scoping and	l design							
City:	Various	Federal:	State:		Local:					
		0	6795		755	750	800	1500	1500	3000
			Estimate Total:	7550						
District:	Statewide	State Amnor	tionment Funds							
County:	Various	State Appor	tionment Funds							
City:	Various	Federal:	State:		Local:					
		9000	0		1000	0	0	0	5000	5000
			Estimate Total:	10000						



						State Fiscal Year Project Budget				t
						7/2021 - 6/2022	7/2022 - 6/2023	7/2023 - 6/2024	7/2024 - 6/2025	7/2025 - 6/2026
District: County:	Statewide Various	5010 airport	inspections							
City:	Various	Federal:	State:		Local:					
		265	0		0	53	53	53	53	53
			Estimate Total:	265						
District:	Statewide	Air Service	Drogram							
County:	Various	All Service	riogram							
City:	Various	Federal:	State:		Local:					
		0	4000		444	0	1111	1111	1111	1111
			Estimate Total:	4444						
District:	CD	Non-primary	airport entitlement progra	m						
County:										
City:	Various	Federal:	State:		Local:					
		10267	0		900	2167	2167	2167	2333	2333
			Estimate Total:	11167						
District:		Non-primary	airport entitlement progra	m						
County:										
City:	Various	Federal:	State:		Local:					
		4750	0		417	1000	1000	1000	1000	1167
			Estimate Total:	5167						
District:		Non-primary	airport entitlement progra	m						
County:										
City:	Various	Federal:	State:		Local:		4000			
		5217	0	# 0	451	1167	1000	1167	1167	1167
			Estimate Total:	5668						



						State Fiscal Year Project Budget			t
					7/2021 - 6/2022	7/2022 - 6/2023	7/2023 - 6/2024	7/2024 - 6/2025	7/2025 - 6/2026
District: County:	NW Various	Non-primary a	irport entitlement progra	m					
City:	Various	Federal: 4767	State: 0	Local: 400	1167	1167	1000	833	1000
District:	SE		Estimate Total:	5167					
County:	Various	Non-primary a	irport entitlement progra		,				
City:	Various	Federal: 11350	State: 0	Local: 983	2500	2333	2667	2500	2333
			Estimate Total:	12333					
District: County:	SL Various	Non-primary a	irport entitlement progra	m					
City:	Various	Federal: 2767	State:	Local: 234	667	500	500	667	667
			Estimate Total:	3001					
District: County:	SW Various	Non-primary a	irport entitlement progra	m					
City:	Various	Federal: 8117	State:	Local: 716	1667	1667	1833	1833	1833
			Estimate Total:	8833					



Railroads

Missouri is located in the central corridors of the nation's railroad transportation system, with St. Louis and Kansas City being the second and third largest rail hubs in the nation, behind only Chicago, Illinois. Approximately 60 percent of the freight products entering Missouri, both raw materials and finished products, are moved on the rail system. Missouri is the fifth-most rail intensive state by tonnage carried and ninth largest in total size. The rail system is also critical to the nation's passenger rail transportation and Missouri's passenger rail service between St. Louis and Kansas City, the Missouri River Runner.

The MoDOT Multimodal Operations Division administers the state's railroad program. This program includes freight rail safety regulation, passenger rail, light rail safety oversight, rail construction, highway/rail construction coordination, and highway/rail crossing safety and outreach.

Passenger Rail —State supported passenger rail service is provided between St. Louis and Kansas City, with stops in Kirkwood, Washington, Hermann, Jefferson City, Sedalia, Warrensburg, Lee's Summit and Independence. In state fiscal year (SFY) 2020, this service carried more than 118,000 passengers. The service provided two daily round trips from July 1, 2019 to March 30, 2020 and one round trip from March 31,2020 to June 30, 2020. Amtrak operates the service and provides some of the passenger rail equipment. The Midwest Fleet Board, which is comprised of Missouri, Illinois, Wisconsin, and Michigan, owns locomotives and passenger rail coaches for use on the state supported Midwest passenger rail routes.

The rail line on which the Missouri River Runner operates is owned and maintained by Union Pacific Railroad and two terminal railroads. MoDOT, Union Pacific Railroad, and Amtrak focus on reliable on-time performance through coordination, efficient dispatching, bottleneck removal and capacity enhancements.

There is no dedicated funding in Missouri for the state supported passenger rail. Funding is subject to legislative general revenue appropriation and gubernatorial approval each year. Funding provided for the state supported Missouri River Runner has not kept pace with the cost of providing two daily roundtrips, resulting in periodic arrearage to Amtrak for more than ten years.

To help control costs, MoDOT has consistently increased passenger fares for the Missouri River Runner Service. The following are the latest fare increases: SFY 2012 - 2%; SFY 2013 - 3%; SFY 2014 - 2%; 5% each year SFY 2017 - 2020.

State funding for Fiscal Year 2022 will be determined by the Missouri General Assembly and as approved by Missouri's Governor Funding for Missouri's passenger rail service is used to pay Amtrak's contract and expenses to maintain the Midwest Fleet.

Prior to the end of 2014, Missouri received nearly \$50 million in Federal Railroad Administration (FRA) funding to improve passenger rail services. These funds leveraged nearly \$20 million in private investment. Projects targeted improvements in on-time performance and travel time reduction. Notable completed projects include a new Osage River Bridge, a universal crossover near Kirkwood, a third main line in St. Louis on the Terminal Railroad, a new approach to Merchant's Bridge, and the upgrade of 15 crossings. Projects are located along the state supported passenger rail line from St. Louis to Kansas City. The federal funding required a state commitment to continue operation of the Missouri River Runner passenger rail service. Missouri also introduced new locomotives in SFY 2018 to increase reliability of equipment as part of the Midwest Fleet. The new locomotives are Tier IV compliant and have reduced emissions by 90 percent over previous equipment. The new locomotives were obtained through a 100 percent federally funded grant to the states of Missouri, Wisconsin, Illinois, Michigan, Washington and California. In SFY 2022, new passenger coaches are expected to be in use on the Missouri River Runner through another 100 percent federally funded grant. These passenger coaches will be operated as part of the Midwest Fleet, and will feature spacious interiors focused on passenger comfort and convenience, with Wi-Fi, spacious seats with convenient power outlets and USB ports, large windows, overhead luggage storage, work tables, state-of-the-art restrooms with touchless controls and full ADA accessibility, and modern information and route map displays. Bicycle racks will also be built into the coach cars.

Highway/Rail Crossing Safety Program - There are approximately 3,800 public highway/rail crossings in Missouri. These crossings are evaluated and ranked annually according to a safety index which considers train traffic and speed, vehicle traffic and speed, crossing accident history, and sight distance. Projects are identified initially through safety data which considers relevant factors used to determine the baseline of possible projects. Factors include emergency services routes, school bus routes, volume and speed of traffic and other nearby crossings. Project improvements typically include the installation of railroad crossing signal devices, and may vary in scope depending on funding availability and programming restrictions each fiscal year. Once the projects are ranked, and the amount of available funding is applied, MoDOT works with local communities and railroads to determine their willingness to move forward with the suggested safety improvements. Most projects are on local roads. On the average, highway/rail crossing projects cost \$250,000 - \$300,000, resulting in improvement to approximately 25 to 30 crossings per year. Project completion typically takes approximately one year.

Each year, approximately \$6 million of Federal Highway Administration (FHWA) Surface Transportation Program Safety Funds and approximately \$1.8 million of state Grade Crossing Safety Account funds are available to improve safety at these crossings. The Grade Crossing Safety Account funds are created from a 25-cent state motor vehicle licensing fee.

Railroads

Railroad Acronyms

AM Arkansas and Missouri Railroad Company

BGKX Belton-Grandview Railway

BJN Burlington Junction Switching Railroad

BSR Branson Scenic Railway
BNSF BNSF Railway Company

CMR Central Midland Railway Company
COLT Columbia Terminal Railroad Company

CP Canadian Pacific

FTRL Foster Townsend Rail Logistics

KAW Kaw River Railroad

KCS Kansas City Southern Railway Company KCT Kansas City Terminal Railway Company

MNA Missouri & Northern Arkansas Railroad Company

NS Norfolk Southern Railway Company

OVA Ozark Valley Railroad

SLIM St. Louis Iron Mountain Railroad

SE SEMO Port Railroad, Inc.

TRRA Terminal Railroad Association of St. Louis

UP Union Pacific Railroad Company

WBRW West Belt Railway

MISSOURI STATEWIDE TRANSPORTATION PROGRAM FISCAL YEAR (FY) 2022-2026 HIGHWAY/RAIL CROSSING SAFETY PROGRAM

Table 7-5 Highway/Rail Crossing Safety Program Funding

District		7/2021 - 6/2022	7/2022 - 6/2023	7/2023 - 6/2024	7/2024 - 6/2025	7/2025 - 6/2026
	Federal Cost	1,655,000	1,065,000	-	-	-
Northwest	State Cost	345,000	235,000	-	-	-
Northwest	Local Cost	-	-	-	-	_
	Total	2,000,000	1,300,000	-	-	-
	Federal Cost	690,000	-	200,000	-	-
Northeast	State Cost	160,000	_	50,000	-	-
Northeast	Local Cost	-		-	-	-
	Total	850,000	-	250,000	-	-
	Federal Cost	3,908,000	1,125,000	90,000	440,000	-
Kansas City	State Cost	230,000	275,000	10,000	110,000	-
Kansas City	Local Cost	262,000		-	-	-
	Total	4,400,000	1,400,000	100,000	550,000	-
	Federal Cost	665,000	-	240,000	-	-
Central	State Cost	135,000	-	60,000	-	-
Central	Local Cost		-	-	-	-
	Total	800,000	-	300,000	-	-
	Federal Cost	1,170,000	965,000	280,000	-	-
St. Louis	State Cost	130,000	135,000	70,000	-	-
St. Louis	Local Cost	_	-	100,000	-	-
	Total	1,300,000	1,100,000	450,000	-	-
	Federal Cost	7,708,000	1,240,000	2,580,000	380,000	1,675,000
Southwest	State Cost	2,617,000	310,000	1,470,000	170,000	575,000
Soumwest	Local Cost	800,000	<u>-</u>	13,000,000	-	
	Total	11,125,000	1,550,000	17,050,000	550,000	2,250,000

MISSOURI STATEWIDE TRANSPORTATION PROGRAM FISCAL YEAR (FY) 2022-2026 HIGHWAY/RAIL CROSSING SAFETY PROGRAM

Table 7-5 Highway/Rail Crossing Safety Program Funding (continued)

District		7/2021 - 6/2022	7/2022 - 6/2023	7/2023 - 6/2024	7/2024 - 6/2025	7/2025 - 6/2026
	Federal Cost	480,000	400,000	200,000	200,000	-
Southeast	State Cost	120,000	100,000	50,000	50,000	-
Southeast	Local Cost	-	-	-	-	-
	Total	600,000	500,000	250,000	250,000	-
	Federal Cost	638,000	458,000	458,000	458,000	458,000
Statewide	State Cost	102,000	82,000	82,000	82,000	82,000
Statewide	Local Cost	-	-	-	-	-
	Total	740,000	540,000	540,000	540,000	540,000
	Federal Cost	16,914,000	5,253,000	4,048,000	1,478,000	2,133,000
Total	State Cost	3,839,000	1,137,000	1,792,000	412,000	657,000
Programmed	Local Cost	1,062,000	-	13,100,000	-	-
	Grand Total	21,815,000	6,390,000	18,940,000	1,890,000	2,790,000



Projects in thousands of dollars

						State Fiscal Year Project Budget				
						7/2021- 6/2022	7/2022- 6/2023	7/2023- 6/2024	7/2024- 6/2025	7/2025- 6/2026
District:	SW									
County:	Greene, Christian, Lawrence	Cherokee F	Rail Corridor CRISI	Grant Proj	ect					
City:	Republic, Billings, Marionville	Federal:	State:		Local:					
Street:	Corridor Project	2600	1800		800	5200	0	0	0	0
			Estimate Total:	2600						
District:	SW	T1 N1	41. D. 11 C 11 CI	DIGI C						
County:	Webster	I nayer Noi	rth Rail Corridor CF	KISI Grant	roject					
City:	Fordland, Diggins	Federal:	State:		Local:					
Street:	Corridor Project	2100	200			2300	0	0	0	0
			Estimate Total:	2300						
District:	SW	Install new	cantilevers and ligh	nts at public	MNA crossing					
County:	Jasper	669572C								
City:	Joplin	Federal:	State:		Local:					
Street:	Main St	200	50)	250	0	0	0	0
			Estimate Total:	250						
District:	SW		roject - upgrade thre							
County:	Barry	permanentl	ly close two AM rai	lroad public	crossings					
City:	Seligman	Federal:	State:		Local:					
Street:	Various	800	200)	1000	0	0	0	0
			Estimate Total:	1000						
District:	SW			ersection in	provements at public					
County:	Greene		sing 664172S							
City:	Springfield	Federal:	State:		Local:					
Street:	National / Division	800	200)	1000	0	0	0	0
			Estimate Total:	1000						



					State Fiscal Year Project Budget				
					7/2021- 6/2022	7/2022- 6/2023	7/2023- 6/2024	7/2024- 6/2025	7/2025- 6/2026
District:	SW	Install ligh	ts, gates and surface	at public AM railroad crossing					
County:	Barry	667062C							
City:	Washburn	Federal:	State:	Local:					
Street:	MO 90	240	60	0	300	0	0	0	0
			Estimate Total:	300					
District:	SW			d circuitry at public MNA					
County:	Jasper	railroad cr	ossing 669436C						
City:	Joplin	Federal:	State:	Local:					
Street:	Pennsylvania Ave	90	10	0	100	0	0	0	0
			Estimate Total:	100					
District:	SW		crossing surface at 9	public MNA railroad					
County:	Henry	crossings							
City:	Clinton	Federal:	State:	Local:					
Street:	Various	527	58	0	585	0	0	0	0
			Estimate Total:	585					
District:	SW		crossing surface at 6	public MNA railroad					
County:	Newton	crossings							
City:	Joplin	Federal:	State:	Local:					
Street:	Various	351	39	0	390	0	0	0	0
			Estimate Total:	390					
District:	KC	Corridor C	Consolidation Project	of 7 public KCS crossings					
County:	Saline	Comuof C	onsonuation Froject	or r public ACS crossings					
City:	Marshall	Federal:	State:	Local:					
Street:	Various	2588	0	262	2850	0	0	0	0
			Estimate Total:	2850					



				State Fiscal Year Project Budget					
					7/2021- 6/2022	7/2022- 6/2023	7/2023- 6/2024	7/2024- 6/2025	7/2025- 6/2026
District:	KC			urface at public KCS railroad					
County:	Jackson	crossing 329718	F						
City:	Kansas City	Federal:	State:	Local:					
Agency	Front St	360	40	0	400	0	0	0	0
		Estim	ate Total:	400					
District:	KC	Install lights, ga	tes, and cants at	public KCS railroad crossing					
County:	Jackson	328709G							
City:	Kansas City	Federal:	State:	Local:					
Street:	Front St	360	40	0	400	0	0	0	0
		Estim	ate Total:	400					
District:	KC		gates at public	BNSF railroad crossing					
County:	Ray	005326Н							
City:	Hardin	Federal:	State:	Local:					
Street:	Hisinger Lake Rd	200	50	0	250	0	0	0	0
		Estim	ate Total:	250					
District:	KC		gates at public	NS railroad crossing					
County:	Ray	483824H							
City:	Hardin	Federal:	State:	Local:					
Street:	Hisinger Lake Rd	200	50	0	250	0	0	0	0
		Estim	ate Total:	250					
District:	KC		gates at public	NS railroad crossing					
County:	Ray	483840S							
City:	Henrietta	Federal:	State:	Local:					
Street:	Main	200	50	0	250	0	0	0	0
		Estim	ate Total:	250					



Projects in thousands of dollars

		State Fiscal Year Project Budget							
					7/2021- 6/2022	7/2022- 6/2023	7/2023- 6/2024	7/2024- 6/2025	7/2025- 6/2026
District:	NE	Improve roadw	ay safety at public	BNSF railroad crossing					
County:	Clark	005019J							
City:	Medill	Federal:	State:	Local:					
Street:	Co Rd 134	90	10	0	100	0	0	0	0
		Estin	nate Total:	100					
District:	NE	Install lights an	d gates at public l	NS railroad crossing					
County:	Ralls	480653Y							
City:	Monroe City	Federal:	State:	Local:					
Street:	Buckeye Rd	200	50	0	250	0	0	0	0
		Estin	nate Total:	250					
District:	NE	Install lights an	d gates at public l	NS railroad crossing					
County:	Monroe	480700E							
City:	Holliday	Federal:	State:	Local:					
Street:	Co Rd 217	200	50	0	250	0	0	0	0
		Estin	nate Total:	250					
District:	NE	Install lights an	d gates at public l	NS railroad crossing					
County:	Randolph	483677X							
City:	Clark	Federal:	State:	Local:					
Street:	Co Rd 2795	200	50	0	250	0	0	0	0
		Estin	nate Total:	250					
District:	CD	Install lights an	d gates at public I	JP railroad crossing					
County:	Cole	442661N							
City:	Jefferson City	Federal:	State:	Local:					
Street:	Industrial Dr	225	25	0	250	0	0	0	0
		Estin	nate Total:	250					



Projects in thousands of dollars

					State Fisca	ıl Year Proj	ject Budget		
					7/2021- 6/2022	7/2022- 6/2023	7/2023- 6/2024	7/2024- 6/2025	7/2025- 6/2026
District:	CD	Install new cros	ssing surface at p	ublic COLT railroad crossing					
County:	Boone	480778Y							
City:	Columbia	Federal:	State:	Local:					
Street:	Rte B	200	50	0	250	0	0	0	0
		Estir	nate Total:	250					
District:	CD	Install lights an	d gates at public	KCS railroad crossing					
County:	Howard	293421U							
City:	Glasgow	Federal:	State:	Local:					
Street:	8th Street	240	60	0	300	0	0	0	0
		Estir	nate Total:	300					
District:	NW	Install lights an	d gates at public	NS railroad crossing					
County:	Chariton	483753N							
City:	Keytesville	Federal:	State:	Local:					
Street:	Cal Hubbard	200	50	0	250	0	0	0	0
		Estir	nate Total:	250					
District:	NW	Install lights an	d gates and road	way improvements at public					
County:	Chariton	BNSF railroad	crossing 005284	Y					
City:	Mendon	Federal:	State:	Local:					
Street:	Co Rd 113 /	325	75	0	400	0	0	0	0
	Porche Prairie Rd	Estir	nate Total:	400					
District:	NW	Install gates and	d new circuitry a	t public BNSF railroad					
County:	Buchanan	crossing 85647		•					
City:	St Joseph	Federal:	State:	Local:					
Street:	Atchison Ave	90	10	0	100	0	0	0	0
		Estir	nate Total:	100					



		State Fiscal Year Project Budget							
					7/2021- 6/2022	7/2022- 6/2023	7/2023- 6/2024	7/2024- 6/2025	7/2025- 6/2026
District:	NW	Install lights, gate	s and surface	at public BNSF railroad					
County:	Chariton	crossing 005286N							
City:	Triplett	Federal:	State:	Local:					
Street:	Atchison Ave	240	60	0	300	0	0	0	0
		Estima	te Total:	300					
District:	NW	Install lights, gate	s and surface	at public BNSF railroad					
County:	Chariton	crossing 005287U							
City:	Triplett	Federal:	State:	Local:					
Street:	Snyder Rd	240	60	0	300	0	0	0	0
		Estima	te Total:	300					
District:	NW								
County:	Chariton	Roadway approac	h improveme	nts at 3 public BNSF crossings					
City:	Various	Federal:	State:	Local:					
Street:	Atchison Ave, Snyder Ave, Porche	360	40	0	400	0	0	0	0
	Prairie Ave	Estima	te Total:	400					
District:	NW	Install lights and g	ates at public	NS railroad crossing					
County:	Chariton	483767W							
City:	Brunswick	Federal:	State:	Local:					
Street:	Co Rd 403 /	200	50	0	250	0	0	0	0
	Bourqmond	Estima	te Total:	250					
District:	SL	Install lights and g	ates at public	UP railroad crossing					
County:	St. Louis	425018L	. 1	C					
City:	Brentwood	Federal:	State:	Local:					
Street:	Brentwood Blvd	450	50	0	500	0	0	0	0
		Estima	te Total:	500					



Projects in thousands of dollars

						State Fisca	ıl Year Proj	ect Budget	
					7/2021- 6/2022	7/2022- 6/2023	7/2023- 6/2024	7/2024- 6/2025	7/2025- 6/2026
District:	SL		ach improvements	at public CMR crossing					
County:	Franklin	596283W							
City:	Villa Ridge	Federal:	State:	Local:					
Street:	E. Villa Ridge Rd	180	20	0	200	0	0	0	0
		Estin	nate Total:	200					
District:	SL	Install new gate	mechanisms and	gate masts at public CMR					
County:	St Louis	crossing 596328	8B						
City:	Maryland Heights	Federal:	State:	Local:					
Street:	Dorsett Rd	90	10	0	100	0	0	0	0
		Estin	nate Total:	100					
District:	SL	Install new circ	uitry and surface a	t public InBev/Prairie Rail					
County:	St Louis City	crossing 85466	5E						
City:	St Louis	Federal:	State:	Local:					
Street:	Broadway	450	50	0	500	0	0	0	0
		Estin	nate Total:	500					
District:	Various	Industrial lead I	LED upgrades at v	arious public UP railroad					
County:	Various	crossings		-					
City:	Various	Federal:	State:	Local:					
Street:	Various	180	20	0	200	0	0	0	0
		Estin	nate Total:	200					
District:	SE	Install lights and	d gates at public B	NSF railroad crossing					
County:	Pemiscot	665539N	-	-					
City:	Hayti	Federal:	State:	Local:					
Street:	Gettings Ln	240	60	0	300	0	0	0	0
		Estin	nate Total:	300					



Projects in thousands of dollars

						State Fisca	ıl Year Proj	ect Budget	
					7/2021- 6/2022	7/2022- 6/2023	7/2023- 6/2024	7/2024- 6/2025	7/2025- 6/2026
District:	SE	Install lights and	d gates at public	BNSF railroad crossing					
County:	Pemiscot	665561B							
City:	Portageville	Federal:	State:	Local:					
Street:	Rte YY	240	60	0	300	0	0	0	0
		Estin	nate Total:	300					
District:	Statewide	Preliminary eng	gineering for LED	upgrades throughout the					
County:	Various	state							
City:	Various	Federal:	State:	Local:					
Street:	Various	90	30	0	120	0	0	0	0
		Estin	nate Total:	120					
District:	Statewide	Preliminary eng	gineering for cros	sing improvements					
County:	Various	throughout the	state						
City:	Various	Federal:	State:	Local:					
Street:	Various	90	30	0	120	0	0	0	0
		Estin	nate Total:	120					
District:	Statewide	Preliminary eng	gineering for cros	sing surfaces throughout the					
County:	Various	state							
City:	Various	Federal:	State:	Local:					
Street:	Various	108	12	0	120	0	0	0	0
		Estin	nate Total:	120					
District:	Statewide	Incentive set as	ide for potential o	closures of public railroad		_		_	_
County:	Various	crossings	-	-					
City:	Various	Federal:	State:	Local:					
Street:	Various	95	10	0	105	0	0	0	0
		Estin	nate Total:	105					



			State Fiscal Year Project Budget						
					7/2021- 6/2022	7/2022- 6/2023	7/2023- 6/2024	7/2024- 6/2025	7/2025- 6/2026
District:	Statewide	Public railroad	crossing inventory	/ improvements					
County:	Various	r uone tamoad	crossing inventory	/ improvements					
City:	Various	Federal:	State:	Local:					
Street:	Various	75	0	0	75	0	0	0	0
		Estin	nate Total:	75					
District:	NW		d gates at public U	JP railroad crossing					
County:	Grundy	605670R							
City:	Trenton	Federal:	State:	Local:					
Street:	Rte A	225	25	0	0	250	0	0	0
		Estin	nate Total:	250					
District:	NW		d gates at public I	BNSF railroad crossing					
County:	Carroll	005324U							
City:	Norborne	Federal:	State:	Local:					
Street:	Co Rd 121	200	50	0	0	250	0	0	0
		Estin	nate Total:	250					
District:	NW		d gates at public N	NS railroad crossing					
County:	Carroll	483823B							
City:	Norborne	Federal:	State:	Local:					
Street:	Co Rd 121	200	50	0	0	250	0	0	0
		Estin	nate Total:	250					
District:	NW		d gates at public I	BNSF railroad crossing					
County:	Linn	005133J							
City:	Bucklin	Federal:	State:	Local:					
Street:	Meadow Rd	200	50	0	0	250	0	0	0
		Estin	nate Total:	250					



					State Fiscal Year Project Budget				
					7/2021- 6/2022	7/2022- 6/2023	7/2023- 6/2024	7/2024- 6/2025	7/2025- 6/2026
District: County:	NW Randolph	Install lights and	d gates at public N	JS railroad crossing 483697J					
City:	Moberly	Federal:	State:	Local:					
Street:	Coates	240	60	0	0	300	0	0	0
		Estin	nate Total:	300					
District:	KC	Install cantileve	rs, lights, and gate	es at public KCS road					
County:	Lafayette	crossing 293500)F						
City:	Blackburn	Federal:	State:	Local:					
Street:	MO 20	240	60	0	0	300	0	0	0
		Estin	nate Total:	300					
District:	KC	Install lights and	d gates at public k	CS railroad crossing					
County:	Lafayette	293502U							
City:	Alma	Federal:	State:	Local:					
Street:	Rte W	200	50	0	0	250	0	0	0
		Estin	nate Total:	250					
District:	KC	Install lights an	d gates at public K	CS railroad crossing					
County:	Lafayette	293544F		_					
City:	Odessa	Federal:	State:	Local:					
Street:	Blue Book Rd	240	60	0	0	300	0	0	0
		Estin	nate Total:	300					
District:	KC	Install new circ	uitry at public BG	KX railroad crossing			_	_	_
County:	Jackson	672195U		-					
City:	Belton	Federal:	State:	Local:					
Street:	Rte Y	45	5	0	0	50	0	0	0
		Estin	nate Total:	50					



				State Fiscal Year Project Budget					
					7/2021- 6/2022	7/2022- 6/2023	7/2023- 6/2024	7/2024- 6/2025	7/2025- 6/2026
District:	KC	_	d gates at public	UP railroad crossing					
County:	Jackson	442272H							
City:	Independence	Federal:	State:	Local:					
Street:	Ferguson Spur Rd	200	50	0	0	250	0	0	0
		Estin	nate Total:	250					
District:	SW	Install lights and	d gates at public	BNSF railroad crossing					
County:	Greene	673253R							
City:	Strafford	Federal:	State:	Local:					
Street:	Farm Rd 245	200	50	0	0	250	0	0	0
		Estin	nate Total:	250					
District:	SW		d gates at public	BNSF railroad crossing					
County:	Dade	669780D							
City:	Everton	Federal:	State:	Local:					
Street:	East Dade 162	200	50	0	0	250	0	0	0
		Estin	nate Total:	250					
District:	SW	Install gates at r	public DNCE roil	road crossing 673269M					
County:	Greene	mstan gates at p	dulic binst fail	Todd Clossing 0/3209W					
City:	Springfield	Federal:	State:	Local:					
Street:	Co Rd 140	240	60	0	0	300	0	0	0
		Estin	nate Total:	300					
District:	SW	Install gatas at #	ublic BNSE roil	road crossing 669811A					
County:	Greene	mstan gates at p	MOHE DINSI TAIL	Toau Crossing 007011A					
City:	Bois D'Arc	Federal:	State:	Local:					
Street:	Rte UU	200	50	0	0	250	0	0	0
		Estin	nate Total:	250					



Projects in thousands of dollars

					State Fisca	State Fiscal Year Project Budget					
					7/2021- 6/2022	7/2022- 6/2023	7/2023- 6/2024	7/2024- 6/2025	7/2025- 6/2026		
District:	SW	Install lights an	d gates at public E	NSF railroad crossing							
County:	Lawrence	673320H									
City:	Verona	Federal:	State:	Local:							
Street:	Co Rd 1130	200	50	0	0	250	0	0	0		
		Estin	nate Total:	250							
District:	SW	Install lights an	d gates at public E	NSF railroad crossing							
County:	Lawrence	673319N									
City:	Verona	Federal:	State:	Local:							
Street:	Co Rd 1140	200	50	0	0	250	0	0	0		
		Estin	nate Total:	250							
District:	SL	Install gates and	Install gates and surface at public UP railroad crossing								
County:	Jefferson	445855E									
City:	Hillsboro	Federal:	State:	Local:							
Street:	Rte P	315	35	0	0	350	0	0	0		
		Estin	nate Total:	350							
District:	SL	Install gates at a	aublic CMP railro	ad crossing 596323S							
County:	St. Louis	mstan gates at p	public CWR failio	ad crossing 3903233							
City:	Maryland Heights	Federal:	State:	Local:							
Street:	Warson Rd	200	50	0	0	250	0	0	0		
		Estin	nate Total:	250							
District:	SE	Install lights an	d gates at public U	JP railroad crossing							
County:	Saline	442421G									
City:	Marshall	Federal:	State:	Local:							
Street:	Watermill Rd	200	50	0	0	250	0	0	0		
		Estin	nate Total:	250							



Projects in thousands of dollars

					State Fiscal Year Project Budget				
					7/2021- 6/2022	7/2022- 6/2023	7/2023- 6/2024	7/2024- 6/2025	7/2025- 6/2026
District:	SE			oadway improvements at					
County:	St. Louis	public CMR cro	ossing 596336T						
City:	Maryland Heights	Federal:	State:	Local:					
Street:	Prichard Farm Rd	450	50	0	0	500	0	0	0
		Estin	nate Total:	500					
District:	SE	Install lights an	d gates at public I	UP railroad crossing					
County:	Dunklin	787967X							
City:	Campbell	Federal:	State:	Local:					
Street:	Co Rd 214	200	50	0	0	250	0	0	0
		Estin	nate Total:	250					
District:	SE	Install lights and gates at public BNSF railroad crossing							
County:	Howell	667851R							
City:	Willow Springs	Federal:	State:	Local:					
Street:	Co Rd 5500	200	50	0	0	250	0	0	0
		Estin	nate Total:	250					
District:	Statewide	Preliminary eng	gineering for LED	upgrades throughout the					
County:	Various	state							
City:	Various	Federal:	State:	Local:					
Street:	Various	90	30	0	0	120	0	0	0
		Estin	nate Total:	120					
District:	Statewide	Preliminary eng	gineering for cross	sing improvements					
County:	Various	throughout the		- *					
City:	Various	Federal:	State:	Local:					
Street:	Various	90	30	0	0	120	0	0	0
		Estin	nate Total:	120					



Projects in thousands of dollars

						State Fiscal Year Project Budget				
					7/2021- 6/2022	7/2022- 6/2023	7/2023- 6/2024	7/2024- 6/2025	7/2025- 6/2026	
District:	Statewide	Preliminary eng	gineering for cross	ing surfaces throughout the						
County:	Various	state								
City:	Various	Federal:	State:	Local:						
Street:	Various	108	12	0	0	120	0	0	0	
		Estir	nate Total:	120						
District:	Statewide	Incentive set as	Incentive set aside for potential closures of public railroad							
County:	Various	crossings								
City:	Various	Federal:	State:	Local:						
Street:	Various	95	10	0	0	105	0	0	0	
		Estir	nate Total:	105						
District:	Statewide	Public railroad								
County:	Various	r uone ramoau	crossing inventory	improvements						
City:	Various	Federal:	State:	Local:						
Street:	Various	75	0	0	0	75	0	0	0	
		Estir	nate Total:	75						
District:	KC			sbuck Stop Yield assemblie	s					
County:	Clay	at public KAW	railroad crossings							
City:	Kansas City	Federal:	State:	Local:						
Street:	Bedford	90	10	0	0	0	100	0	0	
		Estir	nate Total:	100						
District:	SE	Install lights an	d gates at public U	JP railroad crossing		_			_	
County:	Stoddard	446324L	_	-						
City:	Fisk	Federal:	State:	Local:						
Street:	Co Rd 691	200	50	0	0	0	250	0	0	
		Estir	nate Total:	250						



Projects in thousands of dollars

					State Fiscal Year Project Budget				
					7/2021- 6/2022	7/2022- 6/2023	7/2023- 6/2024	7/2024- 6/2025	7/2025- 6/2026
District:	SL	Install Cantilev	ers at public BNSF	railroad crossing 664297S					
County:	St. Louis		-						
City:	Webster Groves	Federal:	State:	Local:					
Street:	Big Bend Blvd	80	20	100	0	0	200	0	0
		Esti	mate Total:	200					
District:	SL		d gates at public Bl	NSF railroad crossing					
County:	Jefferson	663871N							
City:	Barnhart	Federal:	State:	Local:					
Street:	Marble Springs Rd	200	50	0	0	0	250	0	0
		Esti	mate Total:	250					
District:	CD	Install lights an	Install lights and gates at public BNSF railroad crossing						
County:	Crawford	664560R							
City:	Cuba	Federal:	State:	Local:					
Street:	Scott Rd	240	60	0	0	0	300	0	0
		Esti	mate Total:	300					
District:	SW	The and D	A C CDICI	Court Position					
County:	Webster	Thayer North R	Rail Corridor CRISI	Grant Project					
City:	Fordland, Diggins	Federal:	State:	Local:					
Street:	Various	1900	1300	13000	0	0	16200	0	0
		Esti	mate Total: 16	5200					
District:	SW	Install lights an	d gates at public M	NA railroad crossing					
County:	Stone	435055R	. 1	Č					
City:	Galena	Federal:	State:	Local:					
Street:	Railey Creek Rd	200	50	0	0	0	250	0	0
	South	Esti	mate Total:	250					



Projects in thousands of dollars

					State Fiscal Year Project Budget				
					7/2021- 6/2022	7/2022- 6/2023	7/2023- 6/2024	7/2024- 6/2025	7/2025- 6/2026
District:	SW	Install cates at m	uhlio MINIA mailm	and areasing 442252A					
County:	Jasper	instail gates at p	udiic Mina faiir	oad crossing 443252A					
City:	Jasper	Federal:	State:	Local:					
Street:	Rte M	200	50	0	0	0	250	0	0
		Estim	ate Total:	250					
District:	SW	Install gates & ca	Install gates & cants at public MNA railroad crossing						
County:	Barton	443233V							
City:	Jasper	Federal:	State:	Local:					
Street:	MO 126	280	70	0	0	0	350	0	0
		Estim	ate Total:	350					
District:	NE	Install lights and	Install lights and gates at public NS railroad crossing						
County:	Marion	480611M							
City:	Hannibal	Federal:	State:	Local:					
Street:	Ely	200	50	0	0	0	250	0	0
		Estim	ate Total:	250					
District:	Statewide	Preliminary engi	neering for LED	upgrades throughout the					
County:	Various	state							
City:	Various	Federal:	State:	Local:					
Street:	Various	90	30	0	0	0	120	0	0
		Estim	ate Total:	120					
District:	Statewide	Preliminary engi	neering for cros	sing improvements		_			
County:	Various	throughout the st	tate						
City:	Various	Federal:	State:	Local:					
Street:	Various	90	30	0	0	0	120	0	0
		Estim	ate Total:	120					



Projects in thousands of dollars

						State Fiscal Year Project Budget				
					7/2021- 6/2022	7/2022- 6/2023	7/2023- 6/2024	7/2024- 6/2025	7/2025- 6/2026	
District:	Statewide	Preliminary eng	gineering for cross	ing surfaces throughout the						
County:	Various	state								
City:	Various	Federal:	State:	Local:						
Street:	Various	108	12	0	0	0	120	0	0	
		Estin	nate Total:	120						
District:	Statewide	Incentive set as	ide for potential c	osures of public railroad						
County:	Various	crossings								
City:	Various	Federal:	State:	Local:						
Street:	Various	95	10	0	0	0	105	0	0	
		Estin	nate Total:	105						
District:	Statewide	Public railroad	Public railroad crossing inventory improvements							
County:	Various	Fublic fallioad	crossing inventory	improvements						
City:	Various	Federal:	State:	Local:						
Street:	Various	75	0	0	0	0	75	0	0	
		Estin	nate Total:	75						
District:	SW	Downsontly old	osa a public MNA	railroad crossing 669556T						
County:	Jasper	remailently cit	ose a public MINA	Tailload Clossing 0093301						
City:	Joplin	Federal:	State:	Local:						
Street:	5th St	0	100	0	0	0	0	100	0	
		Estin	nate Total:	100						
District:	SW	Install LED liek	eta at muhlia DNCI	l omossimos						
County:	Various	mstan led ngr	nts at public BNSI	Crossings						
City:	Various	Federal:	State:	Local:						
Street:	Various	180	20	0	0	0	0	200	0	
		Estin	nate Total:	200						



Projects in thousands of dollars

					State Fiscal Year Project Budget				
					7/2021- 6/2022	7/2022- 6/2023	7/2023- 6/2024	7/2024- 6/2025	7/2025- 6/2026
District:	SW	Install lights an	d gates at public U	JP railroad crossing					
County:	Stoddard	789115B							
City:	Dexter	Federal:	State:	Local:					
Street:	Ray	200	50	0	0	0	0	250	0
		Estin	nate Total:	250					
District:	KC	Install gates et :							
County:	Cass	mstan gates at j	public MINA faille	oad crossing 443014G					
City:	Harrisonville	Federal:	State:	Local:					
Street:	Co Rd 263 Anaconda	200	50	0	0	0	0	250	0
		Estin	nate Total:	250					
District:	KC	Install gates &	cants at public Mi	NA railroad crossing					
County:	Cass	442998S							
City:	Pleasant Hill	Federal:	State:	Local:					
Street:	Rte P	240	60	0	0	0	0	300	0
		Estin	nate Total:	300					
District:	SE	Install actor at	aublia IID vailmaad	crossing 446276Y					
County:	Butler	mstan gates at p	public OF failload	1 Clossing 4402701					
City:	Poplar Bluff	Federal:	State:	Local:					
Street:	Co Rd 603	200	50	0	0	0	0	250	0
		Estin	nate Total:	250					
District:	Statewide	Preliminary eng	gineering for LED	upgrades throughout the					
County:	Various	state							
City:	Various	Federal:	State:	Local:					
Street:	Various	90	30	0	0	0	0	120	0
		Estin	nate Total:	120					



Projects in thousands of dollars

					State Fiscal Year Project Budget				
					7/2021- 6/2022	7/2022- 6/2023	7/2023- 6/2024	7/2024- 6/2025	7/2025- 6/2026
District:	Statewide			ossing improvements					
County:	Various	throughout the	state						
City:	Various	Federal:	State:	Local:					
Street:	Various	90	30	0	0	0	0	120	0
		Estin	nate Total:	120					
District:	Statewide	Preliminary eng	gineering for cro	ossing surfaces throughout the					
County:	Various	state							
City:	Various	Federal:	State:	Local:					
Street:	Various	108	12	0	0	0	0	120	0
		Estin	nate Total:	120					
District:	Statewide	Incentive set as	ide for potentia	closures of public railroad					
County:	Various	crossings							
City:	Various	Federal:	State:	Local:					
Street:	Various	95	10	0	0	0	0	105	0
		Estin	nate Total:	105					
District:	Statewide	Dublia milmond		ory improvements					
County:	Various	Public railroad	crossing invent	ory improvements					
City:	Various	Federal:	State:	Local:					
Street:	Various	75	0	0	0	0	0	75	0
		Estin	nate Total:	75					
District:	SW	Corridor projec	t - install lights	and gates at three public MNA					
County:	Bates			e two public crossings					
City:	Butler	Federal:	State:	Local:					
Street:	Various	675	325	0	0	0	0	0	1000
		Estin	nate Total:	1000					



2022 – 2026 Railroads Anticipated Project Schedule

Projects in thousands of dollars

					State Fiscal Year Project Budget				
					7/2021- 6/2022	7/2022- 6/2023	7/2023- 6/2024	7/2024- 6/2025	7/2025- 6/2026
District:	SW	Install lights an	d gates and obtai	n a closure at public KCS					
County:	Jasper	railroad crossin	g 330015A, 3300)16G					
City:	Asbury	Federal:	State:	Local:					
Street:	Co Rd 300, Nutmeg Rd		100	0	0	0	0	0	500
		Estin	nate Total:	500					
District:	SW	Greene County	public crossing of	consolidation and upgrade					
County:	Greene		L, 667614E, 6670						
City:	Rogersville	Federal:	State:	Local:					
Street:	Co Rd 166, 241, 243	600	150	0	0	0	0	0	750
		Estin	nate Total:	750					
District:	Statewide	Preliminary eng	Preliminary engineering for LED upgrades throughout the						
County:	Various	state							
City:	Various	Federal:	State:	Local:					
Street:	Various	90	30	0	0	0	0	0	120
		Estin	nate Total:	120					
District:	Statewide	Preliminary eng	gineering for cros	ssing improvements					
County:	Various	throughout the	state						
City:	Various	Federal:	State:	Local:					
Street:	Various	90	30	0	0	0	0	0	120
		Estin	nate Total:	120					
District:	Statewide	Preliminary eng	gineering for cros	ssing surfaces throughout					
County:	Various	the state							
City:	Various	Federal:	State:	Local:					
Street:	Various	108	12	0	0	0	0	0	120
		Estin	nate Total:	120					



						State Fiscal Year Project Budget				
					7/2021- 6/2022	7/2022- 6/2023	7/2023- 6/2024	7/2024- 6/2025	7/2025- 6/2026	
District:	Statewide	Incentive set aside	for potential closu	res of public railroad						
County:	Various	crossings								
City:	Various	Federal:	State:	Local:						
Street:	Various	95	10	0	0	0	0	0	105	
		Estimate	Total: 105							
District:	Statewide	Dublic mailmood and	saina invantany is	may a market						
County:	Various	Public railroad cros	ssing inventory in	iprovements						
City:	Various	Federal:	State:	Local:						
Street:	Various	75	0	0	0	0	0	0	75	
		Estimate	e Total: 75							



Transit

Missouri public transit provides mobility to individuals of all ages, incomes and circumstances throughout the state of Missouri. Missouri's public transit agencies provide over 62 million one-way passenger trips each year. MoDOT offers financial and technical assistance to 34 public transit providers and more than 200 specialized transportation providers. Some form of public transit or specialized transit is available in all of the 114 counties of Missouri.

MoDOT Multimodal Division administers State and Federal Transit Administration (FTA) funds to Missouri transit providers to support planning, maintenance, operating and capital assistance activities.

MoDOT is committed to transit asset management to try to maintain a state of good repair (SGR) for Missouri's public transportation assets. Transit asset management (TAM) is a business model that uses transit asset condition to guide the optimal prioritization of funding.

Transit asset performance is measured by asset class, a subgroup of capital assets within an asset category. MoDOT coordinated with transit agencies and MPOs to develop the MoDOT State Sponsored Group Transit Asset Management (TAM) Plan, including the state TAM targets.

In the 2022-2026 STIP, MoDOT has programmed projects to move MoDOT towards the federal transit asset management targets. These funds are distributed to transit providers based on annual applications. Transit agencies request funding to replace equipment, rolling stock and make facility improvements. Annual applications exceed funding availability and awards are evaluated based on transit needs.

Statewide Transit Planning Grants Section 5304

Section 5304 of Chapter 53, Title 49, U.S.C. Federal Transit Administration - MoDOT administers Federal Transit Administration (FTA) statewide transit planning and other technical assistance activities grants that can be used for planning support, research, development and demonstration projects, fellowships for training in the public transportation field, university research and human resource development.

Federal Transit Administration distributes funds to Missouri based on the latest census information. However, a state must receive at least 0.5 percent of the amount annually apportioned. For these planning and technical assistance activities, the federal share is 80 percent, and the local non-federal share is 20 percent. This funding is used for statewide transit planning with an amount allocated to the state transit association for transit related technical assistance activities.

MoDOT provides funding to each of the Regional Planning Commissions (RPC) and Metropolitan Planning Organizations (MPO) for updates to the Coordinated Public Transit – Human Services Transportation Plans. These plans are updated every five years. These plans must be updated to allow subrecipients to apply for FTA Section 5310 funding within each planning area.

		STATE FISCAL YEAR PROJECT BUDGETING							
Table 7.6 Section 5204 Funding		7/2021 -	7/2022 -	7/2023 -	7/2024 -	7/2025 -			
Table 7-6 Section 5304 Funding		6/2022	6/2023	6/2024	6/2025	6/2026			
	Federal Assistance	440,000	340,000	340,000	340,000	340,000			
Section 5304	Non-Federal Match	110,000	85,000	85,000	85,000	85,000			
	Total	550,000	425,000	425,000	425,000	425,000			



Projects in thousands of dollars

					S	State Fiscal Year Project Budget				
					7/2021- 6/2022	7/2022- 6/2023	7/2023- 6/2024	7/2024- 6/2025	7/2025- 6/2026	
District:	SL	5304 - State trans	sit association for trans	it related technical assistance						
County:	Statewide	(activities)								
City:	St. Louis	Federal:	State:	Local:						
Agency:	Missouri Public	275	0	69	68.8	68.8	68.8	68.8	68.8	
	Transit Association	I	Estimate Total:	344						
District:	Statewide	5204 Statowida	transit planning and to	echnical assistance (application)						
County:	Statewide	3304 - Statewide	transit planning and te	edifical assistance (application)						
City:	Statewide	Federal:	State:	Local:						
Agency:	Various	1502.7	0	375.7	422	364.1	364.1	364.1	364.1	
		I	Estimate Total: 1878.4							

Enhanced Mobility of Seniors and Individuals with Disabilities Program Federal Transit Administration – Section 5310

Section 5310 of Chapter 53, Title 49, U.S.C. Federal Transit Administration - Section 5310 funds provide capital assistance and operating assistance for non-profit organizations as well as governmental entities that provide service to senior citizens and persons with disabilities. These funds are annually apportioned to each of the large urbanized areas (St. Louis, Kansas City and Springfield), apportioned separately on an aggregate basis to the small urbanized areas (between 50,000 – 199,999 population) and annually apportioned separately in aggregate to the rural areas of the state. A portion of the Section 5310 funds apportioned in the St. Louis and Springfield urbanized areas are administered by MoDOT once the Metropolitan Planning Organization's (MPO) for these areas have allocated apportioned funds. Section 5310 funds apportioned to rural and small urban urbanized portions of Missouri are administered by MoDOT. Projects to be funded by Section 5310 must be derived from a locally developed Coordinated Public Transit – Human Services Transportation Plan.

		STATE FISCAL YEAR PROJECT BUDGETING							
Table 7-7 Section 5310 Funding		7/2021 -	7/2022 -	7/2023 -	7/2024 -	7/2025 -			
Table 7-7 Section 5310 Funding		6/2022	6/2023	6/2024	6/2025	6/2026			
	MoDOT Administered Federal Funds	3,292,000	2,768,000	2,768,000	2,768,000	2,768,000			
Section 5310	Local Match	823,000	1,142,000	1,142,000	1,142,000	1,142,000			
	Total	4,115,000	3,910,000	3,910,000	3,910,000	3,910,000			

Rural fund priorities are selected and programmed directly by MoDOT on the basis of received applications. Eligible applications for what FTA defines as "traditional projects" are first reviewed and prioritized by MoDOT to attain the Section 5310 program's 55 percent funding floor. For projects proposed in small urbanized areas, any prioritization of projects provided to MoDOT from the MPOs will be accepted as long as those projects are Section 5310 eligible activities proposed by eligible applicants. Otherwise, within this category of "traditional projects", the rural prioritization and small urbanized prioritization of projects in descending order is:

- (a) Replacement of accessible vehicles that have reached the end of their useful life,
- (b) Replacement of non-accessible vehicles that have reached the end of their useful life,
- (c) Accessible vehicles to be used in eligible expanded mobility services,
- (d) Non-accessible vehicles to be used in eligible expanded mobility services,
- (e) Support for mobility management and coordination programs, and
- (f) All other "traditional" Section 5310 eligible project types.

In selecting "traditional" projects for funding, consideration will be given to a geographic distribution to deter concentrations of projects and funds in a few areas of the state. Also, based on applicant responses to Title VI Civil Rights questions about clients served, consideration will be given to ensure low-income individuals and minorities are not excluded from accessing funds for eligible Section 5310 activities.



						State Fiscal Year Project Budget				
					7/2021- 6/2022	7/2022- 6/2023	7/2023- 6/2024	7/2024- 6/2025	7/2025- 6/2026	
District:	SL			acement/expansion in the St.						
County:	Various	Louis large urban	area (yearly application)							
City:	St. Louis	Federal:	State:	Local:						
Agency:	East-West	4735.2	0	1183.8	1237	1170.5	1170.5	1170.5	1170.5	
	Gateway Council of Governments		Estimate Total:	5919						
District:	SW		istance funds for bus repla	*						
County:	Greene	Springfield large	urban area (yearly applica	tion)						
City:	Springfield	Federal:	State:	Local:						
Agency:	Various	848.8	0	212.2	293	192	192	192	192	
			Estimate Total:	1061						
District:	Statewide	5310 - Capital ass	istance funds for bus repla	acement/expansion in State of						
County:	Statewide	Missouri rural are	as (yearly application)							
City:	Statewide	Federal:	State:	Local:						
Agency:	Various	5543.7	0	1385.9	1772	1289.4	1289.4	1289.4	1289.4	
			Estimate Total:	6929.6						
District:	NW/SW/SE/CD			ortation services for elderly						
County:	Various	and individuals w (yearly application		Missouri small urban areas						
City:	Various	Federal:	State:	Local:						
Agency:	Various	1551.3	0	1853.6	813	572.4	572.4	572.4	572.4	
			Estimate Total:	3102.6						

Rural Transit Assistance Program Federal Transit Administration Section 5311

<u>Section 5311 of Chapter 53, Title 49, U.S.C. Federal Transit Administration</u> - Section 5311 provides capital and operating assistance to public transportation systems in rural areas. A rural area is outside an urbanized area of 50,000 or greater population. Section 5311 projects include planning and technical studies, system design, capital assistance, and assistance in defraying operating losses. Intercity over-the-road bus services are also eligible for funding.

Eligible recipients of Section 5311 assistance include public bodies, private not-for-profit corporations and operators that provide general public transportation services. Private for-profit providers of service are eligible through purchase of service agreements with a local public body for the provision of public transportation services. For-profit intercity carriers are also eligible.

Section 5311 project selection is performed by MoDOT based upon annual applications. Request for operating assistance is given priority over capital project requests. Once operating assistance is awarded, capital requests are reviewed for award if funding is available. Operating assistance awards are based upon the project's budget for the coming year compared to previous year expenditures. Priority is given to local public bodies because they meet the program's primary objective of offering general public service. Not-for-profit organizations are also eligible to participate in the program if they meet program criteria and have available local matching funds. Generally, capital projects are funded 80 percent federal and 20 percent local. Operating assistance projects may be used to support up to 50 percent of a project's net operating loss. Net operating loss is the total expense incurred minus any fares collected. As federally required, 15 percent of the Section 5311 funds are reserved to support intercity bus service. In the event eligible applicants do not express an interest in supporting intercity bus service or, if the requests received are less than the reserved amount, the funding reserved for intercity bus will be transferred to the rural public transit service. The grant allows for up to 10 percent of Section 5311 apportionment for program administration, planning and technical assistance, with no state match required.

Rural Transit Assistance Program Federal Transit Administration Section 5311

	STATE FISCAL YEAR PROJECT BUDGETING							
Table 7-8 Section 5311 Funding	7/2021 - 6/2022	7/2022 - 6/2023	7/2023 - 6/2024	7/2024 - 6/2025	7/2025 - 6/2026			
	Federal Assistance	21,233,500	20,285,800	20,285,800	20,285,800	20,285,800		
Section 5311	Local Match	17,538,800	17,394,600	17,394,600	17,394,600	17,394,600		
	Total	38,772,300	37,680,400	37,680,400	37,680,400	37,680,400		



	·						State Fisca	l Year Proj	ject Budget	
						7/2021- 6/2022	7/2022- 6/2023	7/2023- 6/2024	7/2024- 6/2025	7/2025- 6/2026
District: County:	SE Cape Girardeau	5311 - Opera	ting assistance for	rural publi	c transportation					
City:	Cape Girardeau	Federal:	State:		Local:					
Agency:	Cape Girardeau County Transit Authority	1575 E	0 Estimate Total:	3150	1575	630	630	630	630	630
District: County:	SE Stoddard	5311 - Opera	ting assistance for	rural publi	c transportation					
City:	Bloomfield	Federal:	State:		Local:					
Agency:	City of Bloomfield	167.5	0		167.5	67	67	67	67	67
		I	Estimate Total:	335						
District:	SW	5211 Omana	ting assistance for	الطييم لمسي	a transfer autotion					
County:	Jasper	3311 - Opera	ting assistance for	Turar publi	c transportation					
City:	Carthage	Federal:	State:		Local:					
Agency:	City of Carthage	140	0 Estimate Total:	280	140	56	56	56	56	56
District: County:	SW Henry	5311 - Opera	ting assistance for	rural publi	c transportation					
City:	Clinton	Federal:	State:		Local:					
Agency:	City of Clinton	340	0 Estimate Total:	680	340	136	136	136	136	136
District:	SW	5211 0	in a societaria Con							
County:	Cedar	5311 - Opera	ting assistance for	rurai publi	c transportation					
City:	Eldorado Springs	Federal:	State:		Local:					
Agency:	City of Eldorado Springs	350	0 Estimate Total:	700	350	140	140	140	140	140



Subject to the approval of the local entity, the Transportation Improvement Program by the governing Metropolitan Planning Organization (as applicable), and as funds are available.

State Fiscal Year Project Budget

					State Fiscal Teal Troject Budget				
					7/2021- 6/2022	7/2022- 6/2023	7/2023- 6/2024	7/2024- 6/2025	7/2025- 6/2026
District:	KC	5211 O					_		
County:	Clay	5311 - Operati	ing assistance for	rural public transportation					
City:	Excelsior Springs	Federal:	State:	Local:					
Agency:	City of Excelsior Springs	600	0	600	240	240	240	240	240
		Es	stimate Total:	1200					
District:	SE	5211 Omanati	ina assistanas for	rural public transportation					
County:	Texas	5511 - Operau	ing assistance for	rurai public transportation					
City:	Houston	Federal:	State:	Local:					
Agency:	City of Houston	285	0	285	114	114	114	114	114
		Es	stimate Total:	570					
District:	SW	5211 Omanuti							
County:	Barton	5511 - Operau	ing assistance for	rural public transportation					
City:	Lamar	Federal:	State:	Local:					
Agency:	City of Lamar	287.5	0	287.5	115	115	115	115	115
		Es	stimate Total:	575					
District:	SW	5211 Omarati	tra aggistance for	munal muhlia tuanamantatian					
County:	Lawrence	5511 - Operau	ing assistance for	rural public transportation					
City:	Mt. Vernon	Federal:	State:	Local:					
Agency:	City of Mt. Vernon	300	0	300	120	120	120	120	120
		Es	stimate Total:	600					
District:	SW	5211 0							
County:	Vernon	5311 - Operati	ing assistance for	rural public transportation					
City:	Nevada	Federal:	State:	Local:					
Agency:	City of Nevada	130	0	130	52	52	52	52	52
		Es	stimate Total:	260					



					State Fiscal Year Project Budget				
					7/2021- 6/2022	7/2022- 6/2023	7/2023- 6/2024	7/2024- 6/2025	7/2025- 6/2026
District: County:	SE New Madrid	5311 - Operat	ing assistance for r	ural public transportation					
City:	New Madrid	Federal:	State:	Local:					
Agency:	City of New Madrid	325 E	0 stimate Total:	325 650	130	130	130	130	0
District: County:	SE Howell	5311 - Operat	ing assistance for r	ural public transportation					
City:	West Plains	Federal:	State:	Local:	1				
Agency:	City of West Plains	425	0 stimate Total:	425 850	170	170	170	170	170
District: County:	SE Dunklin			ural public transportation					
City:	Doniphan	Federal:	State:	Local:					
Agency:	Dunklin County Transit Service, Inc.	1575	0 stimate Total:	1575 3150	630	630	630	630	630
District: County:	SE Texas	5311 - Operat	ing assistance for r	ural public transportation					
City:	Licking	Federal:	State:	Local:					
Agency:	Licking Bridge Builders	167.5 E	0 stimate Total:	167.5 335	67	67	67	67	67
District: County:		5311 - Operat	ing assistance for r	ural public transportation					
City:	Macon	Federal:	State:	Local:					
Agency:	Macon Area Chamber of Commerce	170 E	0 stimate Total:	170 340	68	68	68	68	68



	v	·				State Fisca	l Year Pro	ject Budget	
					7/2021- 6/2022	7/2022- 6/2023	7/2023- 6/2024	7/2024- 6/2025	7/2025- 6/2026
District: County:	SE Mississippi	5311 - Operati	ng assistance for	rural public transportation					
City:	East Prairie	Federal:	State:	Local:					
Agency:	Mississippi County Transit	900	0	900	360	360	360	360	360
	System	Es	timate Total:	1800					
District:	Statewide	5311 - Operati	ng assistance for	rural public transportation					
County:	Statewide	•							
City:		Federal:	State:	Local:					
Agency:	OATS, Inc.	52500	0	52500	21000	21000	21000	21000	21000
		Es	timate Total:	105000					
District:	KC	5311 - Operati	ng assistance for	rural public transportation					
County:	Ray	•							
City:	Richmond	Federal:	State:	Local:					
Agency:	Ray County Transportation	2050	0	2050	820	820	820	820	820
		Es	timate Total:	4100					
District:	SE	5311 - Operati	ng assistance for	rural public transportation					
County:	Ripley								
City:	Doniphan	Federal:	State:	Local:					
Agency:	Ripley County Transit	1125	0	1125	450	450	450	450	450
5 1		Es	timate Total:	2250					
District:	SE	5311 - Operati	ng assistance for	rural public transportation					
County:	Scott	*		-					
City:	Sikeston	Federal:	State:	Local:	420	420	420	420	420
Agency:	Scott County Transportation System	1050 E s	0 timate Total:	1050 2100	420	420	420	420	420

					State Fiscal Year Project Budget				
					7/2021- 6/2022	7/2022- 6/2023	7/2023- 6/2024	7/2024- 6/2025	7/2025- 6/2026
District: County:	CD Callaway	5311 - Operati	ing assistance for	rural public transportation					
City:	Fulton	Federal:	State:	Local:					
Agency:	SERVE, Inc.	1525	0	1525	610	610	610	610	610
		Es	stimate Total:	3050					
District: County:	SE Madison	5311 - Operati	ing assistance for	rural public transportation					
City:	Fredericktown	Federal:	State:	Local:					
Agency:	Southeast Missouri Transportation System	17750	0 stimate Total:	17750 35500	7100	7100	7100	7100	7100
Divi	(SMTS)								
District:	Statewide		al assistance for r	ural public transportation					
County:	Statewide	operators	Gu .	T 1					
City:	DEAD	Federal:	State:	Local:	221	201	221	221	221
Agency:	RTAP	802.5 E s	0 stimate Total:	802.5 1605	321	321	321	321	321
District: County:	Statewide Statewide	5311(f) - Oper	rating assistance f	or intercity bus transportation					
City:		Federal:	State:	Local:					
Agency:			0	0	100	100	100	100	100
		Es	stimate Total:	500					
District:	Statewide	5211(f) On an		:					
County:	Statewide	5311(f) - Oper	ating assistance i	or intercity bus transportation					
City:		Federal:	State:	Local:					
Agency:	Burlington Trailways	1227.5	0	1227.5	491	491	491	491	491
		Es	stimate Total:	2455					



						State Fiscal Year Project Budget			
					7/2021- 6/2022	7/2022- 6/2023	7/2023- 6/2024	7/2024- 6/2025	7/2025- 6/2026
District:	Statewide	5311(f) - (Operating assistance f	or intercity bus transportation					
County:	Statewide	3311(1)	speraning assistance i	or interesty out transportation					
City:		Federal:	State:	Local:					
Agency:	Greyhound	8500	0	8500	3400	3400	3400	3400	3400
			Estimate Total:	17000					
District:	Statewide	5311(f) (Inaratina assistanca f	or intercity bus transportation					
County:	Statewide	3311(1) - (operating assistance i	or interesty our transportation					
City:		Federal:	State:	Local:					
Agency:	Jefferson Lines	1490	0	1490	596	596	596	596	596
			Estimate Total:	2980					
District:	Statewide	5211(f) (Operating assistance f	or intercity bus transportation					
County:	Statewide	3311(1) - (operating assistance i	of intercity ous transportation					
City:		Federal:	State:	Local:					
Agency	OATS, Inc.	3200	0	3200	1280	1280	1280	1280	1280
			Estimate Total:	6400					
District:	Statewide	5211(f) (
County:	Statewide	5311(f) - Operating assistance for intercity bus transportation							
City:		Federal:	State:	Local:					
Agency:	Southeast Missouri	557.5	0	557.5	223	223	223	223	223
	Transportation System (SMTS)		Estimate Total:	1115					

Rural Transit Assistance Program Section 5311 (b)

<u>Section 5311 (b) of Chapter 53, Title 49, U.S.C. Federal Transit Administration</u> - MoDOT administers the Federal Transit Administration Section 5311 (b) Rural Transit Assistance Program for the development and implementation of training, technical assistance and other support services for use by local transit providers in rural areas. No matching funds are required.

Federal Transit Administration allocates Rural Transit Assistance Program funds to each state based on an administrative formula. Federal Transit Administration first allocates \$65,000 to each state, and then distributes the balance of the annual funding according to the rural population of each state.

Through a competitive selection process, MoDOT currently contracts these services with the Missouri University of Science and Technology.

		STATE FISCAL YEAR PROJECT BUDGETING								
Table 7-9 Section 5311 (b) Funding		7/2021 - 6/2022	7/2022 - 6/2023	7/2023 - 6/2024	7/2024 - 6/2025	7/2025 - 6/2026				
Section 5311 (b)	Federal Assistance	314,000	314,000	314,000	314,000	314,000				
Section 3311 (b)	Total	314,000	314,000	314,000	314,000	314,000				

State Safety Oversight Formula Grants Federal Transit Administration – Section 5329

Section 5329 of Chapter 53, Title 49, U.S.C. - Federal Transit Administration - Each state with transit rail systems not regulated by the Federal Transit Administration (FTA) is required to establish a state safety oversight (SSO) program with the responsibility to enforce federal law and oversee fixed guide way public transportation safety. MoDOT administers Federal Transit Administration Section 5329 SSO grants. These Section 5329 grants fund up to 80 percent of the cost to administer and operate the state safety oversight program. Grant matching funds may not be derived from the transit systems subject to the state safety oversight and are funded through the State Transportation Fund. Systems subject to MoDOT oversight from this program are St. Louis MetroLink, the Delmar Loop Trolley and the Kansas City Street Car.

MoDOT's State Safety Oversight program uses a combination of internal staff and contract expertise to help ensure the systems in Missouri are as safe as possible. MoDOT elected to competitively procure expertise when new requirements were passed by the U.S. Congress in MAP-21. This allowed MoDOT to quickly get up to speed with the new, more stringent requirements and to develop and implement ways of improving the safety of these systems much quicker than hiring and training internal staff. Each of the systems regulated have reduced incidents and improved efficiencies because of this approach.

	STATE FISCAL YEAR PROJECT BUDG						
Table 7-10 Section 5329 Funding		7/2021 - 6/2022	7/2022 - 6/2023	7/2023 - 6/2024	7/2024 - 6/2025	7/2025 - 6/2026	
	MoDOT Administered Federal Funds	700,000	560,000	560,000	560,000	560,000	
Section 5329	State Match	175,000	140,000	140,000	140,000	140,000	
	Total	875,000	700,000	700,000	700,000	700,000	

Bus and Bus Facilities Program Formula Grants Federal Transit Administration – Section 5339

Section 5339 of Chapter 53, Title 49, U.S.C. - Federal Transit Administration - MoDOT administers Federal Transit Administration Section 5339 Bus and Bus Facilities formula program grants. This grant category funds up to 80 percent of the cost to replace, rehabilitate and purchase buses and related equipment as well as construction of bus related facilities. These funds are annually apportioned to each of the large urbanized areas (St. Louis, Kansas City and Springfield), apportioned separately on an aggregate basis to the small urbanized areas (between 50,000 – 199,999 population) and annually apportioned separately in aggregate to the non-urbanized/rural areas of the state. MoDOT administers the funds apportioned to the non-urbanized/rural areas of Missouri.

MoDOT worked with the Missouri Public Transit Association (MPTA), to develop consensus on a formula funding arrangement for the allocation of the FTA Section 5339 Bus & Bus Facilities Program funds to Missouri's large urbanized areas, small urbanized areas, and rural transportation providers.

MoDOT only administers the Section 5339 Rural apportionment for rural transportation providers. Rural transportation providers submit an annual application requesting vehicle replacement or expansion. Awards are based upon the useful life criteria identified in the Transit State Management Plan. Useful life criteria identifies the expected lifetime of vehicles based upon years and/or mileage. Vehicles must meet or exceed the useful life criteria to be eligible for replacement.

The Small Urbanized apportionment and Large Urban apportionment is transferred to the 5307 program for ease of grant management. By transferring to the 5307 program, the large urban and small urban providers apply directly to FTA to receive funds for eligible projects in the Section 5339 Bus & Bus Facility program. In addition, MoDOT administers Section 5339 discretionary funding to rural projects throughout Missouri.

		STATE FISCAL YEAR PROJECT BUDGETING						
Table 7-11 Section 5339 Funding			7/2022 - 6/2023	7/2023 - 6/2024	7/2024 - 6/2025	7/2025 - 6/2026		
	MoDOT Administered Federal Funds	16,582,000	4,364,000	4,364,000	4,364,000	4,364,000		
Section 5339	Local Match	4,146,000	1,091,000	1,091,000	1,091,000	1,091,000		
	Total	20,728,000	5,455,000	5,455,000	5,455,000	5,455,000		



Projects in thousands of dollars

		-			S	State Fiscal Year Project Budget				
					7/2021- 6/2022	7/2022- 6/2023	7/2023- 6/2024	7/2024- 6/2025	7/2025- 6/2026	
District:	KC			rred to KCATA 5307 program.						
County:	Jackson	KCATA will appl	y directly to FTA							
City:	Kansas City	Federal:	State:	Local:						
Agency:	Kansas City Area	250	0	62.5	62.5	62.5	62.5	62.5	62.5	
	Transportation Authority - KCATA	E	stimate Total:	312.5						
District:	SW			rred to City Utilities of						
County:	Greene	Springfield 5307 directly to FTA	program. City Ut	ilities of Springfield will apply						
City:	Springfield	Federal:	State:	Local:						
Agency:	City Utilities of Springfield	250	0	62.5	62.5	62.5	62.5	62.5	62.5	
		E	stimate Total:	312.5						
District:	SL			rred to Bi-State (Metro)						
County:	St. Louis	Development 530 apply directly to I		ate (Metro) Development will						
City:	St. Louis	Federal:	State:	Local:						
Agency:	Bi-State (Metro)	250	0	62.5	62.5	62.5	62.5	62.5	62.5	
	Development Agency	E	stimate Total:	312.5						
District:	NW	5339 - Small urba	n and statewide a	llocation transferred to City of						
County:	Buchanan	St. Joseph 5307 p FTA		St. Joseph will apply directly to						
City:	St. Joseph	Federal:	State:	Local:						
Agency:	City of St. Joseph	951.6	0	237.9	421.1	421.1	421.4	421.4	421.4	
		E	stimate Total:	1189.5						



Projects in thousands of dollars

					State Fiscal Year Project Budget				
					7/2021- 6/2022	7/2022- 6/2023	7/2023- 6/2024	7/2024- 6/2025	7/2025- 6/2026
District:	SW			location transferred to City of					
County:	Jasper	Joplin 5307 progra	ım. City of Joplir	will apply directly to FTA					
City:	Joplin	Federal:	State:	Local:					
Agency:	City of Joplin	965.6	0	241.4	449.6	449.6	449.6	449.6	449.6
		E	stimate Total:	1207					
District:	CD	5339 - Small urbar	n and statewide al	location transferred to City of					
County:	Boone	Columbia 5307 pro FTA	ogram. City of C	olumbia will apply directly to					
City:	Columbia	Federal:	State:	Local:					
Agency:	City of Columbia - Go COMO	1328	0	332	645.8	645.8	645.8	645.8	645.8
			stimate Total:	1660					
District:	CD			location transferred to City of					
County:	Cole	Jefferson 5307 pro FTA	ogram. City of Jet	fferson will apply directly to					
City:	Jefferson City	Federal:	State:	Local:					
Agency:	City of Jefferson -	756	0	189	336.3	336.3	336.3	336.3	336.3
	JEFFTRAN	E	stimate Total:	945					
District:	KC			location transferred to City of					
County:	Jackson	Lee's Summit 530' directly to FTA	7 program. City o	of Lee's Summit will apply					
City:	Lee's Summit	Federal:	State:	Local:					
Agency:	City of Lee's Summit	985.6	0	246.4	460.4	460.4	460.4	460.4	460.4
		E	stimate Total:	1232					



Projects in thousands of dollars

	-	·		9	State Fisca	l Year Pro	ject Budge	t	
					7/2021- 6/2022	7/2022- 6/2023	7/2023- 6/2024	7/2024- 6/2025	7/2025- 6/2026
District:	SE			allocation transferred to Cape					
County:	Cape Girardeau		Girardeau County Transit 5307 program. Cape Girardeau County Transit will apply directly to FTA						
City:	Cape Girardeau	Federal:	State:	Local:					
Agency:	Cape Girardeau County	707	0	177	309.8	309.8	309.8	309.8	309.8
	Transit Authority	Esti	mate Total:	884					
District:	Statewide			al public providers in the State					
County:	Statewide			asit vehicles exceeding useful e for expansion of service					
G! 4	G								
City:	Statewide	Federal:	State:	Local:					
Agency:	5311 Rural	6832.2	0	1708.2	5267.3	2644.4	2644.4	2644.4	2644.4
	Transportation Providers		mate Total:	8540.4					
District:	Statewide	5339 - Discretiona	ary funding from	FY 2019					
County:	Statewide								
City:	Statewide	Federal:	State:	Local:					
Agency:	Southeast Missouri	1920	0	480	2400	0	0	0	0
	Transportation System	Esti	mate Total:	2400					
District:	Statewide	5339 - Discretion	ary funding from	FY 2019					
County:	Statewide		7						
City:	Statewide	Federal:	State:	Local:					
Agency:	OATS Inc	3200	0	800	4000	0	0	0	0
		Esti	mate Total:	4000					



Projects in thousands of dollars

					State Fiscal Year Project Budget				
					7/2021- 6/2022	7/2022- 6/2023	7/2023- 6/2024	7/2024- 6/2025	7/2025- 6/2026
District:	Statewide	5339 - Discretion	5339 - Discretionary funding from FY 2020					******	0.1.0.0
County:	Statewide								
City:	Statewide	Federal:	State:	Local:					
Agency:	Various	5000	0	1250	6250	0	0	0	0
		I	Estimate Total:	6250					



Missouri Elderly and Handicapped Transportation Assistance Program

The Missouri Elderly and Handicapped Transportation Assistance Program (MEHTAP) is a state funded program that provides funding to the Area Agencies on Aging (AAA), non-profit organizations, and other eligible applicants statewide that offer transportation services to senior citizens and persons with disabilities at below-cost rates.

MEHTAP funding is allocated by the Department in accordance with Revised Statutes of Missouri (RSMo) Sections 208.250 – 208.265 and Code of State Regulations (CSR) 7 CSR 10-7.010, based on the following criteria: need for service, trip purpose, cost effectiveness, and cost and availability of alternative service.

Fifty percent of the MEHTAP appropriation is reserved for Area Agencies on Aging. Reserved funds supplement state and federal funds available to the area agencies for transportation. Area agencies may use MEHTAP funds in combination with other transportation funds to provide transportation services or to contract with existing providers for service. Each year, project funding is contingent upon receipt of applications from eligible providers and an appropriation from the state legislature. Federal, local and private matching funds do not flow through MoDOT.



	,	-			State Fiscal Year Project Budget				
					7/2021- 6/2022	7/2022- 6/2023	7/2023- 6/2024	7/2024- 6/2025	7/2025- 6/2026
District:	CD	MEHTAP – C	perating assista	nce for transportation services					
County:	Boone	for elderly and	d individuals wi	th disabilities					
City:	Columbia	Federal:	State:	Local:					
Agency:	Central Missouri Area	0	343	343	137.2	137.2	137.2	137.2	137.2
	Agency on Aging	Estin	mate Total:	686					
District:	CD	MEHTAP – C	Operating assista	nce for transportation services					
County:	Boone	for elderly and	d individuals wi	th disabilities					
City:	Columbia	Federal:	State:	Local:					
Agency:	Central Missouri	0	29	29	11.6	11.6	11.6	11.6	11.6
	Community Action	Estin	mate Total:	58					
District:	CD	MEHTAP – C	Operating assista	nce for transportation services					
County:	Boone	for elderly and	d individuals wi	th disabilities					
City:	Columbia	Federal:	State:	Local:					
Agency:	Independent Living Center	0	31	31	12.4	12.4	12.4	12.4	12.4
	of Mid-Missouri, Inc. D/B/A Services for								
	Independent Living	Estin	mate Total:	62					
District:	CD	MEHTAP – C	Operating assista	nce for transportation services					
County:	Boone	for elderly and	d individuals wi	th disabilities					
City:	Columbia	Federal:	State:	Local:					
Agency:	OATS, Inc.	0	450.5	450.5	180.2	180.2	180.2	180.2	180.2
		Estin	mate Total:	901					
District:	CD	МЕНТАР – С	Operating assista	nce for transportation services					
County:	Camden	for elderly and	d individuals wi	th disabilities					
City:	Camdenton	Federal:	State:	Local:					
Agency:	Camden County Senate Bill	0	29	29	11.6	11.6	11.6	11.6	11.6
	40 Board	Esti	mate Total:	58					



	·				;	State Fisca	l Year Pro	ject Budge	t
					7/2021- 6/2022	7/2022- 6/2023	7/2023- 6/2024	7/2024- 6/2025	7/2025- 6/2026
District:	CD			nce for transportation services					
County:	Camden	for elderly and	l individuals wit	h disabilities					
City:	Camdenton	Federal:	State:	Local:					
Agency:	Lake of the Ozarks	0	34	34	13.6	13.6	13.6	13.6	13.6
	Developmental Center, Inc.	Estir	nate Total:	68					
District:	CD	MEHTAP – C	perating assista	nce for transportation services					
County:	Cole		l individuals wit						
City:	Jefferson City	Federal:	State:	Local:					
Agency:	Capital City Area Council	0	15	15	6	6	6	6	6
	for Special Services	Estir	nate Total:	30					
District:	CD	MEHTAP – C	perating assista	nce for transportation services					
County:	Cole	for elderly and	l individuals wit	h disabilities					
City:	Jefferson City	Federal:	State:	Local:					
Agency:	New Horizons Community	0	24.5	24.5	9.8	9.8	9.8	9.8	9.8
	Support Services, Inc.	Estir	nate Total:	49					
District:	CD	MEHTAP – C	perating assista	nce for transportation services					
County:	Cooper		l individuals wit						
City:	Boonville	Federal:	State:	Local:					
Agency:	Unlimited Opportunities, Inc.	0	67	67	26.8	26.8	26.8	26.8	26.8
		Estir	nate Total:	134					
District:	CD	MEHTAP – C	perating assista	nce for transportation services					
County:	Crawford		l individuals wit						
City:	Cuba	Federal:	State:	Local:					
Agency:	Crawford County Board for	0	17.5	17.5	7	7	7	7	7
	People with Developmental Disabilities	Estir	nate Total:	35					



			State Fiscal Year Project Budget						et
					7/2021- 6/2022	7/2022- 6/2023	7/2023- 6/2024	7/2024- 6/2025	7/2025- 6/2026
District:	CD			ance for transportation services					
County:	Crawford	for elderly an	d individuals w	ith disabilities					
City:	Steelville	Federal:	State:	Local:					
Agency:	Golden Echoes of Steelville, Inc.	0	10.5	10.5	4.2	4.2	4.2	4.2	0
		Estin	mate Total:	21					
District:	CD			ance for transportation services					
County:	Dent	for elderly an	ıd individuals w	ith disabilities					
City:	Salem	Federal:	State:	Local:					
Agency:	Enrichment Services of Dent	0	147	147	58.8	58.8	58.8	58.8	58.8
	County, Inc.	Estin	mate Total:	294					
District:	CD	MEHTAP –	Operating assist	ance for transportation services					
County:	Dent	for elderly an	d individuals w	ith disabilities					
City:	Salem	Federal:	State:	Local:					
Agency:	Scenic Rivers Industries, Inc.	0	16.5	16.5	6.6	6.6	6.6	6.6	6.6
		Estin	mate Total:	33					
District:	CD	MEHTAP –	Operating assist	ance for transportation services					
County:	Laclede	for elderly an	d individuals w	ith disabilities					
City:	Lebanon	Federal:	State:	Local:					
Agency:	Laclede Early Education	0	13.5	13.5	5.4	5.4	5.4	5.4	5.4
	Program	Estin	mate Total:	27					
District:	CD	MEHTAP –	Operating assist	ance for transportation services					
County:	Laclede		d individuals w						
City:	Lebanon	Federal:	State:	Local:					
Agency:	Laclede Industries	0	64	64	25.6	25.6	25.6	25.6	25.6
		Estin	mate Total:	128					



					State Fiscal Year Project Budget				t
					7/2021- 6/2022	7/2022- 6/2023	7/2023- 6/2024	7/2024- 6/2025	7/2025- 6/2026
District:	CD	MEHTAP – C	perating assistar	nce for transportation services					
County:	Miller	for elderly and	d individuals with	n disabilities					
City:	Eldon	Federal:	State:	Local:					
Agency:	Gateway Industries of Eldon	0	14	14	5.6	5.6	5.6	5.6	5.6
		Estin	mate Total:	28					
District:	CD	MEHTAP – C	perating assistar	nce for transportation services					
County:	Moniteau	for elderly and	d individuals with	n disabilities					
City:	California	Federal:	State:	Local:					
Agency:	Moniteau County Senate	0	17.5	17.5	7	7	7	7	7
	Bill 40 Board	Estin	nate Total:	35					
District:	CD	MEHTAP – C	perating assistar	ace for transportation services					
County:	Morgan	for elderly and	d individuals with	n disabilities					
City:	Versailles	Federal:	State:	Local:					
Agency:	Quality Industries of the	0	29	29	11.6	11.6	11.6	11.6	11.6
	Lake of the Ozarks	Estin	nate Total:	58					
District:	CD	MEHTAP – C	perating assistar	ace for transportation services					
County:	Osage	for elderly and	l individuals with	n disabilities					
City:	Linn	Federal:	State:	Local:					
Agency:	Osage County Community	0	20	20	8	8	8	8	8
	Living	Estin	nate Total:	40					
District:	CD	MEHTAP – C	perating assistar	ace for transportation services					
County:	Phelps		for elderly and individuals with disabilities						
City:	St. James	Federal:	State:	Local:					
Agency:	Great Circle, Inc.	0	58.5	58.5	23.4	23.4	23.4	23.4	23.4
ı		Estin	nate Total:	117					

					State Fiscal Year Project Budget			t	
					7/2021- 6/2022	7/2022- 6/2023	7/2023- 6/2024	7/2024- 6/2025	7/2025- 6/2026
District:	CD	MEHTAP – C	Operating assista	nce for transportation services					
County:	Washington	for elderly and	d individuals wit	h disabilities					
City:	Potosi	Federal:	State:	Local:					
Agency:	Washington County Board	0	25.5	25.5	10.2	10.2	10.2	10.2	10.2
	for the Handicapped	Esti	mate Total:	51					
District:	KC	MEHTAP – C	Operating assista	nce for transportation services					
County:	Cass	for elderly and	d individuals wit	h disabilities					
City:	Harrisonville	Federal:	State:	Local:					
Agency:	Casco Area Workshop, Inc.	0	17.5	17.5	7	7	7	7	7
		Esti	mate Total:	35					
District:	KC	MEHTAP – C	MEHTAP – Operating assistance for transportation services						
County:	Clay	for elderly and	d individuals wit	h disabilities					
City:	Liberty	Federal:	State:	Local:					
Agency:	Developmental Disabilities	0	89.5	89.5	35.8	35.8	35.8	35.8	35.8
	Resource Board of Clay	Estin	mate Total:	179					
District:	County KC			nce for transportation services					
County:	Jackson		d individuals wit						
City:	Kansas City	Federal:	State:	Local:					
Agency:	Center for Developmentally	0	57.5	57.5	23	23	23	23	23
ingene, c	Disabled		mate Total:	115					
District:	KC								
County:	Jackson	MEHTAP – Operating assistance for transportation services for elderly and individuals with disabilities							
City:	Kansas City	Federal:	State:	Local:					
Agency:	Child Advocacy Services	0	42	42	16.8	16.8	16.8	16.8	16.8
,	Center, Inc. D/B/A The Children's Place	Estin	mate Total:	84					



Projects in thousands of dollars

	1 rojecis in mousunu	z 2 ,			State Fiscal Year Project Budget				
					7/2021- 6/2022	7/2022- 6/2023	7/2023- 6/2024	7/2024- 6/2025	7/2025- 6/2026
District:	KC			nce for transportation services					
County:	Jackson	for elderly and	d individuals wit	h disabilities					
City:	Sugar Creek	Federal:	State:	Local:					
Agency:	City of Sugar Creek,	0	10.5	10.5	4.2	4.2	4.2	4.2	4.2
	Missouri	Esti	mate Total:	21					
District:	KC	MEHTAP – C	Operating assistar	nce for transportation services					
County:	Jackson	for elderly and	d individuals wit	h disabilities					
City:	Independence	Federal:	State:	Local:					
Agency:	Comprehensive Mental	0	29	29	11.6	11.6	11.6	11.6	11.6
	Health Services, Inc.	Esti							
District:	KC	MEHTAP – C	Operating assistan	nce for transportation services					
County:	Jackson		d individuals wit						
City:	Kansas City	Federal:	State:	Local:					
Agency	Developmental Disability	0	184.5	184.5	73.8	73.8	73.8	73.8	73.8
	Services of Jackson County - EITAS	Esti	mate Total:	369					
District:	KC			nce for transportation services					
County:	Jackson	for elderly an	d individuals wit	h disabilities					
City:	Kansas City	Federal:	State:	Local:					
Agency:	Guadalupe Centers, Inc.	0	15.5	15.5	6.2	6.2	6.2	6.2	6.2
		Esti	mate Total:	31					
District:	KC	MEHTAP – C	Operating assistar	nce for transportation services	_		_	_	
County:	Jackson	for elderly and individuals with disabilities							
City:	Independence	Federal:	State:	Local:					
Agency:	Harry S. Truman Children's	0	43	43	17.2	17.2	17.2	17.2	17.2
	Neurological Center	Esti	mate Total:	86					



Projects in thousands of dollars

	·	Ü			State Fiscal Year Project Budget				
					7/2021- 6/2022	7/2022- 6/2023	7/2023- 6/2024	7/2024- 6/2025	7/2025- 6/2026
District: County:	KC Jackson		perating assista I individuals wi	nce for transportation services h disabilities					
City:	Kansas City	Federal:	State:	Local:					
Agency:	KCATA - RideKC	0	376.5	376.5	150.6	150.6	150.6	150.6	150.6
rageme, v	Connection	Estir	nate Total:	753	150.0	100.0		100.0	
District:	KC			nce for transportation services					
County:	Jackson	for elderly and	l individuals wi	h disabilities					
City:	Kansas City	Federal:	State:	Local:					
Agency:	Mid-America Regional	0	588.5	588.5	235.4	235.4	235.4	235.4	235.4
	Council	Estir	nate Total:	1177					
District:	KC			nce for transportation services					
County:	Jackson	for elderly and	l individuals wi	h disabilities					
City:	Independence	Federal:	State:	Local:					
Agency:	Northwest Communities	0	12.5	12.5	5	5	5	5	5
	Development Corporation	Estir	nate Total:	25					
District:	KC	MEHTAP - O	perating assista	nce for transportation services					
County:	Jackson	for elderly and	l individuals wi	h disabilities					
City:	Blue Springs	Federal:	State:	Local:					
Agency:	Rainbow Center for	0	26	26	10.4	10.4	10.4	10.4	10.4
	Communicative Disorders	52							
District:	KC			nce for transportation services			_	_	_
County:	Jackson	for elderly and	l individuals wi	h disabilities					
City:	Lee's Summit	Federal:	State:	Local:					
Agency:	Rediscover	0	94.45	94.45	37.8	37.8	37.8	37.8	37.7
		Estir	nate Total:	188.9					



Projects in thousands of dollars

Subject to the approval of the local entity, the Transportation Improvement Program by the governing Metropolitan Planning Organization (as applicable), and as funds are available.

State Fiscal Vear Project Budget

					State Fiscal Year Project Budg				et	
					7/2021- 6/2022	7/2022- 6/2023	7/2023- 6/2024	7/2024- 6/2025	7/2025- 6/2026	
District:	KC	MEHTAP – C	Operating assistar	nce for transportation services						
County:	Jackson	for elderly and	d individuals with	h disabilities						
City:	Grandview	Federal:	State:	Local:						
Agency:	The Salvation Army	0	13	13	5.2	5.2	5.2	5.2	5.2	
		Estin	mate Total:	26						
District:	KC	MEHTAP – C	Operating assistar	nce for transportation services						
County:	Johnson	for elderly and	d individuals with	h disabilities						
City:	Warrensburg	Federal:	State:	Local:						
Agency:	District III Area Agency on	0	403	403	161.2	161.2	161.2	161.2	161.2	
	Aging	Estin	mate Total:	806						
District:	KC	MEHTAP – C	Operating assistar	nce for transportation services						
County:	Johnson	for elderly and	d individuals with	n disabilities						
City:	Warrensburg	Federal:	State:	Local:						
Agency:	Johnson County Board of	0	38.5	38.5	15.4	15.4	15.4	15.4	15.4	
	Services	Esti	mate Total:	77						
District:	KC	MEHTAP - C	Operating assistar	nce for transportation services						
County:	Johnson	for elderly and	d individuals with	h disabilities						
City:	Warrensburg	Federal:	State:	Local:						
Agency:	West-Central Independent	0	16	16	6.4	6.4	6.4	6.4	6.4	
	Living Solutions	Estin	mate Total:	32						
District:	KC	MEHTAP – C	Operating assistar	nce for transportation services						
County:	Lafayette		d individuals with							
City:	Higginsville	Federal:	State:	Local:						
Agency:	Bi-County Service, Inc.	0	38	38	15.2	15.2	15.2	15.2	15.2	
		Estin	mate Total:	76						



Projects in thousands of dollars

Subject to the approval of the local entity, the Transportation Improvement Program by the governing Metropolitan Planning Organization (as applicable), and as funds are available.

State Fiscal Vear Project Budget

					i	State Fisca	I Year Proj	ţ	
					7/2021- 6/2022	7/2022- 6/2023	7/2023- 6/2024	7/2024- 6/2025	7/2025- 6/2026
District:	KC	MEHTAP – O	perating assistar	ace for transportation services					
County:	Lafayette	for elderly and	individuals witl	n disabilities					
City:	Higginsville	Federal:	State:	Local:					
Agency:	Lafayette County Board of	0	31	31	12.4	12.4	12.4	12.4	12.4
	Sheltered Services	Estin	nate Total:	62					
District:	KC	МЕНТАР – О	perating assistar	ace for transportation services					
County:	Platte	for elderly and	l individuals witl	n disabilities					
City:	Kansas City	Federal:	State:	Local:					
Agency:	Platte County Board of	0	102	102	40.8	40.8	40.8	40.8	40.8
	Services for the Developmentally Disabled	Estin	nate Total:	204					
District:	KC	MEHTAP – O	perating assistar	ace for transportation services					
County:	Platte	for elderly and	individuals with	n disabilities					
City:	Kansas City	Federal:	State:	Local:					
Agency:	Platte County Senior	0	27	27	10.8	10.8	10.8	10.8	10.8
	Citizens Service Fund	Estin	nate Total:	54					
District:	KC	MEHTAP – O	perating assistar	ace for transportation services					
County:	Platte	for elderly and	individuals with	n disabilities					
City:	Kansas City	Federal:	State:	Local:					
Agency:	Platte Senior Services, Inc.	0	22.5	22.5	9	9	9	9	9
		Estin	nate Total:	45					
District:	KC			ace for transportation services					
County:	Ray	for elderly and	for elderly and individuals with disabilities						
City:	Richmond	Federal:	State:	Local:					
Agency:	Ideal Industries, Inc.	0	50.5	50.5	20.2	20.2	20.2	20.2	20.2
		Estin	nate Total:	101					



Projects in thousands of dollars

Subject to the approval of the local entity, the Transportation Improvement Program by the governing Metropolitan Planning Organization (as applicable), and as funds are available.

State Fiscal Vear Project Budget

					i	State Fiscal Year Project Budget			Į
					7/2021- 6/2022	7/2022- 6/2023	7/2023- 6/2024	7/2024- 6/2025	7/2025- 6/2026
District:	KC	MEHTAP – C	perating assistan	ce for transportation services					
County:	Ray		l individuals with	*					
City:	Richmond	Federal:	State:	Local;					
Agency:	Ray County Board of	0	15	15	6	6	6	6	6
	Services for the Developmental Disabled	Estin	nate Total:	30					
District:	NE	MEHTAP – C	perating assistan	ce for transportation services					
County:	Adair	for elderly and	l individuals with	disabilities					
City:	Kirksville	Federal:	State:	Local:					
Agency:	Northeast Missouri Area	0	403.5	403.5	161.4	161.4	161.4	161.4	161.4
	Agency on Aging	Estin	nate Total:	807					
District:	NE	MEHTAP – C	perating assistan	ce for transportation services					
County:	Adair	for elderly and	l individuals with	disabilities					
City:	Kirksville	Federal:	State:	Local:					
Agency:	Senior Adult Services, Inc.	0	32	32	12.8	12.8	12.8	12.8	12.8
		Estir	nate Total:	64					
District:	NE	MEHTAP – C	perating assistan	ce for transportation services					
County:	Knox	for elderly and	l individuals with	disabilities					
City:	Adina	Federal:	State:	Local:					
Agency:	Knox County Nursing	0	12.5	12.5	5	5	5	5	5
	Home District	Estin	nate Total:	25					
District:	NE	MEHTAP – C	perating assistan	ce for transportation services					
County:	Lewis	for elderly and	l individuals with	disabilities					
City:	LaBelle	Federal:	State:	Local:					
Agency:	Wider Opportunities, Inc.	0	18	18	7.2	7.2	7.2	7.2	7.2
		Estin	nate Total:	36					



Projects in thousands of dollars

	, and the second	·			State Fiscal Year Project Budget				
					7/2021- 6/2022	7/2022- 6/2023	7/2023- 6/2024	7/2024- 6/2025	7/2025- 6/2026
District: County:	NE Lincoln		perating assista I individuals wit	nce for transportation services th disabilities					
City:	Troy	Federal:	State:	Local:					
Agency:	Community Opportunities for People with	() Fetin	34.55 nate Total:	34.55 69.1	13.8	13.8	13.8	13.9	13.8
D	Developmental Disabilities NE								
District: County:	Lincoln		perating assista I individuals wit	nce for transportation services th disabilities					
City:	Troy	Federal:	State:	Local:					
Agency:	Lincoln County Council On Aging	0 Esti n	12.5 mate Total:	12.5	5	5	5	5	5
District:	NE	MEHTAP – O	perating assista	nce for transportation services					
County:	Macon		l individuals wit						
City:	Macon	Federal:	State:	Local:					
Agency:	Macon County Sheltered Workshop	0 Estin	13 nate Total:	13 26	5.2	5.2	5.2	5.2	5.2
District:	NE	MEHTAP – O	perating assista	nce for transportation services					
County:	Marion		individuals wit						
City:	Hannibal	Federal:	State:	Local:					
Agency:	Douglass Community Services, Inc.	0 Estin	11 nate Total:	11 22	4.4	4.4	4.4	4.4	4.4
District:	NE			nce for transportation services					
County:	Marion		for elderly and individuals with disabilities						
City:	Hannibal	Federal:	State:	Local:					
Agency:	Marion County Services,	0	22.5	22.5	9	9	9	9	9
	Inc.	Estin	nate Total:	45					



Projects in thousands of dollars

	Ç	·				State Fisca	l Year Pro	ject Budget	t
					7/2021- 6/2022	7/2022- 6/2023	7/2023- 6/2024	7/2024- 6/2025	7/2025- 6/2026
District:	NE			nce for transportation services					
County:	Marion	•	d individuals wit						
City:	Hannibal	Federal:	State:	Local:					
Agency:	Mark Twain Association for	0	207.5	207.5	83	83	83	83	83
	Mental Health, Inc.	Estir	mate Total:	415					
District:	NE	MEHTAP – C	perating assistan	nce for transportation services					
County:	Marion	for elderly and	d individuals wit	h disabilities					
City:	Hannibal	Federal:	State:	Local:					
Agency:	Mennonite Home	0	12.5	12.5	5	5	5	5	5
	Association, Inc.	Estir	mate Total:	25					
District:	NE	MEHTAP – C	operating assista	nce for transportation services					
County:	Monroe		d individuals wit						
City:	Monroe City	Federal:	State:	Local:					
Agency:	Learning Opportunities /	0	79	79	31.6	31.6	31.6	31.6	31.6
	Quality Works, Inc.	Estir	mate Total:	158					
District:	NE	MEHTAP – C	Operating assistan	nce for transportation services					
County:	Monroe		d individuals wit						
City:	Monroe City	Federal:	State:	Local:					
Agency:	Monroe City Sheltered	0	17.5	17.5	7	7	7	7	7
	Workshop	Estir	mate Total:	35					
District:	NE	MEHTAP – C	perating assistan	nce for transportation services					
County:	Montgomery		d individuals wit						
City:	Montgomery City	Federal:	State:	Local:					
Agency:	Montgomery CO Senate Bill	0	60	60	24	24	24	24	24
	40 Board	Estir	mate Total:	120					



Projects in thousands of dollars

	1 rojecis in inousum	y				State Fisca	l Year Pro	ject Budge	t
					7/2021- 6/2022	7/2022- 6/2023	7/2023- 6/2024	7/2024- 6/2025	7/2025- 6/2026
District:	NE	MEHTAP – C	perating assistar	nce for transportation services					
County:	Pike	for elderly and	l individuals witl	h disabilities					
City:	Bowling Green	Federal:	State:	Local:					
Agency:	Pike CO Sheltered	0	31.5	31.5	12.6	12.6	12.6	12.6	12.6
	Workshop, Inc.	Estin	nate Total:	63					
District:	NE	MEHTAP – C	perating assistar	nce for transportation services					
County:	Pike	for elderly and	l individuals with	h disabilities					
City:	Bowling Green	Federal:	State:	Local:					
Agency:	Pike County Senate Bill 40	0	35.5	35.5	14.2	14.2	14.2	14.2	14.2
	Board	Estir	nate Total:	71					
District:	NE	MEHTAP – C	perating assistar	nce for transportation services					
County:	Warren	for elderly and	l individuals with	h disabilities					
City:	Warrenton	Federal:	State:	Local:					
Agency:	Warren County	0	27	27	10.8	10.8	10.8	10.8	10.8
	Handicapped Services, Inc.	Estin	nate Total:	54					
District:	NE	MEHTAP – C	perating assistar	nce for transportation services					
County:	Warren		individuals witl						
City:	Truesdale	Federal:	State:	Local:					
Agency:	Warren County Sheltered	0	35.5	35.5	14.2	14.2	14.2	14.2	14.2
	Workshop, Inc.	Estin	nate Total:	71					
District:	NW	MEHTAP – C	perating assistar	nce for transportation services					
County:	Atchison		l individuals witl						
City:	Rock Port	Federal:	State:	Local:					
Agency:	Northwest Missouri	0	21	21	8.4	8.4	8.4	8.4	8.4
	Industries, Inc.	Estir	nate Total:	42					



Projects in thousands of dollars

	ū	·				State Fisca	l Year Pro	ject Budget	t
					7/2021- 6/2022	7/2022- 6/2023	7/2023- 6/2024	7/2024- 6/2025	7/2025- 6/2026
District:	NW	MEHTAP – C	perating assistar	nce for transportation services					
County:	Buchanan	for elderly and	d individuals wit	h disabilities					
City:	St. Joseph	Federal:	State:	Local:					
Agency:	Specialty Industries of St	0	14	14	5.6	5.6	5.6	5.6	5.6
	Joseph, Inc.	Estin	nate Total:	28					
District:	NW	MEHTAP – C	perating assistar	nce for transportation services					
County:	Chariton	for elderly and	l individuals wit	h disabilities					
City:	Keytesville	Federal:	State:	Local:					
Agency:	Chariton County Sheltered	0	15	15	6	6	6	6	6
	Workshop, Inc.	Estir	nate Total:	30					
District:	NW	MEHTAP – C	perating assistan	nce for transportation services					
County:	Gentry	for elderly and	d individuals wit	h disabilities					
City:	Albany	Federal:	State:	Local:					
Agency:	Northwest Missouri Area	0	231.8	231.8	92.6	92.6	92.8	92.8	92.8
	Agency on Aging	Estir	nate Total:	463.6					
District:	NW	MEHTAP – C	perating assistar	nce for transportation services					
County:	Gentry	for elderly and	l individuals wit	h disabilities					
City:	Stanberry	Federal:	State:	Local:					
Agency:	Opportunity Workshop, Inc.	0	20	20	8	8	8	8	8
		Estir	nate Total:	40					
District:	NW	MEHTAP – C	perating assistar	nce for transportation services					
County:	Gentry		d individuals wit						
City:	Albany	Federal:	State:	Local:					
Agency:	Rolling Hills Creative	0	72	72	28.8	28.8	28.8	28.8	28.8
	Living, Inc.	Estir	nate Total:	144					



Projects in thousands of dollars

	1 rojecis in inousum	cy			State Fiscal Year Project Budget					
					7/2021- 6/2022	7/2022- 6/2023	7/2023- 6/2024	7/2024- 6/2025	7/2025- 6/2026	
District:	NW			ce for transportation services						
County:	Grundy	for elderly and	l individuals with	n disabilities						
City:	Trenton	Federal:	State:	Local:						
Agency:	Grundy County Senate Bill 40 Board D/B/A Families	0	17	17	6.8	6.8	6.8	6.8	6.8	
	and Friends of the Developmental Disabled	Estir	nate Total:	34						
District:	NW	MEHTAP – O	perating assistan	ce for transportation services						
County:	Grundy	for elderly and	l individuals with	n disabilities						
City:	Trenton	Federal:	State:	Local:						
Agency:	North Central Missouri	0	18	18	7.2	7.2	7.2	7.2	7.2	
	Mental Health Center	Estir	nate Total:	36						
District:	NW			ce for transportation services						
County:	Harrison	for elderly and	l individuals with	n disabilities						
City:	Bethany	Federal:	State:	Local:						
Agency:	Harrison County	0	25.5	25.5	10.2	10.2	10.2	10.2	10.2	
	Community Hospital District	Estir	nate Total:	51						
District:	NW			ce for transportation services						
County:	Harrison	for elderly and	l individuals with	n disabilities						
City:	Bethany	Federal:	State:	Local:						
Agency:	Harrison County Sheltered	0	23	23	9.2	9.2	9.2	9.2	9.2	
	Workshop Association	Estir	nate Total:	46						
District:	NW	MEHTAP – O	perating assistan	ce for transportation services						
County:	Livingston	for elderly and	l individuals with	n disabilities						
City:	Chillicothe	Federal:	State:	Local:						
Agency:	Concerned Citizens for the	0	12.5	12.5	5	5	5	5	5	
	Community, Inc.	Estir	nate Total:	25						



Projects in thousands of dollars

	·	State Fiscal Year Project Budget						t	
					7/2021- 6/2022	7/2022- 6/2023	7/2023- 6/2024	7/2024- 6/2025	7/2025- 6/2026
District:	NW	MEHTAP – (Operating assistar	nce for transportation services					
County:	Nodaway	for elderly an	d individuals with	n disabilities					
City:	Maryville	Federal:	State:	Local:					
Agency:	Association of Group Homes for Nodaway	0	14	14	5.6	5.6	5.6	5.6	5.6
	County, Inc.	Esti	mate Total:	28					
District:	NW	MEHTAP – C	Operating assistar	nce for transportation services					
County:	Nodaway	for elderly an	d individuals wit	n disabilities					
City:	Maryville	Federal:	State:	Local:					
Agency:	NOCOMO Industries, Inc.	0	14.5	14.5	5.8	5.8	5.8	5.8	5.8
		Esti	mate Total:	29					
District:	NW	MEHTAP – (Operating assistar	nce for transportation services					
County:	Sullivan		d individuals wit						
City:	Milan	Federal:	State:	Local:					
Agency:	High Hope Employment	0	34.5	34.5	13.8	13.8	13.8	13.8	13.8
	Services, Inc.	Esti	mate Total:	69					
District:	NW	MEHTAP – (Operating assistar	nce for transportation services					
County:	Worth	for elderly an	d individuals wit	n disabilities					
City:	Grant City	Federal:	State:	Local:					
Agency:	Worth County Nursing Home District	0	10.5	10.5	4.2	4.2	4.2	4.2	4.2
	D/B/A Worth County Convalescent Center	Esti	mate Total:	21					
District:	SE	MEHTAP – C	Operating assistar	nce for transportation services					
County:	Butler	for elderly an	d individuals with	n disabilities					
City:	Poplar Bluff	Federal:	State:	Local:					
Agency:	Butler County Community	0	10.5	10.5	4.2	4.2	4.2	4.2	4.2
	Resource Council	Esti	mate Total:	21					



Projects in thousands of dollars

	,	v				State Fisca	l Year Pro	ject Budget	t
					7/2021- 6/2022	7/2022- 6/2023	7/2023- 6/2024	7/2024- 6/2025	7/2025- 6/2026
District:	SE			nce for transportation services					
County:	Butler	for elderly and	d individuals wit	th disabilities					
City:	Poplar Bluff	Federal:	State:	Local:					
Agency:	Manufacturers Assistance	0	39.5	39.5	15.8	15.8	15.8	15.8	15.8
	Group	Estin	mate Total:	79					
District:	SE	MEHTAP – C	perating assistan	nce for transportation services					
County:	Cape Girardeau	for elderly and	d individuals wit	th disabilities					
City:	Cape Girardeau	Federal:	State:	Local:					
Agency:	Cape Girardeau Community	0	80.5	80.5	32.2	32.2	32.2	32.2	32.2
	Sheltered Workshop D/B/A Vip Industries	Estin	mate Total:	161					
District:	SE			nce for transportation services					
County:	Cape Girardeau	for elderly and	d individuals wit	th disabilities					
City:	Cape Girardeau	Federal:	State:	Local:					
Agency:	Community Counseling	0	47	47	18.8	18.8	18.8	18.8	18.8
	Center	Estin	mate Total:	94					
District:	SE	MEHTAP – C	perating assistan	nce for transportation services					
County:	Cape Girardeau	for elderly and	d individuals wit	th disabilities					
City:	Cape Girardeau	Federal:	State:	Local:					
Agency:	Semo Alliance for Disability	0	23	23	9.2	9.2	9.2	9.2	9.2
	Independence, Inc.	Estin	mate Total:	46					
District:	SE	MEHTAP – C	perating assistan	nce for transportation services					
County:	Cape Girardeau	for elderly and	d individuals wit	th disabilities					
City:	Cape Girardeau	Federal:	State:	Local:					
Agency:	Southeast Missouri Area	0	1059	1059	423.6	423.6	423.6	423.6	423.6
	Agency on Aging	Estin	mate Total:	2118					



Projects in thousands of dollars

	1 rojecis in inousana				State Fiscal Year Project Budget				
					7/2021- 6/2022	7/2022- 6/2023	7/2023- 6/2024	7/2024- 6/2025	7/2025- 6/2026
District:	SE			nce for transportation services					
County:	Carter	for elderly and	d individuals with	h disabilities					
City:	Van Buren	Federal:	State:	Local:					
Agency:	Big Springs Sheltered	0	19	19	7.6	7.6	7.6	7.6	7.6
	Workshop, Inc.	Estin	nate Total:	38					
District:	SE			nce for transportation services					
County:	Douglas	for elderly and	d individuals wit	h disabilities					
City:	Ava	Federal:	State:	Local:					
Agency:	DOCO, Inc.	0	11	11	4.4	4.4	4.4	4.4	4.4
		Estin	nate Total:	22					
District:	SE	MEHTAP – C	perating assistar	nce for transportation services					
County:	Howell	for elderly and	d individuals wit	h disabilities					
City:	West Plains	Federal:	State:	Local:					
Agency:	Ozark Independent Living	0	10.5	10.5	4.2	4.2	4.2	4.2	4.2
		Esti	nate Total:	21					
District:	SE	MEHTAP - C	perating assistar	nce for transportation services					
County:	Howell	for elderly and	l individuals wit	h disabilities					
City:	Pomona	Federal:	State:	Local:					
Agency:	Ozark Sheltered Industries,	0	22.5	22.5	9	9	9	9	9
	Inc.	Estin	nate Total:	45					
District:	SE	MEHTAP – C	perating assistar	nce for transportation services					
County:	Howell	for elderly and	d individuals with	h disabilities					
City:	Mountain View	Federal:	State:	Local:					
Agency:	Senior Citizens of Mountain	0	11.5	11.5	4.6	4.6	4.6	4.6	4.6
	View, Missouri, Inc.	Esti	nate Total:	23					



Projects in thousands of dollars

Subject to the approval of the local entity, the Transportation Improvement Program by the governing Metropolitan Planning Organization (as applicable), and as funds are available.

State Fiscal Vear Project Budget

						ject Buaget	l .		
					7/2021- 6/2022	7/2022- 6/2023	7/2023- 6/2024	7/2024- 6/2025	7/2025- 6/2026
District:	SE	MEHTAP – C	perating assistar	nce for transportation services					
County:	Howell	for elderly and	d individuals with	h disabilities					
City:	Willow Springs	Federal:	State:	Local:					
Agency:	Willow Health Care, Inc.	0	15	15	6	6	6	6	6
		Estin	mate Total:	30					
District:	SE	MEHTAP – C	perating assistar	nce for transportation services					
County:	Iron	for elderly and	d individuals with	h disabilities					
City:	Viburnum	Federal:	State:	Local:					
Agency:	Disabled Citizens Alliance	0	16	16	6.4	6.4	6.4	6.4	6.4
	for Independence, Inc.	Estin	mate Total:	32					
District:	SE	MEHTAP – C	perating assistar	nce for transportation services					
County:	Madison	for elderly and	d individuals wit	h disabilities					
City:	Fredericktown	Federal:	State:	Local:					
Agency:	Faith Tabernacle World	0	17.5	17.5	7	7	7	7	7
	Outreach, Inc.	Estin	mate Total:	35					
District:	SE	MEHTAP – C	Operating assistar	nce for transportation services					
County:	Madison		l individuals wit						
City:	Fredericktown	Federal:	State:	Local:					
Agency:	Madison County Council for	0	13	13	5.2	5.2	5.2	5.2	5.2
	Developmentally Disabled, Inc.	Estin	mate Total:	26					
District:	SE	MEHTAP – C	perating assistar	nce for transportation services					
County:	Madison		d individuals wit						
City:	Farmington	Federal:	State:	Local:					
Agency:	Southeast Missouri	0	321.5	321.5	128.6	128.6	128.6	128.6	128.6
	Transportation Services, Inc.	Estin	mate Total:	643					



Projects in thousands of dollars

	1 rojecis in inousum				State Fiscal Year Project Budget					
					7/2021- 6/2022	7/2022- 6/2023	7/2023- 6/2024	7/2024- 6/2025	7/2025- 6/2026	
District:	SE			nce for transportation services						
County:	Mississippi	•	l individuals with	h disabilities						
City:	East Prairie	Federal:	State:	Local;						
Agency:	Mississippi County Transit	0	40.5	40.5	16.2	16.2	16.2	16.2	16.2	
	System	Estir	nate Total:	81						
District:	SE	MEHTAP – C	perating assistar	nce for transportation services						
County:	New Madrid	for elderly and	l individuals with	h disabilities						
City:	Sikeston	Federal:	State:	Local:						
Agency:	Bootheel Counseling	0	57.5	57.5	23	23	23	23	23	
	Services, Inc.	Estir	nate Total:	115						
District:	SE	MEHTAP – C	perating assistan	nce for transportation services						
County:	Oregon	for elderly and	l individuals with	h disabilities						
City:	Thayer	Federal:	State:	Local:						
Agency:	Fun and Friends of Thayer	0	13.5	13.5	5.4	5.4	5.4	5.4	5.4	
	Area	Estir	nate Total:	27						
District:	SE	MEHTAP - O	perating assistan	nce for transportation services						
County:	Oregon		individuals with							
City:	Alton	Federal:	State:	Local:						
Agency:	Oregon County Sheltered	0	14	14	5.6	5.6	5.6	5.6	5.6	
	Workshop	Estir	nate Total:	28						
District:	SE	MEHTAP – C	perating assistar	nce for transportation services						
County:	Pemiscot		l individuals with							
City:	Hayti	Federal:	State:	Local:						
Agency:	Pemiscot Progressive	0	23	23	9.2	9.2	9.2	9.2	9.2	
	Industries, Inc.	Estir	nate Total:	46						



Projects in thousands of dollars

					State Fiscal Year Project Budget					
					7/2021- 6/2022	7/2022- 6/2023	7/2023- 6/2024	7/2024- 6/2025	7/2025- 6/2026	
District:	SE	МЕНТАР –	Operating assist	ance for transportation						
County:	Pemiscot / New Madrid	services for	elderly and indiv	viduals with disabilities						
City:	Cape Girardeau	Federal:	State:	Local:						
Agency:	Retired Senior Volunteer Program of Pemiscot and New Madrid Counties - SE Missouri Area	0	11	11	4.4	4.4	4.4	4.4	4.4	
	Agency on Aging - Inc.	Esti	imate Total:	22						
District:	SE	МЕНТАР –	Operating assist	ance for transportation						
County:	Perry	services for	elderly and indiv	viduals with disabilities						
City:	Perryville	Federal:	State:	Local:						
Agency:	Terrace Gardens Retirement Center, Inc.	0 Est	17 imate Total:	17	6.8	6.8	6.8	6.8	6.8	
District:	SE	MEHTAP -	Operating assist	ance for transportation						
County:	Reynolds			viduals with disabilities						
City:	Bunker	Federal:	State:	Local:						
Agency:	Reynolds County Sheltered	0	18	18	7.2	7.2	7.2	7.2	7.2	
	Workshop, Inc.	Est	imate Total:	36						
District:	SE	МЕНТАР –	Operating assist	ance for transportation						
County:	Ripley			viduals with disabilities						
City:	Doniphan	Federal:	State:	Local:						
Agency:	Current River Sheltered	0	17.5	17.5	7	7	7	7	7	
	Workshop	Est	imate Total:	35						
District:	SE	MEHTAP –	Operating assist	ance for transportation						
County:	Scott	services for	elderly and indiv	viduals with disabilities						
City:	Sikeston	Federal:	State:	Local:						
Agency:	Community Sheltered Workshop,	0	28.5	28.5	11.4	11.4	11.4	11.4	11.4	
1	Inc.	Est	imate Total:	57						



Projects in thousands of dollars

	,	v				State Fisca	l Year Pro	ject Budget	t
					7/2021- 6/2022	7/2022- 6/2023	7/2023- 6/2024	7/2024- 6/2025	7/2025- 6/2026
District:	SE			ace for transportation services					
County:	Shannon	for elderly and	d individuals with	n disabilities					
City:	Birch Tree	Federal:	State:	Local:					
Agency:	Three Rivers Sheltered	0	21	21	8.4	8.4	8.4	8.4	8.4
	Industries, Inc.	Estin	mate Total:	42					
District:	SE	MEHTAP – C	perating assistar	ace for transportation services					
County:	St. François	for elderly and	d individuals with	n disabilities					
City:	Farmington	Federal:	State:	Local:					
Agency:	Life, Inc.	0	15	15	6	6	6	6	6
		Estin	mate Total:	30					
District:	SE	MEHTAP – C	perating assistan	ce for transportation services					
County:	St. Francois	for elderly and	d individuals with	n disabilities					
City:	Farmington	Federal:	State:	Local:					
Agency:	St. François County Board	0	36.5	36.5	14.6	14.6	14.6	14.6	14.6
	for Developmentally Disabled	Estin	mate Total:	73					
District:	SE			ace for transportation services					
County:	Stoddard	for elderly and	d individuals with	n disabilities					
City:	Dexter	Federal:	State:	Local:					
Agency:	Stoddard County Sheltered	0	40.5	40.5	16.2	16.2	16.2	16.2	16.2
	Facilities Board of Directors	Estin	mate Total:	81					
District:	SE			ace for transportation services					
County:	Texas	for elderly and	d individuals with	n disabilities					
City:	Houston	Federal:	State:	Local:					
Agency:	Opportunity Sheltered	0	30	30	12	12	12	12	12
	Industries, Inc.	Estin	mate Total:	60					



Projects in thousands of dollars

	,	·				State Fisca	l Year Pro	ject Budge	t
					7/2021- 6/2022	7/2022- 6/2023	7/2023- 6/2024	7/2024- 6/2025	7/2025- 6/2026
District:	SE			nce for transportation services					
County:	Wayne	for elderly and	l individuals with	h disabilities					
City:	Piedmont	Federal:	State:	Local:					
Mode:	Services for Extended	0	19	19	7.6	7.6	7.6	7.6	7.6
	Employment, Inc.	Estir	nate Total:	38					
District:	SE	МЕНТАР – О	perating assistar	nce for transportation services					
County:	Wright	for elderly and	l individuals with	h disabilities					
City:	Mountain Grove	Federal:	State:	Local:					
Agency:	Unique Services, Inc.	0	22	22	8.8	8.8	8.8	8.8	8.8
		Estir	nate Total:	44					
District:	SL	MEHTAP – O	perating assistar	nce for transportation services					
County:	Jefferson	for elderly and	l individuals with	h disabilities					
City:	Festus	Federal:	State:	Local:					
Agency:	Disability Resource	0	38	38	15.2	15.2	15.2	15.2	15.2
	Association, Inc.	Estir	nate Total:	76					
District:	SL	MEHTAP – O	perating assistar	nce for transportation services					
County:	Jefferson	for elderly and	individuals with	h disabilities					
City:	Festus	Federal:	State:	Local:					
Agency:	Jefferson County	0	29.5	29.5	11.8	11.8	11.8	11.8	11.8
	Community Partnership	Estir	nate Total:	59					
District:	SL	MEHTAP – O	perating assistar	nce for transportation services					
County:	Jefferson		l individuals with						
City:	Mapaville	Federal:	State:	Local:					
Agency:	Pony Bird, Inc.	0	14	14	5.6	5.6	5.6	5.6	5.6
		Estir	nate Total:	28					



Projects in thousands of dollars

	J	J			State Fiscal Year Project Budget				
					7/2021- 6/2022	7/2022- 6/2023	7/2023- 6/2024	7/2024- 6/2025	7/2025- 6/2026
District: County:	SL St. Charles		perating assistant individuals with	nce for transportation services h disabilities					
City:	St. Peters	Federal:	State:	Local;					
Agency:	Boone Center Workshop,	0	12.5	12.5	5	5	5	5	5
	Inc.	Estir	mate Total:	25					
District:	SL			nce for transportation services					
County:	St. Charles	for elderly and	d individuals with	h disabilities					
City:	St. Peters	Federal:	State:	Local:					
Agency:	Community Living, Inc.	0	69.5	69.5	27.8	27.8	27.8	27.8	27.8
		Estir	nate Total:	139					
District:	SL	MEHTAP – C	perating assistan	ace for transportation services					
County:	St. Charles	for elderly and	l individuals with	h disabilities					
City:	St. Charles	Federal:	State:	Local:					
Agency:	Emmaus Homes, Inc.	0	130.5	130.5	52.2	52.2	52.2	52.2	52.2
		Estin	mate Total:	261					
District:	SL			nce for transportation services					
County:	St. Charles	for elderly and	l individuals with	h disabilities					
City:	St. Charles	Federal:	State:	Local:					
Agency:	ITN St. Charles D/B/A	0	24.5	24.5	9.8	9.8	9.8	9.8	9.8
	ITNGateway	Estin	mate Total:	49					
District:	SL			nce for transportation services					
County:	St. Charles	for elderly and	d individuals with	h disabilities					
City:	O'Fallon	Federal:	State:	Local:					
Agency:	St. Louis Life	0	20	20	8	8	8	8	8
		Estir	mate Total:	40					



Projects in thousands of dollars

Subject to the approval of the local entity, the Transportation Improvement Program by the governing Metropolitan Planning Organization (as applicable), and as funds are available.

State Fiscal Vear Project Budget

		1	State risca	i rear Proj	ject buagei	,		
				7/2021- 6/2022	7/2022- 6/2023	7/2023- 6/2024	7/2024- 6/2025	7/2025- 6/2026
SL	MEHTAP – C	perating assistar	nce for transportation services					
St. Louis								
Florissant	Federal:	State:	Local:					
All About Family 1	0	21.5	21.5	8.6	8.6	8.6	8.6	8.6
	Estir	nate Total:	43					
SL	MEHTAP – C	perating assistar	nce for transportation services					
St. Louis								
St. Louis	Federal:	State:	Local:					
Cardinal Ritter Senior	0	43.5	43.5	17.4	17.4	17.4	17.4	17.4
Services	Estir	nate Total:	87					
SL	MEHTAP – C	perating assistar	nce for transportation services					
St. Louis	for elderly and	l individuals with	h disabilities					
St. Louis City	Federal:	State:	Local:					
City Seniors, Inc.	0	29	29	11.6	11.6	11.6	11.6	11.6
	Estir	nate Total:	58					
SL	MEHTAP – O	perating assistar	nce for transportation services					
St. Louis	for elderly and	individuals with	h disabilities					
St. Louis	Federal:	State:	Local:					
Paraquad, Inc.	0	14	14	5.6	5.6	5.6	5.6	5.6
	Estir	nate Total:	28					
SL	MEHTAP – C	perating assistar	nce for transportation services					
St. Louis	for elderly and	l individuals with	h disabilities					
St. Louis	Federal:	State:	Local:					
Productive Living Board for	0	91.5	91.5	36.6	36.6	36.6	36.6	36.6
	<u></u>	4 m · 1	102					
Disabilities	Estir	nate Total:	183					
	St. Louis Florissant All About Family 1 SL St. Louis St. Louis Cardinal Ritter Senior Services SL St. Louis St. Louis City City Seniors, Inc. SL St. Louis St. Louis St. Louis St. Louis St. Louis St. Louis Paraquad, Inc. SL St. Louis St. Louis St. Louis St. Louis St. Louis St. Louis St. Louis St. Louis Productive Living Board for St. Louis County Citizens with Developmental	St. Louis for elderly and Florissant Federal: All About Family 1 0 Estimate St. Louis St. Louis for elderly and St. Louis Federal: St. MEHTAP Of For elderly and St. Louis Federal: St. Louis Federal: St. Louis Federal: St. Louis Federal: St. Louis Federal: St. Louis Federal: St. Louis Federal: St. Louis Federal: St. Louis Federal: St. Louis Federal: St. Louis Federal: Productive Living Board for St. Louis County Citizens with Developmental Estim	St. Louis for elderly and individuals with Florissant Federal: State: All About Family 1 0 21.5 Estimate Total: SL MEHTAP – Operating assistant for elderly and individuals with for elderly and in	St. Louis for elderly and individuals with disabilities Florissant Federal: State: Local: All About Family 1 0 21.5 21.5 Estimate Total: 43 SL SL St. Louis St. Louis St. Louis Federal: State: Local: St. Louis Federal: State: Local: Cardinal Ritter Senior Services Federal: State: Local: Cardinal Ritter Senior Services St. Louis SL MEHTAP – Operating assistance for transportation services Federal: State: Local: St. Louis SL MEHTAP – Operating assistance for transportation services for elderly and individuals with disabilities St. Louis City Federal: State: Local: City Seniors, Inc. 0 29 29 Estimate Total: 58 SL MEHTAP – Operating assistance for transportation services for elderly and individuals with disabilities St. Louis St. Louis Federal: State: Local: O 14 14 Estimate Total: 28 SL SL MEHTAP – Operating assistance for transportation services for elderly and individuals with disabilities St. Louis Federal: State: Local: MEHTAP – Operating assistance for transportation services for elderly and individuals with disabilities St. Louis Federal: State: Local: MEHTAP – Operating assistance for transportation services for elderly and individuals with disabilities St. Louis Federal: State: Local: Productive Living Board for St. Louis County Citizens with Developmental Festimate Total: 183	SL MEHTAP - Operating assistance for transportation services for elderly and individuals with disabilities Federal: State: Local: All About Family 1 SL MEHTAP - Operating assistance for transportation services for elderly and individuals with disabilities St. Louis SL MEHTAP - Operating assistance for transportation services for elderly and individuals with disabilities St. Louis Federal: State: Local: Cardinal Ritter Senior St. Louis St. Louis MEHTAP - Operating assistance for transportation services for elderly and individuals with disabilities St. Louis St. Louis MEHTAP - Operating assistance for transportation services for elderly and individuals with disabilities St. Louis St. Louis City Federal: State: Local: City Seniors, Inc. 0 29 29 11.6 Estimate Total: 58 SL MEHTAP - Operating assistance for transportation services for elderly and individuals with disabilities St. Louis St. Louis MEHTAP - Operating assistance for transportation services for elderly and individuals with disabilities St. Louis St. Louis Federal: State: Local: State: Local: St. Louis St. Louis Federal: State: Local: St. Louis St. Louis Federal: State: Local: St. Louis St. Louis St. Louis St. Louis St. Louis Federal: State: Local: St. Louis St. Louis St. Louis St. Louis Federal: State: Local: St. Louis St. Louis St. Louis Federal: State: Local: St. Louis St. Louis Federal: State: Local: St. Louis St. Louis Federal: State: Local: St. Louis St. Louis Federal: State: Local: St. Louis St. Louis Federal: State: Local: St. Louis St. Louis Federal: State: Local: St. Louis St. Louis Federal: State: Local: St. Louis St. Louis Federal: State: Local: St. Louis St. Louis St. Louis Federal: State: Local: St. Louis St. Louis Federal: State: Local: St. Louis St. Louis Federal: State: Local: St. Louis St. Louis Federal: State: Local: St. Louis St. Louis St. Louis Federal: State: Local: St. Louis St. Louis St. Louis Federal: State: Local: St. Louis St. Louis St.	T/2021	SL	SL



Projects in thousands of dollars

	1 rojecis in inousana				State Fiscal Year Project Budget				
					7/2021- 6/2022	7/2022- 6/2023	7/2023- 6/2024	7/2024- 6/2025	7/2025- 6/2026
District:	SL			nce for transportation services					
County:	St. Louis	for elderly and	l individuals with	h disabilities					
City:	Valley Park	Federal:	State:	Local:					
Agency:	The Good Samaritan	0	11	11	4.4	4.4	4.4	4.4	4.4
	Independent Living, Inc. D/B/A Cape Albeon	Estin	nate Total:	22					
District:	SL	MEHTAP - C	perating assistar	nce for transportation services					
County:	St. Louis	for elderly and	l individuals witl	h disabilities					
City:	St. Louis City	Federal:	State:	Local:					
Agency:	The State of the Art School for the DD	0	14	14	5.6	5.6	5.6	5.6	5.6
	D/B/A The State Of The Art Adult Healthcare Centre	Estin	mate Total:	28					
District:	SL	MEHTAP – C	perating assistar	nce for transportation services					
County:	St. Louis City	for elderly and	l individuals witl	h disabilities					
City:	St. Louis	Federal:	State:	Local:					
Agency:	Five Star Senior Center	0	20	20	8	8	8	8	8
		Estir	mate Total:	40					
District:	SL	MEHTAP – C	perating assistar	nce for transportation services					
County:	St. Louis City	for elderly and	l individuals witl	h disabilities					
City:	St. Louis	Federal:	State:	Local:					
Agency:	Independence Center	0	151.5	151.5	60.6	60.6	60.6	60.6	60.6
		Estir	mate Total:	303					
District:	SL	MEHTAP – C	perating assistar	nce for transportation services					
County:	St. Louis City	for elderly and	l individuals witl	h disabilities					
City:	St. Louis	Federal:	State:	Local:					
Agency:	Kingdom House	0	19	19	7.6	7.6	7.6	7.6	7.6
		Estir	nate Total:	38					



Projects in thousands of dollars

	Ç	v			State Fiscal Year Project Budget				
					7/2021- 6/2022	7/2022- 6/2023	7/2023- 6/2024	7/2024- 6/2025	7/2025- 6/2026
District: County:	SL St. Louis City		Operating assistard individuals with	nce for transportation services					
City:	St. Louis	Federal:	State:	Local:					
Agency:	Lifebridge Partnership	0	17	17	6.8	6.8	6.8	6.8	6.8
	· ·	Esti	mate Total:	34					
District:	SL St. Louis City		Operating assistard individuals with	nce for transportation services					
County:	St. Louis	Federal:	State:						
City:	Mercy Hospital South	rederai:	27	Local: 27	10.8	10.8	10.8	10.8	10.8
Agency:	Mercy Hospital South	•			10.8	10.8	10.8	10.8	10.8
	C.		mate Total:	54					
District:	SL St. L. i. Git			nce for transportation services					
County:	St. Louis City	· ·	d individuals with						
City:	St. Louis	Federal:	State:	Local:					
Agency:	Northside Youth and Senior	0	23	23	9.2	9.2	9.2	9.2	9.2
	Service Center, Inc.	Esti	mate Total:	46					
District:	SL	MEHTAP - C	Operating assistar	nce for transportation services					
County:	St. Louis City	for elderly and	d individuals with	h disabilities					
City:	St. Louis	Federal:	State:	Local:					
Agency:	Southside Senior Citizens	0	94.5	94.5	37.8	37.8	37.8	37.8	37.8
	Center	Esti	mate Total:	189					
District:	SL			nce for transportation services					
County:	St. Louis City	for elderly and	d individuals with	h disabilities					
City:	St. Louis	Federal:	State:	Local:					
Agency:	St. Elizabeth Adult Day	0	76	76	30.4	30.4	30.4	30.4	30.4
	Care Center, Inc.	Esti	mate Total:	152					



Projects in thousands of dollars

	·	J			State Fiscal Year Project Budget				
					7/2021- 6/2022	7/2022- 6/2023	7/2023- 6/2024	7/2024- 6/2025	7/2025- 6/2026
District: County:	SL St. Louis City		perating assista l individuals wi	nce for transportation services th disabilities					
City:	St. Louis	Federal:	State:	Local:					
Agency:	St. Louis Area Agency on Aging	0 Estir	1641.5 nate Total:	1641.5 3283	656.6	656.6	656.6	656.6	656.6
District: County:	SL St. Louis City		perating assista l individuals wi	nce for transportation services th disabilities					
City:	St. Louis	Federal:	State:	Local:					
Agency:	St. Louis Office for Developmental Disability Resources	0 Estir	57.5 nate Total:	57.5 115	23	23	23	23	23
District:	SL	MFHTAP – O	nerating assista	nce for transportation services					
County:	St. Louis Co.		l individuals wi						
City:	St. Louis	Federal:	State:	Local:					
Agency:	Gateway Chapter Paralyzed Veterans of America, Inc.	0 Estin	12 nate Total:	12 24	4.8	4.8	4.8	4.8	4.8
District:	SL	MEHTAP – O	perating assista	nce for transportation services					
County:	St. Louis Co.		l individuals wi						
City:	St. Louis	Federal:	State:	Local:					
Agency:	Mid-East Area Agency on Aging	0 Estin	706.5 nate Total:	706.5 1413	282.6	282.6	282.6	282.6	282.6
District:	Statewide	MEHTAP – O	perating assista	nce for transportation services					
County:	Various		l individuals wi						
City:	Various	Federal:	State:	Local:					
Agency:	Various	0	42.2	42.2	16.9	16.9	16.9	16.9	16.8
		Estir	nate Total:	84.4					



Projects in thousands of dollars

	,	V				State Fisca	l Year Pro	ject Budge	t
					7/2021- 6/2022	7/2022- 6/2023	7/2023- 6/2024	7/2024- 6/2025	7/2025- 6/2026
District:	SW			nce for transportation services					
County:	Barton	for elderly and	d individuals wit	h disabilities					
City:	Lamar	Federal:	State:	Local:					
Agency:	Cox Barton County Hospital	0	14.5	14.5	5.8	5.8	5.8	5.8	5.8
		Estin	mate Total:	29					
District:	SW	MEHTAP – C	Operating assistar	nce for transportation services					
County:	Barton	for elderly and	d individuals with	h disabilities					
City:	Lamar	Federal:	State:	Local:					
Agency:	Lamar Community	0	27.5	27.5	11	11	11	11	11
	Betterment Council, Inc.	Estin	mate Total:	55					
District:	SW	MEHTAP – C	Operating assistar	nce for transportation services					
County:	Greene	for elderly and	d individuals wit	h disabilities					
City:	Springfield	Federal:	State:	Local:					
Agency:	Burrell, Inc.	0	55.5	55.5	22.2	22.2	22.2	22.2	22.2
		Esti	mate Total:	111					
District:	SW	MEHTAP – C	Operating assistar	nce for transportation services					
County:	Greene	for elderly and	d individuals with	h disabilities					
City:	Springfield	Federal:	State:	Local:					
Agency:	Council of Churches of the	0	21	21	8.4	8.4	8.4	8.4	8.4
	Ozarks, Inc.	Estin	mate Total:	42					
District:	SW	MEHTAP – C	Operating assistar	nce for transportation services					
County:	Greene		d individuals wit						
City:	Springfield	Federal:	State:	Local:					
Agency:	Ozarks Area Community	0	48	48	19.2	19.2	19.2	19.2	19.2
	Action Corporation	Esti	mate Total:	96					



Projects in thousands of dollars

						State Fisca	l Year Pro	ject Budget	ţ
					7/2021- 6/2022	7/2022- 6/2023	7/2023- 6/2024	7/2024- 6/2025	7/2025- 6/2026
District:	SW	MEHTAP – C	perating assistar	nce for transportation services					
County:	Greene	for elderly and	l individuals wit	h disabilities					
City:	Springfield	Federal:	State:	Local:					
Agency:	Senior Age (SW) Area	0	445.5	445.5	178.2	178.2	178.2	178.2	178.2
	Agency on Aging	Estir	nate Total:	891					
District:	SW	MEHTAP – O	perating assistar	nce for transportation services					
County:	Greene	for elderly and	d individuals with	h disabilities					
City:	Springfield	Federal:	State:	Local:					
Agency:	The Arc of the Ozarks	0	10.5	10.5	4.2	4.2	4.2	4.2	4.2
		Estir	mate Total:	21					
District:	SW	MEHTAP – C	perating assistar	nce for transportation services					
County:	Henry	for elderly and	d individuals wit	h disabilities					
City:	Clinton	Federal:	State:	Local:					
Agency:	Golden Valley Memorial	0	12.5	12.5	5	5	5	5	5
	Hospital Foundation, Inc.	Estir	nate Total:	25					
District:	SW	MEHTAP – O	perating assistar	nce for transportation services					
County:	Jasper	for elderly and	d individuals wit	h disabilities					
City:	Joplin	Federal:	State:	Local:					
Agency:	Area Agency on Aging,	0	259	259	103.6	103.6	103.6	103.6	103.6
	Region X	Estir	mate Total:	518					
District:	SW	МЕНТАР – О	perating assistar	nce for transportation services					
County:	Jasper	for elderly and	l individuals with	h disabilities					
City:	Webb City	Federal:	State:	Local:					
Agency:	Cerebral Palsy of Tri-	0	18	18	7.2	7.2	7.2	7.2	7.2
	County, Inc.	Estir	nate Total:	36					

Missouri State Transit Assistance Program

The Missouri State Transit Assistance Program is a state funded program that provides state funds to public transportation service providers to defray the operating and capital cost incurred by public transportation service providers. State Transit Assistance funding is allocated by MoDOT in accordance with Revised Statutes of Missouri (RSMo) Section 226.195 and Code of State Regulations 7 CSR 10-7.030. The distribution of funds to public transportation service providers is made on the basis of population, ridership, cost and efficiency of the public mass transportation service provider's program, availability of alternative public transportation in the service area, and local effort or tax support.

Each year, project funding is contingent upon the total number of grant applications received from eligible providers. The State Transit Assistance program is funded with state transportation funds and general revenue funds and is subject to the Missouri General Assembly legislative appropriation process and any subsequent directives mandated by the Governor regarding withholdings.



	·	·				State Fiscal Year Project Budget			
					7/2021- 6/2022	7/2022- 6/2023	7/2023- 6/2024	7/2024- 6/2025	7/2025- 6/2026
District:	SL			erating assistance for public	С				
County:	St. Louis	transportation ser	vices						
City:	St. Louis	Federal:	State:	Local:					
Agency:	Bi-State (Metro)	0	3681	3681	1472.4	1472.4	1472.4	1472.4	1472.4
	Development Agency	F	Estimate Total:	7362					
District:	KC	State Transit Ope	erating Assistance - op	erating assistance for public	С				
County:	Jackson	transportation ser							
City:	Kansas City	Federal:	State:	Local:					
Agency:	Kansas City Area	0	1627	1627	650.8	650.8	650.8	650.8	650.8
	Transportation	T	N. 42 4 - 7D - 4 - 1 @	2254					
	Authority - KCATA	Ŀ	Estimate Total:	3254					
District:	KC			erating assistance for public	С				
County:	Jackson	transportation ser	vices						
City:	Kansas City	Federal:	State:	Local:					
Agency:	Kansas City Streetcar	0	322.5	322.5	129	129	129	129	129
	Authority	F	Estimate Total:	645					
District:	SW	State Transit Ope	erating Assistance - op	erating assistance for public	С				
County:	Greene	transportation ser	vices						
City:	Springfield	Federal:	State:	Local:					
Agency:	City Utilities of	0	217	217	86.8	86.8	86.8	86.8	86.8
	Springfield	F	Estimate Total:	434					
District:	SE	State Transit Ope	erating Assistance - op	erating assistance for public	С				
County:	Cape Girardeau	transportation ser	vices						
City:	Cape Girardeau	Federal:	State:	Local:					
Agency:	Cape Girardeau	0	46	46	18.4	18.4	18.4	18.4	18.4
	County Transit Authority (Urban)	F	Estimate Total:	92					



	v	v			State Fiscal Year Project Budget				
					7/2021- 6/2022	7/2022- 6/2023	7/2023- 6/2024	7/2024- 6/2025	7/2025- 6/2026
District:	SL		•	perating assistance for public					
County:	St. Charles	transportation ser	rvices						
City:	St. Charles	Federal:	State:	Local:					
Agency:	City of St. Charles	0	43	43	17.2	17.2	17.2	17.2	17.2
		E	stimate Total:	86					
District:	NW			perating assistance for public					
County:	Buchanan	transportation ser	rvices						
City:	St. Joseph	Federal:	State:	Local:					
Agency:	City of St. Joseph	0	96.5	96.5	38.6	38.6	38.6	38.6	38.6
		E	stimate Total:	193					
District:	CD			perating assistance for public					
County:	Boone	transportation ser	rvices						
City:	Columbia	Federal:	State:	Local:					
Agency:	City of Columbia	0	157	157	62.8	62.8	62.8	62.8	62.8
		E	stimate Total:	314					
District:	KC			perating assistance for public					
County:	Jackson	transportation ser	vices						
City:	Independence	Federal:	State:	Local:					
Agency:	City of Independence	0	83.5	83.5	33.4	33.4	33.4	33.4	33.4
		E	stimate Total:	167					
District:	SW			perating assistance for public					
County:	Jasper	transportation ser	vices						
City:	Joplin	Federal:	State:	Local:					
Agency:	City of Joplin	0	57.5	57.5	23	23	23	23	23
		E	stimate Total:	115					



	-	-				State Fisca	l Year Pro	ject Budget	t
					7/2021- 6/2022	7/2022- 6/2023	7/2023- 6/2024	7/2024- 6/2025	7/2025- 6/2026
District:	CD	State Transit Ope	erating Assistance - o	operating assistance for public					
County:	Cole	transportation ser	rvices						
City:	Jefferson City	Federal:	State:	Local:					
Agency:	City of Jefferson	0	56.5	56.5	22.6	22.6	22.6	22.6	22.6
		E	Estimate Total:	113					
District:	SE	State Transit Ope	erating Assistance - o	operating assistance for public					
County:	Cape Girardeau	transportation ser	rvices						
City:	Cape Girardeau	Federal:	State:	Local:					
Agency:	Southeast Missouri	0	26.5	26.5	10.6	10.6	10.6	10.6	10.6
	State University	E	Stimate Total:	53					
District:	SE	State Transit Ope	erating Assistance -	operating assistance for public					
County:	Cape Girardeau	transportation ser							
City:	Cape Girardeau	Federal:	State:	Local:					
Agency:	Cape Girardeau	0	33	33	13.2	13.2	13.2	13.2	13.2
	County Transit Authority (Rural)	F	Estimate Total:	66					
District:	SE			operating assistance for public					
County:	Stoddard	transportation ser	rvices						
City:	Bloomfield	Federal:	State:	Local:					
Agency:	City of Bloomfield	0	5	5	2	2	2	2	2
		E	Estimate Total:	10					
District:	SW			operating assistance for public					
County:	Jasper	transportation ser	rvices						
City:	Carthage	Federal:	State:	Local:					
Agency:	City of Carthage	0	9.5	9.5	3.8	3.8	3.8	3.8	3.8
		E	Stimate Total:	19					



	·	·				State Fisca	l Year Pro	ject Budget	ţ
					7/2021- 6/2022	7/2022- 6/2023	7/2023- 6/2024	7/2024- 6/2025	7/2025- 6/2026
District:	SW			perating assistance for public					
County:	Henry	transportation ser	rvices						
City:	Clinton	Federal:	State:	Local:					
Agency:	City of Clinton	0	10	10	4	4	4	4	4
		E	Estimate Total:	20					
District:	SW			perating assistance for public					
County:	Cedar	transportation ser	rvices						
City:	Eldorado Springs	Federal:	State:	Local:					
Agency:	City of Eldorado Springs	0	7	7	2.8	2.8	2.8	2.8	2.8
		E	Estimate Total:	14					
District:	KC	State Transit Ope	erating Assistance - of	perating assistance for public					
County:	Clay/Ray	transportation ser	rvices						
City:	Excelsior Springs	Federal:	State:	Local:					
Agency:	City of Excelsior Springs	0	10	10	4	4	4	4	4
		E	Estimate Total:	20					
District:	SE			perating assistance for public					
County:	Texas	transportation ser	rvices						
City:	Houston	Federal:	State:	Local:					
Agency:	City of Houston	0	5.5	5.5	2.2	2.2	2.2	2.2	2.2
		E	Estimate Total:	11					
District:	SW			perating assistance for public					
County:	Barton	transportation ser	rvices						
City:	Lamar	Federal:	State:	Local:					
Agency:	City of Lamar	0	8.5	8.5	3.4	3.4	3.4	3.4	3.4
		E	Estimate Total:	17					



		-				State Fisca	l Year Pro	ject Budget	t
					7/2021- 6/2022	7/2022- 6/2023	7/2023- 6/2024	7/2024- 6/2025	7/2025- 6/2026
District:	SW			perating assistance for public					
County:	Lawrence	transportation ser	vices						
City:	Mt. Vernon	Federal:	State:	Local:					
Agency:	City of Mt. Vernon	0	7.5	7.5	3	3	3	3	3
		E	stimate Total:	15					
District:	SW			perating assistance for public					
County:	Vernon	transportation ser	vices						
City:	Nevada	Federal:	State:	Local:	, i				
Agency:	City of Nevada	0	7.5	7,5	3	3	3	3	3
		E	stimate Total:	15					
District:	SE	State Transit Ope	rating Assistance - o	perating assistance for public					
County:	New Madrid	transportation ser	vices						
City:	New Madrid	Federal:	State:	Local:					
Agency:	City of New Madrid	0	5.5	5.5	2.2	2.2	2.2	2.2	2.2
		E	stimate Total:	11					
District:	SE	State Transit Ope	rating Assistance - or	perating assistance for public					
County:	Howell	transportation ser	vices						
City:	West Plains	Federal:	State:	Local:					
Agency:	City of West Plains	0	11	11	4.4	4.4	4.4	4.4	4.4
		E	stimate Total:	22					
District:	SE	State Transit Ope	rating Assistance - or	perating assistance for public					
County:	Dunklin	transportation ser							
City:	Malden	Federal:	State:	Local:					
Agency:	Dunklin County	0	25	25	10	10	10	10	10
-	Transit Service, Inc.		stimate Total:	50					



					State Fiscal Year Project Budget				
					7/2021- 6/2022	7/2022- 6/2023	7/2023- 6/2024	7/2024- 6/2025	7/2025- 6/2026
District:	SE			operating assistance for					
County:	Texas	public transporta	ation services						
City:	Licking	Federal:	State:	Local:					
Agency:	Licking Bridge Builders	0	6.5	6.5	2.6	2.6	2.6	2.6	2.6
		E	Estimate Total:	13					
District:	NE	State Transit Op	erating Assistance	operating assistance for					
County:	Macon	public transporta	ation services						
City:	Macon	Federal:	State:	Local:					
Agency:	Macon Area Chamber	0	4.5	4.5	1.8	1.8	1.8	1.8	1.8
	of Commerce	E	Estimate Total:	9					
District:	SE	State Transit Ope	erating Assistance	- operating assistance for					
County:	Mississippi	public transporta	ntion services						
City:	East Prairie	Federal:	State:	Local:					
Agency:	Mississippi County	0	14	14	5.6	5.6	5.6	5.6	5.6
	Transit System	E	Estimate Total:	28					
District:	CD			operating assistance for					
County:	Boone	public transporta	ation services						
City:	Columbia	Federal:	State:	Local:					
Agency:	OATS, Inc.	0	1590.5	1590.5	636.2	636.2	636.2	636.2	636.2
		E	Estimate Total:	3181					
District:	KC	State Transit Op	erating Assistance	- operating assistance for					
County:	Ray	public transportation services							
City:	Richmond	Federal:	State:	Local:					
Agency:	Ray County	0	31.5	31.5	12.6	12.6	12.6	12.6	12.6
	Transportation	E	Estimate Total:	63					



						State Fiscal Year Project Budget				
					7/2021- 6/2022	7/2022- 6/2023	7/2023- 6/2024	7/2024- 6/2025	7/2025- 6/2026	
District:	SE			operating assistance for public						
County:	Ripley	transportation	services							
City:	Doniphan	Federal:	State:	Local:						
Agency:	Ripley County Transit	0	15	15	6	6	6	6	6	
			Estimate Total:	30						
District:	SE			operating assistance for public						
County:	Scott	transportation	services							
City:	Sikeston	Federal:	State:	Local:						
Agency:	Scott County	0	14	14	5.6	5.6	5.6	5.6	5.6	
	Transportation System		Estimate Total:	28						
District:	CD			operating assistance for public						
County:	Callaway	transportation	services							
City:	Fulton	Federal:	State:	Local:						
Agency:	SERVE, Inc.	0	32	32	12.8	12.8	12.8	12.8	12.8	
		Estimate Total: 64								
District:	SE	State Transit C	Operating Assistance -	operating assistance for public						
County:	Madison	transportation	services	-						
City:	Fredericktown	Federal:	State:	Local:						
Agency:	Southeast Missouri	0	287.5	287.5	115	115	115	115	115	
	Transportation System (SMTS)		Estimate Total:	575						



Waterways

Missouri is fortunate to have over 1,000 miles of navigable waterways on the Mississippi and Missouri rivers, which provide tremendous opportunities for waterborne commerce. In 2020, approximately 3.6 million tons of material was handled through Missouri's public port authorities. Barge transport provides a safe and environmentally friendly way to transport large amounts of material at a lower cost compared to other modes. One barge can hold the equivalent of 13 railcars or 58 trucks. The Missouri General Assembly appropriates funding for waterway programs from General Revenue and the State Transportation Fund. Projects are implemented when funds are appropriated through the legislative and gubernatorial budget processes.

Port Authority Administrative Grants - The administrative grants are used to reimburse public port authorities for administrative costs, such as salaries, benefits, travel, office expenses and utilities authorized in Section 68.035.1, RSMo. These grants do not require a match and are funded from the State Transportation Fund. The administrative grants were created to assist public port authorities as they establish their economic base (i.e. "keep the lights on"). The port authority must demonstrate tangible efforts to mature the port to be eligible for administrative grants. The majority of the administrative funds are allocated by formula based on two components: a base amount and a performance amount. The formula allocates a base amount of \$4,000 as the minimum level of support for a total of \$64,000. The performance amount (\$336,000) is focused on assisting the ports as they establish their economic base with the level of assistance decreasing as the port becomes more self-sustaining. Objective criteria used to evaluate performance includes ownership of capital assets, movement of freight or passengers during the prior year, whether tonnage was over or less than 1 million tons in the last four years, development of a work plan for purchasing capital assets or moving freight/passengers within the next three years, and lastly, a penalty for ports that allowed funding to lapse within the previous five years.

The remaining \$200,000 is allocated to port authorities to prepare plans for upcoming capital improvement projects. When the proposed project priority list is developed for the Port Capital Improvement Program, port authorities request funding for preliminary engineering to prepare these plans for construction to begin in one year. This funding stream allows the public port authorities to be ready for construction at the beginning of the budget year (July 1) if the General Revenue funds are received.

This program has received an appropriation for FY 2018, 2019, 2020, and 2021 of \$600,000. Six hundred thousand dollars was requested for FY 2022. The program currently offers assistance to the following port authorities:

Heartland Port Authority of Central Missouri Port of Kansas City Mississippi County Port Authority Pemiscot County Port Authority St. Joseph Regional Port Authority Southeast Missouri Regional Port Authority Howard/Cooper County Regional Port Authority Lewis County Regional Port Authority New Bourbon Regional Port Authority Pike/Lincoln County Port Authority St. Louis County Port Authority Marion-Ralls County Port Authority Jefferson County Port Authority Mid-America Port Commission New Madrid County Port Authority St. Charles County Port Authority City of St. Louis Port Authority

	STAT	TE FISCAL Y	EAR PROJE	CT BUDGE	ΓING	
Table 7-14 Port Authority Adm	7/2021 - 6/2022	7/2022 - 6/2023	7/2023 - 6/2024	7/2024 - 6/2025	7/2025 - 6/2026	
Waterways Program	State Funds	600,000	600,000	600,000	600,000	600,000
Port Administration	Total	600,000	600,000	600,000	600,000	600,000



			State Fiscal Year Project Budget				è t
			7/2021- 6/2022	7/2022- 6/2023	7/2023- 6/2024	7/2024- 6/2025	7/2025- 6/2026
District:	Statewide	Watanyaya Dua anam Dont A desinistration					
County:	Statewide	Waterways Program Port Administration					
Port:	Statewide	Federal: State: Local:					
		0 3000 0	600	600	600	600	600
		Estimate Total: 3000					

Waterways

Ferry Boat Operating Assistance - The State of Missouri currently provides funding for two public ferry boat operations in Ste. Genevieve and Mississippi counties. These ferry services provide a link for passengers and freight moving from Missouri to Illinois or Kentucky, respectively, at substantially less expense than constructing a Mississippi River bridge crossing in the areas. Each ferry charges a toll that is supplemented annually by \$88,000 to support each ferry boat operation. During FY 2020, the ferry services transported on 22,377 passengers and 9,100 vehicles. The State of Kentucky matches dollar for dollar support for the Mississippi County ferry service. Illinois does not provide operating assistance to the Ste. Genevieve County ferry.

		STATE FISCAL YEAR PROJECT BUDGETING					
Table 7-15 Ferry Boat Operating	7/2021 - 6/2022	7/2022 - 6/2023	7/2023 - 6/2024	7/2024 - 6/2025	7/2025 - 6/2026		
Waterways Program	State Funds	176,000	176,000	176,000	176,000	176,000	
Ferry Boat Operating Assistance	Total	176,000	176,000	176,000	176,000	176,000	



					State Fiscal Year Project Budget				et
					7/2021- 6/2022	7/2022- 6/2023	7/2023- 6/2024	7/2024- 6/2025	7/2025- 6/2026
District:	SE	Ferry Boat On	erating Assistance						
County:	Ste. Genevieve	Tony Boat op	oracing rissistance						
Port:	New Bourbon Port Authority	Federal:	State:	Local:					
		0	440	0	88	88	88	88	88
]	Estimate Total: 4	40					
District:	SE	Form Root On	erating Assistance						
County:	Mississippi	refry boat Op	erating Assistance						
Port:	Mississippi County Port Authority	Federal:	State:	Local:					
		0	440	0	88	88	88	88	88
		1	Estimate Total: 4	40					

Port Capital Improvement Program - Capital improvement funds assist ports with capital expenditures, such as dock construction, mooring dolphins, access improvements, utility extensions, and general site development as authorized in Section 68.035.2, RSMo. MoDOT requests \$12 million annually from the State of Missouri General Revenue budget for Port CIP. Funding requires an annual appropriation by the general assembly, budget approval by the governor, and State of Missouri projections continuing to demonstrate sufficient incoming revenue to allow release of all or a portion of the approved funds. Fluctuations in Missouri revenue can result in restrictions on General Revenue funded programs, including the port Capital Improvement Program (CIP) funds. When appropriated, the CIP requires a 20 percent local match. The amount of funds available for the CIP can vary greatly from year to year, and it is difficult to predict funding in future years. In FY 2017, the legislature appropriated \$12.4 million for the CIP; however, due to the lower revenue projections only \$4 million was available for the CIP projects. In FY 2018, \$1.5 million was appropriated for the CIP; in FY 2019, that amount was \$7.8 million; FY 2020, \$9.4 million; and FY 2021 had \$6.1 million. Once the budget is signed, the STIP is amended to show the port CIP projects.

Each summer, each public port presents two priority projects to be considered for the next fiscal year. The Missouri Port Authority Association members evaluate and prioritize each of these projects, based on economic development benefit to the state, increased freight capacity and tonnage at the port, environmental impacts of the project, and safety improvements. As the legislature discusses General Revenue appropriations, the prioritized list is used to match the highest priority projects with the appropriated funding. The ports have detailed more than \$100 million in current port capital improvement needs.



Freight

Freight Enhancement Program - The objective of the Freight Enhancement Program is to focus on improving and maintaining the high priority freight assets and corridors that are critical to the movement of freight into, out of, within, and through the state. This process is based on partnerships with freight stakeholders and public officials to identify the greatest freight movement needs and remove barriers to efficient movement of goods through capital improvements to the system. MoDOT annually requests \$1 million dollars from the Missouri legislature and has that amount for FY 2018, 2019, 2020, and 2021 from the State Transportation Fund. A minimum 20 percent local match is required. MoDOT solicits project applications each spring. Staff evaluates and selects projects based on correlation to the Missouri State Freight Plan goals and metrics including proximity to freight routes, improvements to performance metrics, reduced oversize/overweight trucks on the roadways, and whether the project shifts movement of freight from an out-of-state facility to an in-state facility. Because program funding comes from the State Transportation Fund, projects are limited to non-highway locations. Project selections are announced by July 1 to allow project sponsors the full fiscal year to implement the project. The STIP is then amended to incorporate those projects.

Freight is the economy in motion. As freight efficiency increases in a state, the total economy of the state increases. Businesses receive raw materials at less cost and therefore their finished products are more competitive on the domestic and global market. Lower freight transportation costs decrease prices at the store providing financial savings for Missouri consumers. Lower transportation cost attracts new businesses and allows reinvestment and expansion of current businesses.

Freight movement depends upon the connectivity, safety, reliability, and condition of the transportation system. Missouri's central location within 600 miles of 50 percent of all US households is a natural advantage to attract the freight industry. Missouri's transportation assets in rail, water, interstate highways, and airports combined with Missouri's strategic location provides great opportunity to become the freight center of the nation.

STATE FISCAL VEAD DROIFCT RUDGETING

	STATE FISCAL TEAR I ROJECT BUDGETING							
Table 7-17 Freight Enhancemen	7/2021 - 6/2022	7/2022 - 6/2023	7/2023 - 6/2024	7/2024 - 6/2025	7/2025 - 6/2026			
	State Cost	1,000,000	1,000,000	1,000,000	1,000,000	1,000,000		
Freight Enhancement Program	Local Funds	250,000	250,000	250,000	250,000	250,000		
	Total	1,250,000	1,250,000	1,250,000	1,250,000	1,250,000		



Section 8 – Certification and Federal-Aid Project Oversight

Certification

MoDOT certifies that the transportation planning process is being carried out in accordance with the following requirements in 23 CFR 450.218(a).

- 1. 23 U.S.C. 134 and 135, 49 U.S.C. 5303 and 5304, and this part;
- 2. Title VI of the Civil Rights Act of 1964, as amended (42 U.S.C. 2000d-1) and 49 CFR part 21;
- 3. 49 U.S.C. 5332, prohibiting discrimination on the basis of race, color, creed, national origin, sex, or age in employment or business opportunity;
- 4. Section 1101 (b) of the 2005 Safe, Accountable, Flexible, Efficient Transportation Equity Act: A Legacy for Users (SAFETEA-LU Pub. L. 109-59) and 49 CFR part 26 regarding the involvement of disadvantaged business enterprises in USDOT funded projects;
- 5. 23 CFR part 230 regarding implementation of an equal opportunity program on Federal and Federal-aid highway construction contracts;
- 6. The provisions of the Americans with Disabilities Act of 1990 (42 U.S.C. 12101 et seq.) and 49 CFR parts 27, 37, and 38;
- 7. In non-attainment and maintenance areas, sections 174 and 176 (c) and (d) of the 1990 Clean Air Act, as amended (42 U.S.C. 7504, 7506 (c) and (d)) and 40 CFR part 93;
- 8. The Older Americans Act, as amended (42 U.S.C. 6101), prohibiting discrimination on the basis of age in programs or activities receiving Federal financial assistance;
- 9. 23 U.S.C. 324 regarding the prohibition of discrimination based on gender; and
- 10. Section 504 of the Rehabilitation Act of 1973 (29 U.S.C. 794) and 49 CFR part 27 regarding discrimination against individuals with disabilities.

In addition to the above specifically stated requirements, 23 CFR 450.216 describes a number of requirements that MoDOT ensures are met with submission of the Statewide Transportation Improvement Program, or STIP. These requirements are as follows.

- 1. Public involvement was provided for in the STIP development as required by 23 CFR 450.210(a).
- 2. The metropolitan planning area Transportation Improvement Programs are included by reference, without modification, in the STIP and have been approved by the Governor of Missouri.
- 3. In non-attainment and maintenance areas, the STIP contains only transportation projects found to conform, or from programs that conform, to the air quality requirements.

- 4. The STIP contains only transportation projects consistent with the long-range statewide plan.
- 5. The STIP is financially constrained by year as required.
- 6. The STIP includes a descriptive list of priority transportation projects to be carried out in the first four years.
- 7. The STIP contains all capital and non-capital transportation projects or identified phases of transportation projects requiring action by FHWA or FTA.
- 8. The STIP contains all regionally significant projects requiring action by the FHWA and FTA.
- 9. The STIP was developed in consultation with local officials with responsibility for transportation and with Indian Tribal governments.

Federal-Aid Project Oversight Agreement

Background and Purpose

The Intermodal Surface Transportation Efficiency Act (ISTEA) of 1991, the Transportation Equity Act for the 21st Century (TEA-21) of 1998, the Safe, Accountable, Flexible, Efficient Transportation Act: A Legacy for Users (SAFETEA-LU) of 2005, the Moving Ahead for Progress in the 21st Century Act of 2012 (MAP-21) and the Fixing America's Surface Transportation (FAST) Act of 2015 allow States to assume certain responsibilities for the Federal Highway Administration in some National Environmental Policy Act approvals and in the design, construction, award and inspection of certain Federal-aid projects.

Section 106 of Title 23, Project Approval and Oversight, requires an agreement between the Secretary of Transportation and the State relating to the extent to which the State assumes nearly all FHWA responsibilities for projects under Title 23 for project development (plans, specifications, and estimates), contract awards, and inspections/final acceptance of Federal-aid highway projects. The FHWA Missouri Division and MoDOT updated the FHWA/MoDOT Stewardship and Oversight Agreement on April 15, 2015. The agreement outlines the basic oversight responsibilities and roles of the two agencies in administering the Federal-aid Program in Missouri. The following is a summation regarding oversight responsibilities.

Oversight Responsibilities

Oversight Responsibilities can be identified through FHWA's Risk-Based Stewardship and Oversight model. Risk-Based Stewardship and Oversight has three main components: 1) data-driven compliance assurance, i.e., the Compliance Assessment Program (CAP), 2) risk-based stewardship and oversight of Projects of Division Interest (PoDI), and 3) Program Reviews (or annual reviews).

Compliance Assessment Program (CAP) – The purpose of the CAP is to provide reasonable assurance, at both the national and local level, that Federal-aid highway design and construction projects are in compliance with key federal requirements. This is accomplished through FHWA compliance reviews in the areas of Civil Rights, Contract Administration, Emergency Relief, Environment, Finance, Material Quality, Planning, Realty, and Work Zones. FHWA reviews will be coordinated with appropriate MoDOT staff, as necessary. Unless a CAP project is identified as a PoDI, MoDOT will assume oversight responsibility for all CAP projects.

Projects of Division Interest (PoDI) - FHWA's level of involvement (oversight) on PoDI's will vary by project, dependent upon identified risk elements specific to the individual projects. FHWA involvement on PoDI's will be developed based upon project specifics such as project complexity, cost, scope of work to be constructed, environmental constraints or commitments, impacts to traffic, additions or modification to interstate access, etc. On low risk projects, such as those of low complexity or with minimal traffic impacts, FHWA involvement may be limited to elements developed during preliminary design stages, while complex projects may require involvement throughout the design phase up to, and including, review and approval of the final Plans, Specifications, and Estimates. Construction risk will be assessed in much the same manner. Projects of low complexity or with minimal traffic impacts, may require a lesser level of FHWA involvement during construction, while complex projects may require involvement in all facets of the construction. FHWA involvement during both design and construction will be developed in coordination with MoDOT. A PoDI can be any project with Federal-aid whether administered by MoDOT or a Local Public Agency. MoDOT assumes oversight responsibility for all non-PoDI projects. A listing of programmed PoDI projects can be found in the Engineering Policy Guide at http://epg.modot.org/index.php/Category:123_Federal-Aid_Highway_Program#123.1.1_FHWA_Oversight_-_National_Highway_System

Identification of CAP and PoDI Projects

CAP – Around April of each year, the project population for each FHWA Division Office will be randomly identified by FHWA HQ's Program Management Improvement Team and will include all Federal-aid projects authorized for construction or advance construction within the last 12 months.

PoDI – PoDI's are identified collaboratively by MoDOT and FHWA and have an elevated level of risk (threat or opportunity) to the agency's successful delivery of the federal highway program. In addition to regular amendments of MoDOT's Statewide Transportation Improvement Program (STIP), MoDOT and the FHWA will conduct an annual review of the MoDOT STIP to identify the projects that will be administered as PoDI by the FHWA. CAP projects are eligible to be identified as PoDI.

Authorization of Work and Obligation of Federal Funds

MoDOT will not submit requests for the authorization of work and obligation of federal funds on any federal-aid construction project until the National Environmental Policy Act (NEPA) approval process has been completed, right of way, utility, and railroad clearance has been approved, and the project for which federal funds are being requested is listed in MoDOT Statewide Transportation Improvement Program, and, if necessary, in the appropriate Metropolitan Planning Organization's Transportation Improvement Program.

Other Oversight Agreement Provisions

This agreement is made with the following understandings.

- MoDOT will administer all projects previously authorized prior to the effective date of this agreement under Certification Acceptance as though the projects were authorized under the provisions of this agreement.
- All non-Title 23 U.S.C. requirements will continue to be subject to the Federal Highway Administration project review, oversight, and approval.
- All projects on the National Highway System (interstate and non-interstate) will conform to MoDOT adopted design and construction standards as approved by the Federal Highway Administration. Amendments or revisions to these standards are subject to the Federal Highway Administration's review and approval.
- All non-National Highway System projects shall be designed, constructed, operated and maintained in accordance with state laws; regulations; directives; and safety, design and construction standards.
- Federal Highway Administration may complete a final inspection and final acceptance on the Federal Highway Administration identified PoDI projects. MoDOT assumes this responsibility for all other projects. MoDOT will take action to close projects in a timely manner.
- This agreement does not preclude the Federal Highway Administration from observing a federal-aid highway project under MoDOT responsibility, including those under a local public agency agreement, should the project contain unique features, if unusual circumstances arise, or should such projects be party to inclusion in joint agency MoDOT Quality Assurance Reviews or Federal Highway Administration Process Review and Evaluations.

• Federal Highway Administration and MoDOT enter into this agreement to conduct project oversight activities in accordance with the above stipulated agreement provisions. The effectiveness of these oversight responsibilities will be evaluated periodically and adjustments made upon mutual agreement.

Certification

It is hereby certified that MoDOT will follow all federal and state laws, regulations and directives for the design, construction, operation and maintenance of all federal-aid projects.





Section 9 – Transportation Improvement Programs (TIPS)

Missouri Metropolitan Planning Organizations (MPO) Transportation Improvement Programs (TIP)

The following TIPs, without modification, are incorporated into the STIP by reference:

Cape Girardeau, Missouri

Metropolitan Area

MPO: Southeast Metropolitan Planning

Organization

Web: southeastmpo.org
MPO Approval: 06/19/2019
Governor Approval: 07/03/2019

FHWA and FTA Approval: 07/09/2019

TIP Fiscal Years: FY 2020-2023

Columbia, Missouri Metropolitan Area

MPO: Columbia Area Transportation Study

Organization

Web: www.como.gov

MPO Approval: 12/05/2019 **Governor Approval**: 12/20/2019

FHWA and FTA Approval: 01/10/2020

TIP Fiscal Years: FY 2020-2023

Fayetteville-Springdale-Rogers AR-MO

Metropolitan Area

MPO: Northwest Arkansas Regional Planning

Commission

Web: <u>nwarpc.org</u>

NOTES:

MPO Approval: 12/2/2020 Governor Approval: 12/21/2020 FHWA and FTA Approval: 1/12/2021

TIP Fiscal Years: FY 2021-2024

Jefferson City, Missouri Metropolitan Area

MPO: Capital Area Metropolitan Planning

Organization

Web: www.jeffersoncitymo.gov MPO Approval: 05/27/2020 Governor Approval: 06/08/2020

FHWA and FTA Approval: 06/16/2020

TIP Fiscal Years: FY 2021-2025

Joplin, Missouri Metropolitan Area

MPO: Joplin Area Transportation Study

Organization

Web: JATSO.org

MPO Approval: 09/26/2019 Governor Approval: 10/21/2019 FHWA and FTA Approval: 10/24/2019

TIP Fiscal Years: FY 2020-2023

Kansas City, Missouri/Kansas

Metropolitan Area

MPO: Mid-America Regional Council

Web: www.marc.org

MPO Approval: 10/24/2019 **Governor Approval**: 10/25/2019

FHWA and FTA Approval: 11/12/2019

TIP Fiscal Years: FY 2020-2024

Springfield, Missouri Metropolitan Area

MPO: Ozarks Transportation Organization

Web: www.ozarkstransportation.org

MPO Approval: 08/15/2019 **Governor Approval**: 09/05/2019

FHWA and FTA Approval: 09/16/2019

TIP Fiscal Years: FY 2020-2023

St. Joseph, Missouri/Kansas

Metropolitan Area

MPO: St. Joseph Area Transportation

Study Organization **Web**: stjoempo.org

MPO Approval: 05/23/2019 **Governor Approval**: 06/13/2019

FHWA and FTA Approval: 06/27/2019

TIP Fiscal Years: FY 2020-2023

St. Louis, Missouri/Illinois

Metropolitan Area

MPO: East-West Gateway Council of

Governments

Web: www.ewgateway.org MPO Approval: 08/26/2020 Governor Approval: 08/27/2020

FHWA and FTA Approval: 09/10/2020

TIP Fiscal Years: FY 2021-2024

(1) New TIPs are incorporated into the STIP as approved by FHWA/FTA.

(2) Copies of Metropolitan Area TIPs can be obtained from the respective MPOs or MoDOT.

Missouri Metropolitan Planning Organizations (MPO) Key Officials Address List

Metropolitan Area	MPO Designation	Key Official, Name, Address	
Cape Girardeau	Southeast Metropolitan Planning Organization	Mr. Alexander McElroy Executive Director 401 Independence Street Cape Girardeau, MO 63703 Tel: 573-339-6734	Fax: 573-339-6303
Columbia	Columbia Area Transportation Study Organization	Mr. Tim Teddy Dir. of Planning & Developme City of Columbia 701 East Broadway, City Build P.O. Box 6015 Columbia, MO 65205-6015 Tel.: 573-874-7239	
Fayetteville-Springdale- Rogers AR-MO	Northwest Arkansas Regional Planning Commission	Mr. Jeff Hawkins Executive Director 1311 Clayton Street Springdale, AR 72762 Tel.: 479-751-7125	Fax: 479-751-7150
Jefferson City	Capital Area Metropolitan Planning Organization	Mr. Sonny Sanders Director of Planning & Protect City of Jefferson 320 East McCarty St. Jefferson City, MO 65101-319 Tel.: 573-634-6410	

Metropolitan Area	MPO Designation	Key Official, Name, Address
Joplin	Joplin Area Transportation Study Organization	Mr. Troy Bolander Planning & Community Development Manager City of Joplin 602 South Main Street Joplin, MO 64801-2316 Tel.: 417-624-0820 ext 510 Fax: 417-625-4738
Kansas City	Mid-America Regional Council	Mr. David A. Warm Executive Director Mid-America Regional Council 600 Broadway, Suite 200 Kansas City, MO 64105-1659 Tel.: 816-474-4240 Fax: 816-421-7758
St. Joseph	St. Joseph Area Transportation Study Organization	Mr. Brady L. McKinley Asst. Director of Public Works & Transportation City of St. Joseph City Hall 1100 Frederick Ave. St. Joseph, MO 64501-2377 Tel.: 816-271-4653 Fax: 816-271-5355
St. Louis	East-West Gateway Council of Governments	Mr. Jim Wild Executive Director East-West Gateway Council of Governments One Memorial Dr., Suite 1600 St. Louis, MO 63102-2451 Tel.: 314-421-4220 Fax: 314-231-6120
Springfield	Ozarks Transportation Organization	Ms. Sara Fields Executive Director Ozarks Transportation Organization 2208 W. Chesterfield Blvd., Suite 101 Springfield, MO 65807 Tel.: 417-865-3042 Fax: 417-862-6013



Section 10 – MoDOT Operations & Maintenance Plan

MoDOT Operations and Maintenance Plan

As shown in the table below, MoDOT spends approximately \$525 million annually for operations which include Maintenance, Fleet, Facilities and Information Systems. The majority of these expenditures, approximately \$450 million, are in Maintenance. This section will discuss the composition of the maintenance expenditures, their outcomes and what is planned for state calendar years 2021, 2022 and 2023.

Expenditures (Operations)	2016	2017	2018	2019	2020
Maintenance ¹	\$430	\$449	\$463	\$466	\$472
Fleet, Facilities & Info. Systems ¹	\$79	\$75	\$79	\$78	\$76

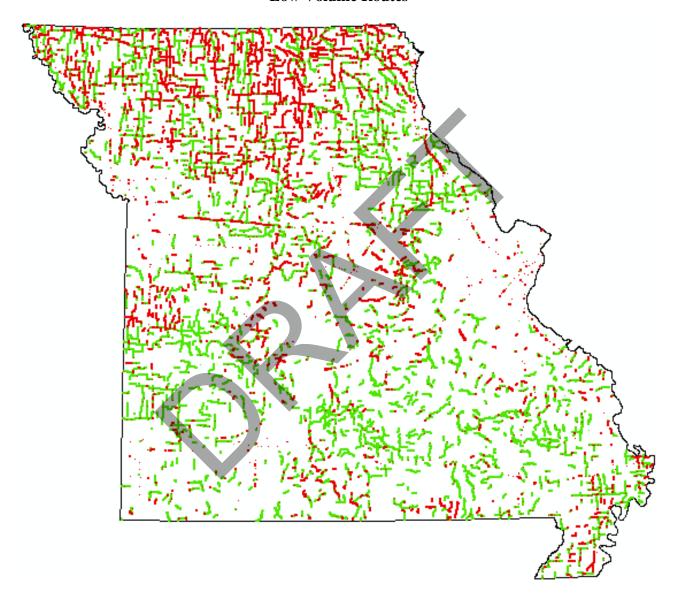
¹ Includes personal services and fringe benefits of MoDOT employees and expense & equipment costs. Costs are in millions.

Maintenance Composition

Some of the major components of maintenance efforts are pavements, bridges, emergency operations such as flooding, roadsides, traffic operations and winter operations. The most erratic of these components is winter operations. Expenditures in winter operations can range from \$18 million to \$75 million in a winter season. In order to assure that Missouri's transportation system is resilient during winter events, MoDOT has more than 3,000 employees who operate over 1,500 heavy-duty trucks from over 170 facilities statewide. When needed, all of those trucks can be operated 24 hours a day for extended periods until operational goals have been met. Many MoDOT employees who are not in Maintenance, as well as seasonal hires, assist in plowing snow. The expectation of a rapid and widespread response to statewide winter events is the driver for the staffing, facilities and equipment levels in MoDOT's Maintenance Division.

Maintenance efforts on MoDOT's more than 77,000 lane miles and almost 34,000 centerline miles of pavements are the single largest component of the maintenance expenditures. Typically, around \$160 million is spent on pavements for various activities such as asphalt pavement repair, chip sealing, pot hole patching, full-depth concrete pavement replacement and striping. Many of these activities are planned and submitted for federal reimbursement such as chip sealing, asphalt pavement repair and full-depth concrete pavement replacements. Planning for these activities can be challenging with up to a \$50 million difference in the winter operations expenditures levels. In 2020, more than \$50 million in federal reimbursement was secured due to properly planned, executed and tracked in-house maintenance efforts. Other pavement maintenance efforts are simply reactive such as pot hole patching, the bulk of which occurs after the winter season in March. The one asset that MoDOT's maintenance forces are solely responsible for managing without any roadway contract assistance is the low volume route pavements which are roads with generally less than 400 vehicle per day.

Low Volume Routes





Typical asphalt pavement repair

MoDOT's bridges are a critical component of the transportation system. A failure in a structure can result in a long-term interruption to the travelling public and highway-based commerce. MoDOT's over 10,000 bridges include approximately 3,000 large culvert

structures. Bridges are inspected biennially and more frequently for major bridges and as needed if damage occurs or is identified. Bridge conditions are determined from these inspections and preventive and major maintenance efforts are planned. Preventive maintenance efforts include bridge flushing, bridge deck sealing, erosion prevention and channel clearing. Bridge flushing is the application of fresh water to the bridge surface and its supporting structure to ensure the chemicals and other materials applied for winter operations are removed from the bridge structure and will not promote deterioration of the bridge. The more than 7,000 bridges that are not simply larger culverts but typical spanning structures, are all flushed at least annually. Over ten percent of these bridges have their decks sealed annually to help preserve the bridge. MoDOT's 3,000 large culverts do not require flushing or sealing because they are usually buried.

One of the largest impacts MoDOT's maintenance operations have on Missouri's transportation system availability is its emergency operations. MoDOT's emergency operations deal with incidents ranging from a single-vehicle accident response to a major earthquake response and recovery. Other incidents include major flood response and recovery. Incidents like a major flood usually have state and federal disaster declarations which allow the opportunity to recover some costs related to the response and recovery efforts. Maintenance staff members coordinate, track and report the activities that qualify for federal reimbursement during these events and during the recovery efforts following them. The most common role of emergency operations is the response to vehicle incidents that occur every day on Missouri's roads. MoDOT emergency response vehicles in Missouri's urban areas respond to lane-blocking incidents such as debris and crashes to keep traffic moving and reduce secondary crashes. These emergency response vehicles assist stranded or stalled motorists if they are not responding to a lane-blocking incident and they usually set up the initial traffic control for incidents. Maintenance crews establish traffic control after the initial traffic control by the emergency response vehicles for larger impact incidents such as multiple-vehicle crashes or incidents with a high severity of injuries. Many of these events and severe weather events such as tornados that impact Missouri's transportation system require a coordinated effort between MoDOT's emergency operations and the State Emergency Management Agency (SEMA). These coordinated efforts are led from MoDOT's central and regional emergency operations centers and the State Emergency Operations Center.

Roadside maintenance includes vegetation management such as mowing, herbicide applications, plant growth regulator applications and brush clearing. MoDOT mows over 400,000 acres of right of way annually. MoDOT's mowing policy is driven by safety concerns. Every year, a 15-foot pass of mowing outside the shoulder is performed to ensure sight distance requirements are not impeded by vegetation growth. Every other year, a 30-foot wide pass is mowed outside the shoulder to ensure trees do not grow in the recovery zone for run-off vehicles. Generally from one to three mowing runs occur every year with the 30-foot wide pass only occurring at the last mowing to minimize impacts to species such as pollinators. Trash collection through volunteer efforts from MoDOT's Adopt a Highway program and through maintenance staff, result in the disposal of over a half of a million bags of trash per year. This partnership with over 5,300 adopting groups provides MoDOT a value of \$1 million to \$1.5 million per year in litter collection efforts.



Typical bridge deck seal



MoDOT emergency response vehicle assisting a major vehicular incident

Traffic operations manages over 2,600 traffic signals, over 260 dynamic message signs, over 600 traffic cameras and traffic management centers in Kansas City, Springfield and St. Louis. Over 70,000 miles of striping is performed annually. All of the signs on MoDOT's transportation system are inventoried and inspected biennially. Sign maintenance and replacement costs over \$10 million per year. In addition, signals regularly undergo preventive maintenance checks and over \$10 million in maintenance efforts are performed annually on signals.

Maintenance Outcomes

Many of the results from Maintenance efforts can be found in MoDOT's performance measures known as TRACKER. Winter operations try to minimize the time it takes from the completion of precipitation from a winter event to meeting the operational goals of clearing the roads. Pavement maintenance is measured by the percent of good pavements on the minor route system. The goal is to maintain the percent good and it is pursued with mostly preventive maintenance treatments and occasionally heavy maintenance efforts. Similarly, bridge maintenance is also measured by the percent of good bridges. Keeping this percent of good bridges is pursued mostly with preventive maintenance treatments with some heavy maintenance efforts. Emergency and Traffic operations have several measures driving their outcomes such as clearance times for incidents, freeway travel times and costs due to congestion. Roadside maintenance has Maintenance Division measures determining their efficiency and effectiveness. Unit prices of mowing and vegetation control are measured and compared to previous years as are overall roadside costs. The proper use of herbicides to reduce mowing and brush cutting costs are constantly reviewed and measured to ensure the most cost effective total vegetation management practices are implemented at MoDOT.

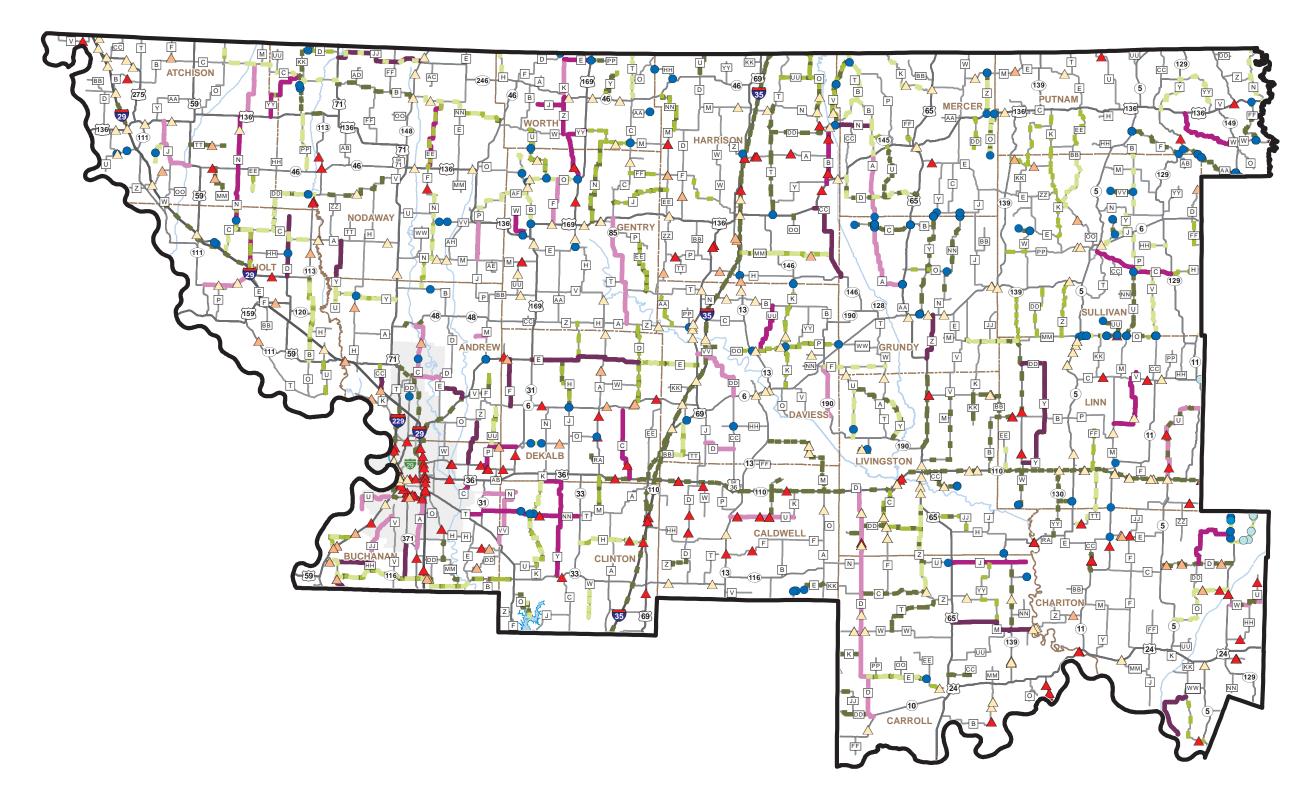
Maintenance Plans

Some maintenance activities are reactive and unpredictable such as pot-hole patching and winter operations, but the majority of maintenance work is planned, executed and tracked. These planned activities include chip seals, crack seals, asphalt pavement repairs, bridge deck seals, bridge flushing, striping, pipe culvert repairs and full-depth concrete pavement replacements. Maps depicting several of these planned activities for the calendar years 2021, 2022 and 2023 seasons for each district are on the following pages. Several of the expenditure categories from state fiscal year 2020 are shown on the maps as well. Due to the high availability of contract resources in the urban areas of Kansas City and St. Louis, and the high traffic volumes, the work plans vary greatly from the rural districts. More maintenance and system operations activities in the urban areas are focused on emergency response, traffic signal operations, sweeping, mowing and incident management rather than the typical roadway work in the rural districts. Traffic management centers are staffed 24 hours a day, seven days a week, to meet the vast system operation needs. A great deal of the urban operations is focused on emergency response compared to roadway work. The urban operations in Kansas City and St. Louis respond to over 50,000 incidents annually. Some urban roadway work is handled with contracted projects.

Maintenance Asset Management Deficit Program

The Maintenance Asset Management Deficit program will address low-volume routes in poor condition maintained by our Department's operating budget. The allocation is \$15 million in FY2022 and FY2023 and \$12.5 million in FY2024 and this allocation is for districts with low-volume route conditions less than the statewide average.





NORTHWEST District

- 2021 Bridge Deck Sealing
- 2021 Pipe Replacement
- = 2021 Pavement Repair
 - 2021 Pavement Treatments
- △ 2022 Bridge Deck Sealing
- 2022 Pipe Replacement
- = 2022 Pavement Repair
 - 2022 Pavement Treatments
 - △ 2023 Bridge Deck Sealing
 - 2023 Pipe Replacement
- = 2023 Pavement Repair
- 2023 Pavement Treatments

SFY 2020 Expenditures on all Transportation System Operations

 Roadway:
 \$26,400,000

 Utilities and Tools:
 \$13,700,000

 Roadside:
 \$2,000,000

 Winter:
 \$7,300,000

 Incident Management:
 \$3,800,000

 Bridge:
 \$2,800,000

 Other ¹:
 \$1,400,000

DRAFT

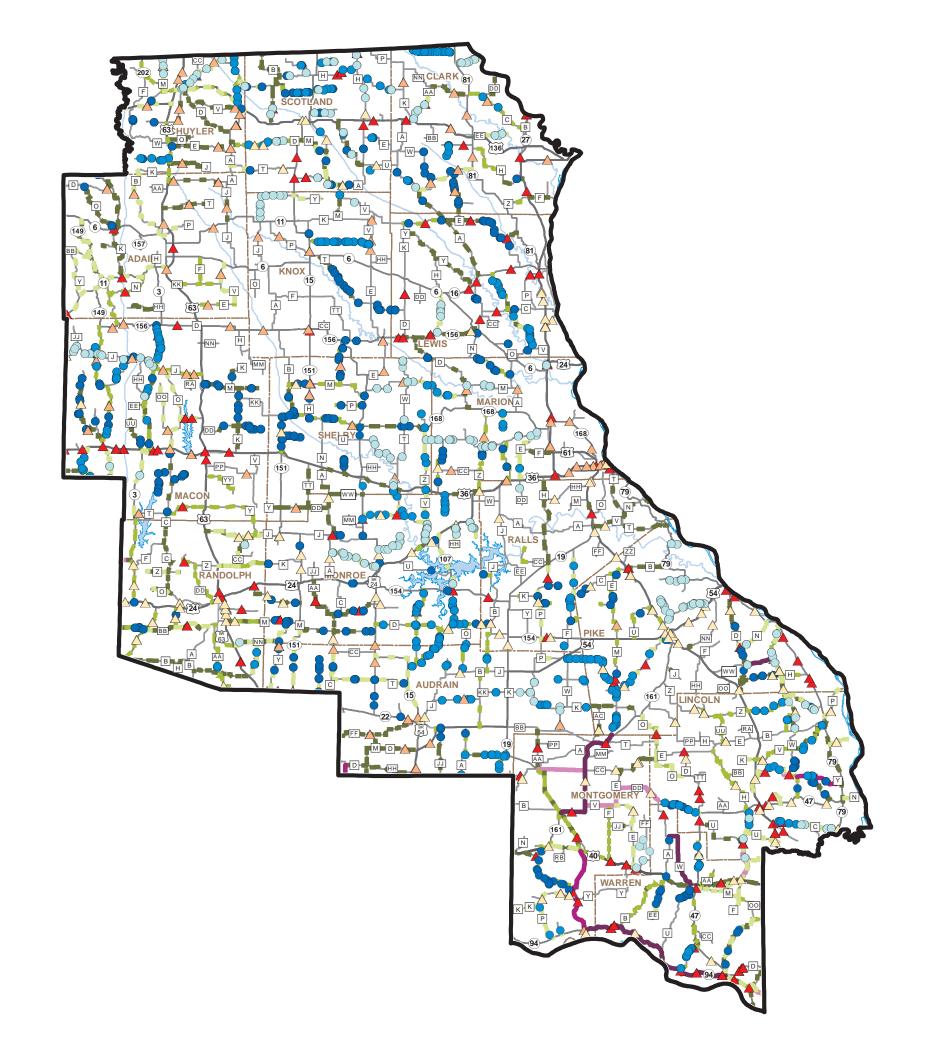
MoDOT Annually (Statewide):

- Mows about 400,000 acres
- Manages over 2,500 traffic signals, 250 dynamic message signs and 600 traffic cameras
- Stripes over 70,000 line miles
- Repairs over 15,000 miles of edge ruts
- Sweeps over 40,000 lane miles
- Replace over 100,000 linear feet of culvert pipes
- Flush over 7,000 bridges at least once

Work depicted on this map may change due to winter weather impacts or various impacts such as flooding, disasters or other immediate priorities that may occur or may be identified prior to the implementation of the various work plans.



¹ Includes insurance for general liability, vehicle liability and workers compensation.



NORTHEAST District

- ▲ 2021 Bridge Deck Sealing
- 2021 Pipe Replacement
- = 2021 Pavement Repair
 - 2021 Pavement Treatments
 - △ 2022 Bridge Deck Sealing
 - 2022 Pipe Replacement
- = = 2022 Pavement Repair
- 2022 Pavement Treatments
- △ 2023 Bridge Deck Sealing
- 2023 Pipe Replacement
- = = 2023 Pavement Repair
- 2023 Pavement Treatments

SFY 2020 Expenditures on all Transportation System Operations

Roadway:	\$20,300,000	
Utilities and Tools:	\$12,300,000	
Roadside:	\$2,300,000	
Winter:	\$6,900,000	
Incident Management:	\$1,600,000	
Bridge:	\$2,500,000	
Other ¹ :	\$1,400,000	

¹ Includes insurance for general liability,vehicle liability and workers compensation.

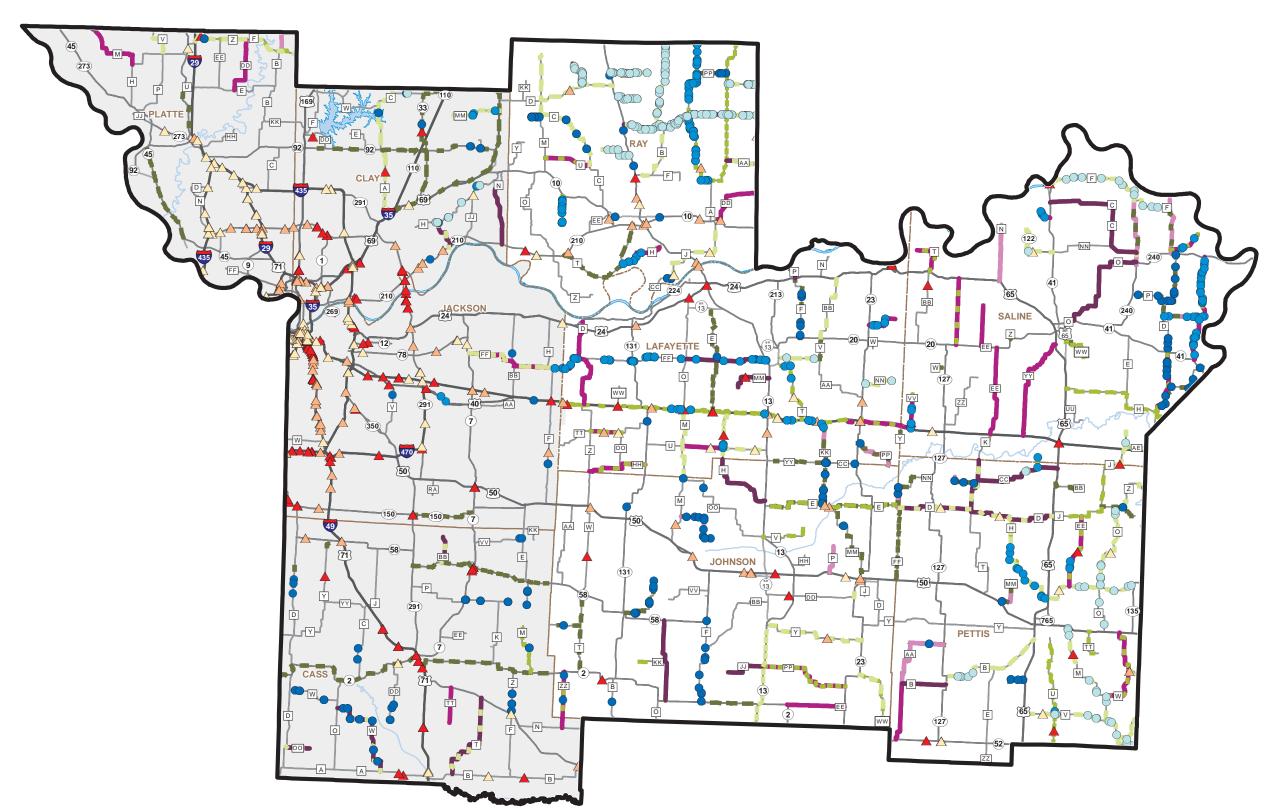
DRAFT

MoDOT Annually (Statewide):

- Mows about 400,000 acres
- Manages over 2,500 traffic signals, 250 dynamic message signs and 600 traffic cameras
- Stripes over 70,000 line miles
- Repairs over 15,000 miles of edge ruts
- Sweeps over 40,000 lane miles
- Replace over 100,000 linear feet of culvert pipes
- Flush over 7,000 bridges at least once

Work depicted on this map may change due to winter weather impacts or various impacts such as flooding, disasters or other immediate priorities that may occur or may be identified prior to the implementation of the various work plans.





KANSAS CITY District

- 2021 Bridge Deck Sealing
- 2021 Pipe Replacement
- = 2021 Pavement Repair
 - 2021 Pavement Treatments
- △ 2022 Bridge Deck Sealing
- 2022 Pipe Replacement
- = = 2022 Pavement Repair
- 2022 Pavement Treatments
- △ 2023 Bridge Deck Sealing
- 2023 Pipe Replacement
- = 2023 Pavement Repair
- 2023 Pavement Treatments

SFY 2020 Expenditures on all Transportation System Operations

 Roadway:
 \$26,100,000

 Utilities and Tools:
 \$15,000,000

 Roadside:
 \$3,400,000

 Winter:
 \$8,800,000

 Incident Management:
 \$500,000

 Bridge:
 \$1,600,000

 Other 1:
 \$2,000,000

DRAFT

MoDOT Annually (Statewide):

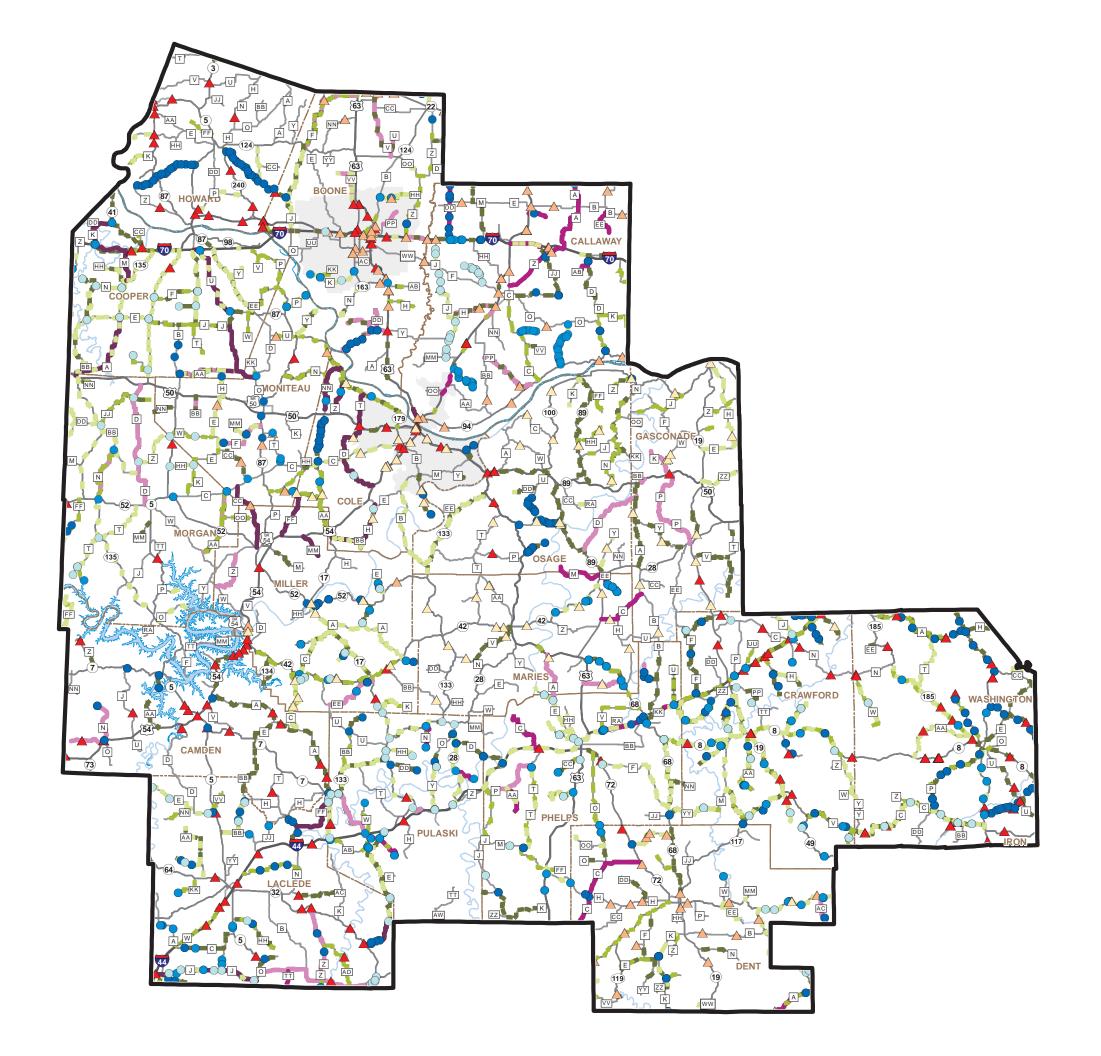
- Mows about 400,000 acres
- Manages over 2,500 traffic signals, 250 dynamic message signs and 600 traffic cameras
- Stripes over 70,000 line miles
- Repairs over 15,000 miles of edge ruts
- Sweeps over 40,000 lane miles
- Replace over 100,000 linear feet of culvert pipes
- Flush over 7,000 bridges at least once

Work depicted on this map may change due to winter weather impacts or various impacts such as flooding, disasters or other immediate priorities that may occur or may be identified prior to the implementation of the various work plans.





¹ Includes insurance for general liability, vehicle liability and workers compensation.



▲ 2021 Bridge Deck Sealing

District

- 2021 Pipe Replacement
- = 2021 Pavement Repair
 - 2021 Pavement Treatments
 - △ 2022 Bridge Deck Sealing
 - 2022 Pipe Replacement
- = = 2022 Pavement Repair
- 2022 Pavement Treatments
- △ 2023 Bridge Deck Sealing
- 2023 Pipe Replacement
- 2023 Pavement Repair
- 2023 Pavement Treatments

SFY 2020 Expenditures on all Transportation System Operations

 Roadway:
 \$32,900,000

 Utilities and Tools:
 \$11,800,000

 Roadside:
 \$4,500,000

 Winter:
 \$9,200,000

 Incident Management:
 \$1,500,000

 Bridge:
 \$2,100,000

 Other 1:
 \$1,800,000

DRAFT

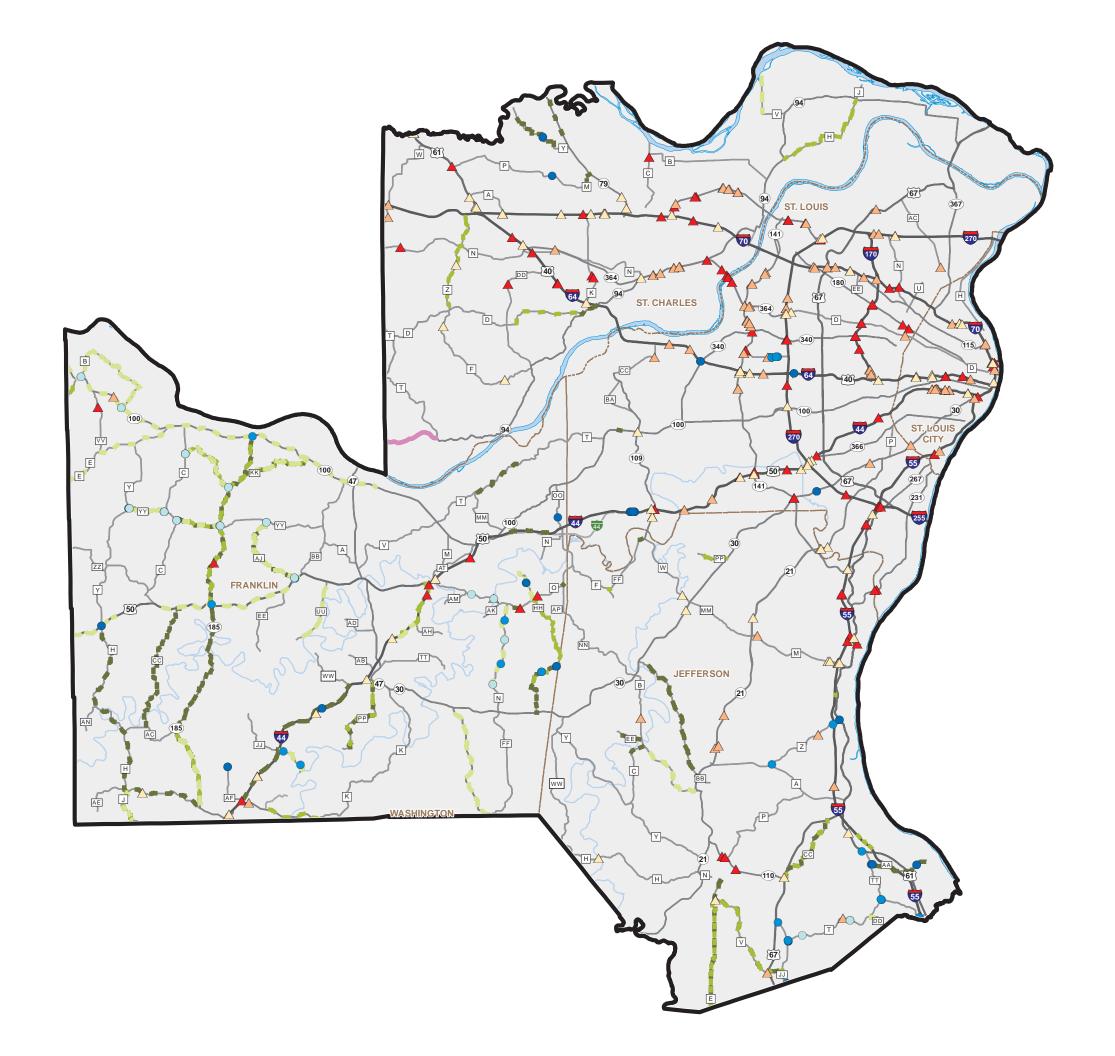
MoDOT Annually (Statewide):

- Mows about 400,000 acres
- Manages over 2,500 traffic signals, 250 dynamic message signs and 600 traffic cameras
- Stripes over 70,000 line miles
- Repairs over 15,000 miles of edge ruts
- Sweeps over 40,000 lane miles
- Replace over 100,000 linear feet of culvert pipes
- Flush over 7,000 bridges at least once

Work depicted on this map may change due to winter weather impacts or various impacts such as flooding, disasters or other immediate priorities that may occur or may be identified prior to the implementation of the various work plans.



¹ Includes insurance for general liability, vehicle liability and workers compensation.



ST. LOUIS **District**

- ▲ 2021 Bridge Deck Sealing
- 2021 Pipe Replacement
- = 2021 Pavement Repair
 - 2021 Pavement Treatments
- △ 2022 Bridge Deck Sealing
- 2022 Pipe Replacement
- 2022 Pavement Repair
- 2022 Pavement Treatments
- △ 2023 Bridge Deck Sealing 2023 Pipe Replacement
- = 2023 Pavement Repair
- 2023 Pavement Treatments

SFY 2020 Expenditures on all **Transportation System Operations**

Roadway: \$31,000,000 **Utilities and Tools:** \$12,100,000 Roadside: \$5,000,000 Winter: \$8,100,000 Incident Management: \$1,200,000 Bridge: \$2,400,000 Other 1: \$2,300,000

DRAFT

MoDOT Annually (Statewide):

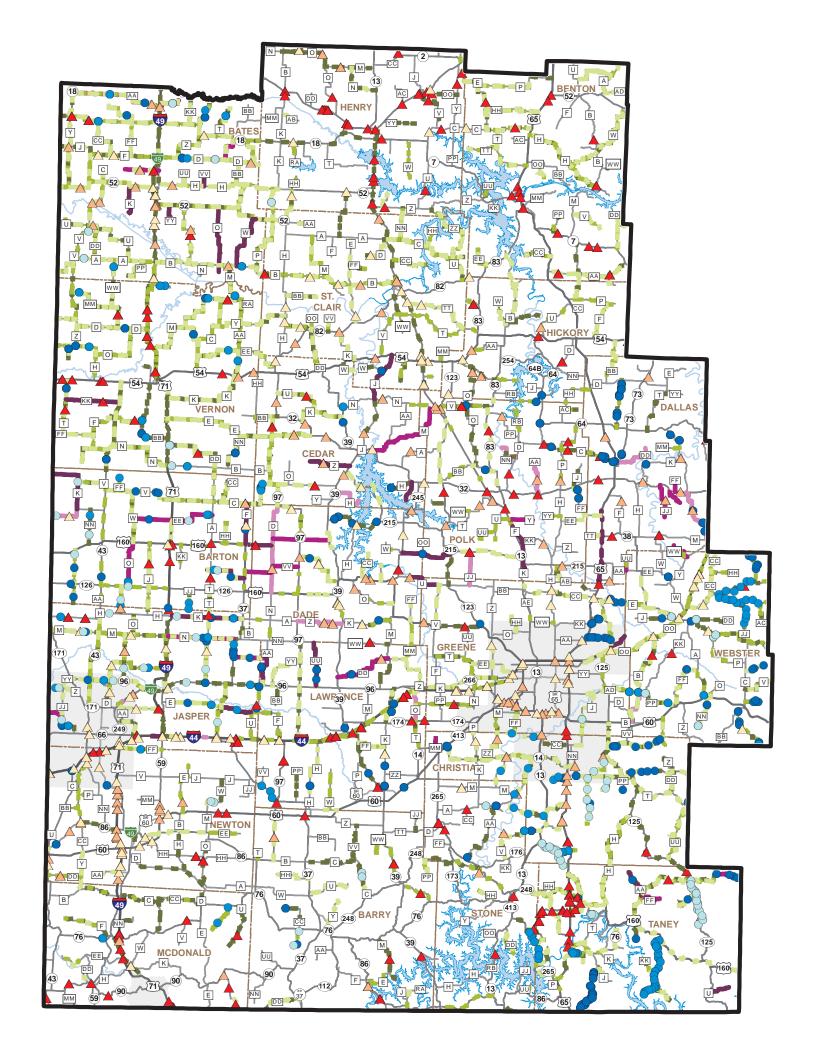
- Mows about 400,000 acres
- Manages over 2,500 traffic signals, 250 dynamic message signs and 600 traffic cameras
- Stripes over 70,000 line miles
- Repairs over 15,000 miles of edge ruts
- Sweeps over 40,000 lane miles
- Replace over 100,000 linear feet of culvert pipes
- Flush over 7,000 bridges at least once

Work depicted on this map may change due to winter weather impacts or various impacts such as flooding, disasters or other immediate priorities that may occur or may be identified prior to the implementation of the various work plans.





¹ Includes insurance for general liability, vehicle liability and workers compensation.



Maintenance Operations Pavement and Bridge Work Plan Calendar Year 2021-2023 SOUTHWEST District

- ▲ 2021 Bridge Deck Sealing
- 2021 Pipe Replacement
- = 2021 Pavement Repair
 - 2021 Pavement Treatments
 - △ 2022 Bridge Deck Sealing
 - 2022 Pipe Replacement
- 2022 Pavement Repair
- 2022 Pavement Treatments
- △ 2023 Bridge Deck Sealing
- 2023 Pipe Replacement
- = = 2023 Pavement Repair
- 2023 Pavement Treatments

SFY 2020 Expenditures on all Transportation System Operations

 Roadway:
 \$37,000,000

 Utilities and Tools:
 \$13,300,000

 Roadside:
 \$7,200,000

 Winter:
 \$8,200,000

 Incident Management:
 \$3,500,000

 Bridge:
 \$3,800,000

 Other ¹:
 \$2,400,000

DRAFT

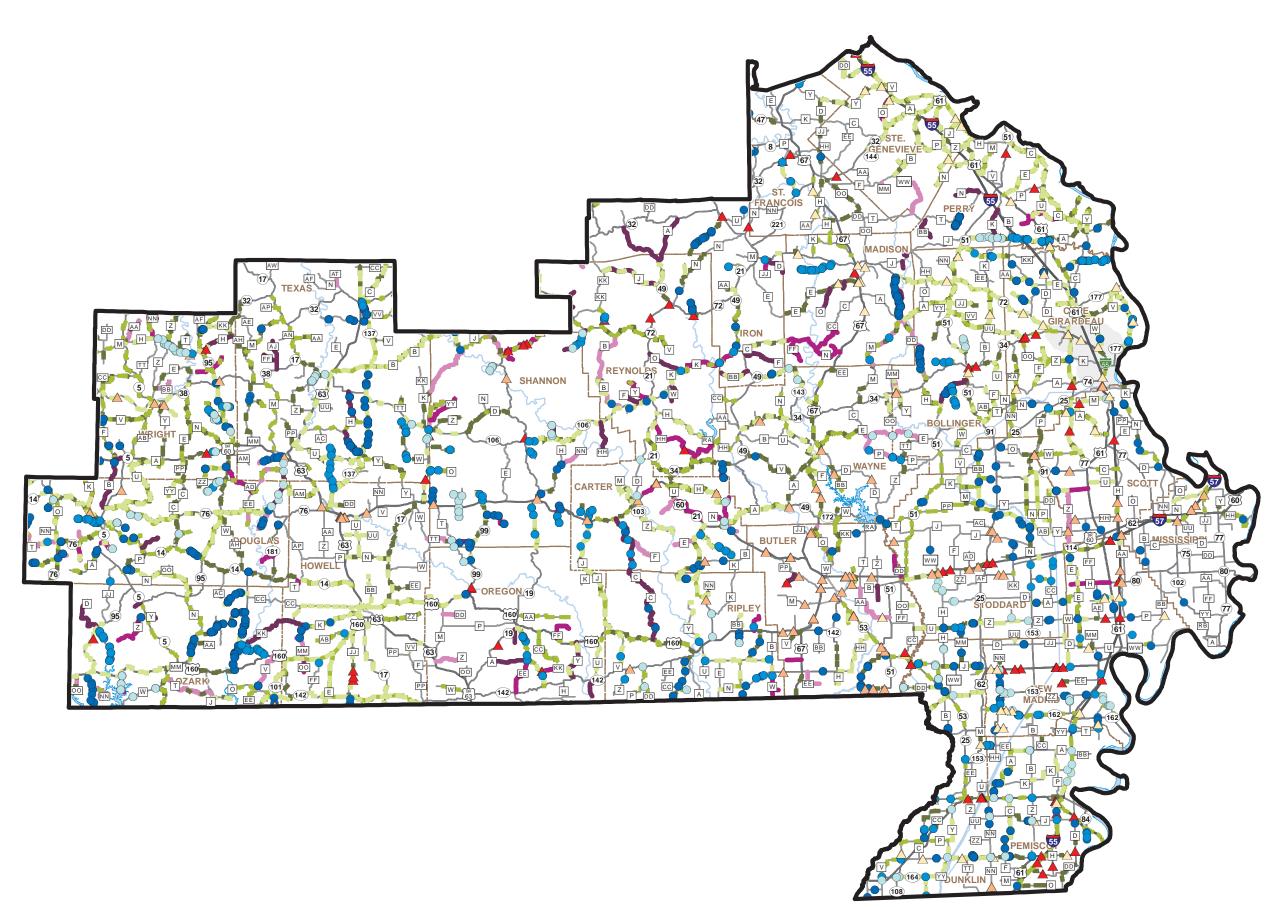
MoDOT Annually (Statewide):

- Mows about 400,000 acres
- Manages over 2,500 traffic signals, 250 dynamic message signs and 600 traffic cameras
- Stripes over 70,000 line miles
- Repairs over 15,000 miles of edge ruts
- Sweeps over 40,000 lane miles
- Replace over 100,000 linear feet of culvert pipes
- Flush over 7,000 bridges at least once

Work depicted on this map may change due to winter weather impacts or various impacts such as flooding, disasters or other immediate priorities that may occur or may be identified prior to the implementation of the various work plans.



¹ Includes insurance for general liability,vehicle liability and workers compensation.



▲ 2021 Bridge Deck Sealing

District

- 2021 Pipe Replacement
- = 2021 Pavement Repair
 - 2021 Pavement Treatments
- △ 2022 Bridge Deck Sealing
- 2022 Pipe Replacement
- 2022 Pavement Repair
- 2022 Pavement Treatments
- △ 2023 Bridge Deck Sealing
- 2023 Pipe Replacement
- 2023 Pavement Repair
- 2023 Pavement Treatments

SFY 2020 Expenditures on all Transportation System Operations

 Roadway:
 \$38,900,000

 Utilities and Tools:
 \$14,300,000

 Roadside:
 \$5,800,000

 Winter:
 \$5,200,000

 Incident Management:
 \$2,400,000

 Bridge:
 \$4,100,000

 Other 1:
 \$2,300,000

DRAFT

MoDOT Annually (Statewide):

- Mows about 400,000 acres
- Manages over 2,500 traffic signals, 250 dynamic message signs and 600 traffic cameras
- Stripes over 70,000 line miles
- Repairs over 15,000 miles of edge ruts
- Sweeps over 40,000 lane miles
- Replace over 100,000 linear feet of culvert pipes
- Flush over 7,000 bridges at least once

Work depicted on this map may change due to winter weather impacts or various impacts such as flooding, disasters or other immediate priorities that may occur or may be identified prior to the implementation of the various work plans.



¹ Includes insurance for general liability, vehicle liability and workers compensation.