
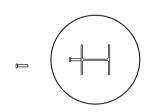
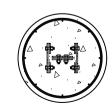



Standard Drawing Guidance (do not show on plans):

- ① This sheet is supplemental to Details of Pile Repair Sheet. Use details that match the selected pile repair method. Delete all other details. Use general notes and bill of reinforcing steel for either method.
- See EPG 751.40.1.2.1 for guidance on when coating, encosement or jacketing, and plating or partial replacement should be considered.
- ② Delete note if there is not any existing sway bracing. Existing sway bracing may need to be removed and replaced or reattached if it is located in the area of pile to be replaced or plated.
- 3 Shear connectors are only used for partial pile replacement.









Detailed Checked

Note: This drawing is not to scale. Follow dimensions.

Sheet No.

RHB10_10×42PileRepairEncased.dgn 12:41:52 PM 7/7/202