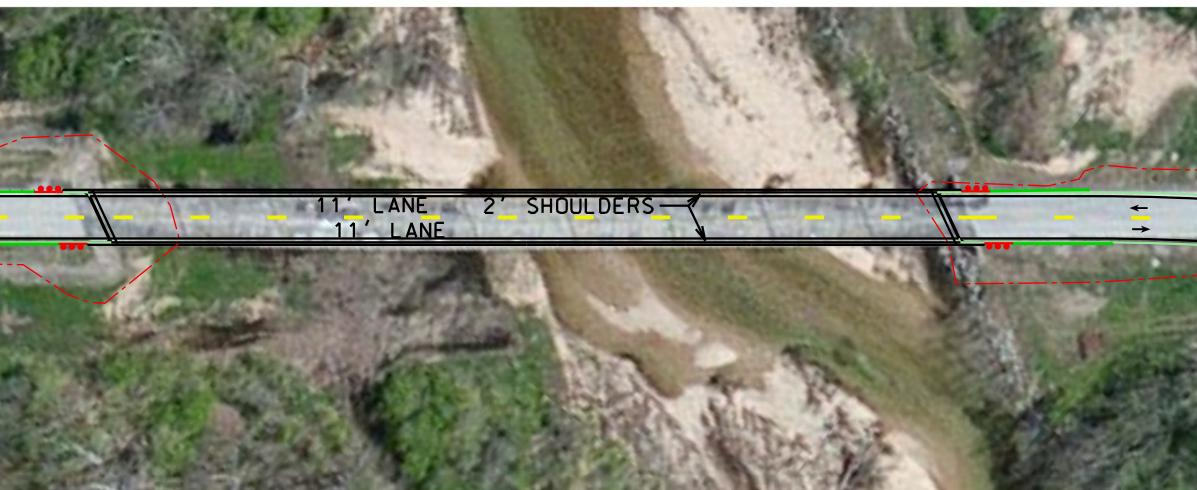
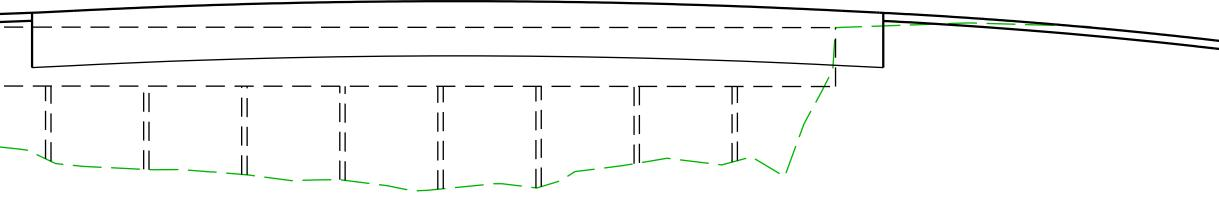
	OUTE 125
	۱ ۲
EXISTING BRIDGE A0739	
• BUILT 1960 • LENGTH 462' 3 4" • WIDTH 22'	




PLAN VIEW



ELEVATION VIEW

NEW BRIDGE A8536
 BUILT 2018 LENGTH 443.28' WIDTH 26' NEW ASPHALT APPROACHES LEADING THE BRIDGE WILL BE APPROX 177.7 NORTHWEST SIDE OF THE BRIDGE AN THE SOUTHEAST SIDE OF THE BRIDGE

G UP TO .77' ON THE AND 202.37' ON DGE.



NOT TO SCALE

