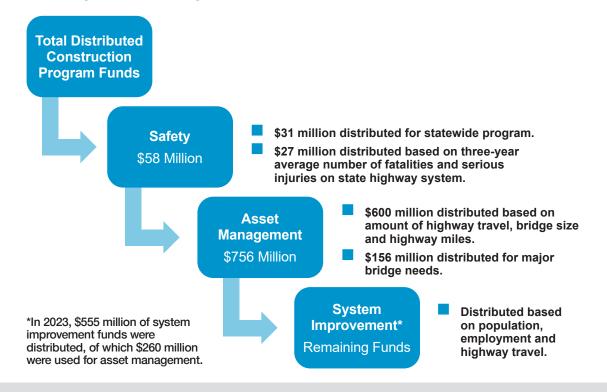
## MoDOT Funding DISTRIBUTION

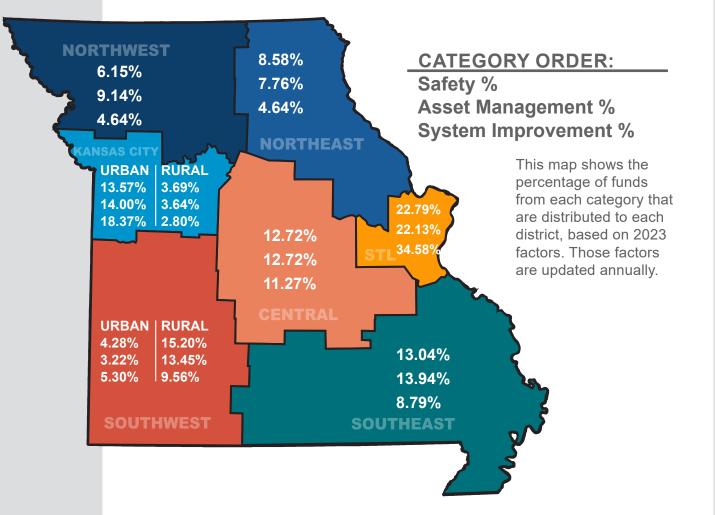
## How is MoDOT's Funding Distributed Across the State?

Since 2003, the Missouri Highways and Transportation Commission has used a formula to distribute construction program funds for road and bridge improvements to each of its seven districts. This is the largest area of MoDOT's budget that provides funding for safety improvements, asset management and system improvement funds that districts can use to take care of the system or invest in major projects that relieve congestion and spur economic growth. In many districts, asset management funds are not sufficient to maintain current system conditions. Districts use system improvement funds to make up the difference.

Construction program funds are allocated annually to districts using the following formula:







Once construction program funds are distributed to districts, MoDOT collaborates with regional planning groups to identify local priorities based on projected available funding. The regional transportation improvement plans are brought together to form the department's Statewide Transportation Improvement Program, which outlines five years of transportation improvements. As one year of the plan is accomplished, another year is added.

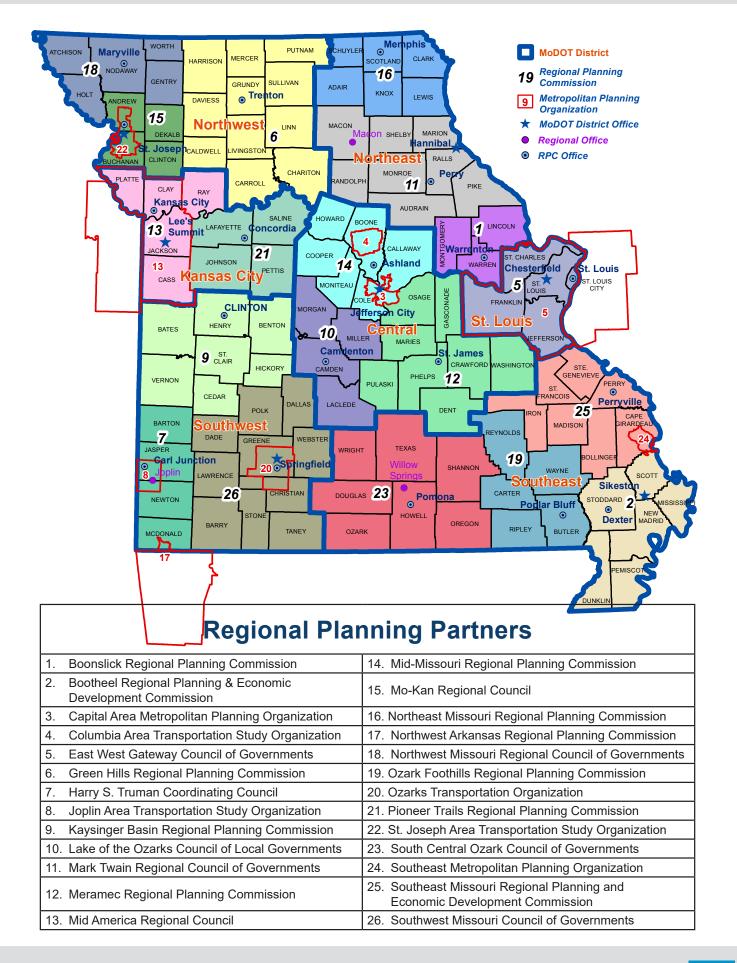
## MoDOT Funding DISTRIBUTION

There are two types of regional planning groups in the state: urban areas have Metropolitan Planning Organizations, and rural areas have Regional Planning Commissions. Board members for each of these groups are typically city and county leadership, elected officials and local business owners.

The regional planning groups reach out to local citizens to identify transportation needs. MoDOT staff assists regions to prioritize those needs based on road and bridge conditions, traffic safety data and overall mobility. The prioritization process also includes balancing priorities with available funds.

Funding for MoDOT operations consists of costs for staff and expenses for maintenance, fleet, facilities and information **MoDOT's planning framework** involves local citizens from start to finish – an approach that has earned MoDOT recognition as a national leader in public involvement.

systems activities. The funding distribution for MoDOT staff costs is based on the number of personnel needed in each district to provide the services to the public, including snow removal, mowing right of way and maintaining roadsides. The budget for expenses, such as salt, paint and fuel, are distributed to districts based on the number of highway miles, highway travel and minor roads that are in poor condition.



## MoDOT Funding DISTRIBUTION

When adding the construction program, operations, administration and highway safety programs together, the following amounts were spent in districts for fiscal year 2023: (\$ Millions)

District	Construction Program	Operations*	Admin**	HWY Safety Programs	Total
Northwest	\$175	\$75	\$2	\$0	\$252
Northeast	\$135	\$62	\$2	\$0	\$199
Kansas City	\$243	\$62	\$3	\$3	\$311
Central	\$242	\$73	\$2	\$1	\$318
St. Louis	\$378	\$69	\$3	\$5	\$455
Southwest	\$209	\$85	\$2	\$2	\$298
Southeast	\$183	\$89	\$2	\$0	\$274
Central Office***	\$50	\$115	\$39	\$13	\$217
Total	\$1,615	\$630	\$55	\$24	\$2,324

\*Includes \$529 million of maintenance expenditures and \$101 million of fleet, facilities and information system expenditures.

\*\*According to the Reason Foundation, MoDOT's administrative costs are 14th lowest in the nation for state departments of transportation.

\*\*\*Statewide administrative costs include \$17 million for medical insurance costs for MoDOT retirees.

Since spending can fluctuate from year to year, the table below provides the amounts based on the five-year average from fiscal years 2019 through 2023:

(\$	Millions)

District	Construction Program	Operations	Admin	HWY Safety Programs	Total
Northwest	\$114	\$67	\$2	\$0	\$183
Northeast	\$87	\$58	\$2	\$0	\$147
Kansas City	\$209	\$60	\$3	\$3	\$275
Central	\$150	\$71	\$2	\$1	\$224
St. Louis	\$268	\$67	\$3	\$4	\$342
Southwest	\$180	\$82	\$2	\$1	\$265
Southeast	\$133	\$83	\$2	\$0	\$218
Central Office	\$40	\$80	\$36	\$11	\$167
Total	\$1,181	\$568	\$52	\$20	\$1,821

\$0 denotes less than \$1 million